

Effect of Temperature on Chloride Diffusion in Saturated Concrete

Brahim Touil, Fouad Ghomari, Abdel-Illah Bezzar, Abdelhafid Khelidj,

Sophie Bonnet

► To cite this version:

Brahim Touil, Fouad Ghomari, Abdel-Illah Bezzar, Abdelhafid Khelidj, Sophie Bonnet. Effect of Temperature on Chloride Diffusion in Saturated Concrete. Materials Journal, 2017, 114 (5), 10.14359/51688929. hal-01923475

HAL Id: hal-01923475 https://hal.science/hal-01923475

Submitted on 5 Dec 2018

HAL is a multi-disciplinary open access archive for the deposit and dissemination of scientific research documents, whether they are published or not. The documents may come from teaching and research institutions in France or abroad, or from public or private research centers.

L'archive ouverte pluridisciplinaire **HAL**, est destinée au dépôt et à la diffusion de documents scientifiques de niveau recherche, publiés ou non, émanant des établissements d'enseignement et de recherche français ou étrangers, des laboratoires publics ou privés.

EFFECT OF TEMPERATURE ON CHLORIDE DIFFUSION IN SATURATED CONCRETE

B. Touil, Pr F. Ghomari, Dr A. Bezzar, Pr A. Khelidj, Dr S. Bonnet

4

3

Brahim Touil: Assistant Professor in the Civil Engineering Department, University of Saida,
Algeria. Researcher-PhD student at EOLE laboratory of University of Tlemcen, Algeria, and
GeM laboratory of IUT Saint Nazaire, Nantes University, France. His research interests
include the durability of reinforced concrete structures in the marine environment.

9 Fouad Ghomari: Professor in the Civil Engineering Department and Director of EOLE
10 Laboratory, University of Tlemcen. He is secretary of Chapter ACI of Algeria. His research
11 interests include durability of reinforced concrete structures in the marine environment.

Abdelillah Bezzar: Assistant Professor in the Civil Engineering Department and EOLE
Laboratory University of Tlemcen, Algeria, His research interests concrete durability,
corrosion science and sustainable construction.

Abdelhafid Khelidj: Professor in the Civil Engineering Department Nantes University, GeM
 CNRS UMR 6183, IUT Saint Nazaire, France, His research interests Coupled transfers in
 cementitious materials, couplings and Durability of Concrete and
 Concrete behaviour to young and very young age.

Stephanie Bonnet: Assistant Professor in the Civil Engineering Department Nantes
University, GeM CNRS UMR 6183, IUT Saint Nazaire, France, Her research interests
sustainability and diffusion test chloride ions for cracked concrete.

- 22
- 23

ABSTRACT

The degradation of reinforced concrete structures exposed to marine environment is largely due to the transfer of chloride ions through the material. Indeed, the prediction of the

penetration of these ions in the concrete by the diffusion coefficient is a fundamental indicator 1 for the characterization of its durability. Actually, the tests simulating chloride diffusion in 2 saturated areas are developed at constant temperature. However, in reality the temperature 3 fluctuates with the seasons and diurnal variations. In order to simulate the coupled 4 temperature-diffusion of chloride in reinforced concrete structures in permanent contact with 5 6 the Mediterranean Sea, an experimental program was developed in the laboratory to assess the migration coefficients of a pozzolanic concrete (CPZ10) and compared to ordinary concrete 7 referenced (OC). The tests of migration are made under electric field, at different 8 temperatures from 5 to 50°C (41 to 122°F). Also a study of the activation energy was made 9 and compared with the Arrhenius theory. The test results showed that the migration 10 coefficient of concrete increase with increasing temperature. The activation energy values of 11 natural pozzolan incorporated concretes were lower than ordinary concrete. 12

13

Keywords: Concrete, Pozzolan, Coefficient of migration of chlorides, Temperature,
Activation energy.

- 16
- 17

INTRODUCTION

18 The corrosion of steel reinforcements is a major cause of the degradation of reinforced concrete (RC) structures exposed to sea water. It is due to the ingress of chloride ions into 19 concrete. Indeed, chlorides can penetrate through the porous media of concrete to reach 20 embedded steel, which leads to depassivation and corrosion initiation. Corrosion of steel can 21 22 start when a sufficient amount (i.e., the threshold) of chloride ions accumulates at the steel surface and breaks down the passive layer of iron oxide that developed due to the high 23 alkalinity of the concrete medium¹⁻². This phenomenon depends on the speed of chloride 24 penetration into concrete. This is conditioned by several factors such as the water/binder ratio 25

(w/b), the age of concrete³, the type of binder⁴⁻⁶, the porosity⁷⁻⁸ and the environmental
conditions⁹⁻¹⁰ (temperature, humidity, etc...). The temperature variations have a significant
effect on the properties of transfer, particularly on the kinetics of chloride diffusion⁹. Hence, it
is judicious to study the impact of the temperature variations on the process of chloride
diffusion in concrete.

During the last decades, several researchers have studied the chlorides diffusion coefficient 6 using different test methods¹¹⁻¹⁴, standards¹⁵⁻¹⁶ and numerical prediction models¹⁷⁻¹⁹. It should 7 be noted here that the most of the studies focus on the chloride diffusion into cementitious 8 materials either on effective or apparent diffusion coefficient, at constant temperature²⁰⁻²³. 9 However, the temperature is a catalyst which acts on the kinetics of diffusion. The increase of 10 the temperature accelerates the chloride diffusion because molecular speed increases with 11 increasing temperature. In fact, high temperature may both decrease physical binding of 12 13 chlorides because of higher thermal vibration and increase the content of chemically bound chloride ions, because of the increase in the speed of reactions^{9, 24-27}. 14

There are few studies concerning the apparent diffusion coefficient which took into account the temperature effect^{9-10,24-27}. This effect was evaluated on samples subjected to heat treatment before chloride diffusion test or by using a test bench conditioned at desired temperature for immersion or transient diffusion/migration tests.

Some experimental results obtained in previous studies were explained by the theoretical equation based on the Arrhenius law using the concept of activation energy as shown in Eq. $(1)^{10, 26}$.

$$D(T) = D(T_0) \exp(\frac{E_a}{R} (\frac{1}{T_0} - \frac{1}{T}))$$
(1)

Where D(T) (m²/s) (ft²/s) and D(T₀) (m²/s) (ft²/s) are the diffusion coefficients at T (K) (F)
and T₀ (K) (F) respectively, E_a (kJ/mol) is the activation energy of diffusing of chloride
transport in concrete, R (kJ/(mol.K)) (kJ/(mol.F)) is the ideal gas constant.

5 Collepardi et al.²⁸ studied the chloride diffusion into cement pastes containing natural 6 pozzolan with water-cement ratio of 0.4: the samples were put in contact with CaCl₂ solution 7 and kept at 10, 25, 40°C (50, 77, 104°F). The results shows that the pozzolanic cement paste 8 offer a higher resistance to the Cl⁻ penetration than the portland cement paste and the 9 activation energy determined was 35.56 kJ/mol for the cement paste and 4.12 kJ/mol for the 10 pozzolanic cement paste.

Goto et al.²⁹ has determined a diffusion rates of chlorides ions as a function of several factors in hardened cement paste such as water-cement ratio, curing age, curing temperature and diffusion temperature (27, 35, 45 and 60°C) (80, 95, 113 and 140°F) using a diffusion cell. It is reported there was a significant temperature dependence of apparent diffusion coefficient and they obtained the activation energy of 50.2 kJ/mol with a water-to-cement ratio of 0.4.

Page et al.³⁰ investigated the cement paste and were using the cells diffusion placed in a water bath, with five values of temperature in the range 7 to 47°C (44.6 to 116.6°F); the effective diffusion coefficient measured is affected by the level of temperature and they found that the activation energy was dependent on water-to-cement ratio (w/c), 41.8 kJ/mol for paste with w/c = 0.4, 44.6 kJ/mol for paste with w/c= 0.5, and 32.2 kJ/mol for paste with w/c= 0.6.

Nguyen et al.³¹ investigated the effect of temperature on chloride diffusion into mortars with cement type I and V using an accelerated test method. They found that chloride diffusion coefficient and penetration depth increase with temperature level. The activation energy are in the range of literature values³⁰: the values are 35.7 kJ/mol and 32.3 kJ/mol for the mortars incorporating cement type I and V, respectively.

Al-Khaja²⁵ studied experimentally the durability performance of high-strength concrete mixes 1 2 and conventional concrete, exposed to chloride environments (5% NaCl) at temperatures of 20 and 45°C (68 and 113°F). The results noticed that a significant increase in the chloride 3 ingress into concrete was observed when the exposure temperature was increased from 20 to 4 45°C (68 to 113°F) in both conventional and high-strength concretes. Furthermore, the effect 5 of temperature on chloride ingress is more influential in the conventional concrete than in the 6 high-strength concrete. The activation energy was not determined in this study. Samson and 7 Marchand³² proposed a semi empirical function, to estimate variations in diffusion coefficient 8 of concrete when the temperature of the material fluctuates with the values of 4, 23 and 40°C 9 (39.2, 73.4 and 104°F). The activation energy obtained from migration test is ranging from 10 17.9 to 21.2 kJ/mol. 11

Yuan et al.²⁶ also studied the temperature effect on the transport of chloride ions in concrete 12 13 with different water-cement ratio and type of cement. The investigation was carried in nonsteady state condition for both tests, migration and diffusion coefficient, which were 14 15 measured at 5, 20 and 40°C (41, 68 and 104°F). They reported that activation energy of 16 concrete measured from non-steady-state diffusion tests ranges from 17.9 to 39.9 kJ/mol, while the activation energy obtained from non-steady-state migration coefficient is around 20 17 kJ/mol and independent of water to cement ratio. Yang and Wang³³ addressed that the use of 18 19 accelerated chloride migration test (ACMT) of unheated (20°C) (68°F) and heated concrete (95°C) (203°F) showed a significant increase of the chloride migration coefficients when 20 concrete specimens are exposed from 20 to 95°C (68 to 203°F) temperature. The 21 breakthrough time had reduced at room temperature (20°C) (68°F) to a limited range at 95°C 22 (203°F). 23

Otsuki et al.³⁴ studied the influence of temperature on the mortar matrix paste specimens (5x5x4 mm) (0.19x0.19x0.15 in) from the central part of the cylindrical specimen of concrete (100x200 mm) (3.93x7.87 in), the curing and the test diffusion was conducted under three
levels of temperature (20, 30 and 40°C) (68, 86 and 104°F). The diffusion coefficient was
calculated using Fick's first law of diffusion. The activation energies obtained were from 70.4
to 134.9 kJ/mol.

Recently Doutsi and al.¹⁰ focused his work on the influence of exposure temperature ranging 5 from 22, 35 to 50°C (71.6, 95 to 122°F) on chloride diffusion according to Fick's second law 6 in control concrete and six different concrete mixtures containing various amounts of silica 7 fume or natural zeolite. The results obtained by Dousti et al.¹⁰ have shown significant 8 differences in diffusion coefficients between ordinary concrete and concrete mixtures from 9 which the activation energies values were 31.9 kJ/mol and less than 30.9 kJ/mol respectively. 10 Concerning modelling of chlorides penetration into concrete, there are many approaches in 11 literature. However, when the temperature effect is considered, there are few models such as 12 FIB model code³⁵ and Life-365 model¹⁹. These models considered that the effect of 13 temperature on chloride diffusion coefficient is in agreement with the Arrhenius law. The 14 15 activation energy values proposed by such models are 40 kJ/mol and 35 kJ/mol, regardless of 16 concrete mixture type.

However, no report was found on studying the influence of coupling directly temperature withthe coefficient of migration under an electric field in steady state in saturated concrete.

This work aims to characterize and analyze the effect of temperature upon the chloride
diffusion under electric field of an ordinary and pozzolanic concrete, in saturated conditions;
which leads to the objectives and research methodology adopted in this work.

In this study the temperatures selected were 5, 20, 30, 40 and 50°C (41, 68, 86, 104 and
122°F), wich reflects the ranged typical ambient temperatures of the Mediterranean Sea.

- 24
- 25

RESEARCH SIGNIFICANCE

The durability is increasingly decisive for the design of reinforced concrete structures in a 1 saline environment. In such ambiance conditions, the temperature process is known to cause 2 faster penetration of chloride, and it's relevant for the service life design and reassessment of 3 reinforced concrete structures. The originality of the present work lies in the new test 4 experimental setup developed in order to apply a controlled range of temperature at same time 5 as the chloride migration occurs into saturated concrete conditions. The results presented in 6 this paper are part of a comprehensive study of ordinary concrete and pozzolanic concrete to 7 evaluate the porosity, and relationship between the coefficient diffusion subjected to the 8 variation of temperature. Such information can aid in designing and selecting mixtures 9 concrete throughout the sea environment by taking into account the fluctuation of the 10 temperature. 11

12

EXPERIMENTAL STUDY

13 Materials

The binder used is a Portland cement composite CEM II/A 42.5 from the factory of Beni Saf, located in north-west Algeria, as specified in Standard NA 442^{36} . It consists of 85% clinker, and 12% natural pozzolan and 3% gypsum. Its density is 3070 kg/m³ (191.65 lb/ft³) and Blaine specific surface area is 2705 cm²/g (1320.67 ft²/lb). Its chemical composition is given in **Table 1** and its mineralogical compositions is presented in **Table 2**.

The natural pozzolan used is extracted from the Bouhmidi deposit of pyroclastic rocky of volcanic origin located in Beni-saf (north-west of Algeria). It is generally accepted that the pozzolan sample is chemically suitable with a total content (SiO₂ + Al₂O₃ + Fe₂O₃ \geq 70%) as mentioned in ACI report³⁷, then satisfying the ASTM C 618³⁸ requirements. And can be used to replace up to 40% of ordinary Portland cement in accordance with EN 197-1 and ASTM C 595³⁹ standards. 1 The natural pozzolan was dried at 105°C (221°F) and used as a powder resulting from a 2 grinding and clipping sieve of 80 μ m (0.00314 in). Its density is 2500 kg/m³ (156.06 lb/ft³) 3 and Blaine specific surface area is 3360 cm²/g (1640.46 ft²/lb), The chemical analysis of the 4 resulting powder crushed at 80 μ m is reported in **Table 1**⁴⁰.

5 The size grading curve for the natural pozzolan was determined by laser granulometry. The 6 average of three test shown that the diameter at 90% is 69 μ m (27.16 x 10⁻⁴ in), at 50% is 16 7 μ m (6.299 x 10⁻⁴ in) and at 10% is 2 μ m (0.787 x 10⁻⁴ in) (see **Fig. 1**).

8 The crushed aggregates used are limestone from the career of the National Company of 9 Aggregates (ENG) located in west of Algeria. The maximum size of coarse aggregate is 25 10 mm (0.984 in) and their specific gravity is 2.58. The maximum size, fineness modulus and 11 specific gravity values of sand are respectively 4 mm (0.157 in), 2.95 % and 2.50.

12

13 Mixture proportions

Two concretes designated OC and CPZ10 were used in this study. An ordinary concrete (OC) which many experimental data are available within our team⁴¹, was designed with binder content of 350 kg/m³ (21.84 lb/ft³) and water-binder ratio of 0.55. Another concrete (CPZ10) containing pozzolanic substitution of 10% of the mass of cement was used to evaluate the effect of pozzolanic admixture on concrete proporties. The details of the concrete mixtures are summarized in **Table 3**.

20

21 Sample Preparation

In this test campaign, specimens were moulded in 11x22 cm (4.33x8.66 in) PVC cylinders. After casting, they were demoulding after 24 hours and then immersed in water at 20°C (68°F) for 28 days for each concrete in accordance with EN 206-1. At the end of the moist cure, these specimens were cut in order to extract three discs of 5 cm (1.96 in) thick, which are then sealed on their curved surface with epoxy resin to ensure a uniaxial flow inside the
discs and rectified to have plane and cleaned surfaces. Then, they were dried at 105°C
(221°F) until reaching constant weight⁴²; the middle disc was chosen and saturated⁴³ to
evaluate the water porosity and the effective chloride diffusion coefficient.

5

6 Chloride diffusion test

The assessment of diffusion coefficient take long time with natural diffusion test (minimum 9 7 month), Migration test were developed to accelerate the transport of chlorides^{20-21, 44} and 8 recently standardized as NF XP P18-461⁴⁵ according to the following principle : The disc of 9 concrete was placed between the two compartments of a cell migration. A basic solution 10 containing NaOH (0.025 M) and KOH (0.083 M) in the downstream compartment; the same 11 solution laden with NaCl (0.513 M) in the upstream compartment. A 12 V potential difference 12 was applied between the sides of the concrete sample. The downstream solution was sampled, 13 and samples were titrated with silver nitrate (0.05 M). As the flux became constant, the 14 simplified Nernst-Planck relation²⁰ allowed us to determine the value of the effective 15 coefficient D_{mig} (m²/s) (ft²/s), as in Eq. (2): 16

17
$$D_{mig} = \left(\frac{RTL}{zFEC_0}\right)J$$
 (2)

18 Where $C_0 \pmod{m^3} \pmod{ft^3}$ is the chloride concentration of the upstream compartment 19 (0,513),J $(mol/(m^2s)) \pmod{ft^2s}$ is the flux of chloride ions, z (z=1) is the chloride ion valency, 20 F is the Faraday constant (F=96480 J/(V mol)), E (V) is the actual potential drop between the 21 surfaces of specimen, R is the gas constant (R=8.3144 J/(mol K)) (J/mol F), T (K) (F) is the 22 absolute temperature, L (m) (ft) is the sample thickness.

23

24 Evaluation of diffusivity coupling with temperature

To undertake a study that takes into account the diffusion coupling with temperature, an 1 2 experimental device has been realized in EOLE laboratory (University of Tlemcen, Algeria). This experimental apparatus is composed of a caulked water tank of capacity 15 liters (3.96 3 gal). A heater is disposed on the left side to generate heat and on the right side, a coil for the 4 circulation of the refrigerant gas which is connected to the compressor and to the evaporator 5 to generate cold. Both components are flooded in a liquid water mixed with rapeseed oil and 6 7 are connected directly to the control panel by two thermostats respectively controlling the high and low temperatures. The apparatus is also equipped with a variable temperature that 8 controlled hot and cold temperature (see Fig. 2). 9

A circular coil connected to the tank is installed around the disc of concrete for conditioning specimen at temperature fixed in advance; all pipes are protected by a caulking to prevent loss of temperature. The circulation of the coolant liquid is provided by a closed circuit provided with a peristaltic pump. The controlled temperature is maintained constant for at least four hours, so as to enable the latter to reach the heart of concrete disc. Finally, the migration under electric field is generated, once the temperature is uniform throughout all the sample of concrete.

One migration test was performed for each temperatures: 5, 20, 30, 40 and 50°C (41, 68, 86, 18 104 and 122°F). And for each temperature, a diffusion coefficient is obtained. The effect of 19 temperature on the chloride diffusivity was taken into account, which was often expressed 20 theoretically by Arrhenius law (Eq. 1). Hence, the relation of the chloride diffusion 21 coefficients Ln(D(T)) versus the inverse of the absolute temperature (1/T) is depicted. These 22 data can be fitted by linear regression analysis to an unique straight line using the Arrhenius 23 law. Then, the activation energy Ea is equal to the slope of the straight line^{10,29-31}.

24

25 Mercury intrusion porosimetry test (MIP)

The mass transport in cement-based materials is largely controlled by the porosity, also
 considered as a first durability index. Thus the porosity of cement-based materials and it's
 microstructure are the main factors that affect the penetration of chlorides⁴⁶⁻⁴⁷.

For the characterization of porosity and pore size distribution of the studied materials, an investigation by mercury intrusion porosimetry (MIP) measurements was conventionally performed for its convenience and reliable results for all size of pores especially capillary pores⁴⁸. Moreover, the MIP provides information on the threshold pore size which is considered relevant for the assessment of the resistance to transport of substance in the material⁴⁹.

For this test campaign, two cubic samples of each mixtures having dimensions of $1.5 \times 1.5 \times 2$ cm³ (0.59x0.59x0.78 in³) cut from cylindrical disc $\emptyset 110 \times 50$ mm ($\emptyset 4.33 \times 1.96$ in) specimens were prepared and dried by putting them in an oven at T = 40°C (104°F) until reached a constant weight and stored in sealed containers for the MIP test. The MIP test was carried out on a Micromeritics AutoPore-9500 mercury intrusion porosimeter capable of generating pressure in the range of subambient to 414 MPa⁵⁰ (60000 psia).

- 16
- 17

RESULTS AND DISCUSSION

18 The accumulation of chloride ions in the downstream compartment is shown as a function

19 of time for OC and CPZ10 in Figure 3 for different exposure temperatures.

From the results obtained in this study, summarized in **Fig. 3** and **Table 4**, the results emphasize the effect of the type of concrete on diffusion coefficients. The chloride migration coefficients calculated at the temperature level for the mixture concrete containing pozzolan is lower than the migration coefficient of chloride through the ordinary concrete. Intuitively, a lower effective chloride diffusion coefficient value is expected to increase the time to corrosion initiation, consequently service life of the structure. For all temperature range 5 to 50°C (41 to 122°F), the use of 10% pozzolan reduce the CPZ10 migration coefficient by
 about 32% compared with OC migration coefficient. This result is in agreement with other
 researchers who have studied concrete with pozzolanic additions^{10,28}.

Moreover, the water porosity of OC concrete is higher than the porosity of CPZ10 concrete 4 (15.08% vs. 13.79%), as presented in Table 3. As shown by Fig. 4, the pore structure of the 5 two kinds of specimen's concrete is characterized by MIP and presents the pore size 6 distribution at the age of 90 days. The discussed results below are the average of two tests per 7 sample concrete. It can be noticed that the cumulative volume of pores for OC (0.0493 ml/g) 8 (0.75615 fl.oz/lb) showed high values than CPZ10 (0.0393 ml/g) (0.60277 fl.oz/lb), thus the 9 volume of pores is reduced by about 20%; and the critical pore diameter which corresponds to 10 the maximum of porosity given by the pore size distribution of CPZ10 report a distinctly 11 different pore size diameter relative to OC (0.0935 vs. 0.0481 µm) (0.03681x10-4 vs. 12 13 0.01893x10-4 in) but still remaining in the range of meso-pores. The reason for these differences in the main peak and the cumulative pore volume of concrete CPZ10 compared to 14 15 OC is related to two effects, first the total volume of capillary is reduced, and second there is 16 a shift of the curve to the left characterizing the reduction of capillary-sized pores which is explained by the refinement of the porosity due to lower amounts of pore inter-gel particles 17 and macro-pores due to the substitution in mass content in cement by pozzolanic addition⁴⁷. 18 Indeed, the substitution of 10% mass content in cement by pozzolan reacts with portlandite 19 outcome from cement hydration and form additional calcium silicate hydrates which are 20 filling the voids and thus reduce the interlayer interconnectivity of the pores⁵¹. Therefore, the 21 22 results show that mercury porosity of CPZ10 (9.85%) is less than OC porosiy (11.39%) (see Table3): the decrease of porosity is in accordance with the reduction of water porosity. The 23 pozzolanic substitution induces a more compact microstructure and a lower pore connectivity. 24 The concrete sustainability performance is improved by substituted Portland cement by 25

pozzolanic admixture. Indeed, the lowest porous concretes (with pozzolan) are less sensitive 1 to environmental conditions and the mass transport is slower in these concretes^{40,52}. As 2 results, the size of paths of chloride penetration is modified and the transport mode occurring 3 causes a decrease in coefficient of migration of CPZ10 than OC. This is in accordance with 4 many researchers which have proposed various relationships between diffusion chlorides and 5 the microstructure of cement based materials such as its evolution of pore structure^{43,53-54}. 6 7 Otherwise, by examining the results of migration test for all temperature, it is clear that the Cl⁻ diffusivity of both concretes increased with the temperature rising. 8

Additionally, the time lag T_{lag} varies with the diffusion coefficient. It was shown that for T_{lag} 9 of CPZ10 is higher than for OC for the same temperature as shown in Table 4. Firstly, a 10 higher T_{lag} may result from a lower porosity, this is an effect of the material composition that 11 T_{lag} depends on the porosity of concrete as cited in some research⁵⁵⁻⁵⁸. Secondly, if we focus 12 13 on variation of temperature for the two concretes taken separately, increasing of temperature of 5 to 50°C (41 to 122°F), has two effect: one, to release of ions binding and to increase the 14 15 concentration of free chlorides in the pores and second, catalytic effect of temperature on 16 diffusion speed, then allows to chlorides to accelerate and reach the downstream part of the material more rapidly as confirmed by researchers^{31,59}. This phenomenon is more marked for 17 OC than the CPZ10 because the increase of porosity and amount of binding chlorides is lower 18 which results a great chloride diffusion coefficient evidenced by the significant decrease in 19 delay time T_{lag} registered. 20

Furthermore, as shown the experimental results in **Fig. 5**. It can be concluded that there is a regression relation between the diffusion coefficient and the delay time as mentioned by Djerbi et al.⁴⁴. This variation is depending on the temperature and it is specific for each type of concrete. From these results, a major conclusion leads us to think that the important time lag recorded for low temperature 5 °C (41°F) for both concrete CPZ10 (124 h) and OC (92 h)

are due to slowly kinetics chlorides penetration, characterized by small diffusion coefficients. 1 2 On the other hand, at temperatures above than 30°C (86°F) the free ions in solution pores become increasingly more constant amount and are conditioning by the porosity of the 3 material, then the diffusion is less dependent on chlorides interactions but rather, it is 4 activated in fact in terms of the speed diffusion by increasing the temperature, it is very clear 5 that delay times are close, and varying respectively around 12% for CPZ and 21% for OC 6 passing from 30 to 50°C (86 to 122°F), with the increase of the diffusion coefficient. 7 Probably delay time can still evolve, that if the microstructure is modified by a higher 8 temperature (to beyond 80°C (176°F))⁶⁰ or a mechanical damage^{43-44,57}, resulting in greater 9 porosity making penetration most important. it must be examined whether will there be shifts 10 on time delay for the high temperatures. 11

Fig. 6, presents the evolution of migration coefficient as a function of temperature. The results 12 13 show that the relationship diffusion - temperature increases regularly. Indeed, we mentioned that the coefficient of migration increases with increasing temperature from 5 to 50°C (41 to 14 122°F). This is because the cumulative concentration of chlorides characterized with a 15 diffusion coefficient respectively for CPZ10 and OC, in one hand, decreases by 58 and 60% 16 with lowering the temperature from 20 to 5°C (68 to 41°F), in other hand, an increase of 64 17 18 and 66% of diffusion coefficient with increasing temperature from 20 to 50° C (68 to 122° F). in other words, we can see that a penetration kinetics of chlorides is lower at low temperatures 19 (5°C) (41°F) resulted with an effective diffusion coefficient (D_{mig}) of more than about two 20 times lower in an ambient temperature of 20°C (68°F), and a penetration rate of chlorides 21 with higher temperature (50°C) (122°F), has led to about three times diffusion coefficient in 22 relation to a temperature of 20°C (68°F). It is worth to mention that the increase of diffusion 23 coefficient with the temperature level for each concrete investigated is consistent with some 24 works without taking reference to the methods used by these authors^{10,25,26,32-34}. 25

In fact, at the temperature of 5°C (41°F), the coefficient of diffusion is lower for both
concrete, because ionic diffusion and chemical reaction are showed down; this finding is in
accordance with some works^{32,61}.

In the case of temperature 20 and 30°C (68 and 86°F) experimentally, the both concrete
diffusion behaved slightly evolution in terms of chloride diffusivity registered; that display
limited to a relative variation of 23%.

However, we can also observe that the effect of the increase in temperature causes a large
coefficient in the temperature range from 30 to 50°C (86 to 122°F) then the average variation
is about 33% for a gap of 10°C (50°F). As a consequence, the effect of the speed level of
chloride penetration is due to the impact of the temperature level on the diffusion coefficient
in the temperature range above 30°C (86°F). This was evidenced by a bi-linear trend (see Fig.
which is more representative of the evolution of diffusion temperature.

In fact, the diffusion coefficient values tend to increase with temperature; that means the temperature modify significantly the diffusion coefficient. Such evolution can be expected to have a substantial impact on the service life of reinforced concrete in chloride environments. Therefore, structures exposed to hot climates will potentially deteriorate more rapidly due to increased transport and chemical reaction rates. This observation is in accordance with other work on slightly different materials^{10,32,61}.

Of this, it's more important to take role of temperature on ionic transport in cementitiousmaterials, in order not to underestimate the life of structures.

Furthermore, the D_{mig} of concrete can be estimate based on the energy calculated by the Arrhenius equation at different temperatures. The relationship of the logarithm Ln (D_{mig}) as a function of the reciprocal of the absolute temperature is shown in **Fig. 7**.

From these Figure, the adjustment of the curve made by linear regression analysis of the Arrhenius equation, leads us to estimate by means of the slope of this line the value of the activation energy which is respectively about 32.45 kJ/mol for OC and 30.02 kJ/mol for
CPZ10 (see Fig. 7). The correlation coefficients for the lines obtained for OC and CPZ10
were calculated to be 0.98. Therefore, it can be concluded that the diffusion of Cl⁻ in concrete
follows the Arrhenius theory and it can be noted that logarithms of the diffusivity of chloride
in concrete, were linearly proportional to the reciprocal of absolute temperature.

The result of activation energy obtained is close to those obtained by some authors^{10,26,28,30}
cited, a value that fluctuates between 17.9 and 40 kJ/mol for cement, mortar and concrete
materials.

We mention that the activation energies obtained from cement paste might be different from 9 those obtained from concrete. Thus, we will compare our activation energies values with 10 those obtained by Dousti et al.¹⁰, including control concrete (Ea = 29.40 kJ/mol) and concrete 11 mixture incorporating 10% of the natural zeolite (Ea = 28.88 kJ/mol), which seems close 12 natural pozzolan used in this study⁵⁶. Then, it seems that the values obtained for the two kinds 13 of concretes are relatively close. This fact indicates that the kinetics chloride diffisuvity in 14 concrete apparently agrees with the Arrhenius theory. At the end, from experimental results, 15 the activation energy calculated can be used into Eq. (1) to estimate diffusion coefficients at 16 different temperatures. Fig. 8 shows the comparison between the experimentally data obtained 17 18 and the calculated values. Then, we conclude that exists a good agreement as confirmed by Dousti et al.¹⁰. 19

- 20
- 21

CONCLUSIONS

The objective of this study was to evaluate the influence of pozzolanic substitution and the effect of temperature on the effective diffusion coefficient of chloride in the concretes. The main conclusions of the present study are: The characterization by MIP measurements of concrete for substitution of part of the
 cement mass proportion (10%) of the pozzolan showed a significant reduction in the
 porosity of the CPZ10 concrete than OC concrete. This was explained by the reduction of
 the pores volume and the critical diameter, which leads a microstructure more compact;
 whole largely conditioning the transport mechanisms in the concrete. In terms of
 sustainability, it is systematically confirmed by recording a reduction of diffusion
 coefficients.

8 2. The presence of pozzolan in the cement used as mass substitution (10%) can significantly
9 reduce porosity and effective diffusion coefficient of concrete studied for all temperatures
10 range.

3. The temperature level has an impact on the kinetics of penetration of chlorides. Then, it always recording an increase of the effective diffusion coefficient of both concrete OC and CPZ10 studied when the temperature rising. There is a decreasing regression between coefficient diffusion and time lag. Thus, the time lag (T_{lag}) was almost decreasing and the influence of temperature is well related to the weakness of binding chloride which becomes minimal above 30°C (86°F) as confirmed by an increase of diffusion coefficient du the speed diffusion and close time lag.

4. The activation energy calculated from the Arrhenius equation remains close to thatpresented in the literature.

5. Finally, it can be seen that the relationship between the logarithms of diffusion coefficient
and reciprocal of absolute temperature are linearly distributed. Therefore, it can be concluded
that the behaviour of diffusion Cl- in concrete follows the Arrhenius theory. Also, a good
agreement was found between the experimental data and the Arrhenius theory.

24

ACKNOWLEDGEMENTS

| 1 | The authors would like to acknowledge the financial support of TASSILI project |
|----|---|
| 2 | (10MDU811) on durability and aging of concrete materials, maintenance and reliability of |
| 3 | structures on the coast, whose funding allowed for this work. Our thanks go also to GeM |
| 4 | Laboratory (France) and EOLE Laboratory (Algeria) for their support. |
| 5 | |
| 6 | REFERENCES |
| 7 | 1. Verbeck, G. J., "Mechanisms of corrosion in concrete," in 'Corrosion of Metals in |
| 8 | Concrete', SP-49, American Concrete Institute, 1975, pp. 21-38. |
| 9 | 2. Hassain, S. E., Al-Gahtani, A. S., Rasheeduzzafar, "Chloride threshold for corrosion of |
| 10 | reinforcement in concrete," ACI Materials Journal, V. 93, No. 6, 1996, pp. 1-5. |
| 11 | 3. Kondraivendhan, B., and Bhattacharjee B. Effect of age and water-cement ratio on size and |
| 12 | dispersion of pores in ordinary portland cement paste," ACI Materials Journal, V. 107, No. 2, |
| 13 | 2010, pp. 147–154. |
| 14 | 4. Ellis, W. E. Jr., Rigg, E. H. and Butler, W. B., "Comparative results of utilization of fly |
| 15 | ash, silica fume and GGBFS in reducing the chloride permeability of concrete," in 'Durability |
| 16 | of Concrete', SP-126, American Concrete Institute, Detroit, MI, 1991, pp. 443-458. |
| 17 | 5. Mehta, P. K., "Role of pozzolanic and cementitious material in sustainable development of |
| 18 | concrete industry," In: Malhotra VM, editor. Proceedings of the sixth CANMET/ACI/JCI, |
| 19 | international conference on fly ash, silica fume and natural Pozzolans in concrete, American |
| 20 | Concrete Institute, Michigan, ACI SP-178, V. 1, 1998, p. 1–20. |
| 21 | 6. Collepardi, S., Corinaldesi, V., Moriconi, G., Bonora, G. and Collepardi, M., "Durability of |
| 22 | high-performance concretes with pozzolanic and composite cements," ACI special report SP |
| 23 | 192-10, American Concrete Institute, 2000. |

- 7. Das, B. B., and Kondraivendhan, B., "Implication of pore size distribution parameters on
 compressive strength, permeability and hydraulic diffusivity of concrete," *Construction and Building Materials*, V. 28, No. 1, 2012, pp. 382-386.
- 8. Hu, Y. J., and Du, Y. L., "Effect of Pore Structure on the Chloride Permeability of
 Concrete with Mineral Admixture," *Advanced Materials Research*, V. 690-693, 2013, pp.
 835-838.
- 9. Dhir, R. K., Jones, M. R., and Elghaly, A.E., "PFA concrete: exposure temperature effects
 on chloride diffusion," *Cement and Concrete Research.*, V. 23, No. 5, 1993, pp. 1105–1114.
- 9 10. Dousti, A., Rashetnia, R., Ahmadi, B., and Shekarchi, M., "Influence of exposure
 10 temperature on chloride diffusion in concretes incorporating silica fume or natural zeolite,"
 11 *Construction and Building Materials*, V. 49, 2013, pp. 393-399.
- 11. Alexander, M., Bertron, A., and Belie, N. D., "Performance of cement-Based materials in
 aggressive aqueous environments," Eds RILEM TC211-PAE, state of the art reports 10,
 chap.13, Springer, 2013, pp. 319-343.
- 12. Alfarabi, S., Loughlin, K. F., Azad, A. K., and Navaz, C. M., "Determination of the
 Effective Chloride Diffusion Coefficient in Concrete via a Gas Diffusion Technique," *ACI Materials Journal*, V. 94, No. 3, 1997, pp. 227-233.
- 18 13. Castellote, M., Andrade, C., and Alonso, C., "Measurement of the steady and nonsteady 19 state chloride diffusion coefficients in a migration test by means of monitoring the 20 conductivity in the anolyte chamber - Comparison with natural diffusion tests," *Cement and*
- 21 *Concrete Research*, V. 31, No. 10, 2001, pp. 1411-1420.
- 22 14. Stephen, L. D., Detwiler, R. J., and Hooton R. D., "Testing Transport Properties of
- 23 Concrete," ACI Journal Concrete International, V. 32, No. 11, 2010, pp. 33-38

15. ASTM C1202-05, "Standard Test Method for Electrical Indication of Chloride's Ability
 to Resist Chloride," Annual Book of ASTM Standards, V. 04.02, ASTM international, West
 Conshohocken, PA, 2005.

4 16. ASTM C1556, Determining the apparent Chloride Diffusion Coefficient of Cementitious
5 Mixtures by Bulk Diffusion," ASTM Standards, ASTM International, West Conshohocken,
6 PA, 2011.

- 7 17. Maage, M., Helland, S., Poulsen, E., Vennesland, Ø., and Carlsen, J. E., "Service life
 8 prediction of existing concrete structures exposed to marine environment," *ACI Materials*9 *Journal*, V. 93, No. 6, 1996, pp. 602–608.
- 10 18. Luciano, J., and Miltenberger, M., "Predicting chloride diffusion coefficients from
 11 concrete mixture proportions," *ACI Materials Journal*, V. 96, No. 6, 1999, pp. 698-702.
- 12 19. Thomas, M. D. A., and Bentz, E. C., "Life 365: computer program for predicting the
 13 service life and life-cycle costs of reinforced concrete exposed to chlorides," In: ACI,
 14 Committee 365, Service Life Prediction, Detroit, Michigan; 2001.
- 20. Andrade, C., "Calculation of chloride diffusion coefficient in concrete from ionique
 diffusion measurements," *Cement and Concrete Research*, V. 23, No. 3, 1993, pp. 724–742.
- 17 21. Truc, O., "A new way for determining the chloride diffusion coefficient in concrete from
- 18 steady state diffusion test," *Cement and Concrete Research*, V. 30, No. 2, 2000, pp. 217-226.
- 19 22. Luping, T., and Nilsson, L., "A rapid determination of chloride diffusivity in concrete by
- 20 applying an electrical field," *ACI Materials Journal*, V. 89, No. 1, 1992, pp 49-53.
- 21 23. Tong, L., and GjØrv, O.E., "Chloride diffusivity based on migration testing," *Cement and*
- 22 *Concrete Research*, V. 31, No. 7, 2001, pp. 973–982.
- 23 24. Detwiler, R. J., Kjellsen, K. O., and Gjorv, O.E. "Resistance to Chloride Intrusion of
- 24 Concrete Cured at Different Temperatures," ACI Materials Journal, V. 88, No. 1, 1991, pp.
- 25 19-24.

- 25. Al-Khaja, W. A., "Influence of temperature, cement type and level of concrete
 consolidation on chloride ingress in conventional and high-strength concretes," *Construction and Building Materials*, V. 11, No. 1, 1997, pp. 9-13.
- 26. Yuan, Q., Shi, C., Schutter, G. D., and Audenaert, K., "Effect of temperature on transport
 of chloride ions in concrete," In: Alexander, M. G., Beushausen, H. D., Dehn, F., and Moyo,
 P., Editors. Proceedings of the 2nd International conference on concrete repair, rehabilitation
 and retrofitting, Cape Town, 2008, pp. 345–51.
- 8 27. Panesar, D. K., and Chidiac, S. E., "Effect of cold temperature on the chloride-binding
 9 capacity of cement," *Journal of Cold Regions Engineering* V. 25, No. 4, 2011, pp. 133–144.
- 10 28. Collepardi, M., Marcialis, A., and Turriziani, R., "Penetration of chloride ions into cement
- 11 pastes and concretes," *Journal of the American Ceramic Society*, V. 55, No. 5, 1972, pp. 534–

12 535.

- 29. Goto, S., and Roy, D. M., "Diffusion of ions through hardened cement pastes," *Cement and Concrete Research*, V. 11, No. 5–6, 1981, pp. 751–757.
- 15 30. Page, C. L., Short, N. R., and Tarras, A. E. I., "Diffusion of chloride ions in hardened
- 16 cement pastes," Cement and Concrete Research, V. 11, No. 3, 1981, pp. 395–406.
- 17 31. Nguyen, T.S., Lorente, S., and Carcasses, M., "Effect of the environment temperature on
- 18 the chloride diffusion through CEM-I and CEM-V mortars: an experimental study,"
- 19 Construction and Building Materials, V. 32, No. 2, 2009, pp. 795–803.
- 32. Samson, E., and Marchand, J., "Modeling the effect of temperature on ionic transport in
 cementitious materials," *Cement and Concrete Research*, V. 37, No. 3, 2007, pp. 455–468.
- 22 33. Yang, C. C., and Weng, S. H., "Effect of 95°C temperature on the chloride-migration of
- concrete using electrical field," *Materials Chemistry and Physics*, V. 125, No. 3, 2011, pp.
 876–882.

- 34. Otsuki, N., Madlangbayan, M. S., Nishida, T., Saito, T., and Baccay, M. A., "Temperature
 dependency of chloride induced corrosion in concrete," *Journal of Advanced Concrete Technology*, V. 7, No. 1, 2009, pp. 41-50.
- 4 35. Beton Fib, "Model code for service life design," *Model code*, FIB-Fed, Int du Beton,
 5 CEB-FIP, Bulletin 34, Lausanne, Switzerland, 2006.
- 6 36. NA 442, "Cement: Composition, specifications and conformity criteria for common
 7 cements," Algerian Standard, Algeria, 2005.
- 8 37. ACI 232.1R-00, "Use of Raw or Processed Natural Pozzolans in Concrete," ACI
 9 Committee 232, Manual of Concrete Practice ACI 232.1R-00; ACI, Farmington Hills, MI
 10 2000.
- 38. ASTM C618-12a, "Standard specification for coal fly ash and raw or calcined natural
 pozzolan for use in concrete," *American Society for Testing and Materials*, West
 Conshohocken, PA, 2012.
- 39. ASTM C595, "Standard Specification for Blended Hydraulic Cements," *American Society for Testing and Materials*, West Conshohocken, PA, 2003.
- 40. Kaid, N., Cyr, M., Julien, S., and Khelafi, H., "Durability of concrete containing a natural
 pozzolan as defined by a performance-based approach," *Con. Buil. Mat.* V. 23, No. 12, 2009,
 pp. 3457–3467.
- 41. Boukli, S. M. A., "Contribution à l'étude de la résistance caractéristique des bétons de la
 région de Tlemcen," PhD thesis, University of Tlemcen, Algeria, 2009, p. 234.(in French).
- 42. AFPC-AFREM. "Durabilité des bétons : Méthode recommandée pour la mesure des
 grandeurs associées à la durabilité," *Report of Technical Journeys AFPC- AFREM*, Toulouse,
- 23 France, 1997, p. 283. (in French).

- 43. Ben Fraj A., Bonnet S., Khelidj A., "New approach for coupled chloride/moisture
 transport in non-saturated concrete with and without slag," *Construction and Building Materials*, V. 35, 2012, pp. 761-771.
- 4 44. Djerbi, A., Bonnet, S., Khelidj, A., and Baroghel-bouny, V., "Influence of traversing
 5 crack on chloride diffusion into concrete," *Cement and Concrete Research*, V. 38, No. 6,
 6 2008, pp. 877-883.
- 7 45. NF XP P18-461, "Essai sur béton durci : Essai accéléré des ions chlorure en régime
 8 stationnaire, détermination du coefficient de diffusion effectif des ions chlorure," French
 9 Standard, France, 2012. (in French).
- 46. Mehta, P. K., and Monteiro, P. J. M., "Concrete: Microstructure, Properties and
 Materials," 3rd Edition, the McGraw-Hill Companies, Inc.: New York, NY, USA, 2005.
- 47. Michael Thomas, "Supplementary cementing materials," *CRC Press Taylor & Francis Group*, FL 33487-2742 Boca Raton, NW, USA, 2013.
- 14 48. Kumar, R., and Bhattacharjee, B., "Study on some factors affecting the results in the use
- of MIP method in concrete research," *Cement and Concrete Research*, V. 33, No. 3, 2003, pp.
 417–424.
- 49. Li, L.Y., "A pore size distribution-based chloride transport model in concrete," *Magazine*
- 18 *of Concrete Research*, V. 66, No. 18, 2014, pp. 937-947.
- 50. AutoPore IV 9500, "Operator's Manual V1.04 Appendix D," Micromeritics Instrument
 corporation, USA, 2001.
- 51. Khan, M. I., and Alhozaimy, A. M., "Properties of natural pozzolan and its potential
 utilization in environmental friendly concrete," *Canadian Journal of Civil Engineering*, V. 38,
 No. 1, 2011, pp. 71-78.

- 52. Touil, B., Ghomari, F., Bezzar, A., Khelidj, A., and Bonnet, S., "Les bétons aux
 pouzzolanes en façade maritime," Proceedings 1O-270, CMSS2013, Rabat, Maroc, 2013, p.
 100. (in French).
- 4 53. Yang, C. C., "On the relationship between pore structure and chloride diffusivity from
 5 accelerated chloride migration test in cement-based materials," *Cement and Concrete*6 *Research*, V. 36, No. 7, 2006, pp. 1304-1311.
- 54. Sun, G. W., Sun, W., Zhang, Y. S., and Liu, Z. Y., "Relationship between chloride
 diffusivity and pore structure of hardened cement paste," *Journal of Zhejiang University- Science A (Applied Physics & Engineering)*, V. 12, No.5, 2011, pp. 360-367.
- 55. Coussy, O., and Eymard, R., "Non-linear binding and the diffusion-migration test," *Transport in Porous Media*, V. 53, 2003, pp. 51–74.
- 56. Touil, B., Ghomari, F., Bezzar, A.; Khelidj, A., and Bonnet, S., "Effect of natural
 pozzolan on concrete's durability," ICDS12, Lisboa, Portugal, 31 May 1 June, 2012, p. 8.
- 57. Djerbi, A., Bonnet, S., Khelidj, A., and Baroghel-bouny, V., "Effect of uniaxial
 compressive loading on gas permeability and chloride diffusion coefficient of concrete and
 their relationship," *Cement and Concrete Research*, V. 52, 2013, pp. 131–139.
- 17 58. Touil, B., Ghomari, F., Bezzar, A., Khelidj, A. and Bonnet, S., "Etude des performances
- 18 de durabilité des bétons locaux," Proceedings 29th Meeting of AUGC, Civil engineering at
- the service of the Mediterranean, Tlemcen, Algeria, 29-31 May 2011, V. 2, pp. 53-64. (inFrench).
- 59. Jensen, O. M., Korzen, M. S. H., Jakobsen, H. J., Skibsted, J., "Influence of cement
 constitution and temperature on chloride binding in cement paste," *Advances in Cement Research*, V. 12, No. 2, 2000, pp. 57-64.
- 24 60. Caré S., "Effect of temperature on porosity and on chloride diffusion in cement pastes,"
- 25 Construction and Building Materials, V. 22, 2008, pp. 1560–1573.

| 1 | 61. Lin, S.H., "Chloride diffusion in porous concrete under conditions of variable |
|----|---|
| 2 | temperature," Wärme - und Stoffübertragung, Springer Link, V. 28, No. 7, 1993, pp. 411-415. |
| 3 | |
| 4 | TABLES AND FIGURES |
| 5 | List of Tables: |
| 6 | Table 1 – Chemical compositions of cement and pozzolan (%). |
| 7 | Table 2 – Mineralogical (Bogue) compositions of cement. |
| 8 | Table 3 – Mixture proportions and physical properties. |
| 9 | Table 4 – Coefficients of diffusion at different temperatures. |
| 10 | |
| 11 | List of Figures: |
| 12 | Fig. 1 – Laser granulometry of Cement and Natural pozzolan. |
| 13 | Fig. 2 – Migration cell with hot and cold device. |
| 14 | Fig. 3 – Evolution cumulative increase of chloride concentration in downstream cell of OC |
| 15 | and CPZ10 at different temperatures. |
| 16 | Fig. 4 – Measured porosity in OC and CPZ10 specimens using MIP test. |
| 17 | Fig. 5 – Relationship between the time lag and the diffusion coefficient of function of the |
| 18 | different temperatures. |
| 19 | Fig. 6 – Chloride diffusion coefficient as a function of temperature. |
| 20 | Fig. 7 – Arrhenius plots of the diffusivity in concrete mixtures. |
| 21 | Fig. 8 – Comparison between the experimentally obtained and calculated diffusion |
| 22 | coefficients. |
| 23 | |
| 24 | Table 1–Chemical compositions of cement and pozzolan (%) |

| | CEM II/A 42.5 | Pozzolan |
|------------------|---------------|----------|
| SiO ₂ | 27.95 | 46.8 |

| 5.43 3.05 56.37 | 18.8 10.5 |
|-----------------------|--------------------------------------|
| | |
| 56 27 | |
| 56.37 | 9.2 |
| 0.71 | 3.8 |
| 2.53 | 0.2 |
| 0.30 | 0.8 |
| 0.43 | 0.5 |
| 0.75 | _ |
| 3.11 | 6.5 |
| | 0.71 2.53 0.30 0.43 0.75 |

Table 2–Mineralogical (Bogue) compositions of cement

| | Bogue composition (%) |
|------------------|-----------------------|
| C ₃ S | 55.65 |
| C_2S | 20.18 |
| C ₃ A | 9.77 |
| C_4AF | 9.5 |
| Gypsum | 3 |

Table 3–Mixture proportions and physical properties

| Mix ingredients | OC | CPZ10 |
|---|-----------------|-----------------|
| Coarse aggregate, (kg/m^3) (lb/ft^3) | 1109 (69.23) | 1109 (69.23) |
| Sand, (kg/m^3) (lb/ft^3) | 660 (41.20) | 660 (41.20) |
| Cement CPA-CEM II/A 42.5 (kg/m ³) (lb/ft ³) | 350 (21.84) | 315 (21.84) |
| Pozzolan (kg/m ³) (lb/ft ³) | - | 35 (2.18) |
| w/b (%) | 0.55 | 0.55 |
| Slump (cm) (in) | 8 (3.14) | 7 (2.75) |
| Compressive strength at 28 days (MPa) (psi) | 34.10 (4945.78) | 32.50 (4713.72) |
| Compressive strength at 90 days (MPa) (psi) | 37.80 (5482.42) | 40.20 (5830.51) |
| Water porosity (%) | 15.08 | 9.85 |
| Mercury porosity (%) | 11.39 | 11.39 |

Table 4–Coefficients of diffusion at different temperatures.

| Temp. °C (°F) | Coefficients of diffusion $D_{mig} m^2/s. E^{-12} (ft^2/s)$ | | U | e (Hours) Γ _{lag} | | on Energy J/mol) |
|------------------|--|---------------|-------|-------------------------------|-------|---------------------|
| | OC | CPZ10 | OC | CPZ10 | OC | CPZ10 |
| 5 (41) | 2.03 (21.85) | 1.49 (16.03) | 92.51 | 124.04 | | |
| 20 (68) | 5.13 (55.21) | 3.56 (38.31) | 54.84 | 57.51 | | |
| 30 (86) | 6.71 (72.22) | 4.52 (48.65) | 47.04 | 56.73 | 32.45 | 30.02 |
| 40 (104) | 10.10 (108.71) | 6.34 (68.24) | 44.18 | 51.61 | | |
| 50 (122) | 15.32 (164.90) | 9.91 (106.67) | 41.33 | 44.34 | | |

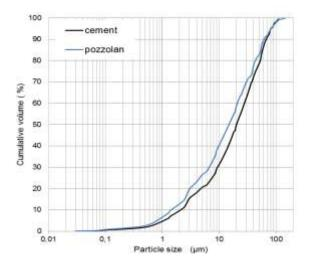
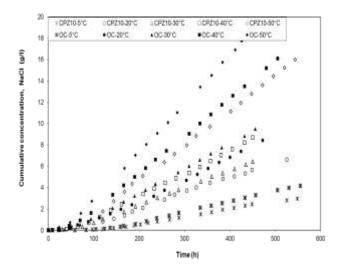


Fig. 1– Laser granulometry of Cement and Natural pozzolan (Note : $1 \mu m = 3.937 \ 10^{-5}$

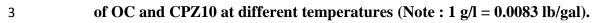




Fig. 2–Migration cell with hot and cold device.



2 Fig. 3–Evolution cumulative increase of chloride concentration in downstream cell



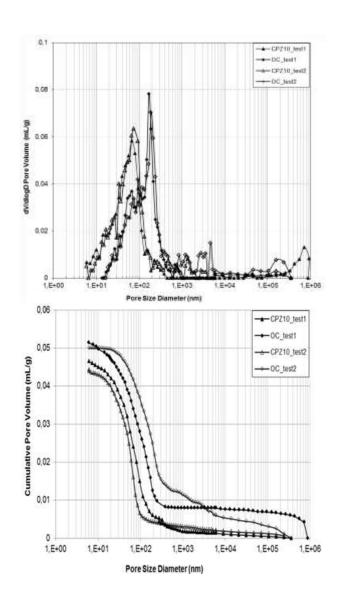
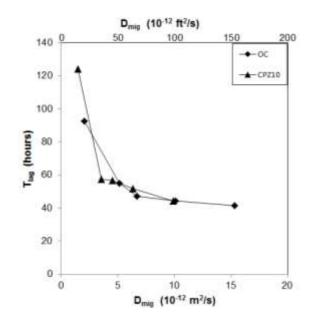
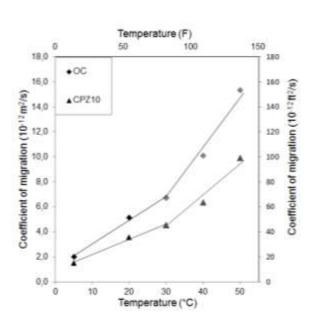


Fig. 4–Measured porosity in OC and CPZ10 specimens using MIP test (Note : 1 nm =
3.937 10⁻⁸ in. and 1 ml/g = 15.337 fl.oz/lb).



5 Fig. 5-Relationship between the time lag and the diffusion coefficient of function of the

different temperatures.





4

6

Fig. 6–Chloride diffusion coefficient as a function of temperature.

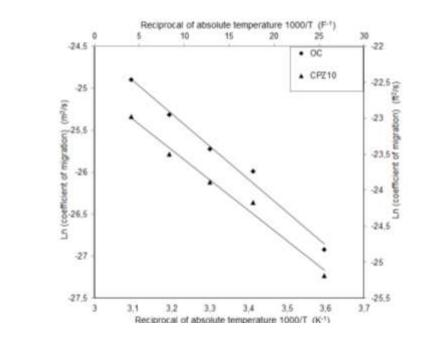



Fig. 7–Arrhenius plots of the diffusivity in concrete mixtures.



5 Fig. 8-Comparison between the experimentally obtained and calculated diffusion

coefficients.