# Calendar and cycling ageing combination of batteries in electric vehicles

Eduardo REDONDO-IGLESIAS<sup>1</sup>, Pascal VENET<sup>2</sup>, Serge PELISSIER<sup>1</sup>

<sup>1</sup>IFSTTAR – LTE <sup>2</sup>AMPERE UMR CNRS 5005 Université de Lyon, France

ESREF2018 Aalborg – 3 October 2018




Calendar and cycling ageing combination of batteries in electric vehicles Outline

1. Introduction

2. Accelerated Ageing Tests

3. Analysis of results



Introduction

Accelerated Ageing Tests

Analysis of results

Conclusion o

#### Introduction

- Electric vehicles
  - Climate change and local pollution
  - Higher energy efficiency
  - Can help renewables development (smart grid)
  - Battery is the limiting factor: cost, lifetime  $\Rightarrow$  limited EV range
- Battery degradation
  - Relies on ageing mechanisms (physico-chemical reactions)
  - Calendar ageing: degradation during rest time
  - Cycling ageing: degradation (directly) induced by charges and discharges
- Accelerated ageing tests
  - ▶ What is the lifetime of a battery for a given application?
  - How to optimise sizing and energy management of a battery pack for a longer life?
  - $\Rightarrow$  Get an answer to these questions in a short time!

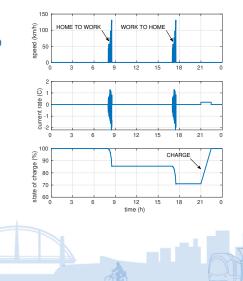
IFSTTAR

Analysis of r

#### Accelerated Ageing Tests

# Electric vehicle use profile

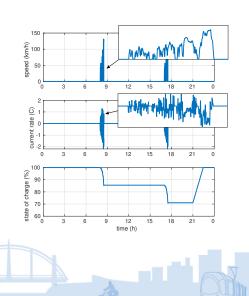
- Domestic use
  - Small electric car
  - Battery pack: 16kWh (320V x 50Ah)
- Daily trip (home-work-home)
  - example: WLTC (single trip)
  - 30 minutes
  - 23 km



Accelerated Ageing Tests

# Electric vehicle use profile

- Domestic use
  - Small electric car
  - Battery pack: 16kWh (320V x 50Ah)
- Daily trip (home-work-home)
  - example: WLTC (single trip)
  - 30 minutes
  - 23 km



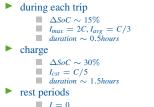
nalysis of results

Conclusion o

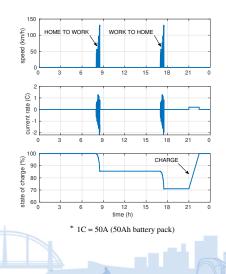


#### Electric vehicle use profile





 $\sim 21.5$  hours a day



ESREF2018 — Aalborg - 2018/10/03 — Eduardo REDONDO-IGLESIAS

IFSTTAR

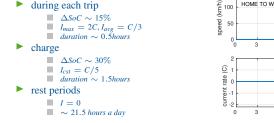
Analysis of results

150

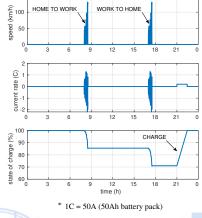


#### Electric vehicle use profile





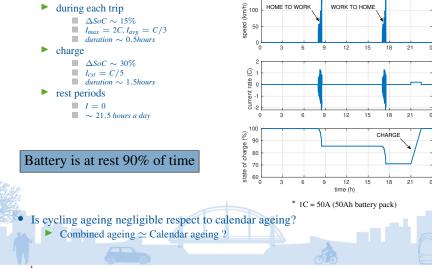
Battery is at rest 90% of time



IFSTTAR

Analysis of results





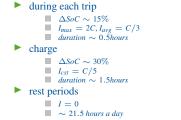
150

ESREF2018 - Aalborg - 2018/10/03 - Eduardo REDONDO-IGLESIAS

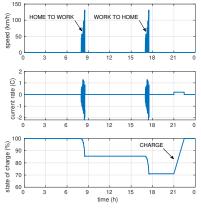


#### Electric vehicle use profile





Battery is at rest 90% of time



\* 1C = 50A (50Ah battery pack)



- Combined ageing  $\simeq$  Calendar ageing ?
- Are both ageing modes arithmetically cumulative?
- Combined ageing  $\simeq$  Calendar ageing + Cycling ageing ? IFSTTAR

ESREF2018 — Aalborg - 2018/10/03 — Eduardo REDONDO-IGLESIAS

Accelerated Ageing Tests Experimental setup

- Cell technology:
  - lithium-ion NMC/graphite (3.7 V) ►



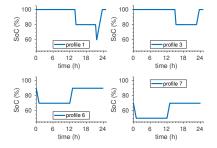
#### Accelerated Ageing Tests Experimental setup

- Cell technology:
  - ► lithium-ion NMC/graphite (3.7 V)
- Calendar ageing
  - SoC = 100, 90, 80, 70, 50%



#### Accelerated Ageing Tests Experimental setup

- Cell technology:
  - ► lithium-ion NMC/graphite (3.7 V)
- Calendar ageing
  - ▶ SoC = 100, 90, 80, 70, 50%
- Cycling ageing
  - 7 different profiles
  - most of time at rest
  - very low current rate:
    - C/2 discharge
    - C/5 charge

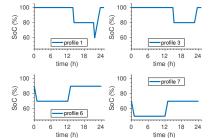




IFSTTAR

#### Accelerated Ageing Tests Experimental setup

- ٠ Cell technology:
  - lithium-ion NMC/graphite (3.7 V)
- Calendar ageing
  - ▶ SoC = 100, 90, 80, 70, 50%
- Cycling ageing
  - 7 different profiles
  - most of time at rest
  - very low current rate:
    - C/2 discharge
      - C/5 charge

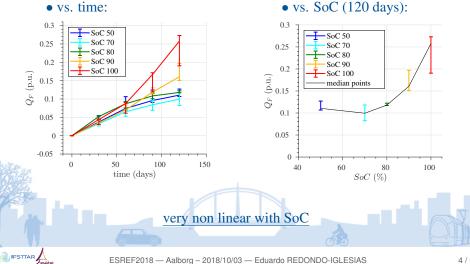


- For all ageing tests (cycling + calendar)
  - $T = 60^{\circ}C$
  - 3 cells for each ageing condition (15 cells in calendar ageing, 21 cells in cycling ageing)
  - capacity measurements every month

ESREF2018 — Aalborg - 2018/10/03 — Eduardo REDONDO-IGLESIAS

# Accelerated Ageing Tests Results

# Calendar ageing



#### Introduction

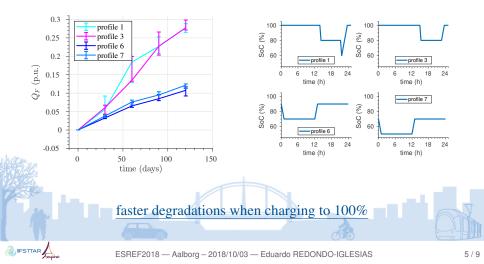
Accelerated Ageing Tests

Analysis of results

Conclusion o

# Accelerated Ageing Tests Results

# Cycling ageing



Analysis of results

Conclusion o

#### Analysis of results



Analysis of results

Conclusion o

#### Analysis of results

#### How to separate calendar and cycling parts of ageing?

• Cumulative damage approach



Conclusion o

#### Analysis of results

- Cumulative damage approach
  - Lifetime modelling of devices



Conclusion o

#### Analysis of results

- Cumulative damage approach
  - Lifetime modelling of devices
  - Decompose device's life into «events»



IESTTAR

Analysis of results

Conclusion o

#### Analysis of results

- Cumulative damage approach
  - Lifetime modelling of devices
  - Decompose device's life into «events»

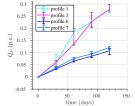
$$Q_F = Q_{F, cal} + Q_{F, cyc}$$


- $Q_F$ : Total capacity fade
- $Q_{F, cal}$ : Capacity fade due to **calendar ageing**
- $Q_{F, cyc}$ : Capacity fade caused by cycling

#### Analysis of results

#### Cumulative damage approach

## Cycling tests:



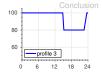


Example: profile 3

ESREF2018 - Aalborg - 2018/10/03 - Eduardo REDONDO-IGLESIAS

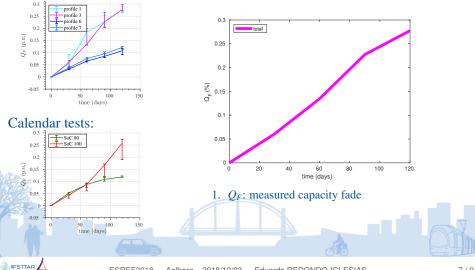
#### Analysis of results

#### Cumulative damage approach





#### Example: profile 3



ESREF2018 - Aalborg - 2018/10/03 - Eduardo REDONDO-IGLESIAS


#### Introduction

Accelerated Ageing Tests

Analysis of results

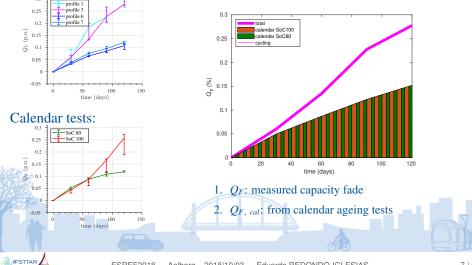
#### Analysis of results

#### Cumulative damage approach






#### Example: profile 3



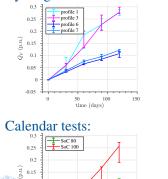
ESREF2018 — Aalborg - 2018/10/03 — Eduardo REDONDO-IGLESIAS

#### Analysis of results

#### Cumulative damage approach



#### Cycling tests:

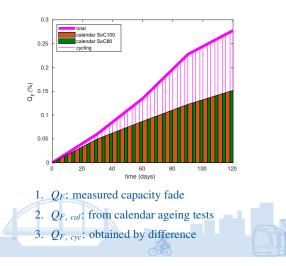


50 100

time (days)

150

## Example: profile 3



0.15

0.05 0

-0.05

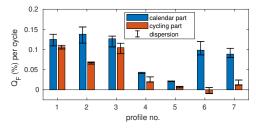
o.1

ESREF2018 — Aalborg - 2018/10/03 — Eduardo REDONDO-IGLESIAS

#### Analysis of results

# Calendar and cycling parts of ageing

### Capacity fade per cycle:





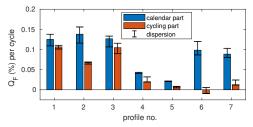
Analysis of results

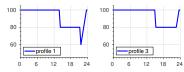
Conclusion o

#### Analysis of results

## Calendar and cycling parts of ageing

# Capacity fade per cycle:





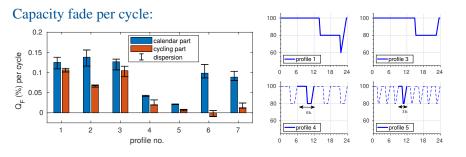



Analysis of results

Conclusion o

#### Analysis of results

## Calendar and cycling parts of ageing



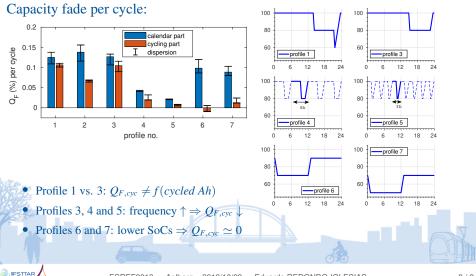


Analysis of results

Conclusion o

#### Analysis of results

# Calendar and cycling parts of ageing



ESREF2018 - Aalborg - 2018/10/03 - Eduardo REDONDO-IGLESIAS

Conclusion

#### **Conclusions:**

- Electric vehicle application
  - not continuous cycling (calendar and cycling combination)
  - very low current rates
- Calendar ageing is very non linear respect to SoC
- Cycling ageing combined to calendar ageing may accelerate degradation
  - very significant at full charges (100%)
  - less influence when charging at lower SoC levels (90, 70%)
  - decreases rapidly with cycling frequency (from 24 to 6 or 3 hours)



IESTTAR

Analysis of results

Conclusion

#### **Conclusions:**

- Electric vehicle application
  - not continuous cycling (calendar and cycling combination)
  - very low current rates
- Calendar ageing is very non linear respect to SoC
- Cycling ageing combined to calendar ageing may accelerate degradation
  - very significant at full charges (100%)
  - less influence when charging at lower SoC levels (90, 70%)
  - decreases rapidly with cycling frequency (from 24 to 6 or 3 hours)
    - $\Rightarrow$  Is cycling ageing negligible respect to calendar ageing?
      - Not when charging to 100% SoC.

IESTTAR

Analysis of results

Conclusion

#### Conclusions:

- Electric vehicle application
  - not continuous cycling (calendar and cycling combination)
  - very low current rates
- Calendar ageing is very non linear respect to SoC
- Cycling ageing combined to calendar ageing may accelerate degradation
  - very significant at full charges (100%)
  - less influence when charging at lower SoC levels (90, 70%)
  - decreases rapidly with cycling frequency (from 24 to 6 or 3 hours)
    - $\Rightarrow$  Is cycling ageing negligible respect to calendar ageing?
      - Not when charging to 100% SoC.
    - $\Rightarrow$  Are both ageing modes arithmetically cumulative?
      - No, it depends of SoC, frequency and shape of cycles.

Conclusion

#### **Conclusions:**

- Electric vehicle application
  - not continuous cycling (calendar and cycling combination)
  - very low current rates
- Calendar ageing is very non linear respect to SoC
- Cycling ageing combined to calendar ageing may accelerate degradation
  - very significant at full charges (100%)
  - less influence when charging at lower SoC levels (90, 70%)
  - decreases rapidly with cycling frequency (from 24 to 6 or 3 hours)
    - $\Rightarrow$  Is cycling ageing negligible respect to calendar ageing?
      - Not when charging to 100% SoC.
    - $\Rightarrow$  Are both ageing modes arithmetically cumulative?
      - No, it depends of SoC, frequency and shape of cycles.

Further work:

- Incremental capacity analyses (ageing mechanisms)
- Empirical degradation model (single or multiple ageing mechanism)
- Validation tests

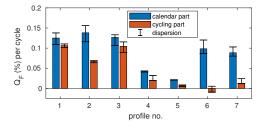
ESREF2018 — Aalborg - 2018/10/03 — Eduardo REDONDO-IGLESIAS

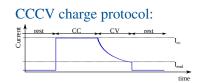
Thank you for your attention Any questions?

Eduardo REDONDO-IGLESIAS cv.archives-ouvertes.fr/redondo



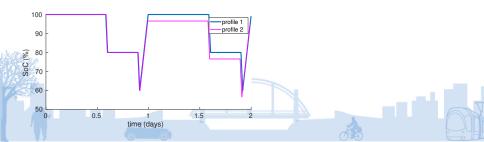
## Calendar and cycling parts of ageing (profile 1 vs. 2)



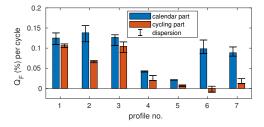



#### • Profile 2 is like profile 1 but:

- ▶ final charge with CC 6 days/week
- final charge with CCCV 1 day/week



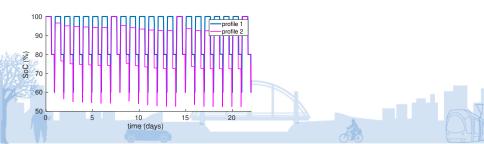
# Calendar and cycling parts of ageing (profile 1 vs. 2)



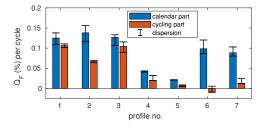


#### • Profile 2 is like profile 1 but:

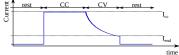
- ▶ final charge with CC 6 days/week
- ▶ final charge with CCCV 1 day/week



# Calendar and cycling parts of ageing (profile 1 vs. 2)



# CCCV charge protocol:



- Profile 2 is like profile 1 but: ۲
  - final charge with CC 6 days/week
  - final charge with CCCV 1 day/week

