

Influence of periodically fluctuating material parameters on the stability of explicit high-order spectral element methods

Ruben Sevilla, Régis Cottereau

▶ To cite this version:

Ruben Sevilla, Régis Cottereau. Influence of periodically fluctuating material parameters on the stability of explicit high-order spectral element methods. Journal of Computational Physics, 2018, 373, pp.304 - 323. 10.1016/j.jcp.2018.07.002. hal-01898567

HAL Id: hal-01898567

https://hal.science/hal-01898567

Submitted on 4 Nov 2018

HAL is a multi-disciplinary open access archive for the deposit and dissemination of scientific research documents, whether they are published or not. The documents may come from teaching and research institutions in France or abroad, or from public or private research centers. L'archive ouverte pluridisciplinaire **HAL**, est destinée au dépôt et à la diffusion de documents scientifiques de niveau recherche, publiés ou non, émanant des établissements d'enseignement et de recherche français ou étrangers, des laboratoires publics ou privés.

Influence of periodically fluctuating material parameters on the stability of explicit high-order spectral element methods

Ruben Sevilla*

Zienkiewicz Centre for Computational Engineering, College of Engineering, Swansea University, Swansea, SA1 8EN, Wales, UK.

Régis Cottereau

MSSMat, CNRS, CentraleSupélec, Université Paris-Saclay, France

Abstract

This paper aims at studying the influence of material heterogeneity on the stability of explicit time marching schemes for the high-order spectral element discretisation of wave propagation problems. A periodic fluctuation of the density and stiffness parameters is considered, where the period is related to the characteristic element size of the mesh. A new stability criterion is derived analytically for quadratic and cubic one-dimensional spectral elements in heterogeneous materials by using a standard Von Neumann analysis. The analysis presented illustrates the effect of material heterogeneity on the stability limit and also reveals the origin of instabilities that are often observed when the stability limit derived for homogeneous materials is adapted by simply changing the velocity of the wave to account for the material heterogeneity. Several extensions of the results derived for quadratic and cubic one-dimensional spectral elements are discussed, including higher order approximations, different periodicity of the material parameters and higher dimensions. Extensive numerical results demonstrate the validity of the new stability limits derived for heterogeneous materials with periodic fluctuation. Finally numerical examples of the

Email address: r.sevilla@swansea.ac.uk (Ruben Sevilla)

^{*}Corresponding author

stability for randomly fluctuating material properties are also presented, discussing the applicability of the theoretical limits derived for material properties with periodic fluctuation.

Keywords: spectral element method, explicit time integration, stability, heterogeneous media, high-order

1. Introduction

Explicit time marching schemes for high-order spectral element discretisations of wave propagation problems are known to be conditionally stable [1]. For a homogeneous one-dimensional problem with constant element size, the stability criterion is given by

$$\alpha = \frac{c\Delta t}{h} \le \alpha_M,\tag{1}$$

- where c is the wave velocity, Δt is the time step, and h is the characteristic ele-
- ment size. The stability limit, α_M , is a scalar that depends upon the polynomial
- order p and the dimensionality of the problem d. Its value can be derived ana-
- ⁵ lytically for homogeneous media [1, 2, 3, 4, 5]. Table 1 summarises the values for
- ₆ polynomial approximations up to order p=5 when the spectral element method
- ₇ is combined with the Leap-Frog time marching scheme. For regular meshes in
- d dimensions, the value of the stability limit is simply that for one-dimensional problems divided by \sqrt{d} .

Table 1: Approximate value of the stability limit α_M for spectral elements of polynomial order p with the Leap-Frog scheme assuming a regular mesh and constant wave velocity.

p =	1	2	3	4	5
1D	1.00	0.40	0.23	0.14	0.10
2D	0.70	0.28	0.16	0.10	0.07
3D	0.57	0.23	0.13	0.08	0.05

9

The results in Table 1 are derived for homogeneous material parameters and 10 regular meshes. Numerical tests showing the negative influence of the deforma-11 tion of the elements on the stability are reported in [1]. Some hints can also be found about the error induced by the presence of a discontinuity or heterogeneity of the material properties [6, 7, 1], but no general stability criteria exists in 14 that case. A rule of thumb extending Equation (1) is typically applied, in which 15 (i) the polynomial order is indirectly taken into account by choosing h as the smallest distance between two interpolation points in an element, (ii) elementwise maximum, average, or local value of the velocity c(x) is chosen, and (iii) a 18 heuristic value of the stability criteria α_M is considered. Most authors (see for instance [8, 9, 10]) choose a stability criterion close to 0.3-0.4, but it can go 20 as high as 0.6 [11, 12], or as low as 0.07 for non-conforming meshes [13] (with 21 discontinuous Galerkin approach). As with any heuristic criterion, the risk is either to run into unstable cases by considering a high value or to waste 23 computational resources by employing a low value. 24

This paper aims at describing the influence of material heterogeneity on 25 the stability of explicit time marching schemes for the high-order spectral el-26 ement discretisation of wave propagation problems. A periodic fluctuation of 27 the density and stiffness parameters is considered, whose period is related to 28 the characteristic element size h. A classical Von Neumann stability analysis is performed for quadratic and cubic spectral elements in one dimension. This 30 analysis not only provides an analytical stability limit but also demonstrates 31 that a heuristic approach can lead to unstable simulations or to unnecessary expensive simulations when the stability limit derived for the homogeneous case is 33 adapted by simply changing the velocity of the wave to account for the material 34 heterogeneity. It is worth noting that this is true even for relative low orders 35 of approximation (e.g. p = 2). Several extensions of the results derived for quadratic and cubic one-dimensional spectral elements are discussed, including higher order approximations, different periodicity of the material parameters 38 and higher dimensions. A number of numerical examples are presented to show the validity of the stability limits obtained. These values are also compared with

- 41 the stability limits that would be derived from the results available in the liter-
- 42 ature for homogeneous materials. Finally, the paper presents several numerical
- 43 examples to discuss the validity of the stability limits obtained for periodically
- 44 fluctuating material properties when applied to problems with randomnly fluc-
- tuating material properties.

⁴⁶ 2. Problem statement and discretisation

7 2.1. Weak formulation

Let us consider the one-dimensional acoustic wave equation in a heterogeneous medium Ω characterised by a density function $\eta(x)$ and a Lamé parameter $\gamma(x)$,

$$\eta(x)\frac{\partial^2 u(x,t)}{\partial t^2} - \frac{\partial}{\partial x}\left(\gamma(x)\frac{\partial u(x,t)}{\partial x}\right) = f(x,t), \quad \text{for } (x,t) \in \Omega \times (0,T], \quad (2)$$

where u(x,t) is a scalar field, f(x,t) denotes a time-dependent external force and T denotes the final time. The problem is closed by considering appropriate initial and boundary conditions, namely

$$u(x,0) = u_0(x), \quad \frac{\partial u(x,0)}{\partial t} = v_0(x), \quad \text{for } x \in \Omega.$$
 (3)

and

$$u(x,t) = u_d(t), \quad \text{for } x \in \partial\Omega \times (0,T],$$
 (4)

- where, to simplify the presentation, only Dirichlet boundary conditions are con-
- 49 sidered.

The weak statement equivalent to the strong form (2), is obtained by multiplying Equation (2) by a test function w(x), integrating in the whole domain and performing an integration by parts of the term with second order spatial derivatives. The resulting weak form reads: find $u(x,t) \in \mathcal{W}_t$ such that $u(x,t) = u_d(t)$ on $\partial\Omega \times [0,T]$ and

$$\int_{\Omega} \eta(x)w(x)\frac{\partial^2 u(x,t)}{\partial t^2}dx + \int_{\Omega} \gamma(x)\frac{\partial w(x)}{\partial x}\frac{\partial u(x,t)}{\partial x}dx = \int_{\Omega} w(x)f(x,t)dx, \quad (5)$$

for all $w(x) \in \mathcal{H}_0^1(\Omega)$, where

$$\mathcal{W}_t = \left\{ u \mid u(\cdot, t) \in \mathcal{H}^1(\Omega), t \in [0, T] \text{ and } u(x, t) = u_d(x, t) \text{ for } (x, t) \in \partial\Omega \times [0, T] \right\}.$$
(6)

2.2. Spatial and temporal discretisation

The spatial domain is discretised in elements $\Omega_i = [x_i, x_{i+1}]$ and a nodal approximation of the solution is considered within each element using the Gauss-Lobatto-Legendre (GLL) points, denoted by $\{x_i, x_{i,1}, \dots, x_{i,p-1}, x_{i+1}\}$. The first and last GLL points within an element correspond to the vertices, x_i and x_{i+1} , respectively. The approximate solution within an element Ω_i , $u_h^i = u_{h|\Omega_i}$, is given by

$$u_h^i(x,t) = N_i(x)U_i(t) + N_{i+1}(x)U_{i+1}(t) + \sum_{j=1}^{p-1} N_{i,j}(x)U_{i,j}(t),$$
 (7)

- where $\{N_i, N_{i,1}, \dots, N_{i,p-1}, N_{i+1}\}$ are Lagrange polynomials of degree p and
- $\{U_i, U_{i,1}, \dots, U_{i,p-1}, U_{i+1}\}$ denote the time-dependent values of the solution at
- the nodal points.

Introducing the approximation of the solution in the weak formulation of Equation (5) and selecting the space of the weighting functions to be the same as the space of the interpolation functions, leads to the semi-discrete system of ordinary differential equations

$$\mathbf{M}\frac{d^2\mathbf{U}}{dt^2} + \mathbf{K}\mathbf{U} = \mathbf{F},\tag{8}$$

where the mass matrix M, the stiffness matrix K and the forcing vector F are given by

$$M_i^j = \int_{\Omega} \eta N_i N_j d\Omega, \qquad K_i^j = \int_{\Omega} \gamma \frac{\partial N_i}{\partial x} \frac{\partial N_j}{\partial x} d\Omega, \qquad F_i = \int_{\Omega} N_i f d\Omega$$
 (9)

- and computed by assembling the elemental contributions.
- The integrals are computed using a numerical quadrature defined over the
- reference element. In a standard finite element method, Gauss-Legendre quadra-
- tures are considered, providing the highest order possible for a given set of inte-
- gration points. However, this formulation leads to a dense global mass matrix.

- In the so-called spectral element method (SEM) [14, 15], the quadrature points
- ₆₀ are selected to be the same as the nodal points (i.e. the GLL distribution),
- 61 leading to a diagonal global mass matrix.

The main benefit of the SEM is its efficiency when combined with an explicit time marching algorithm. In this work, the classical second-order accurate Leap-Frog scheme is considered. At each time step, the solution is advanced in time according to

$$\mathbf{U}^{n+1} = 2\mathbf{U}^n - \mathbf{U}^{n-1} + \Delta t^2 \mathbf{M}^{-1} \left(\mathbf{F}^n - \mathbf{K} \mathbf{U}^n \right), \tag{10}$$

- ₆₂ where it is worth emphasising that, in the context of the SEM, each time step
- only involves the solution of a trivial system of equations with diagonal mass
- 64 matrix.

55 3. Stability analysis for quadratic spectral elements

In this section, the model problem of Equation (2) is considered in $\Omega = \mathbb{R}$ with no external forces and the classical Von Neumann stability analysis is performed for the SEM with quadratic elements. A one-dimensional uniform mesh is considered where the element size is defined as

$$h = x_{i+1} - x_i, \quad \forall i \in \mathbb{Z} \tag{11}$$

and the material properties are considered periodic, with period equal to the element size h, that is

$$\gamma(x) = \gamma(x + rh)$$
 and $\eta(x) = \eta(x + rh)$, $\forall x \in \Omega$, $\forall r \in \mathbb{Z}$. (12)

66 3.1. Dispersion relations

The SEM produces the following semi-discrete equations

$$M_{i}^{i} \frac{d^{2}U_{i}}{dt^{2}} + \left(K_{i-1}^{i}U_{i-1} + K_{i-1,1}^{i}U_{i-1,1} + K_{i}^{i}U_{i} + K_{i,1}^{i}U_{i,1} + K_{i+1}^{i}U_{i+1}\right) = 0,$$
(13)

$$M_{i,1}^{i,1} \frac{d^2 U_{i,1}}{dt^2} + \left(K_i^{i,1} U_i + K_{i,1}^{i,1} U_{i,1} + K_{i+1}^{i,1} U_{i+1} \right) = 0, \tag{14}$$

for a vertex and an interior node of a quadratic element respectively where, using the corresponding GLL quadrature points, the terms of the mass and stiffness matrix are given by

$$M_{i}^{i} = \frac{h}{3}\eta_{i}, \qquad M_{i,1}^{i,1} = \frac{2h}{3}\eta_{i,1}, \qquad K_{i}^{i} = \frac{2}{3h}\left(5\gamma_{i} + \gamma_{i,1}\right), \qquad K_{i,1}^{i,1} = \frac{16}{3h}\gamma_{i}, \tag{15}$$

$$K_{i-1,1}^{i} = K_{i,1}^{i} = K_{i}^{i,1} = -\frac{8}{3h}\gamma_{i}, \qquad K_{i-1}^{i} = K_{i+1}^{i} = \frac{1}{3h}(3\gamma_{i} - 2\gamma_{i,1}).$$
 (16)

Assuming plane wave solutions

$$U_i = \alpha_1 e^{I(ikh - w_h t)}$$
 $U_{i,1} = \alpha_2 e^{I([i+1/2]kh - w_h t)},$ (17)

with $I = \sqrt{-1}$, Equations (13) and (14) lead to the following generalised eigenvalue problem

$$\widehat{\mathbf{K}} \begin{pmatrix} \alpha_1 \\ \alpha_2 \end{pmatrix} = w_h^2 \widehat{\mathbf{M}} \begin{pmatrix} \alpha_1 \\ \alpha_2 \end{pmatrix} \tag{18}$$

where

$$\widehat{\mathbf{K}} = \begin{pmatrix} 2\cos(kh)K_{i+1}^i + K_i^i & K_{i-1,1}^i e^{-Ikh/2} + K_{i,1}^i e^{Ikh/2} \\ K_{i,1}^i e^{-Ikh/2} + K_{i-1,1}^i e^{Ikh/2} & K_{i,1}^{i,1} \end{pmatrix}$$
(19)

and

$$\widehat{\mathbf{M}} = \begin{pmatrix} M_i^i & 0\\ 0 & M_{i,1}^{i,1} \end{pmatrix}. \tag{20}$$

The characteristic equation of the generalised eigenvalue problem (18) is

$$\left(\frac{hw_h}{c_\star}\right)^4 - 4\left(6\beta^2 - \delta\omega^2\right) \left(\frac{hw_h}{c_\star}\right)^2 + 96\beta^2\omega^2 = 0,$$
(21)

with

$$c_{\star}^{2} = \frac{\gamma_{i} + 2\gamma_{i,1}}{\eta_{i} + 2\eta_{i,1}}, \quad \beta^{2} = \frac{1}{c_{\star}^{4}} \frac{\gamma_{i}(\gamma_{i} + 2\gamma_{i,1})}{3\eta_{i}\eta_{i,1}}, \quad \delta = \frac{1}{c_{\star}^{2}} \frac{3\gamma_{i} - 2\gamma_{i,1}}{\eta_{i}}, \quad \omega = \sin(kh/2).$$
(22)

- The parameter c_{\star} has units of velocity whereas $\beta > 0$, δ and ω are dimensionless.
- The parameter δ may be positive or negative, depending on the sign of $3\gamma_i 2\gamma_{i,1}$.
- The homogeneous case $(\gamma_i = \gamma_{i,1})$ and $\eta_i = \eta_{i,1}$ corresponds to $\beta = \delta = 1$ and
- 70 $c_{\star}^2 = \gamma_i/\eta_i = \gamma_{i,1}/\eta_{i,1}$.

It is worth mentioning that the velocity c_{\star} corresponds to the approximation of $\sqrt{\int_{\Omega_i} \gamma(x)/\int_{\Omega_i} \eta(x)}$ by using the GLL quadrature with three integration points.

The roots of the characteristic polynomial of Equation (21) are

$$w_{h,1}^2 = 2\left(\frac{c_{\star}}{h}\right)^2 \left((6\beta^2 - \delta\omega^2) - \sqrt{(6\beta^2 - \delta\omega^2)^2 - 24\beta^2\omega^2}\right),\tag{23}$$

$$w_{h,2}^{2} = 2\left(\frac{c_{\star}}{h}\right)^{2} \left((6\beta^{2} - \delta\omega^{2}) + \sqrt{(6\beta^{2} - \delta\omega^{2})^{2} - 24\beta^{2}\omega^{2}}\right),\tag{24}$$

which reduce to the roots of the homogeneous case considered in [1] when $\beta=$ $\delta=1.$

The Taylor series expansion of the two roots leads to

$$w_{h,1}^2 = c_{\star}^2 k^2 \left[1 + \frac{1 + \delta - 2\beta^2}{24\beta^2} k^2 h^2 + \mathcal{O}(k^4 h^4) \right], \tag{25}$$

$$w_{h,2}^2 = c_{\star}^2 k^2 \left[\frac{24\beta^2}{k^2 h^2} - (1+\delta) - \frac{1}{24\beta^2} (1+\delta)(1-2\beta^2) k^2 h^2 + \mathcal{O}(k^4 h^4) \right], \quad (26)$$

where it can be observed that Equation (25) corresponds to an approximation of the dispersion relation of the wave equation whereas Equation (26) corresponds to a parasitic wave.

It is worth noting that the particular case of a medium with $\delta-2\beta^2=1$ induces a superconvergent phenomenon as the Taylor expansion of Equation (25)
is of order four. Superconvergence has been previously reported for homogeneous medium [1] but the analysis presented here shows that this behaviour
can also be obtained for a heterogeneous medium. However, it is important to
note that the objective of the Taylor expansion of the roots is to distinguish the
parasitic wave from the physical wave rather than to extract any conclusions
about the accuracy of the roots as the element size h tends to zero.

3.2. Stability for the Leap-Frog scheme

The dispersion relations for the SEM with a Leap-Frog time integrator are given by

$$\frac{4}{\Delta t^2} \sin^2 \left(\frac{w_{h,l}^2 \Delta t}{2} \right) = w_{h,l}^2, \quad \text{for } l = 1, 2.$$
 (27)

The stability of the discrete scheme is controlled by the conditions $w_{h,l}^2 \Delta t^2 \leq 4$ for l=1,2, that is

$$\sqrt{\max_{l=1,2} \left\{ \sup_{\omega \in [-1,1]} w_{h,l}^2(\omega), 0 \right\}} \le \frac{2}{\Delta t}.$$
 (28)

The supremum of the roots is found by studying the zeros of $\partial w_{h,l}^2/\partial \omega$ for l=1,2. Firstly, $\partial w_{h,1}^2/\partial \omega$ only vanishes if $\delta=-1$ or $\omega=0$. If $\delta=-1$, $w_{h,1}^2=4c_\star^2\omega^2/h^2$, whose maximum is $4c_\star^2/h^2$. Otherwise, the supremum is attained for $\omega=0$ or in the bounds of the interval, namely $\omega=-1$ and $\omega=1$. Observing that $w_{h,1}^2(-1)=w_{h,1}^2(1)=2c_\star^2(6\beta^2-\delta-\sqrt{(6\beta^2-\delta)^2-24\beta^2})/h^2$, leads to (the second value includes the maximum obtained for the special case when $\delta=-1$)

$$\sup_{\omega \in [-1,1]} w_{h,1}^2(\omega) = 2 \frac{c_\star^2}{h^2} \max \left\{ 0, 6\beta^2 - \delta - \sqrt{(6\beta^2 - \delta)^2 - 24\beta^2} \right\}. \tag{29}$$

Secondly, $\partial w_{h,2}^2/\partial \omega$ only vanishes when $\delta=-1$ or $\omega=0$. If $\delta=-1$, the roots takes a constant value $w_{h,2}^2=24(\beta c_\star/h)^2$. Otherwise, observing that $w_{h,2}^2(0)=24(\beta c_\star/h)^2$ and that at the bounds of the interval $w_{h,2}^2(-1)=w_{h,2}^2(1)=2c_\star^2(6\beta^2-\delta+\sqrt{(6\beta^2-\delta)^2-24\beta^2})/h^2$, leads to

$$\sup_{\omega \in [-1,1]} w_{h,2}^2(\omega) = 2 \frac{c_{\star}^2}{h^2} \max \left\{ 12\beta^2, 6\beta^2 - \delta + \sqrt{(6\beta^2 - \delta)^2 - 24\beta^2} \right\}. \tag{30}$$

The stability condition is therefore given by

$$\alpha = \frac{c_{\star} \Delta t}{h} \le \alpha_M,\tag{31}$$

with

$$\alpha_M := \min \left\{ \frac{\sqrt{6}}{6\beta}, \sqrt{\frac{2}{6\beta^2 - \delta + \sqrt{(6\beta^2 - \delta)^2 - 24\beta^2}}} \right\}.$$
(32)

- It can be observed that the well known homogeneous stability condition $\alpha_M =$
- ₈₉ $1/\sqrt{6} \approx 0.40$ (see Table 1) is recovered when $\beta = \delta = 1$.
- 3.3. Discussion

The positivity of the polynomial function $P(\beta, \delta) = (6\beta^2 - \delta\omega^2)^2 - 24\beta^2\omega^2$ is discussed next as the square root of this function appears in the stability

constant of Equation (32). It is worth noting that the parameters β and δ can be expressed as a function of the ratios $Q_{\gamma} = \gamma_{i,1}/\gamma_i$ and $Q_{\eta} = \eta_{i,1}/\eta_i$ and the velocity c_{\star} can be expressed as a function of Q_{γ} , Q_{η} and the ratio $c_i^2 = \gamma_i/\eta_i$ as

$$\beta^2 = \frac{(1+2Q_{\eta})^2}{3Q_{\eta}(1+2Q_{\gamma})}, \qquad \delta = (3-2Q_{\gamma})\frac{1+2Q_{\eta}}{1+2Q_{\gamma}}, \qquad c_{\star}^2 = c_i^2 \frac{1+2Q_{\gamma}}{1+2Q_{\eta}}.$$
 (33)

Rewriting the polynomial as a function of the ratios of the material properties leads to

$$\frac{Q_{\eta}^{2}(1+2Q_{\gamma})^{2}}{(1+2Q_{\eta})^{2}}P(Q_{\gamma},Q_{\eta}) = (2(1+2Q_{\eta}) - Q_{\eta}\omega^{2}(3-2Q_{\gamma}))^{2} - 8Q_{\eta}\omega^{2}(1+2Q_{\gamma}),$$
(34)

and by considering the right-hand side function as a polynomial in Q_{γ} with positive leading term, its minimum is attained at $Q_{\gamma} = (2-4Q_{\eta}+3Q_{\eta}\omega^2)/(2Q_{\eta}\omega^2)$. After simplification, the minimum is obtained as

$$\min_{Q_{\gamma}} \frac{Q_{\eta}^{2} (1 + 2Q_{\gamma})^{2}}{(1 + 2Q_{\eta})^{2}} P(Q_{\gamma}, Q_{\eta}) = 32Q_{\eta} (1 - \omega^{2}).$$
 (35)

- As $\omega^2 \in [0,1]$, the minimum is always positive and it is attained for $\omega^2 = 1$.
- Therefore, it is concluded that $P(\beta, \delta) \geq 0$ for all Q_{γ} and Q_{η} .
- Finally, as $6\beta^2 \delta$ is proportional to $2 + Q_{\eta} + 6Q_{\eta}Q_{\gamma}$ it is clear that $6\beta^2 \delta$
- $\delta + \sqrt{P(\beta, \delta)} \ge 0$, so the stability constant α_M of Equation (32) is always a real
- 95 number.

The analysis presented in the previous section not only shows the stability condition for the periodic heterogeneous media considered. More importantly, it explains why the stability limit derived from the homogeneous case can lead to either inefficient simulations or to instabilities if applied to a problem with heterogeneous material properties. In the absence of theoretical results for heterogeneous media, a possible choice for the time step would be to consider the value of α_M of the homogeneous case and the maximum value of the nodal wave velocities [16, 17], that is

$$\Delta t = \frac{h}{\max_i \{c_i\} \sqrt{6}}.\tag{36}$$

- However, contrary to the homogeneous case, in the heterogeneous case the
- supreme of $w_{h,2}$ is not always attained at $\omega = 0$. To illustrate the effect of

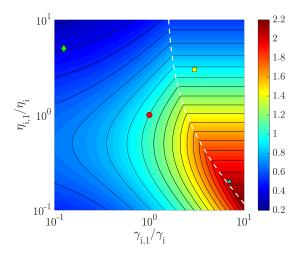


Figure 1: Ratio between the value of α_M for the heterogeneous and homogeneous cases for different values of the ratios $Q_{\gamma} = \gamma_{i,1}/\gamma_i$ and $Q_{\eta} = \eta_{i,1}/\eta_i$. The red dot indicates the homogeneous case and the white discontinuous line represents the change of definition of α_M given by maximum in Equation (31). The other symbols correspond to the numerical experiments presented in Section 3.4.

the heterogeneity in the stability limit, Figure 1 shows the ratio between the value of α_M for the heterogeneous and homogeneous cases for different values of the ratios Q_{γ} and Q_{η} . When the ratio between the value of α_M for the heterogeneous and homogeneous cases is lower than one, the expression of Equation (36) will lead to unstable results. In contrast, when the ratio is higher than one, using Equation (36) will result in an unnecessary increased computational cost. It is important to emphasise that depending upon the fluctuation of the material parameters, the value of α_M for the heterogeneous and homogeneous cases can differ significantly. For a fluctuation up to one order of magnitude in the values of γ and η , the ratio between the value of α_M for the heterogeneous and homogeneous cases varies between 0.2 and 2.2 as shown in Figure 1. The discontinuous line in Figure 1 denotes the change of definition in the maximum appearing in the denominator of Equation (32), which corresponds to $\delta = -1$ or, equivalently, to $Q_{\eta}(2Q_{\gamma} - 3) = 2$.

Interestingly, this figure can also be used as a guide for generating the com-

putational mesh. Indeed, the strong asymmetry between the values of the parameters in the middle of the elements and at the vertices means that it is preferable to mesh the domain with elements such that the low values of the parameter $\eta(x)$ and the high values of the parameter $\gamma(x)$ fall in the middle of the elements. In particular, for periodic materials and meshes, it is always possible to translate the mesh, and therefore to move around in Figure 1 so as to optimise the time step. Note that such a translation would also impact the accuracy, which is not considered here.

3.4. Numerical examples

Three numerical examples are presented to validate the stability condition derived in this Section and to illustrate that using a condition derived for the homogeneous case can lead to either unstable results or inefficient computations. The domain $\Omega = [0, 1]$ is considered and the material parameters are defined as

$$\gamma(x) = \gamma_i + (\gamma_{i,1} - \gamma_i)\sin^2(\pi x/h), \qquad \eta(x) = \eta_i + (\eta_{i,1} - \eta_i)\sin^2(\pi x/h), \quad (37)$$

where both functions are defined in terms of the values of the material parameter at the vertices $(\gamma_i \text{ and } \eta_i)$ and at the interior nodes $(\gamma_{i,1} \text{ and } \eta_{i,1})$.

The analytical solution is given by

$$u(x,t) = \cos(2\pi t)\sin(2\pi x) \tag{38}$$

and the initial, boundary conditions and source term are derived from the exact solution as usually done in the method of manufactured solutions. In all the 125 examples, the solution is advanced in time up to a final time T=10 and the 126 relative error in the $\mathcal{L}^2(\Omega)$ norm is measured. It is worth emphasising that 127 the objective of the numerical examples is not to evaluate the accuracy of the 128 numerical scheme but the accuracy of the stability limit derived for quadratic 129 spectral elements with a periodic fluctuation of the material properties. The first example considers $\gamma_i = 1$, $\gamma_{i,1} = 3$, $\eta_i = 1$ and $\eta_{i,1} = 3$. The 131 stability condition given by Equation (32) is $\alpha_M=1/\sqrt{7}\approx 0.37796.$ Figure 2 132

(a) shows the relative error in the $\mathcal{L}^2(\Omega)$ norm as a function of the value of α

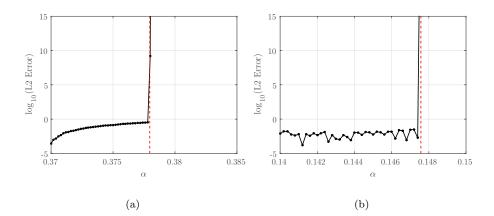


Figure 2: Relative error in the $\mathcal{L}^2(\Omega)$ norm as a function of $\alpha = c_\star \Delta t/h$ for (a) $Q_\gamma = 3$, $Q_\eta = 3$ and (b) $Q_\gamma = 7$, $Q_\eta = 1/5$. The discontinuous line represents the stability limit corresponding to α_M .

considered to define the time step Δt for a uniform mesh with h=0.01. It 134 can be clearly observed that when the time step is defined by using a value of 135 $\alpha \leq \alpha_M$ stability is guaranteed, whereas a value of $\alpha > \alpha_M$ leads to unstable 136 results. More precisely, a value of $\alpha = 0.378$ (i.e, $\Delta t \approx 3.78 \times 10^{-3}$) leads to an 137 instability, with a final error of 6.1×10^7 whereas a value of $\alpha = 0.37795$ (i.e, $\Delta t \approx 3.7795 \times 10^{-3}$) leads to stable results, with a final error of 3.77×10^{-4} . 139 In this example, if the time step is computed using the results derived from the 140 homogeneous case, as detailed in Equation (36), the result is $\Delta t \approx 4.08 \times 10^{-3}$, 141 clearly leading to unstable results. 142 The next example considers a higher fluctuation in the material properties, 143 namely $\gamma_i = 1$, $\eta_i = 5$, $\gamma_{i,1} = 7$ and $\eta_{i,1} = 1$. The stability condition given by 144 Equation (32) is $\alpha_M = 7\sqrt{10}/150 \approx 0.14757$. Figure 2 (b) shows the relative 145 error in the $\mathcal{L}^2(\Omega)$ norm as a function of the value of α considered to define the 146 time step Δt for a uniform mesh with h = 0.01. As in the previous example, it 147 can be clearly observed that the stability derived in this section holds. The previous examples considered material parameters such that the min-149 imum in Equation (32) is achieved by the first term, i.e. $\alpha_M = 1/(\beta\sqrt{6})$. 150 The last example considers $\gamma_i = 8$, $\eta_i = 1$, $\gamma_{i,1} = 5$ and $\eta_{i,1} = 1$. The pa-151

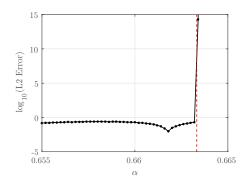


Figure 3: Relative error in the $\mathcal{L}^2(\Omega)$ norm as a function of $\alpha = c_\star \Delta t/h$ for $\gamma_i = 8$, $\eta_i = 1$, $\gamma_{i,1} = 5$ and $\eta_{i,1} = 1$. The discontinuous line represents the stability limit corresponding to α_M .

rameters have been selected to ensure that the minimum in Equation (32) is achieved by the second term in Equation (32). The value of the stability limit is $\alpha_M = \sqrt{11}/5 \approx 0.66332$. As in previous examples, Figure 3 shows the relative error in the $\mathcal{L}^2(\Omega)$ norm as a function of the value of α considered to define the time step Δt for a uniform mesh with h=0.01. The results demonstrate the validity of the stability limit derived in this section. As in the first example, if the value of the stability limit given by the homogeneous case is considered unstable results are obtained.

4. Stability analysis for cubic spectral elements

161

162

163

164

This Section presents the classical Von Neumann stability analysis for the SEM with cubic elements for the model problem of Equation (2). Analogously to the quadratic case, a one-dimensional uniform mesh is considered and the material properties are assumed periodic, with period equal to the element size.

4.1. Dispersion relations

Following the procedure presented in Section 3.1, the characteristic equation of the generalised eigenvalue problem for cubic spectral elements is

$$\left(\frac{hw_h}{c_{\star}}\right)^6 - 2(2\delta_1\omega^2 + 45A_1) \left(\frac{hw_h}{c_{\star}}\right)^4 + 120(15\beta^2 - 2\delta_2\omega^2) \left(\frac{hw_h}{c_{\star}}\right)^2 - 7200\beta^2\omega^2 = 0,$$
(39)

with

$$c_{\star}^{2} = \frac{36\gamma_{i}(\gamma_{i}\gamma_{i,1} + 2\gamma_{i,1}\gamma_{i,2} + \gamma_{i,2}\gamma_{i})}{(5\gamma_{i}^{2} + 3\gamma_{i}\gamma_{i,1} + \gamma_{i,1}\gamma_{i,2} + 3\gamma_{i,2}\gamma_{i})(2\eta_{i} + 5\eta_{i,1} + 5\eta_{i,2})},$$
(40)

$$\beta^2 = \frac{1}{4c_{\star}^6} \frac{\gamma_i (\gamma_i \gamma_{i,1} + 2\gamma_{i,1} \gamma_{i,2} + \gamma_{i,2} \gamma_i)}{\eta_i \eta_{i,1} \eta_{i,2}},\tag{41}$$

$$A_1 = \frac{1}{18c_{\star}^2} \left(\frac{3\gamma_i + \gamma_{i,1}}{\eta_{i,2}} + \frac{3\gamma_i + \gamma_{i,2}}{\eta_{i,1}} + \frac{5}{2} \frac{2\gamma_i + \gamma_{i,1} + \gamma_{i,2}}{\eta_i} \right), \tag{42}$$

$$\delta_1 = \frac{1}{c_+^2} \frac{12\gamma_i - 5\gamma_{i,1} - 5\gamma_{i,2}}{2\eta_i},\tag{43}$$

$$\delta_2 = 30 \frac{(\eta_{i,1} + \eta_{i,2})\beta^2}{(2\eta_i + 5\eta_{i,1} + 5\eta_{i,2})} - \frac{1}{4c_\star^4} c_i^2 \left(\frac{\gamma_i + 7\gamma_{i,1}}{\eta_{i,2}} + \frac{\gamma_i + 7\gamma_{i,2}}{\eta_{i,1}} \right). \tag{44}$$

The parameter c_{\star} has units of velocity while $\beta > 0, A_1 > 0, \delta_1, \delta_2$ and ω are

dimensionless. The parameters δ_1 and δ_2 may be positive or negative. The

homogeneous case ($\gamma_i=\gamma_{i,1}=\gamma_{i,2}$ and $\eta_i=\eta_{i,1}=\eta_{i,2}$) corresponds to $\beta=1$

169
$$A_1 = \delta_1 = \delta_2 = 1$$
 and $c_{\star}^2 = \gamma_i/\eta_i = \gamma_{i,1}/\eta_{i,1} = \gamma_{i,2}/\eta_{i,2}$.

The roots of the characteristic polynomial of Equation (39) are

$$w_{h,1}^2 = \frac{c_{\star}^2}{h^2} \left[\sigma_1(\omega) + \sigma_3(\omega) + \frac{\sigma_2(\omega)}{\sigma_3(\omega)} \right], \tag{45}$$

$$w_{h,2}^2 = \frac{c_{\star}^2}{h^2} \left[\sigma_1(\omega) - \frac{1}{2} \left(\sigma_3(\omega) + \frac{\sigma_2(\omega)}{\sigma_3(\omega)} \right) + \frac{\sqrt{3}}{2} \left(\sigma_3(\omega) - \frac{\sigma_2(\omega)}{\sigma_3(\omega)} \right) I \right], \quad (46)$$

$$w_{h,3}^2 = \frac{c_{\star}^2}{h^2} \left[\sigma_1(\omega) - \frac{1}{2} \left(\sigma_3(\omega) + \frac{\sigma_2(\omega)}{\sigma_3(\omega)} \right) - \frac{\sqrt{3}}{2} \left(\sigma_3(\omega) - \frac{\sigma_2(\omega)}{\sigma_3(\omega)} \right) I \right], \quad (47)$$

where

$$\sigma_1(\omega) = \frac{2}{3}(2\delta_1\omega^2 + 45A_1), \qquad \sigma_2(\omega) = \sigma_1^2(\omega) - 40(15\beta^2 - 2\delta_2\omega^2), \tag{48}$$

$$\sigma_3(\omega) = \left(\sqrt{\sigma^2(\omega) - \sigma_2^3(\omega)} + \sigma(\omega)\right)^{1/3},\tag{49}$$

$$\sigma(\omega) = \frac{\sigma_1(\omega)}{2} \left(3\sigma_2(\omega) - \sigma_1^2(\omega) \right) + 3600\beta^2 \omega^2.$$
 (50)

As expected, the roots obtained here reduce to the homogeneous case considered in [1] when $\beta=A_1=\delta_1=\delta_2=1$.

The Taylor series expansions of σ_1 , $\sigma_3 + \sigma_2/\sigma_3$ and $\sigma_3 - \sigma_2/\sigma_3$ up to second order are given by

$$\sigma_1 = 30A_1 + \mathcal{O}(k^2h^2), \tag{51}$$

$$\sigma_3 + \sigma_2/\sigma_3 = 3^{1/3}10\vartheta^{1/3} + 3^{2/3}10(3A_1^2 - 2\beta^2)\vartheta^{-1/3} + \mathcal{O}(k^2h^2), \tag{52}$$

$$\sigma_3 - \sigma_2/\sigma_3 = 3^{1/3}10\vartheta^{1/3} - 3^{2/3}10(3A_1^2 - 2\beta^2)\vartheta^{-1/3} + \mathcal{O}(k^2h^2), \tag{53}$$

where $\vartheta = 9A_1(A_1^2 - \beta^2) + \sqrt{3(9A_1^2 - 8\beta^2)}I$ and it is worth noting that ϑ is complex because $9A_1^2 - 8\beta^2 > 0$ (see Appendix A.2).

Using the polar representation of ϑ and the De Moivre's theorem [18], the Taylor series expansions of $\sigma_3 + \sigma_2/\sigma_3$ and $\sigma_3 - \sigma_2/\sigma_3$ can be written as

$$\sigma_3 + \sigma_2/\sigma_3 = 20\sqrt{3(3A_1^2 - 2\beta^2)}\cos(\theta/3) + \mathcal{O}(k^2h^2),$$
 (54)

$$\sigma_3 - \sigma_2/\sigma_3 = 20\sqrt{3(3A_1^2 - 2\beta^2)}\sin(\theta/3)I + \mathcal{O}(k^2h^2),$$
 (55)

where

$$\tan(\theta) = \frac{\sqrt{3(9A_1^2 - 8\beta^2)}}{9A_1(A_1^2 - \beta^2)}.$$
 (56)

These expressions lead to the following Taylor expansions of the roots in Equations (45), (46) and (47)

$$w_{h,1}^2 = c_{\star}^2 k^2 \left[\frac{1}{h^2} \left(30A_1 + 20\sqrt{3(3A_1^2 - 2\beta^2)} \cos(\theta/3) \right) + \mathcal{O}(1) \right], \tag{57}$$

$$w_{h,2}^2 = c_{\star}^2 k^2 \left[\frac{1}{h^2} \left(30A_1 - 20\sqrt{3(3A_1^2 - 2\beta^2)} \cos((\theta + \pi)/3) \right) + \mathcal{O}(1) \right], \quad (58)$$

$$w_{h,3}^2 = c_{\star}^2 k^2 \left[\frac{1}{h^2} \left(30A_1 - 20\sqrt{3(3A_1^2 - 2\beta^2)} \cos((\theta - \pi)/3) \right) + \mathcal{O}(1) \right]$$
$$= c_{\star}^2 k^2 \left[1 + \mathcal{O}(k^2 h^2) \right]. \tag{59}$$

where it can be observed that Equation (59) corresponds to an approximation of the dispersion relation of the wave equation whereas Equations (57) and (58)

of presenting the Taylor expansion of the roots is to distinguish the parasitic 177 waves from the physical wave and not to analyse the accuracy of the roots as 178 the element size h tends to zero. 179 To show that $30A_1 = 20\sqrt{3(3A_1^2 - 2\beta^2)}\cos((\theta - \pi)/3)$ (i.e. the root $w_{h,3}$ 180 corresponds to the physical wave), the roots of the polynomial $S(x) = 4x^3$ 181 $3x - \cos(\phi)$ are considered, namely $\cos(\phi/3)$, $\cos((2\pi + \phi)/3)$ and $\cos((4\pi + \phi)/3)$ $\phi)/3).$ As $x_{\star}=3A_{1}(3A_{1}^{2}-2\beta^{2})/(2|\vartheta|)$ is a root of S(x) for ϕ = θ $-\pi,$ it is clear that x_{\star} must be equal to one of the three roots $x_1 = \cos((\theta - \pi)/3)$, $x_2 = \cos((\theta + \pi)/3)$ and $x_3 = \cos((\theta + 3\pi)/3)$. The polar decomposition of ϑ implies $0 \le \theta \le \pi$ because $\sin \theta = \Im{\{\vartheta\}/|\vartheta|} \ge 0$. Therefore $x_1 \in (1/2,1)$, $x_2 \in (-1/2, 1/2)$ and $x_3 \in (-1, -1/2)$. Finally, the positivity of β implies that $30A_1/(20\sqrt{3(3A_1^2-2\beta^2)}) = 1/(2\sqrt{1-2\beta^2/(9A_1^2)}) \ge 1/2$ and therefore $x_{\star} = x_1$, which implies that the third root $w_{h,3}$ corresponds to the physical wave. 190

correspond to two parasitic waves. As pointed out in Section 3.1, the objective

91 4.2. Stability for the Leap-Frog scheme

176

The dispersion relations for the SEM with a Leap-Frog time integrator are given by

$$\frac{4}{\Delta t^2} \sin^2 \left(\frac{w_{h,l}^2 \Delta t}{2} \right) = w_{h,l}^2, \quad \text{for } l = 1, 2, 3.$$
 (60)

The stability of the discrete scheme is controlled by the conditions

$$\sqrt{\max_{l=1,2,3} \left\{ \sup_{\omega \in [-1,1]} w_{h,l}^2(\omega), 0 \right\}} \le \frac{2}{\Delta t}.$$
(61)

In this case, the maximum of the functions cannot be obtained explicitly so the strategy described in [1] is followed. Setting $kh=2\pi K$ and $\lambda_l=h^2w_{h,l}^2/c_{\star}^2$, for l=1,2,3, and using that $w_{h,l}^2$ are the roots of the characteristic polynomial, leads to

$$P(\lambda_l) = \lambda_l^3 - 90A_1\lambda_l^2 + 1800\beta^2\lambda_l - 4\omega^2T(\lambda_l) = 0.$$
 (62)

with $\omega = \sin(\pi K)$ and $T(\lambda_l) = \delta_1 \lambda_l^2 + 60 \delta_2 \lambda_l + 1800 \beta^2$.

Taking the derivative of Equation (62) with respect to K and noting that the maximum of λ_l , and consequently the maximum of $w_{h,l}^2$, is attained when $d\lambda_l/dK = 0$, leads to

$$\omega \sqrt{1 - \omega^2} T(\lambda_l) = 0. \tag{63}$$

Equation (63) contains three classes of solutions. As discussed in Appendix A, the only two solutions relevant from the point of view of the stability of the Leap-Frog scheme are

$$\chi_2 = 15 \left(3A_1 + \sqrt{9A_1^2 - 8\beta^2} \right), \qquad \chi_4 = \left[\tau_1 + \tau_3 + \frac{\tau_2}{\tau_3} \right], \tag{64}$$

where $\tau_i = \sigma_i(1)$ for i = 1, 2, 3.

The stability condition is therefore given by

$$\alpha = \frac{c_{\star} \Delta t}{h} \le \alpha_M,\tag{65}$$

with

$$\alpha_M = \frac{2}{\max\left\{\sqrt{\chi_2}, \sqrt{\chi_4}\right\}}.\tag{66}$$

It is worth noting that for a homogeneous medium the polynomial T, which reduces to the case presented in [1], has no real roots and there are only two classes of solutions. It can also be observed that the well known homogeneous stability condition $\alpha_M = 2/\sqrt{6(7+\sqrt{29})} \approx 0.23$ (see Table 1) is recovered when $\beta = A_1 = \delta_1 = \delta_2 = 1$.

oo 4.3. Numerical examples

Three numerical examples are considered to validate the stability condition derived in this Section and to illustrate that using a condition derived for the homogeneous case can lead to either unstable results or inefficient simulations. The domain $\Omega = [0,1]$ is considered and the material parameters are defined as

$$\gamma(x) = \phi_1 + \phi_2 \sin(2\pi x/h + \phi_3), \qquad \eta(x) = \psi_1 + \psi_2 \sin(2\pi x/h + \psi_3)$$
 (67)

where the constants ϕ_i and ψ_i , for i = 1, 2, 3 are selected so that $\gamma(x_i) = \gamma_i$, $\gamma(x_{i,1}) = \gamma_{i,1}$, $\gamma(x_{i,2}) = \gamma_{i,2}$, $\eta(x_i) = \eta_i$, $\eta(x_{i,1}) = \eta_{i,1}$ and $\eta(x_{i,2}) = \eta_{i,2}$.

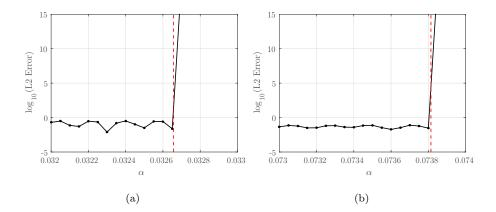


Figure 4: Relative error in the $\mathcal{L}^2(\Omega)$ norm as a function of $\alpha = c_\star \Delta t/h$ for (a) $Q_{\gamma,1} = Q_{\gamma,2} = 10$, $Q_{\eta,1} = Q_{\eta,2} = 1/10$ and (b) $Q_{\gamma,1} = 1$, $Q_{\gamma,2} = 1/10$, $Q_{\eta,1} = Q_{\eta,2} = 1/10$. The discontinuous line represents the stability limit corresponding to α_M .

The analytical solution given in Equation (38) is again considered and the initial, boundary conditions and source term are derived from the exact solution as usually done in the method of manufactured solutions. In all the examples, the solution is advanced in time up to a final time T=10 and the relative error in the $\mathcal{L}^2(\Omega)$ norm is measured. Analogously to the previous examples in Section 3.4, the goal is to evaluate the accuracy of the stability limit derived for cubic spectral elements with a periodic fluctuation of the material properties and not to study the accuracy of the numerical scheme.

The first example considers $\gamma_i = 10$, $\gamma_{i,1} = 1$, $\gamma_{i,2} = 1$, $\eta_i = 1$, $\eta_{i,1} = 10$ and $\eta_{i,2} = 10$. The stability condition from Equation (66) is $\alpha_M \approx 0.03265$ and it is given by the first term in the maximum in Equation (66). Figure 4 (a) shows the relative error in the $\mathcal{L}^2(\Omega)$ norm as a function of the value of α considered to define the time step Δt for a uniform mesh with h = 0.01. It can be clearly observed that when the time step is defined by using a value of $\alpha \leq \alpha_M$ stability is guaranteed, whereas a value of $\alpha > \alpha_M$ leads to unstable results. In this example, if the time step is computed using the results derived from the homogeneous case, as detailed in Equation (36), the time step would be selected as $\Delta t \approx 2.15 \times 10^{-3}$ clearly leading to unstable results as it is more

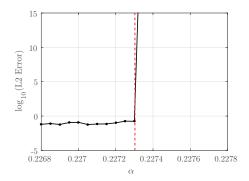


Figure 5: Relative error in the $\mathcal{L}^2(\Omega)$ norm as a function of $\alpha = c_\star \Delta t/h$ for $\gamma_i = 1$, $\gamma_{i,1} = 1$, $\gamma_{i,2} = 10$, $\eta_i = 10$, $\eta_{i,1} = 10$ and $\eta_{i,2} = 1$. The discontinuous line represents the stability limit corresponding to α_M .

than two times higher than the bound derived for the heterogeneous case, i.e. 221 $\Delta t \le 8.78 \times 10^{-4}$. 222 The second example considers $\gamma_i = 1$, $\gamma_{i,1} = 1$, $\gamma_{i,2} = 10$, $\eta_i = 1$, $\eta_{i,1} = 10$ 223 and $\eta_{i,2} = 10$. The stability condition from Equation (66) is $\alpha_M \approx 0.073814$ and 224 it is now given by the second term in the maximum in Equation (66). Figure 4 225 (b) shows the relative error in the $\mathcal{L}^2(\Omega)$ norm as a function of the value of α 226 considered to define the time step Δt for a uniform mesh with h = 0.01. Again, 227 the results illustrate the validity of the stability limit found in this Section. In this example, if the time step is computed using the results derived from 229 the homogeneous case ($\Delta t \approx 6.81 \times 10^{-3}$) unstable results are obtained as the 230 stability limit induces a time step more than four times smaller, i.e. $\Delta t \leq$ 231 1.55×10^{-3} . 232 The last example considers a case where the time step computed using the 233 homogeneous results leads to stable results but the simulation is less efficient 234 than if the time step was computed from the heterogeneous bound presented in 235 this Section. The material parameters are given by $\gamma_i = 1$, $\gamma_{i,1} = 1$, $\gamma_{i,2} = 10$, 236 $\eta_i = 10, \, \eta_{i,1} = 10 \text{ and } \eta_{i,2} = 1.$ Figure 5 shows the relative error in the $\mathcal{L}^2(\Omega)$ norm as a function of the value of α considered to define the time step Δt 238

for a uniform mesh with h = 0.01. Once more, the validity of the proposed

stability limit is clearly demonstrated. In this case both terms in the maximum in Equation (66) have a similar value, namely $\chi_2 \approx 77.41$ and $\chi_4 \approx 75.19$. If the time step is computed using the results derived from the homogeneous case, the time step would be selected as $\Delta t \approx 2.15 \times 10^{-3}$, exactly the same as in the first example, leading to stable results here. When compared to the stability limit for the heterogenerous case (i.e. $\Delta t \approx 4.08 \times 10^{-3}$), the results reveal that the simulation using the time step computed from the homogeneous case results in almost twice the cost of the simulation with the time step computed from the heterogeneous stability limit.

5. Extensions

254

This Section briefly discusses three extensions of the analysis presented in
detail for quadratic and cubic spectral elements in Sections 3 and 4 respectively.
The extension to high-order polynomial approximations, larger periodicity of the
material parameter fields and higher dimensions are considered.

5.1. Higher order polynomial approximations

The Von Neumann stability analysis described in previous sections can be extended to any order of the polynomial approximation. A detailed analysis, 256 as presented for the quadratic and cubic case, is difficult due to the increase 257 of the degree of the characteristic polynomial with the order of the polynomial 258 approximation. However, with the aid of a symbolic package it is possible to 259 obtain an exact expressions of the stability limit for a degree of approximation 260 p = 4. For higher orders, it is always possible to obtain an accurate approximation of the stability limit by employing standard root finding algorithms (e.g. Newton-Raphson) to estimate the value of the roots of the characteristic 263 polynomial. 264

Two examples are considered to validate the stability condition derived for p=4. The domain $\Omega=[0,1]$ is considered and the material parameters are

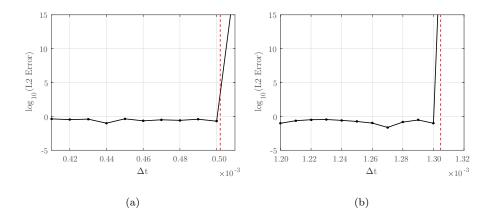


Figure 6: Relative error in the $\mathcal{L}^2(\Omega)$ norm as a function of Δt for (a) $\gamma_i = 10$, $\gamma_{i,1} = 1$, $\gamma_{i,2} = 1$, $\gamma_{i,3} = 10$, $\eta_i = 1$, $\eta_{i,1} = 10$, $\eta_{i,2} = 10$, $\eta_{i,1} = 1$ and (b) $\gamma_i = 4$, $\gamma_{i,1} = 2$, $\gamma_{i,2} = 1$, $\gamma_{i,3} = 5$, $\eta_i = 3$, $\eta_{i,1} = 6$, $\eta_{i,2} = 1$, $\eta_{i,1} = 4$. The discontinuous line represents the stability limit.

defined as

$$\gamma(x) = \phi_1 + \phi_2 \sin(2\pi x/h) + \phi_3 \cos(2\pi x/h) + \phi_4 \sin^2(2\pi x/h), \qquad (68a)$$

$$\eta(x) = \psi_1 + \psi_2 \sin(2\pi x/h) + \psi_3 \cos(2\pi x/h) + \psi_4 \sin^2(2\pi x/h)$$
 (68b)

where the constants ϕ_i and ψ_i , for i = 1, ..., 4, are selected so that $\gamma(x_i) = \gamma_i$,

 $\gamma(x_{i,k}) = \gamma_{i,k}, \ \eta(x_i) = \eta_i \text{ and } \eta(x_{i,k}) = \eta_{i,k} \text{ for } k = 1...,3.$ The analytical solution given in Equation (38) is again considered. 267 The first example considers $\gamma_i = 10$, $\gamma_{i,1} = 1$, $\gamma_{i,2} = 1$, $\gamma_{i,3} = 10$, $\eta_i = 1$, 268 $\eta_{i,1} = 10, \ \eta_{i,2} = 10$ and $\eta_{i,1} = 1$. The stability condition derived with the aid 269 of a symbolic package is $\Delta t \approx 5.0197 \times 10^{-3}$. Figure 6 (a) shows the relative 270 error in the $\mathcal{L}^2(\Omega)$ norm as a function of the time step Δt for a uniform mesh 27 with h = 0.01. A second example is considered with $\gamma_i = 4$, $\gamma_{i,1} = 2$, $\gamma_{i,2} = 1$, 272 $\gamma_{i,3}=5,\ \eta_i=3,\ \eta_{i,1}=6,\ \eta_{i,2}=1$ and $\eta_{i,1}=4$. The stability condition is 273 $\Delta t \approx 1.3047 \times 10^{-3}$. Figure 6 (b) shows the relative error in the $\mathcal{L}^2(\Omega)$ norm as 274 a function of the time step Δt . 275 In both cases, the results demonstrate the validity of the stability limit 276

276 In both cases, the results demonstrate the validity of the stability limit 277 obtained for quartic spectral elements.

5.2. Larger periodicity of the material parameter fields

The extension to problems involving material properties whose periodicity 279 is larger than a single element is also possible using the Von Neumann analysis described in previous sections. Once more, the difficulty increases due to the 28: higher degree of the characteristic polynomial. With the aid of a symbolic pack-282 age, it is possible to obtain an exact expressions of the stability limit only for 283 quadratic spectral elements and periodicity equals to 2h, where h is the char-284 acteristic element size. For higher orders approximations with periodicity 2h or for larger periodicities, it is always possible to obtain an accurate approximation 286 of the stability limit by employing standard root finding algorithms. 287

Two examples are considered to validate the stability condition derived for quadratic spectral elements and periodicity 2h. The domain $\Omega = [0,1]$ is considered and the material parameters are defined in Equation (68). In this case, the constants ϕ_i and ψ_i , for $i=1,\ldots,4$, are selected so that $\gamma(x_1^{2k+1})=\gamma_1^{2k+1}$, $\gamma(x_{i,1}^{2k+1})=\gamma_{i,1}^{2k+1}$, where the superscript is used to specify odd and even element numbers.

The first example considers $\gamma_1^{2k+1}=10,\ \gamma_{i,1}^{2k+1}=1,\ \gamma_{i,1}^{2k}=1,\ \gamma_{i,1}^{2k}=10,$ $\eta_1^{2k+1}=1,\ \eta_{i,1}^{2k+1}=10,\ \eta_1^{2k}=10$ and $\eta_{i,1}^{2k}=1$. The stability condition derived with the aid of a symbolic package is $\Delta t\approx 1.7167\times 10^{-3}$. Figure 7 (a) shows the relative error in the $\mathcal{L}^2(\Omega)$ norm as a function of the time step Δt for a uniform mesh with h=0.01. A second example is considered with $\gamma_1^{2k+1}=4$, $\gamma_{i,1}^{2k+1}=2,\ \gamma_{i,1}^{2k}=1,\ \gamma_{i,1}^{2k}=5,\ \eta_1^{2k+1}=3,\ \eta_{i,1}^{2k+1}=6,\ \eta_1^{2k}=1\ \text{and}\ \eta_{i,1}^{2k}=4$. The stability condition is $\Delta t\approx 3.6820\times 10^{-3}$. Figure 7 (b) shows the relative error in the $\mathcal{L}^2(\Omega)$ norm as a function of the time step Δt .

The results demonstrate the validity of the stability limit obtained for a larger periodicity of the material parameter fields with quadratic approximation. It is also worth noting that the magnitude of the material parameters at the mesh nodes is the same as in the example with p=4 spectral elements. However, it is clear from the numerical results in Figures 6 and 7 that the stability limit is significantly different, being more restrictive for high order approximations.

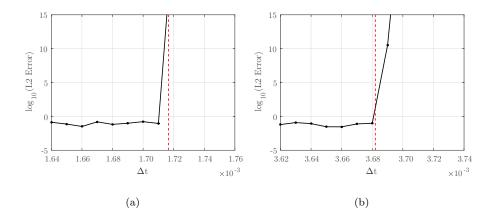


Figure 7: Relative error in the $\mathcal{L}^2(\Omega)$ norm as a function of Δt for (a) $\gamma_1^{2k+1}=10,\,\gamma_{i,1}^{2k+1}=1,\,\gamma_{i,1}^{2k}=1,\,\gamma_{i,1}^{2k}=10,\,\eta_{i,1}^{2k+1}=10,\,\eta_{i,1}^{2k}=10,\,\eta_{i,1}^{2k}=1$ and (b) $\gamma_1^{2k+1}=4,\,\gamma_{i,1}^{2k+1}=2,\,\gamma_1^{2k}=1,\,\gamma_{i,1}^{2k}=5,\,\eta_1^{2k+1}=3,\,\eta_{i,1}^{2k+1}=6,\,\eta_1^{2k}=1,\,\eta_{i,1}^{2k}=4$. The discontinuous line represents the stability limit.

5.3. Higher dimensions 309

311

Following the methodology described in [1, Section 12.2] (and originally de-310 rived in [19, 20]) for homogeneous materials, the results presented in this paper for one-dimensional problems can be easily extended to higher dimensions when 312 313 the functions that describe the material properties can be written as a tensor product of one-dimensional functions.

Assuming the following decomposition in d dimensions:

$$\eta(x_1, \dots, x_d) = \prod_{k=1}^d \eta^k(x_k) \qquad \gamma(x_1, \dots, x_d) = \prod_{k=1}^d \gamma^k(x_k),$$
(69)

where $\eta^k(x_k)$ and $\gamma^k(x_k)$ denote the one-dimensional material field in the x_k direction, it can be shown, using an extension of the original method described in previous sections, that the roots of the characteristic equation correspond to the sum of the roots of the one-dimensional characteristic equations corresponding to one-dimensional material fields

$$w_{h,l_d}^2(\omega) = \sum_{k=1}^d w_{h,l,k}^2(\omega), \qquad l = 1, \dots, p, \quad k = 1, \dots, d$$
 (70)

where $w_{h,l,k}(\omega)$ denotes a root of Equation (21) with parameter fields $\eta^k(x_k)$ and $\gamma^k(x_k)$. The stability limit can be written as

$$\Delta t \le \frac{2}{\sqrt{\max_{1 \le l \le p} \left\{ \sup_{\omega \in [-1,1]} \left(\sum_{k=1}^{d} w_{h,l,k}^2(\omega) \right), 0 \right\}}}.$$
(71)

With the aid of a symbolic package, it is possible to find the supremum of Equation (71) for quadratic elements in two dimensions. For higher orders in two dimensions, or higher dimensions, the supremum can be found by using standard root finding algorithms.

Alternatively, an upper bound of the roots of the characteristic polynomial corresponding to the multi-dimensional problem can be expressed as

$$\max_{1 \le l \le p} \left\{ \sup_{\omega \in [-1,1]} \left(\sum_{k=1}^{d} w_{h,l,k}^{2}(\omega) \right), 0 \right\} \le \sum_{k=1}^{d} \left(\max_{1 \le l \le p} \left\{ \sup_{\omega \in [-1,1]} w_{h,l,k}^{2}(\omega), 0 \right\} \right)$$
(72)

and a conservative stability limit, using results from the one-dimensional analysis, reads

$$\Delta t \le \frac{2}{\sqrt{\sum_{k=1}^{d} \left(\max_{1 \le l \le p} \left\{ \sup_{\omega \in [-1,1]} w_{h,l,k}^2(\omega), 0 \right\} \right)}}.$$
 (73)

It is worth noting that, if Equation (72) is an equality, then the stability limit derived from a one-dimensional analysis is exact. Furthermore, when $w_{h,l,1} = \ldots = w_{h,l,d}$, for $l = 1, \ldots, p$, the stability limit in d dimensions is obtained by dividing the one-dimensional stability limit by \sqrt{d} . A particular case corresponds to a medium where the material properties in each dimension coincide, that is $\eta^1(x_1) = \ldots = \eta^d(x_d)$ and $\gamma^1(x_1) = \ldots = \gamma^d(x_d)$. This confirms the results detailed in [1] for a homogeneous medium.

319

327

329

In the case of non-tensorised material properties (i.e. when Equation (69) is not verified), one-dimensional results cannot be employed and the Von Neumann stability analysis must be repeated for the full multi-dimensional problem.

Two examples in two dimensions are considered to validate the stability limits derived for the multi-dimensional case with quadratic spectral elements.

The domain $\Omega = [0, 1]^2$ is considered and the material parameters are defined, similarly to the one-dimensional case with p = 2 presented in Section 3, as

$$\gamma^{1}(x) = \gamma_{i}^{1} + (\gamma_{i,1}^{1} - \gamma_{i}^{1})\sin^{2}(\pi x/h), \qquad \eta^{1}(x) = \eta_{i}^{1} + (\eta_{i,1}^{1} - \eta_{i}^{1})\sin^{2}(\pi x/h),$$

$$(74a)$$

$$\gamma^{2}(x) = \gamma_{i}^{2} + (\gamma_{i,1}^{2} - \gamma_{i}^{2})\sin^{2}(\pi x/h), \qquad \eta^{2}(x) = \eta_{i}^{1} + (\eta_{i,1}^{2} - \eta_{i}^{2})\sin^{2}(\pi x/h).$$

$$(74b)$$

The first example considers a material with $\gamma_i^1 = 1$, $\gamma_{i,1}^1 = 3$, $\gamma_i^2 = 2$, $\gamma_{i,1}^2 = 4$, $\eta_i^1=2,\,\eta_{i,1}^1=6,\,\eta_i^2=4$ and $\eta_{i,1}^2=8.$ Figure 8 (a) shows the $\mathcal{L}^2(\Omega)$ norm of the solution at time T=10 as a function of Δt . The red and blue discontinuous 332 lines represent the stability limit of Equations (71) and (73) respectively. It can 333 be clearly observed that the stability limit derived for the multi-dimensional problem is exact whereas the stability limit derived from the one-dimensional 335 analysis is conservative due to the bound introduced in Equation (72). A second 336 example is considered using a medium that leads to an equality in Equation (72), 337 meaning that the stability limit in Equation (73) is exact. Figure 8 (b) shows 338 the $\mathcal{L}^2(\Omega)$ norm of the solution at time T=10 as a function of Δt for a material with $\gamma_i^1=1,\ \gamma_{i,1}^1=3,\ \gamma_i^2=1,\ \gamma_{i,1}^2=3,\ \eta_i^1=2,\ \eta_{i,1}^1=6,\ \eta_i^2=2$ and $\eta_{i,1}^2=6.$ In this case the red and blue lines are overlapped as the two stability limits given by Equations (71) and (73) coincide. 342

6. Numerical examples in randomly fluctuating media

This Section presents a number of examples of wave propagation in randomly heterogeneous media. The periodicity hypothesis for the material properties does not hold and therefore, the stability analyses in Sections 3 and 4
are theoretically not valid. However, the objective is to show that the criteria
developed in this paper still provide reasonable estimates for the stability in
more complex scenarios.

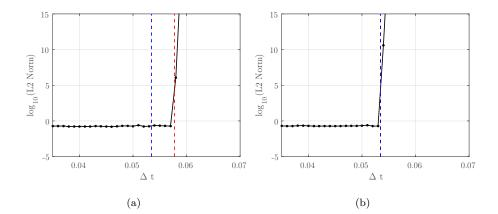


Figure 8: $\mathcal{L}^2(\Omega)$ norm of the solution at time T=10 as a function of Δt for (a) $\gamma_i^1=1$,
$$\begin{split} &\gamma_{i,1}^1=3,\,\gamma_i^2=2,\,\gamma_{i,1}^2=4,\,\eta_i^1=2,\,\eta_{i,1}^1=6,\,\eta_i^2=4,\,\eta_{i,1}^2=8\text{ and (b) }\gamma_i^1=1,\,\gamma_{i,1}^1=3,\,\gamma_i^2=1,\\ &\gamma_{i,1}^2=3,\,\eta_i^1=2,\,\eta_{i,1}^1=6,\,\eta_i^2=2,\,\eta_{i,1}^2=6. \end{split}$$
 The red and blue discontinuous lines represent the stability limit of Equations (71) and (73) respectively. In (b), the red and blue lines overlap.

6.1. Stability of wave propagation in quasi-periodic randomly heterogeneous me-350 dia

35

The propagation of a wave in $\Omega = [0,1]$ is considered. The domain is meshed with 20 elements of length h = 0.05. The material properties are 353 randomly fluctuating within the elements, but always take the same value at 354 the vertices (see two examples in Figure 9). More specifically, the parame-355 ters at all the vertices are $\eta_i = 5$ and $\gamma_i = 2$, whereas within the elements 356 (one node for quadratic polynomials, and two nodes for cubic polynomials) they are realisations of independent log-normal random variables with averages $\underline{\eta}=\mathbb{E}[\eta(x)]=5$ and $\underline{\gamma}=\mathbb{E}[\gamma(x)]=2$ and variances $\sigma_{\eta}^2=\mathbb{E}[(\eta(x)-\underline{\eta})^2]=32$ 359 and $\sigma_{\gamma}^2 = \mathbb{E}[(\gamma(x) - \gamma)^2] = 2$. Although there is no analytical solution for this 360 problem, the same boundary conditions, initial conditions and source term as in the examples of Section 3.4 are considered. In all the examples, the solution is 362 advanced in time up to a final time T=10 and the $\mathcal{L}^2(\Omega)$ norm of the solution u(x,T) is measured.

The stability limits of Equation (32) and (66) are modified slightly because the equivalent velocity c_{\star} is not constant throughout the elements. The stability

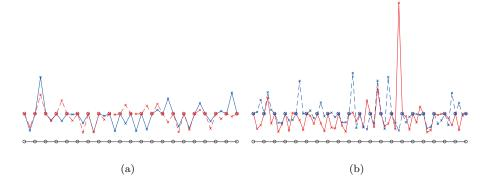


Figure 9: Two realisations of the quasi-periodic randomly fluctuating properties for (a) quadratic and (b) cubic polynomials. The solid and dashed fluctuating lines represent the two realisations, respectively, and the lower line represents the mesh elements. The circles indicate the position of the vertices.

limit is therefore taken directly in terms of the time step as

$$\Delta t \le h \min\left(\frac{\alpha_M}{c_\star}\right),\tag{75}$$

where the minimum is taken over all elements of the mesh, and α_M is given by Equation (32) with element-dependent β and δ , and (66) with elementdependent β , δ_1 , δ_2 and A_1 , for quadratic and cubic polynomials, respectively. 367 As only 20 elements are considered, there is a strong variability of the time 368 step (and the actual stability limit) computed for different realisations of the 369 material properties. Figure 10 presents the probability density function (PDF) 370 of the time step Δt computed with Equation (75) for different realisations of the 371 20 elements-long bar. As this PDF depends on the length, three different lengths 372 are considered. The estimations of the PDFs are obtained through Monte Carlo 373 sampling with 100,000 realisations and 50 bins for the histogram. As expected, 374 it can be observed that the stability limit becomes more stringent for longer 375 domains, for both quadratic and cubic polynomials. It is also interesting to 376 note that the heterogeneous stability limit is systematically higher than the 377 homogeneous stability limit (for this particular setting), which means that using 378 the homogeneous criterion would yield an unnecessary higher computational 379 380 cost.

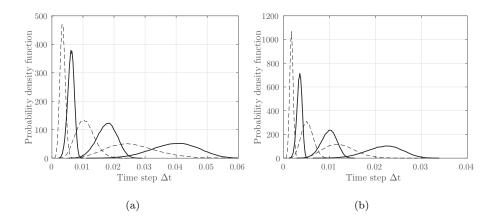


Figure 10: Probability density function of the time step Δt computed with Equation (75) for (a) quadratic and (b) cubic polynomials. The three solid lines correspond to lengths of 10, 20 and 50 elements respectively (the smallest Δt corresponds to the longest domain) and the thin dashed line corresponds to the homogeneous stability criterion of Equation (36) for the same lengths.

Figure 11 presents stability results, obtained for three different realisations of the 20-element domain described above. As expected, the stability criterion is not as precise as in the periodic case, since the theoretical derivation is not applicable, but it is interesting to note that, for the three realisations considered, the stability constant is both conservative and accurate. It is conservative in the sense that instability seems to arise for larger time steps than predicted by the stability coefficient. It is accurate in the sense that there is a very small difference between the time step predicted and the time step for which instability arises. This stability limit is compared to the homogeneous stability criterion of Equation (36), which confirms the previous observation that the homogeneous criterion is systematically overly conservative for this particular setting.

Finally, the relative distance to instability provided by the stability limit in Equation (75) is computed for 1,000 samples of 20 elements of the bar of the PDF. This relative distance is defined as

$$DtI = 2\frac{\Delta t_{\text{instab}} - \Delta t}{\Delta t_{\text{instab}} + \Delta t},\tag{76}$$

where $\Delta t_{\rm instab}$ is the time step at which instability emerges for a given sample.

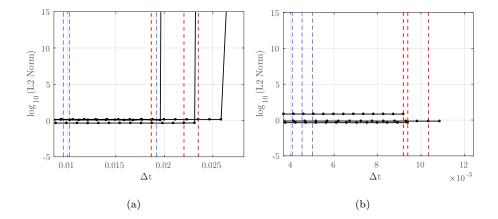


Figure 11: $\mathcal{L}^2(\Omega)$ norm of the solution at time T=10 as a function of Δt for three realisations of a quasi-periodic randomly fluctuating case with (a) quadratic and (b) cubic polynomials. The discontinuous red line represents the heterogeneous stability criterion of Equation (75), and the discontinuous blue line correspond to the homogeneous stability criterion of Equation (36).

This coefficient is clearly expected to be small if the stability limit is accurate and it is expected to be positive if the stability limit is conservative. The PDF for the relative distance to instability is approximated using 50 bins and represented in Figure 12. It is remarkable that, even though the theory is not 396 directly applicable because the material properties are not periodic, the stability 397 criterion is still both accurate and conservative. In particular, it is much more 398 accurate than the homogeneous stability limit estimated with Equation (36). It is interesting to note that, even though it is mostly conservative, the homoge-400 neous limit does induce instability in some cases (i.e. the dashed curve does not 401 vanish completely for negative values of the instability limit in Figure 12), at 402 least in the quadratic case. 403

6.2. Stability of wave propagation in randomly heterogeneous media

404

405

407

The following set of numerical examples considers the wave propagation in a randomly heterogeneous medium. The constraint of having the same value of the material properties in the mesh vertices is removed (see two examples

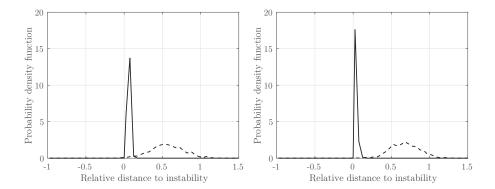


Figure 12: Probability density function of the relative distance (in time) to instability for quadratic (left figure) and cubic polynomials (right figure). The solid lines represent the heterogeneous stability criterion of Equation (75), and the discontinuous lines correspond to the homogeneous stability criterion of Equation (36).

in Figure 13) and the applicability of the stability limits derived for periodic material properties is studied numerically.

The parameters are realisations of statistically homogeneous random fields with log-normal first-order marginal densities with averages $\underline{\eta} = \mathbb{E}[\eta(x)] = 5$ and $\underline{\gamma} = \mathbb{E}[\gamma(x)] = 2$ and variances $\sigma_{\eta}^2 = \mathbb{E}[(\eta(x) - \underline{\eta})^2] = 32$ and $\sigma_{\gamma}^2 = \mathbb{E}[(\gamma(x) - \underline{\eta})^2] = 2$. As in the previous examples, the random fields of the two parameters are assumed independent. The solution is advanced in time up to a final time T = 10 and the $\mathcal{L}^2(\Omega)$ norm of the solution u(T) is measured.

Computing the solution for 1000 realisations of the random fields, either with quadratic or cubic polynomials, it is possible to construct the PDF of the relative distance to instability, as in Equation (76). These PDF are represented in Figure 14. Contrary to the case of the quasi-periodic fields, the heterogeneous stability criterion of Equation (75) is not always conservative, although it remains rather accurate. Comparing this limit to the homogeneous stability criterion of Equation (36), it is not very clear which estimate is the most appropriate for a given simulation. Indeed, in most cases, conservatism would probably be preferred over precision. Indeed, running into instability forces the user to restart the simulation completely, while a slightly over-constrained time

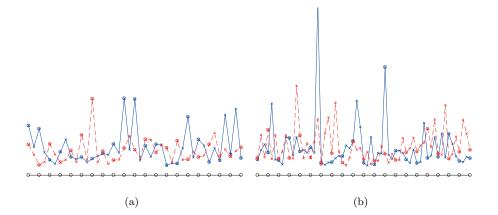


Figure 13: Two realisations of the non-periodic randomly-fluctuating properties for (a) quadratic and (b) cubic polynomials. The solid and dashed fluctuating lines represent the two realisations, respectively, and the lower line represents the mesh elements. The circles indicate the position of the vertices.

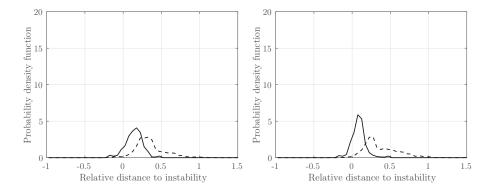


Figure 14: Probability density function of the relative distance (in time) to instability for quadratic (left figure) and cubic polynomials (right figure). The solid lines represent the heterogeneous stability criterion of Equation (75), and the discontinuous lines correspond to the homogeneous stability criterion of Equation (36).

- step only means a longer simulation time. This conclusion remains the same for
- both quadratic and cubic polynomials.

428 6.3. Influence of correlation length

Finally, correlated random fields for the parameters are considered, instead 429 of the white noise that was considered in previous examples with randomly 430 fluctuating material properties. The first-order marginal densities of the random fields are the same as in the previous section. In addition, triangular power 432 density spectra is considered, with correlation length $\ell_c = h$ and $\ell_c = 3h$. From 433 these random models, realisations can be drawn (using for instance the spectral 434 representation method [21]) to obtain values of the material parameters at the vertices and at the interior nodes. Computing the solution for 1,000 realisations 436 of the random fields, either with quadratic or cubic polynomials, the PDFs of the 437 relative distance to instability, as in Equation (76), are displayed in Figure 15. 438 To better analyse the results, the results reported in Figure 14, which formally 439 corresponds to $\ell_c = 0$, should be also considered. Similarly to the examples with randomly fluctuating material properties, the heterogeneous criterion is 44 overall less conservative and more precise than the homogeneous criterion. As 442 expected, the two curves are closer when the correlation length increases, since 443 this corresponds to material properties being close to a homogeneous medium. 444

⁴⁴⁵ 7. Concluding remarks

The stability of an explicit time marching algorithm for the spectral element method in a medium with periodically fluctuating material parameters 447 has been discussed. A detailed Von Neumann stability analysis is presented for 448 quadratic and cubic polynomial approximations under the assumption of peri-449 odic heterogeneous media with period equal to the characteristic element size. 450 The theoretical stability limits are demonstrated to be valid using numerical examples. More important, the analysis reveals the origin of instabilities that 452 are often observed when the stability limit derived for homogeneous materials 453 is adapted by simply changing the velocity of the wave to account for the ma-454 terial heterogeneity. The numerical examples show that adapting homogeneous

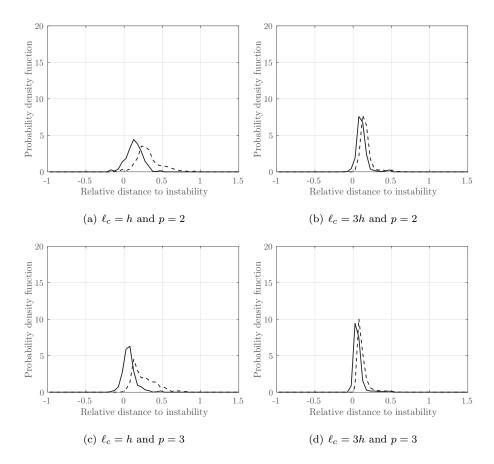


Figure 15: Probability density function of the relative distance (in time) to instability for 1000 realisations of correlated samples. The solid lines represent the heterogeneous stability criterion of Equation (75) and the discontinuous lines correspond to the homogeneous stability criterion of Equation (36).

formulae for heterogeneous media leads to either instability or to unnecessary increased computational resources.

Extensions of the results derived for quadratic and cubic one-dimensional spectral elements are discussed, including higher order approximations, different periodicity of the material parameters and higher dimensions. The main limitation of the analysis presented here is that exact formulas can only be derived when the degree of the characteristic polynomial is low (i.e. moderate polynomial orders of approximation, moderate period of the material parame-

ters compared to the element sizes), despite the methodology is still applicable
when combined with a root finding algorithm.

Extensive numerical results demonstrate the validity of the new stability limits derived for heterogeneous materials with periodic fluctuation. In addition, further numerical experiments of the stability for randomly fluctuating material properties are presented. These numerical experiments reveal that the stability limits derived for periodically fluctuating material properties are precise when the material parameters take the same value at the vertices of the mesh. In contrast, for fully randomly fluctuating material properties its accuracy is lower.

473 Acknowledgements

The authors would like to acknowledge the support provided by CentraleSupélec and the Erasmus+ programme for an invitation of the first author to
CentraleSupélec and the second author to Swansea University respectively. The
first author also gratefully acknowledges the financial support provided by the
Sêr Cymru National Research Network for Advanced Engineering and Materials,
United Kingdom.

480 References

- [1] G. Cohen, Higher-order numerical methods for transient wave equations, Scientific Computation, Springer, 2001.
- [2] J. D. De Basabe, M. K. Sen, Grid dispersion and stability criteria of some
 common finite-element methods for acoustic and elastic wave equations,
 Geophysics 72 (6) (2007) T81-T95.
- [3] J. D. De Basabe, M. K. Sen, Stability of the high-order finite elements
 for acoustic or elastic wave propagation with high-order time stepping,
 Geophysical Journal International 181 (2010) 577–590.

- [4] C. Agut, J. Diaz, Stability analysis of the interior penalty discontinuous
 Galerkin method for the wave equation, ESAIM: Mathematical Modelling
 and Numerical Analysis 47 (3) (2013) 903–932.
- ⁴⁹² [5] W. Mulder, E. Zhebel, S. Minisini, Time-stepping stability of continuous and discontinuous finite-element methods for 3-d wave propagation, Geophysical Journal International 196 (2) (2014) 1123–1133.
- [6] Y. Maday, E. M. Ronquist, Optimal error analysis of spectral methods with
 emphasis on non-constant coefficients and deformed geometries, ICASE
 Report 89-56, NASA Langley Research Center (1989).
- [7] G. Seriani, E. Priolo, Spectral element method for acoustic wave simulation in heterogeneous media, Finite elements in analysis and design 16 (3) (1994) 337–348.
- [8] D. Komatitsch, S. Tsuboi, J. Tromp, The spectral-element method in seismology, in: A. Levander, G. Nolet (Eds.), Seismic Earth: Array Analysis of Broadband Seismograms, Vol. 157 of Geophysical Monograph, American Geophysical Union, 2005, pp. 205–228.
- [9] E. Casarotti, M. Stupazzini, S. J. Lee, D. Komatitsch, A. Piersanti,
 J. Tromp, CUBIT and seismic wave propagation based upon the spectral element method: an advanced unstructured mesher for complex 3D geological media, in: M. L. Brewer, D. Marcum (Eds.), Proceedings of the 16th
 International Meshing Roundtable, no. 5B, Springer, 2008, pp. 579–597.
- [10] P. Cupillard, E. Delavaud, G. Burgos, G. Festa, J.-P. Vilotte, Y. Capdeville,
 J.-P. Montagner, RegSEM: a versatile code based on the spectral element
 method to compute seismic wave propagation at the regional scale, Geo physical Journal International 188 (3) (2012) 1203–1220.
- [11] K. C. Meza Fajardo, Numerical simulation of wave propagation in un bounded elastic domains using the spectral element method, Ph.D. thesis,
 Università degli Studi di Pavia, Italy (2007).

- [12] D. Komatitsch, J.-P. Vilotte, R. Vai, J. M. Castillo-Covarrubias, F. J.
 Sánchez-Sesma, The spectral element method for elastic wave equations
 application to 2-D and 3-D seismic problems, International Journal for
 Numerical Methods in Engineering 45 (9) (1999) 1139–1164.
- [13] I. Mazzieri, M. Stupazzini, R. Guidotti, C. Smerzini, SPEED: SPectral Elements in Elastodynamics with Discontinuous Galerkin: a non-conforming approach for 3D multi-scale problems, International Journal for Numerical Methods in Engineering 95 (12) (2013) 991–1010.
- [14] A. T. Patera, A spectral element method for fluid dynamics: laminar flow in a channel expansion, Journal of Computational Physics 54 (3) (1984) 468–488.
- [15] G. Karniadakis, S. Sherwin, Spectral/hp element methods for computational fluid dynamics, Oxford University Press, 2013.
- [16] R. J. LeVeque, Wave propagation algorithms for multidimensional hyperbolic systems, Journal of Computational Physics 131 (2) (1997) 327–353.
- [17] L. Fezoui, S. Lanteri, S. Lohrengel, S. Piperno, Convergence and stability
 of a discontinuous Galerkin time-domain method for the 3D heterogeneous
 Maxwell equations on unstructured meshes, ESAIM: Mathematical Modelling and Numerical Analysis 39 (6) (2005) 1149–1176.
- 536 [18] T. Nagell, Introduction to number theory, Wiley, 1951.
- [19] N. Tordjman, Éléments finis d'ordre élevé avec condensation de masse pour l'équation des ondes, Ph.D. thesis, Université Paris IX-Dauphine, Paris, France (1995).
- [20] S. Fauqueux, Modélisation de la propagation d'ondes en milieu élastique par
 éléments finis mixtes avec condensation de masse, Ph.D. thesis, Université
 Paris IX-Dauphine, Paris, France (2003).

[21] M. Shinozuka, G. Deodatis, Simulation of stochastic processes by spectral
 representation, Applied Mechanics Reviews 44 (4) (1991) 191–205.

Appendix A. Solutions of Equation (63)

The three classes of solutions of Equation (63) and their relevance to the stability of the Leap-Frog scheme are discussed in this Appendix.

Appendix A.1. Solutions corresponding to $\omega = 0$

Introducing $\omega = 0$ into the characteristic polynomial of Equation (62), the following cubic equation is obtained

$$\lambda_l^3 - 90A_1\lambda_l^2 + 1800\beta^2\lambda_l = 0, (A.1)$$

whose solutions are

$$\chi_1 = 0, \quad \chi_2 = 15 \left(3A_1 + \sqrt{9A_1^2 - 8\beta^2} \right), \quad \chi_3 = 15 \left(3A_1 - \sqrt{9A_1^2 - 8\beta^2} \right).$$
(A.2)

Using the definition of the parameters A_1 and β , and after algebraic manipulations, it can be shown that the condition $9A_1^2 - 8\beta^2 > 0$ is equivalent to

$$\frac{(\gamma_{i} + \gamma_{i,1})^{2}}{\eta_{i}\eta_{i,2}} + \frac{(\gamma_{i} + \gamma_{i,2})^{2}}{\eta_{i}\eta_{i,1}} + \frac{(3\gamma_{i} + \gamma_{i,1})^{2}}{5\eta_{i,2}^{2}} + \frac{(3\gamma_{i} + \gamma_{i,2})^{2}}{5\eta_{i,1}^{2}} + \frac{8\gamma_{i}^{2}}{5\eta_{i,1}\eta_{i,2}} + \frac{5}{4\eta_{i}^{2}} \left((2\gamma_{i} + \gamma_{i,1})^{2} + 4\gamma_{i}\gamma_{i,2} + 2\gamma_{i,1}\gamma_{i,2} + \gamma_{i,2}^{2} \right) > 0$$
(A.3)

which is clearly satisfied for any choice of the material parameters. Therefore, the three solutions in Equation (A.2) are always real. More importantly, the maximum of the three solutions is always attained by χ_2 , meaning that this is the only relevant solution for the stability of the Leap-Frog scheme.

Appendix A.2. Solutions corresponding to $\omega^2 = 1$

Introducing $\omega^2 = 1$ into the characteristic polynomial of Equation (62), the following cubic equation is obtained

$$\lambda_l^3 - 3\sigma_1(1)\lambda_l^2 + 6\sigma_2(1)\lambda_l - 2\sigma_3(1) = 0, \tag{A.4}$$

and the three roots are

$$\chi_4 = \tau_1 + \tau_3 + \frac{\tau_2}{\tau_3},\tag{A.5}$$

$$\chi_5 = \tau_1 - \frac{1}{2} \left(\tau_3 + \frac{\tau_2}{\tau_3} \right) + \frac{\sqrt{3}}{2} \left(\tau_3 - \frac{\tau_2}{\tau_3} \right) I,$$
(A.6)

$$\chi_6 = \tau_1 - \frac{1}{2} \left(\tau_3 + \frac{\tau_2}{\tau_3} \right) - \frac{\sqrt{3}}{2} \left(\tau_3 - \frac{\tau_2}{\tau_3} \right) I,$$
(A.7)

where $\tau_i = \sigma_i(1)$ for i = 1, 2, 3.

From the definitions in Equations (48) and (49), it is clear that τ_1 and τ_2 are real, whereas τ_3 can be real or complex.

If τ_3 is real, then χ_4 is real and χ_5 and χ_6 are complex. In this case only χ_4 is relevant from the point of view of the stability of the Leap-Frog scheme.

If τ_3 is complex then it can be shown that $\tau_2 = |\tau_3|^2$ by using Equation (49). This implies that χ_4 , χ_5 and χ_6 are real and they can be rewritten as

$$\chi_4 = \tau_1 + 2\Re\{\tau_3\},\tag{A.8}$$

$$\chi_5 = \tau_1 - \Re\{\tau_3\} - \sqrt{3}\Im\{\tau_3\},\tag{A.9}$$

$$\chi_6 = \tau_1 - \Re\{\tau_3\} + \sqrt{3}\Im\{\tau_3\},\tag{A.10}$$

It is possible to prove that χ_4 is always the maximum of the three roots and therefore it is the only relevant from the point of view of the stability of the Leap-Frog scheme. Using the polar representation of a complex number, τ_3 can be written as $\tau_3 = \sqrt{\tau_2}[\cos(\theta) + i\sin(\theta)]^{1/3}$ where $\tan(\theta) = \sqrt{\tau_2^3 - \tau^2}/\tau$. It is worth noting that $\tau_2^3 - \tau^2 > 0$ because of the assumption of τ_3 being complex.

The application of the De Moivre's theorem [18] leads to

$$\Re\{\tau_3\} = \sqrt{\tau_2}\cos(\theta/3), \qquad \Im\{\tau_3\} = \sqrt{\tau_2}\sin(\theta/3).$$
 (A.11)

Finally, it can be observed that, if $\theta \in [0, \pi)$, then $\Im\{\tau_3\} > 0$. This clearly implies that $\chi_6 > \chi_5$. More importantly, $\theta \in [0, \pi)$ leads to $\Im\{\tau_3\} > \sqrt{3}\Im\{\tau_3\}$, which is equivalent to $\chi_4 > \chi_6$. An analogous argument can be used to prove that $\chi_4 > \chi_5 > \chi_6$ when $\theta \in (-\pi, 0]$. It is worth mentioning that the case $\theta = \pi$ corresponds to τ_3 being real.

 569 Appendix A.3. Solutions corresponding to the roots of the polynomial T

The number of real roots of the polynomial T depends upon the parameters δ_1 and δ_2 . If $\delta_1 \neq 0$ the two roots of T are real, namely $-30(\delta_2 \pm \sqrt{\delta_2^2 - 2\beta^2 \delta_1})/\delta_1$. If $\delta_1 = 0$ and $\delta_2 \neq 0$, there is only one real root, that is $-30\beta^2/\delta_2$. Finally, if $\delta_1 = \delta_2 = 0$, T has no real roots.

Introducing $\lambda_l = -30(\delta_2 \pm \sqrt{\delta_2^2 - 2\beta^2 \delta_1})/\delta_1$ in Equation (62) leads to

$$\left(\delta_2 \pm \sqrt{\delta_2^2 - 2\beta^2 \delta_1}\right) (2\delta_2 + 3A_1\delta_1) + 2\beta^2 \delta_1(\delta_1 - 1) = 0, \tag{A.12}$$

provided that $\delta_1 \neq 0$. Analogously, introducing $\lambda_l = -30\beta^2/\delta_2$ in Equation (62) leads to

$$\beta^2 + \delta_2(3A_1 + 2\delta_2) = 0, (A.13)$$

provided that $\delta_1 = 0$ and $\delta_2 \neq 0$.

From Equation (62), it is clear that the solutions corresponding to the roots of T correspond to the solutions described in Appendix A.1 (i.e. when $\omega = 0$) with extra restrictions on the material parameters given by Equations (A.12) and (A.13). Therefore, the solutions corresponding to the roots of the polynomial T are already included by the solutions given by Equation (A.2).

Appendix A.4. Positivity of the solutions χ_2 and χ_4

The positivity of the two solutions relevant to the stability of the Leap-Frog scheme, namely χ_2 and χ_4 , is discussed next. The positivity of χ_2 is clear as $\beta > 0$, $A_1 > 0$ and, as previously discussed, $9A_1^2 - 8\beta^2 > 0$.

In order to discuss the positivity of χ_4 , two cases are considered. If τ_3 is complex, it is possible to show that $\chi_4 = \tau_1 + 2\Re\{\tau_3\} > 0$ because $\tau_1 > 0$ and $\cos(\theta/3) > 0, \forall \theta \in (-\pi, \pi)$. It is worth noting that the condition $\tau_1 > 0$ is equivalent to

$$\frac{49\gamma_i}{5\eta_i} + \frac{\gamma_{i,1} + \gamma_{i,2}}{2\eta_i} + \frac{3\gamma_i + \gamma_{i,1}}{\eta_{i,2}} + \frac{3\gamma_i + \gamma_{i,2}}{\eta_{i,1}} > 0, \tag{A.14}$$

which is clearly satisfied for any combination of the material parameters. Finally, if τ_3 is real it is easy to show that $\tau_1 + \tau_3 + \frac{\tau_2}{\tau_3} > 0$ because it is the maximum root and the polynomial P of Equation (62) satisfies that P(0) < 0 and $\lim_{\lambda_l \to \infty} P(\lambda_l) > 0$.