

# Evaluating automatic speech recognition systems as quantitative models of cross-lingual phonetic category perception

Thomas Schatz, Francis Bach, Emmanuel Dupoux

### ▶ To cite this version:

Thomas Schatz, Francis Bach, Emmanuel Dupoux. Evaluating automatic speech recognition systems as quantitative models of cross-lingual phonetic category perception. Journal of the Acoustical Society of America, 2018, 143 (5), pp.EL372 - EL378. 10.1121/1.5037615 . hal-01888735

## HAL Id: hal-01888735 https://hal.science/hal-01888735

Submitted on 7 Dec 2018

**HAL** is a multi-disciplinary open access archive for the deposit and dissemination of scientific research documents, whether they are published or not. The documents may come from teaching and research institutions in France or abroad, or from public or private research centers. L'archive ouverte pluridisciplinaire **HAL**, est destinée au dépôt et à la diffusion de documents scientifiques de niveau recherche, publiés ou non, émanant des établissements d'enseignement et de recherche français ou étrangers, des laboratoires publics ou privés.

# Evaluating automatic speech recognition systems as quantitative models of cross-lingual phonetic category perception

#### Thomas Schatz

Department of Linguistics & UMIACS University of Maryland College Park, USA Department of Linguistics Massachusetts Institute of Technology Cambridge, USA LSCP, Département d'études cognitives de l'ENS École normale supérieure, EHESS, CNRS, PSL Research University 29, rue d'Ulm 75005 Paris, France thomas.schatz@laposte.net

#### Francis Bach

SIERRA project-team, Département d'informatique de l'ENS École normale supérieure, INRIA, CNRS, PSL Research University 45, rue d'Ulm 75005 Paris, France francis.bach@ens.fr

#### **Emmanuel Dupoux**

LSCP, Département d'études cognitives de l'ENS École normale supérieure, EHESS, CNRS, PSL Research University 29, rue d'Ulm 75005 Paris, France emmanuel.dupoux@gmail.com

Quantitative models of phonetic category perception

Page 2

#### Abstract

Theories of cross-linguistic phonetic category perception posit that listeners perceive foreign sounds by mapping them onto their native phonetic categories, but, until now, no way to effectively implement this mapping has been proposed. In this paper, Automatic Speech Recognition (ASR) systems trained on continuous speech corpora are used to provide a fully specified mapping between foreign sounds and native categories. We show how the *machine ABX* evaluation method can be used to compare predictions from the resulting quantitative models with empirically attested effects in human cross-linguistic phonetic category perception.

13

1

2

3

4

5

6

7

8

© 2018 Acoustical Society of America

**Keywords:** phonetic categories; human perception; quantitative modeling; ASR; machine ABX.

#### 14 **1. Introduction**

The way we perceive phonetic categories (i.e. basic speech sounds such as consonants 15 and vowels) is largely determined by the language(s) to which we were exposed as 16 a child. For example, native speakers of Japanese have a hard time discriminating 17 between American English (AE) /I/ and /l/, a phonetic contrast that has no equiva-18 lent in Japanese (Goto, 1971; Miyawaki et al., 1975). Perceptual specialization to the 19 phonological properties of the native language has been extensively investigated using 20 a varieties of techniques (see Strange 1995 and Cutler 2012 for reviews). Many of the 21 proposed theoretical accounts of this phenomenon concur that foreign sounds are not 22 perceived faithfully, but rather, are 'mapped' onto one's pre-existing (native) phonetic 23 categories, which act as a kind of 'filter' resulting in the degradation of some non-24 native contrasts (Best, 1995; Flege, 1995; Kuhl and Iverson, 1995; Werker and Curtin, 25 2005). In none of these theories, however, is the mapping specified in enough detail to 26 allow a concrete implementation. In addition, in most of the existing theories<sup>1</sup>, even if 27 a fully specified mapping was available, it remains unclear how predictions on patterns 28 of error rates could be derived from it (the filtering operation). These theories remain 29 therefore mainly descriptive. 30

In this paper, we propose to leverage ASR technology to obtain fully speci-31 fied mappings between foreign sounds and native categories and then use the *machine* 32 ABX evaluation task (Schatz et al., 2013; Schatz, 2016) to derive quantitative pre-33 dictions from these mappings regarding cross-linguistic phonetic category perception. 34 More specifically, our approach can be broken down into three steps. First, train a 35 phoneme recognizer in a 'native' language using annotated continuous speech record-36 ings. Second, use the trained system to derive *perceptual representations* for test stimuli 37 in a foreign language. In this paper, these will be vectors of posterior probabilities over 38 each of the native phonemes. Third, obtain predictions for perceptual errors by run-39 ning a *psychophysical test* over these representations for each foreign contrast. Machine 40 ABX discrimination tasks will be used for this. 41

To showcase the possibilities offered by the approach, we look at predictions 42 obtained for three empirically-attested effects in cross-linguistic phonetic category per-43 ception. The first two effects are *global* effects that apply to the set of phonetic con-44 trasts in a language as a whole. First: native contrasts tend to be easier to distinguish 45 than non-native ones (Gottfried, 1984). Second: patterns of perceptual confusions are 46 function of the native language(s): two persons with the same native language tend 47 to confuse the same foreign sounds, which can be different from sounds confused by 48 persons with another native language (Strange, 1995). Thanks to the quantitative and 49 systematic nature of the proposed approach, these effects are straightforward to study. 50 We show that ASR models can account for both of them. Most effects documented in 51 the empirical literature on cross-linguistic phonetic category perception are more local 52 however. They describe patterns of confusion observed for very specific choices of lan-53 guages and contrasts. We illustrate how such effects can be studied with our method 54 through the classical example of AE /1/-/l/ perception by native Japanese listeners 55 (Goto, 1971; Miyawaki et al., 1975). We show that ASR models correctly predict the 56 difficulty of perceiving this distinction for Japanese listeners. 57

Previous attempts at specifying mappings between foreign and native cate-58 gories relied on phonological descriptions of the languages involved. Analyses at the 59 level of abstract (context-independent) phonemes, however, were found not to be suf-60 ficient to fully account for perceptual data (Kohler, 1981; Strange et al., 2004). For 61 example, the French [u-y] contrast can be either easy or hard to perceive for native AE 62 listeners, depending on the specific phonetic context in which it is realized (Levy and 63 Strange, 2002). Attempting to specify mappings explicitly through finer-grain phonetic 64 analyses certainly remains an option, but involves a formidable amount of work. An 65

<sup>66</sup> attractive and potentially less costly alternative consists in specifying mappings *implic*-

*itly*, through quantitative models of native speech perception. By this, we mean models

that map any input sound to a perceptual representation adapted to the model's 'native

- <sup>69</sup> language'. This representation can take the form of a phonetic category label, a vector
- <sup>70</sup> of posterior probabilities over possible phones or some other, possibly richer, form of
- representation. Predictions regarding human perception of foreign speech sounds are
  then derived by analyzing the 'native representations' produced by the model when
- <sup>73</sup> exposed to these foreign sounds.

Let us now explain the rationale for turning toward ASR technology, when the 74 goal is to model human speech perception. This approach is best understood in the 75 context of a top-down effort, where the focus is on developing models first at the *in*-76 formation processing level, before considering issues at the algorithmic and biological 77 implementation levels (Marr, 1982). Native speech perception is thought to arise pri-78 marily from a need to reliably identify the linguistic content in the language-specific 79 speech signal to which we are exposed, despite extensive para-linguistic variations. 80 ASR systems, whose goal is to map input speech to corresponding sequences of words, 81 face the same problem. ASR systems seek optimal performance, and can thus be inter-82 esting as potential normative models of human behavior from an *efficient coding* point 83 of view (Barlow, 1961), even though biological plausibility is not taken into account in 84 their development. 85

We found two previous studies taking steps in the proposed direction. In the 86 first one (Strange et al., 2004), a Linear Discriminant Analysis model was trained to 87 classify AE vowels from F1/F2/F3 formant plus duration representations. The classi-88 fication of North German vowels by this model was then compared to assimilation 89 patterns from a phoneme classification task performed by native AE speakers exposed 90 to North German vowels. The model's predictions only partially matched observed hu-91 man behavior. In the second study (Gong et al., 2010), Hidden-Markov-Models (HMM) 92 with a structure inspired from ASR technology were trained to classify Mandarin con-93 sonants from Mel-Frequency Cepstral Coefficients<sup>2</sup> (MFCC). The classification of AE 94 consonants by this model was then compared to assimilation patterns from a phoneme 95 classification task performed by native Mandarin speakers exposed to AE consonants. 96 There was a good consistency between model's predictions and human assimilation 97 patterns in most cases, although the model provided more variable answers overall 98 and differed markedly from humans in its preferred Mandarin classification of certain 99 AE fricatives. 100

The present work expands over these previous studies in several respects. First, 101 we replace ad hoc speech processing models trained on restricted stimuli<sup>3</sup> with general-102 purpose ASR systems trained on natural continuous speech. This has both conceptual 103 and practical benefits. Conceptually, the information processing problem our models 104 attempt to solve is closer to the one solved by humans, who have to deal with the full 105 variability of natural speech. From a practical point of view, this allows us to capital-106 ize on existing corpora of annotated speech recordings developed for ASR. A second 107 difference with previous studies is that we improve on the evaluation methodology, 108 by replacing informal analysis of assimilation patterns with quantitative evaluations 109 based on a simple model of an ABX discrimination task, leading to clean and clearly 110 interpretable results. Finally, we conduct more systematic evaluations, testing for two 111 global and one local effect in cross-linguistic phonetic category perception. 112

#### 113 2. Methods

<sup>114</sup> 2.1. Speech recordings

<sup>115</sup> To train and evaluate ASR models, 5 corpora of recorded speech in different languages

were used: a subset of the Wall Street Journal corpus (WSJ) (Paul and Baker, 1992),

the Buckeye corpus (BUC) (Pitt et al., 2005), a subset of the Corpus of Spontaneous 117 Japanese (CSJ) (Maekawa, 2003), the Global Phone Mandarin (GPM) corpus (Schultz, 118 2002) and the Global Phone Vietnamese (GPV) corpus (Vu and Schultz, 2009). Impor-119 tant characteristics of the corpora are summarized in Table 1. Two corpora in American 120 English were included to dissociate *language-mismatch* effects, in which we are inter-121 ested, from channel-mismatch effects due to differences across corpora in recording 122 conditions, microphones, speech register, etc. Phonetic transcriptions were obtained 123 by combining word-level transcriptions with a phonetic dictionary for the WSJ, BUC, 124 GPM and GPV corpora. For the CSJ corpus, manual phonetic transcriptions were used. 125 For all corpora, timestamps for the phonetic transcriptions were obtained by forced 126 alignment using an ASR system similar to those described in the next section, but 127 trained on the whole corpus. 128

#### 129 2.2. ASR models

State-of-the-art ASR systems are built from deep recurrent neural networks. These sys-130 tems, however, typically require hundreds of hours of data to be reliably trained and 131 we decided to focus in this study on using older, but more stable, Gaussian-Mixture 132 based Hidden-Markov Models (GMM-HMM) to ensure reasonable performance across 133 all corpora. Each corpus was randomly split into a training and a test set of approx-134 imately the same size, each containing an equal number of speakers. There was no 135 overlap between training and test speakers. Models were trained with the Kaldi toolkit 136 (Povey et al., 2011) using the same recipe with the same parameters and input fea-137 tures to train all models<sup>4</sup>. The Word-Error Rate<sup>5</sup> (WER) on the test set for each of the 138 resulting models is reported in Table 1. 139

We will not attempt to describe the inner workings of the models beyond men-140 tioning that a generative model is trained for each phone, with explicit mechanisms for 141 handling variability due to changes in speaker, phonetic context or word-position. We 142 refer to the Kaldi documentation for further detail <sup>6</sup>. Input to the models takes the form 143 of 39 MFCC coefficients<sup>7</sup> plus 9 pitch-related features<sup>8</sup> extracted every 10ms of signal. 144 These 48-dimensional input features can be seen as a universal auditory-like baseline 145 representation that is not tuned to any particular 'native language'. The model pro-146 duces 'native' representations under the form of output vectors produced every 10ms, 147 which list the posterior probabilities, according to the model, that the corresponding 148 stretch of speech signal belongs to each of the segment in the phonemic inventory of 149 the model's 'native language'9. The test set of each corpus is decoded with each of the 150 5 ASR models and we also use the input features directly, without any GMM-HMM 151 decoding, as a language-independent control, yielding a total of 6 different represen-152 tations of each corpus to be evaluated. 153

pus. AE star	ids for Americar	i English,	Spont. sta	ands for	Spontaneo
Corpus	Language	Time	Туре	Spk	WER
WSJ	AE	143h	Read	338	8.5%
BUC	AE	19h	Spont.	40	48.0%
CSJ	Japanese	15h	Spont.	75	30.0%
GPM	Mandarin	30h	Read	132	31.0%
GPV	Vietnamese	20h	Read	129	23.5%

Table 1. Word-Error-Rates obtained by the ASR systems trained on each corpus as well as the language, total duration, speech register and number of speakers for each corpus. AE stands for American English, Spont. stands for Spontaneous.

Page 6

#### 154 2.3. Machine ABX evaluation

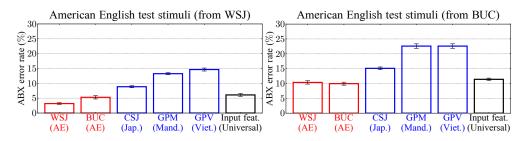
We evaluate our ASR models with a machine version of an ABX discrimination task 155 (Schatz et al., 2013; Schatz, 2016) that allows us to quantify how easy it is to distin-156 guish two phonetic categories based on representations produced by one of our models. 157 The basic idea is to take two acoustic realizations A and X from one of the phonetic 158 categories and one acoustic realization B from the other category and to test whether 159 the model representation for X is closer to the model representation for A than to 160 the model representation for B. The probability for this to be false for A, B and X 161 randomly chosen in a corpus is defined as the ABX error rate for the two phonetic 162 categories according to the model. If it is equal to 0, the two categories are perfectly 163 discriminated. If it is equal to .5, discrimination is at chance level. 164

For each A, B and X triplet, we use the phone-level time alignments to select 165 corresponding model representations. Because the stimuli have variable durations, the 166 resulting representations can have different lengths. To find a good alignment and 167 obtain a quantitative measure of dissimilarity between A and X and B and X, we use 168 Dynamic Time Warping based on a frame-wise symmetric Kullback-Leibler divergence 169 for posterior probability vectors and a frame-wise cosine distance for the input features 170 control. In the specific ABX task considered here, we select only triplets such that A, B 171 and X occur in the same phonetic context (same preceding phone and same following 172 phone) and are uttered by the same speaker. For each phonetic contrast an aggregated 173 ABX error rate is obtained by averaging over stimulus order, context and speaker. Let 174 us illustrate this through the example of the /u/-/i/ contrast. First, we average error 175 rates obtained when A and X are chosen to be /u/ and B is chosen to be /i/ and vice-176 versa, then we average over all possible choices of speaker and finally we average over 177 all possible choices of preceding and following phones. We either report directly the 178 scores obtained for individual phonetic contrasts or we average them over interesting 179 classes of contrasts, such as consonant contrasts or vowel contrasts. 180

Note that, because we are studying very robust empirical effects that reflect
 what subjects learn outside the lab and that are expected to be observed in any well designed experimental task, our evaluation method focus on simplicity of application
 rather than detailed modeling of human performance in a specific experimental setting.

#### 185 **3. Results**

See supplementary material for the raw (unanalyzed) confusion matrices obtained for
 each model on each test corpus.



#### 188 3.1. Native vs. non-native contrasts

Fig. 1. (color online) ABX error-rates averaged over all consonant contrasts of AE. Left: using stimuli from the WSJ corpus test set. Right: using stimuli from the BUC corpus test set.

Native phonetic categories are easier to distinguish than non-native categories
 (Gottfried, 1984). This is consistent with the predictions of our models shown in Figure

1. The AE models (in red) separate AE phonetic categories better than other models (in 191 blue). This is true even when they are tested with AE stimuli from a corpus different 192 from the one on which they were trained, showing that the differences observed cannot 193 be explained simply by *channel-mismatch* effects and reflect a true *language-specificity* 194 of the representations learned by the models. Another interesting observation is that, 195 while a moderate improvement in phone separability is observed when comparing 196 'native' AE models to the 'universal' input features control, the most salient effect is 197 a large decrease in performance for 'non-native' models. A possible interpretation is 198 that, while ASR models can provide categorical representations of 'native' speech that 199 are much more compact than the input features, they do it at the expense of a loss of 200 representation power for coding speech in other languages<sup>10</sup>. 201

<sup>202</sup> 3.2. Native-language-specific confusion patterns

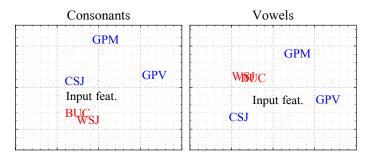


Fig. 2. (color online) Two-dimensional embeddings of the different models based on the average cosine similarity between their patterns of ABX errors across the five test corpora. The distance between models in the embedding space directly reflects whether they make the same type of confusions or not. Left: for consonant contrasts. Right: for vowel contrasts. Text labels are centered horizontally and vertically on the point they represent.

The specific confusions we make between sounds of a foreign language differ 203 according to our native language (Strange, 1995). Consistent with this effect, Figure 2 204 shows that, for both consonant and vowel contrasts, the confusion patterns obtained 205 with the two AE models over the different corpora are more similar to each other than 206 to the confusion patterns obtained with models trained on other languages. Confusion 207 patterns for input features occupy a somewhat central role. In this figure, the distance 208 between two points is proportional to the observed similarity between confusion pat-209 terns obtained from the associated models<sup>11</sup>. Confusion patterns on a given corpus 210 consist of vectors listing the ABX errors for either all consonant contrasts or all vowel 211 contrasts in this corpus. For example for a language with n consonants, n(n-1)/2212 consonant contrasts can be formed and the corresponding ABX errors are listed in a 213 vector of size n(n-1)/2. The similarity between confusion patterns of two models is 214 defined as the average of the cosine similarity between the confusion patterns obtained 215 with these models on each of the five  $corpora^{12}$ . Importantly, the rescaling invariance 216 of the cosine similarity ensures that our analysis of confusion patterns is independent 217 from the average ABX error rates studied in Section 3.1. 218

 $_{219}$  3.3. Japanese listeners and American English /  $_{I}/_{l}/$ 

AE / I/and / I/are much harder to perceive for Japanese than for AE native speak-

ers (Goto, 1971; Miyawaki et al., 1975). Figure 3 shows that our models' predictions

are fully consistent with this effect: when comparing the Japanese model to both AE

 $_{223}$  models and to the input features, the  $/_{I}/_{l}$  discriminability drops spectacularly, much

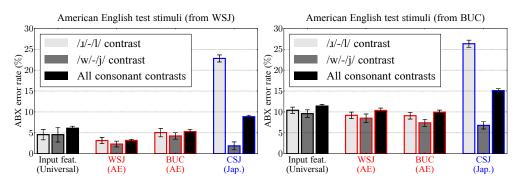


Fig. 3. (color online) Comparison of the ABX error-rates obtained with the input features, with the two AE models and with the Japanese model on the AE  $/_{1/-/1/}$  contrast. ABX Error-rates for the /w/-/j/ contrast and ABX Error-rates averaged over all consonant contrasts of AE are also shown as controls. Left: using stimuli from the WSJ corpus test set. Right: using stimuli from the BUC corpus test set.

more than the discriminability of two controls. This is observed both when using test stimuli from the WSJ and from the BUC corpora. The first control is the AE /w/-/j/ contrast. Like /I/ and /l/, /w/ and /j/ are liquid consonants, but unlike those, they have a clear counterpart in Japanese. The second control is the average ABX error rate from Section 3.1. This control allows to check that there is a specific deficit of the Japanese model on AE /I/-/l/ discrimination, that cannot be explained by an overall weakness of this model.

#### 231 4. Discussion

Fully specified mappings between foreign sounds and native phonetic categories were 232 obtained for several language pairs through GMM-HMM ASR systems. Coupled with a 233 simple model of a discrimination task, they successfully accounted for several empir-234 ically attested effects in cross-linguistic phonetic category perception by monolingual 235 listeners. This includes two types of global effects: first, that the phonetic categories 236 of a language are overall harder to discriminate for non-native speakers than for na-237 tive speakers and second, that the pattern of confusions between phonetic categories 238 for non-native speakers is specific to their native language (e.g. native speakers of 239 Japanese do not make the same confusions between phonetic categories of American 240 English than native speakers of French). We also showed that the proposed model can 241 account for a well-known *local* effect: American English /I and /I are very hard to 242 discriminate for native speakers of Japanese. 243

These results provide a proof-of-concept for the proposed approach to evalu-244 ating ASR systems as quantitative models of phonetic category perception. They also 245 show promise regarding the possibility of modeling human phonetic category percep-246 tion with ASR systems. Yet we do not claim, at this point, to have provided definitive 247 evidence that the particular GMM-HMM ASR systems considered provide the best, or 248 even a particularly 'good', such model. A host of local effects have been documented 249 in the empirical literature on phonetic category perception beyond the one investi-250 gated here (Strange, 1995; Cutler, 2012) and the empirical adequacy of the proposed 251 models with respect to more of these effects will need to be determined before any 252 conclusion can be reached. Effects that are hard to predict from conventional phono-253 logical analyses, such as how the phonetic or prosodic context can modulate the dif-254 ficulty of perceiving certain foreign contrasts (Levy and Strange, 2002; Kohler, 1981; 255 Strange et al., 2004), should be of particular interest. Finally, let us underline that 256 we only investigated predictions obtained with one particular ASR architecture. There 257

Page 9

are multiple ways of instantiating ASR systems, which might yield different predic-258 tions. For example, modeling variability in the signal due to the phonetic context 259 explicitly with context-dependent phone models, as in this article, or implicitly with 260 context-independent phone models, might affect predictions regarding the aforemen-261 tioned context-dependent effects. Another example of a potentially significant decision 262 is whether to use HMM-GMM or neural-network systems. HMM models have known 263 structural limitations for modeling segment duration (Pylkkönen and Kurimo, 2004), 264 from which neural-network models do not suffer. Thus, neural-network ASR systems 265 may provide better models of native perception in languages like Japanese, where du-266 ration is contrastive. The multiplicity of documented empirical effects and available 267 computational models calls for an extensive investigation, which could in turn trigger 268 a more systematic experimental investigation of non-native perception and result in 269 applications in foreign language education. 270

#### 271 Acknowledgments

The authors would like to thank Naomi Feldman, Alex Cristia and anonymous review-272 ers for helpful comments on earlier versions of this manuscript. The research leading to 273 these results received funding from the European Research Council under the FP/2007-274 2013 program / ERC Grant Agreement n. ERC-2011-AdG-295810 BOOTPHON, from 275 the Agence Nationale pour la Recherche (ANR-2010-BLAN-1901-1 BOOTLANG, ANR-276 10-0001-02 PSL\*, ANR-10-LABX-0087 IEC), from the Fondation de France and from 277 the National Science Foundation (BCS-1734245). This paper was written in part while 278 Emmanuel Dupoux was a visiting researcher at Facebook AI Research, Paris and while 279 Thomas Schatz was a visiting researcher in the Computational Psycholinguistics Labo-280 ratory at the Massachusetts Institute of Technology. 281

#### 282 Notes

283

<sup>1</sup>Best 1995 being a possible exception.

<sup>284</sup> <sup>2</sup>MFCC (Mermelstein, 1976) are speech features commonly used as a front-end to ASR systems. They <sup>285</sup> can be thought of as moderate-dimensional descriptor (d = 13) of the whole shape of regularly-spaced <sup>286</sup> spectral-slices in a mel-scale log-spectrogram. They are usually taken every 10ms and augmented with their <sup>287</sup> first and second time derivatives to incorporate dynamic information, leading to 100 vector descriptors of <sup>288</sup> dimension d = 39 per second of signal.

<sup>3</sup>Previous studies used as training stimuli a limited sample of 264 AE vowels occurring either in
 [hVba] context or within a unique carrier sentence (Strange et al., 2004) and 3331 Chinese consonants
 occurring in isolated VCV context (Gong et al., 2010).

<sup>4</sup>See https://goo.gl/RsKMA3.

<sup>293</sup> <sup>5</sup>Error-rate obtained in a word recognition task using the trained acoustic model with a language <sup>294</sup> model (in our case a word-level bigram estimated from the training set).

- <sup>6</sup>See http://kaldi-asr.org/.
- <sup>296</sup> <sup>7</sup>See footnote 1.

<sup>297</sup> <sup>8</sup>Pitch features were added because two of the languages considered (Mandarin and Vietnamese) are <sup>298</sup> tonal languages.

<sup>9</sup>More specifically, we use Viterbi-smoothed phone-level posteriorgrams obtained with a phone-level
 <sup>300</sup> bigram language model estimated on the training set of each corpus.

<sup>10</sup>Note that Renshaw et al. (2015) observed a different pattern when testing a neural-network-based ASR system trained on AE on the Xitsonga language: the 'AE-native' model improved Xitsonga phone separability relative to the input features control. There are, at least, two possible interpretations for this discrepancy: it could be due to general differences between GMM-HMM and neural-network architectures or it could be due to differences in the representation format chosen (they used 'bottleneck features' extracted from a middle layer of the neural network, which are not constrained to represent phonetic categories, while our posterior features are)

<sup>11</sup>Two-dimensional embeddings are obtained with scikit-learn's non-metric multi-dimensional-scaling.
 <sup>12</sup>Observed range of cosine similarities: [0.90-0.96] for consonants and [0.85-0.94] for vowels.

#### **310** References and links

311	H. B. Barlow. Possible principles underlying the transformations of sensory messages. MIT press, 1961.
312	C. T. Best. A direct realist view of cross-language speech perception. Speech Perception and Linguistic
313	Experience: Issues in Cross-Language Research, pages 171–204, 1995.

A. Cutler. Native listening: Language experience and the recognition of spoken words. Mit Press, 2012. 314

J. E. Flege. Second language speech learning: Theory, findings, and problems. Speech perception and 315 316 linguistic experience: Issues in cross-language research, pages 233-277, 1995.

- 317 J. Gong, M. Cooke, and M. Garcia Lecumberri. Towards a quantitative model of mandarin chinese perception of english consonants. Proc. NewSounds 2010, 2010.
- 318
- H. Goto. Auditory perception by normal japanese adults of the sounds l and r. Neuropsychologia, 9 319 (3):317-323, 1971. 320
- 321 T. L. Gottfried. Effects of consonant context on the perception of french vowels. Journal of Phonetics, 12(2):91-114, 1984. 322
- K. Kohler. Contrastive phonology and the acquisition of phonetic skills. *Phonetica*, 38(4):213–226, 323 1981 324
- P. K. Kuhl and P. Iverson. Linguistic experience and the perceptual magnet effect. Speech perception 325 and linguistic experience: Issues in cross-language research, pages 121-154, 1995. 326
- E. S. Levv and W. Strange. Effects of consonantal context on perception of french rounded vowels by 327 american english adults with and without french language experience. The Journal of the Acoustical 328 Society of America, 111(5):2361-2362, 2002. 329
- K. Maekawa. Corpus of spontaneous japanese: Its design and evaluation. In Proc. ISCA & IEEE 330 Workshop on Spontaneous Speech Processing and Recognition, 2003. 331
- D. Marr. Vision: A computational approach. Freeman.[aAC], 1982. 332
- P. Mermelstein. Distance measures for speech recognition, psychological and instrumental. Pattern 333 recognition and artificial intelligence, 116:91-103, 1976. 334
- K. Miyawaki, J. J. Jenkins, W. Strange, A. M. Liberman, R. Verbrugge, and O. Fujimura. An effect of 335 linguistic experience: The discrimination of [r] and [l] by native speakers of japanese and english. 336 Perception & Psychophysics, 18(5):331-340, 1975. 337
- D. B. Paul and J. M. Baker. The design for the wall street journal-based csr corpus. In Proc. Workshop 338 on Speech and Natural Language, pages 357-362, 1992. 339
- M. A. Pitt, K. Johnson, E. Hume, S. Kiesling, and W. Raymond. The buckeye corpus of conversational 340 speech: Labeling conventions and a test of transcriber reliability. Speech Communication, 45(1):89-341 95.2005. 342
- D. Povey, A. Ghoshal, G. Boulianne, L. Burget, O. Glembek, N. Goel, M. Hannemann, P. Motlček, 343 Y. Qian, P. Schwarz, et al. The kaldi speech recognition toolkit. In Proc. Workshop on Automatic 344 Speech Recognition and Understanding, 2011. 345
- J. Pylkkönen and M. Kurimo. Duration modeling techniques for continuous speech recognition. In 346 Proc. INTERSPEECH, 2004. 347
- D. Renshaw, H. Kamper, A. Jansen, and S. Goldwater. A comparison of neural network methods for 348 unsupervised representation learning on the zero resource speech challenge. In Proc. INTERSPEECH, 349 2015. 350
- T. Schatz. ABX-Discriminability Measures and Applications. Doctoral dissertation, Université Paris 6 351 352 (UPMC), 2016.
- T. Schatz, V. Peddinti, F. Bach, A. Jansen, H. Hermansky, and E. Dupoux. Evaluating speech features 353 with the minimal-pair ABX task: Analysis of the classical MFC/PLP pipeline. In Proc. INTERSPEECH, 354 2013. 355
- T. Schultz. Globalphone: a multilingual speech and text database developed at karlsruhe university. 356 357 In Proc. INTERSPEECH, 2002.
- W. Strange. Speech perception and linguistic experience: Issues in cross-language research. York Press, 358 1995. 359
- W. Strange, O.-S. Bohn, S. A. Trent, and K. Nishi. Acoustic and perceptual similarity of north german 360 and american english vowels. The Journal of the Acoustical Society of America, 115(4):1791-1807, 361 2004. 362
- N. T. Vu and T. Schultz. Vietnamese large vocabulary continuous speech recognition. In Proc. ASRU, 363 2009. 364
- J. F. Werker and S. Curtin. Primir: A developmental framework of infant speech processing. Language 365 learning and development, 1(2):197-234, 2005. 366