

# Characterization of Barley Straw, Hemp Shiv and Corn Cob as Resources for Bioaggregate Based Building Materials

Aurélie Laborel-Préneron, Camille Magniont, Jean-Emmanuel Aubert

## ► To cite this version:

Aurélie Laborel-Préneron, Camille Magniont, Jean-Emmanuel Aubert. Characterization of Barley Straw, Hemp Shiv and Corn Cob as Resources for Bioaggregate Based Building Materials. Waste and Biomass Valorization, 2018, 9 (7), pp.1095 - 1112. 10.1007/s12649-017-9895-z . hal-01876843

## HAL Id: hal-01876843 https://hal.science/hal-01876843

Submitted on 18 Sep 2018

**HAL** is a multi-disciplinary open access archive for the deposit and dissemination of scientific research documents, whether they are published or not. The documents may come from teaching and research institutions in France or abroad, or from public or private research centers. L'archive ouverte pluridisciplinaire **HAL**, est destinée au dépôt et à la diffusion de documents scientifiques de niveau recherche, publiés ou non, émanant des établissements d'enseignement et de recherche français ou étrangers, des laboratoires publics ou privés. 1 Characterization of barley straw, hemp shiv and corn cob as resources for 2 bioaggregate based building materials

- 3
- 4 Aurélie Laborel-Préneron<sup>a</sup>, Camille Magniont<sup>a</sup>, Jean-Emmanuel Aubert<sup>a</sup>
- <sup>a</sup> LMDC, Université de Toulouse, INSA/UPS Génie Civil, 135 Avenue de Rangueil, 31077

6 Toulouse cedex 04 France.

- 7
- 8 \*Corresponding author: Aurélie Laborel-Préneron
- 9 Tel. +33 (0)5 61 55 99 26 Fax: 0033 (0)5 61 55 99 49;
- 10 e-mail: alaborel@insa-toulouse.fr
- 11

## 12 ABSTRACT

Expanding the use of low-environmental impact materials in the field of building materials is a 13 14 major aim in a context of sustainable development. These alternative materials should be 15 non-polluting, eventually recycled, and locally available. Bioresources are already used in 16 some building materials but few studies have investigated their relevance in such applications. The aim of this paper is to evaluate the suitability of three kinds of vegetal 17 18 aggregates: barley straw, hemp shiv and corn cob. The availability of these bioresources, 19 extracted from a French database, is discussed, as are their physical properties and 20 chemical compositions. Their microstructure is described with SEM images and their particle 21 size distributions are provided through image analysis. Sorption-desorption isotherms are 22 measured by a Dynamic Vapour Sorption system. Bulk density, thermal conductivity and 23 water absorption are also quantified. The results highlight a tubular structure for the three 24 different aggregates, with low bulk density and thermal conductivity (0.044, 0.051 and 0.096 25 W.m<sup>-1</sup>.K<sup>-1</sup> respectively for straw, hemp shiv and corn cob) and high water absorption, 26 especially for barley straw and hemp shiv (414 and 380% vs. 123% for corn cob). Their 27 hygric regulation capacity is also sufficiently good, with a water sorption of between 20 and 28 26% at 95% of relative humidity. These plant aggregates could therefore be used as 29 additions in an earth matrix, or a hydraulic, pozzolanic, air lime or gypsum binder, or just as 30 loose-fill insulation material. However, future research should focus on their resistance to fire 31 and bacterial growth to validate this approach.

32

Keywords: Barley straw, hemp shiv, corn cob, bio-based building material, availability,properties

#### 36 1. INTRODUCTION

The impacts of buildings on environment, and especially on energy consumption and  $CO_2$ emissions have now become priority issues. Energy use in buildings generates about 40% of the EU's total final energy consumption and 36% of its  $CO_2$  emissions [1]. Innovation or changes are thus necessary to decrease buildings' environmental impact and improve their energy efficiency. Currently, in France, a huge proportion of non-renewable materials is used in the construction industry and large amounts of waste are produced (around 50 million tons per year, while municipal solid waste is around 30 million tons per year [2]).

- 44 On the way to a sustainable future, eco-friendly building materials could be part of the 45 solution. These materials would allow consumption and pollution to be reduced during the 46 production process and also during their whole service life and their end-of-life. In that 47 context, bio-based building materials present the advantage of using plant resources that 48 have absorbed  $CO_2$  through photosynthesis and can thus reduce the material's 49 environmental impact by sequestering  $CO_2$  for at least the life-time of the construction [3]. 50 Bio-sourced materials and the building sector have been identified by the French Ministry of 51 Ecology, Sustainable Development and Energy (Commissioner-General for Sustainable 52 Development) as one of the 18 "green" sectors with a high potential for economic 53 development in the future. In order to produce these low carbon materials, renewable 54 resources, such as by-products from agriculture or forests, are needed. An example that is 55 being increasingly studied is a bio-based earth material. Unfired earth bricks are fibred with 56 distinct renewable resources such as kenaf fibre [4], straw [5], wood chips [6] or wool fibre [7]. Plant concretes, which combine bioaggregates with a pozzolanic, lime-based or cement 57 58 matrix, are also a good alternative. Numerous studies on hemp concrete currently exist [8-59 11] and there are also some concerning sunflower [12] or lavender [13] concrete. Although 60 bio-resources are renewable, they also need to be cultivated at locations close to where they 61 are implemented so as to avoid unnecessary transportation and its related environmental 62 impacts. For that reason, the present paper focuses on estimating the potential availability of 63 such resources in the case of France, where by-products and the availability of agricultural land are increasingly being studied, especially with a view to the use of bio-fuels [14-16]. 64 65 However, these studies provide information about quantities of available, still-unused by-66 products which could be employed as building materials. A similar study has already been 67 carried out by Palumbo et al. [17] for insulating materials. Their study focused on the main resources available in Europe and especially in Spain, i.e. cereals and sunflower. Biomass is 68 69 more and more in demand. In the past, it was already used but population growth 70 engendered an increase in food needs. Studies are now being conducted to avoid biomass 71 usage conflicts between priority sectors and others. The former concern human 72 consumption, including animal feed and litter, whereas the latter are related to industry
  - 2

(biomaterials, bio-based chemistry) and energy, which are considered as lower priority by
 France Agrimer [18]. This study will focus only on plant-sourced biomass.

75 Plant particle characteristics, which are very specific to the raw material, are studied and 76 compared in the present paper. These characteristics have to be taken into account in the 77 development and the characterization of further composite materials. Three plant aggregates were studied in this work because they were readily available and presented important 78 79 morphological differences: barley straw, hemp shiv and corn cob. Straw is currently one of 80 the most commonly studied plant aggregates, and is the subject of one third of the 50 81 references reviewed by Laborel-Préneron et al. [19]. This resource, very common in the plant 82 world, is also present in our cultural heritage [20], [21]. It can come from wheat [22-24], 83 barley [22], [25], oats [26] or other cereals. Hemp shiv constitutes a resource that has 84 received considerable attention in France, which is the greatest producer of hemp in Europe with more than 50% of the total European production [27]. This plant aggregate is especially 85 86 studied for use in hemp concrete [28], [29] but also as a bio-composite material with earth 87 [30], [31]. Corn cob is an original resource that has been studied only once with an earth matrix, but not crushed [32]. It was studied by Verdier et al. in a pozzolanic matrix [33], and 88 89 corn pith, which is softer, was studied by Palumbo as an insulating material in an alginate 90 matrix [34].

91 The use of bio-based aggregates in building materials is becoming increasingly widespread. 92 It is worth noting that various plant aggregates are available in the world and could be used 93 for building construction. However at the present time, no international standardized method 94 exists for characterizing such materials, as it already exists for mineral aggregates. The new 95 standard could define testing protocols for the characterization of bio-aggregates and also 96 the restrictions applying to each application in building materials. This lack of recognized 97 procedures led the RILEM BBM Technical Committee to work on recommendations 98 concerning protocols for bio-aggregate characterization, mainly on hemp shiv [35].

99 Applying these recommendations to other plant aggregates is a way to check the validity of 100 the method. The objective of this study is thus to characterize and observe the differences of 101 three available agro-resources by following the RILEM recommendations in terms of bulk 102 density, thermal conductivity, water absorption and particle size analysis. Complementary 103 characteristics proposed by other authors are also studied: availability in France, microscopic 104 description, chemical composition and sorption-desorption capacity. This whole methodology 105 could allow the differences between the characteristics of these three plant particles to be 106 highlighted and their potential for future applications in building materials to be assessed.

107

### 108 2. MATERIALS AND METHODS

109 2.1. Materials

## 110 *2.1.1.* Barley straw

111 Straw is an agricultural by-product and is the part of cereal stems rejected during the harvest. 112 Barley is harvested once or twice a year. It is the third most cultivated cereal in France with 113 10 million tons per year [18]. The straw studied here (Fig.1), already chopped, was supplied 114 by the CalyClay company (Drôme, France), which is specialized in services for straw and 115 earth construction.


116 *2.1.2.* Hemp shiv

France was the first producer of hemp in 2013 [36]. Hemp shiv is the by-product of the hemp
defibration process and corresponds to the lignin-rich part of the stem (Fig.1). It was provided
by the Agrofibre company in Cazères (Haute-Garonne, France).

120 2.1.3. Corn cob

Maize is the second most cultivated cereal in France, with around 15 million tons per year [18]. Corn cob is the central part of the ear of maize, cleared of grain and crushed. The "woody" part (in red in Fig.1), which is also the hardest part, was studied here. This corn cob, already calibrated, was provided by the Eurocob company in Maubourguet (Hautes-Pyrénées, France).

126



127 **Fig.1** Raw materials (a) Barley straw, (b) Hemp shiv, (c) Corn cob and (d) Part of corn 128 studied (in red)

129 2.2. Availability of agricultural and forestry by-products

The availability of resources was estimated for the case of metropolitan France and specifically for biomass from agriculture, the agri-food sector, industrial crops and forestry residues. Most data providing both the yearly total and the available production of crop byproducts come from a national authority, France Agrimer [18], which monitors products and biomass from agriculture and the sea. The data presented in this study are from 2015 and some values were completed by data from 2013-2014 in Agreste [37], provided by the French *Ministère de l'Agriculture, de l'Agroalimentaire et de la Forêt.* In these two references, data were collected from various economic bodies such as Ademe (*Agence de l'Environnement et de la Maîtrise de l'Energie*), IGN (*Institut National de l'Information Géographique et Forestière*) and the FAO (*Food and Agriculture Organization of the United Nations*). Nevertheless, the collected information should be interpreted cautiously, as a resource may not have been fully counted.

142 Some data, specifically for industrial crops, were expressed only as quantity produced, and 143 were therefore converted into quantity available by applying the unused biomass factor found 144 in Jölli and Giljum [38]. Furthermore, data corresponding to forestry biomass were given by 145 volume per year ( $Mm^3/y$ ). In order to be compared with the other resources, volume was converted into mass assuming a density of 0.88 t/m<sup>3</sup>, which is an average for various wood 146 147 species from an FCBA memento [39]. No recent data were available concerning fruit 148 production, except for those for wine and cider production. Agri-food industry by-products will 149 be thus slightly undervalued.

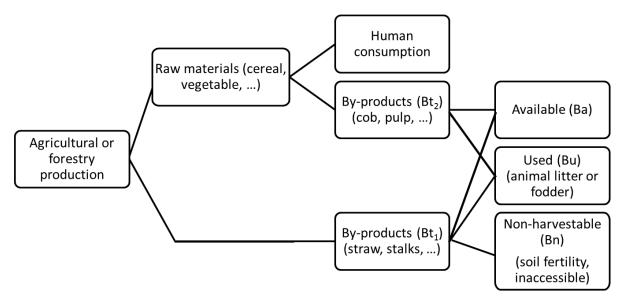
150

151 Twenty-four distinct resources were documented in these two references (France Agrimer 152 and Agreste), such as soft wheat, sunflower and beetroot. It was decided to group them into 153 5 families: cereals, oilseed crops, industrial crops, agri-food industry residues and wood 154 residues.

155 The method for determining the available by-products (Ba) was based on the following 156 equation 1, greatly inspired by the work of Palumbo et al. [17]

$$Ba = Bt - Bn - Bu \tag{1}$$

where Bt is the total by-products (Mt/y), Bn is the non-harvestable by-products (Mt/y) (necessary to maintain soil fertility or inaccessible) and Bu corresponds to by-products allocated for other uses (Mt/y) such as litter, animal feed or energy (only in the case of wood). All quantities of by-products were expressed by mass (dry basis) over one year and they were determined from areas and farm yield. This equation is recapitulated by Fig.2.





## 163 Fig.2 Recapitulative scheme of utilization of by-products

For example, for oleaginous plants, it was considered that the minimum return to the soil tomaintain agronomic potential was 50% of the straw produced [18].

166

## 167 2.3. Physical properties of plant aggregates

Most of the physical plant aggregate characterization tests were based on a current work of the RILEM TC 236-BBM because there is no standardized method for this kind of material. To evaluate the validity of the results and analyse the dispersion of the results, these protocols recommend calculating a coefficient of variation. This coefficient corresponds to the ratio between the standard deviation and the mean value. The mean value is considered to be representative if the coefficient is lower than 5%. The methods are explained in the following sections.

- 175
- 176

## 2.3.1. Microscopic description (SEM images)


Porous structure and morphology were analysed visually with a JEOL - JSM-6380 LV Scanning Electron Microscope (SEM). The particles were glued onto a metallic support and then covered with a thin layer of evaporated gold before observation. These microstructural investigations were carried out with a 15 kV accelerating voltage in high vacuum mode.

181

## 182 2.3.2. Particle size analysis

A particle size analysis was performed by image analysis using ImageJ software. This increasingly used method [40-42] is particularly interesting in the case of non-spherical particles. Size distribution and morphology (width and length) were determined using this method whereas traditional mechanical sieving analysis would have given only the width. However, this method is only achievable for small quantities of particles. 188 First, the particles were sieved at 500 µm to remove dust. The plant aggregates were then 189 homogenized before being distributed into small boxes. The particles were scanned on a 190 black background in order to obtain better contrast for the ImageJ analysis (Fig.3). All the 191 particles were then grouped into a single table to plot representative curves. In total, more 192 than 7000 particles were analysed for each type of plant aggregate which corresponds to a 193 mass of 6.7 g of straw, 13.6 g of hemp shiv or 71.0 g of corn cob. This is more than the mass 194 recommended by the RILEM TC 236-BBM, of between 3 and 6 g, or the minimum number of 195 1000 particles suggested by [43]. Sampling quality is a key point for the representativeness 196 of the results.

197



198 Fig.3 Particle image processing of straw: (a) Scan in shades of grey, (b) Image processing

This analysis gave the geometrical parameters of the particles: the major and minor axis lengths (Major and Minor respectively), and the Equivalent Area Diameter (EAD), based on a particle of circular cross section and calculated with equation 2:

$$EAD = \sqrt{\frac{4*A}{\pi}}$$
(2)

with A the cross sectional area of the particle (m<sup>2</sup>). It also gave the aspect ratio (AR) which is the length to width ratio, or Major to Minor ratio. If the value is close to 1, the particle is almost circular or square; the more AR differs from 1, the more elongated is the particle.

205

206 *2.3.3.* Bulk density

207 Three specimens of each plant aggregate were dried at 60°C until the weight became 208 constant (weight variation of less than 0.1% between two weighings 24 h apart). Each 209 specimen was put in a cylindrical mould 12 cm in diameter and 24 cm high. The mould 210 dimensions were chosen in accordance with the RILEM work. The RILEM TC observed that 211 the mould size used to measure bulk density had very little effect on the density as long as 212 the height was at least twice the diameter and the diameter was at least 10 cm (big enough 213 compared to the particle size). The quantity of material was selected by a quartering 214 procedure and adjusted to be half the volume of the mould. The mould was then upended 10 215 times before the final level was marked with a cardboard disk. The volume occupied by the

216 particles was measured from the weight of the corresponding volume of water and the bulk 217 density ( $\rho_b$ , kg.m<sup>-3</sup>) was calculated using equation 3:

$$\rho_b = \frac{m_d}{m_w} \times \rho_w \tag{3}$$

where  $m_d$  is the mass of dry particles (kg),  $m_w$  is the mass of water (kg) and  $\rho_w$  is the density of water (1000 kg.m<sup>-3</sup>).

The bulk density of a given type of plant aggregate was taken as the average value measured on three samples.

222 223

#### 2.3.4. Thermal conductivity

Three specimens of each plant aggregate were dried at 60°C until the weight became 224 225 constant (weight variation less than 0.1% between two weighings 24 h apart). The particles were put in a PVC box of dimensions 15x15x5 cm<sup>3</sup>, thermal conductivity 0.11934 W.m<sup>-1</sup>.K<sup>-1</sup> 226 227 and thickness 1.6 mm. According to the recommendations of the RILEM TC 236-BBM, the 228 dry density of the sample for thermal conductivity measurement was checked and adjusted 229 (by shaking) to the same value measured during the bulk density test. For this last test, the 230 procedure recommends upending the cylindrical mold ten times. The measurements were 231 made with a hot plate apparatus ( $\lambda$ -meter EP 500) and were performed at 25°C. The 232 specimen was located between the two plates of the apparatus, one hot and the other one cold, with a temperature difference of ∆T=10 K. A steady state was assumed to have been 233 234 reached when the change in conductivity was less than 1% in 60 minutes. The apparent 235 thermal conductivity of the plant aggregates within the PVC box ( $\lambda_{app}$  in W.m<sup>-1</sup>.K<sup>-1</sup>) was 236 calculated at the steady state with the following equation:

$$\lambda_{app} = \frac{Q.e_t}{\Delta T.S} \tag{4}$$

where Q is the heat input (W), e<sub>t</sub> the total thickness (m) and S the cross section of the specimen (m<sup>2</sup>). Knowing the dimensions and thermal conductivity of the PVC box, the thermal conductivities of the plant aggregates were then deduced. A transfer by conductivity through the plant aggregates and the box was assumed.

The specimens were weighed at the end of the test to measure the water uptake during the measurement.

243

244 2.3.5. Water absorption

Water absorption during 1 minute, 15 minutes, 4 hours and 48 hours was measured on 3
specimens of each of the 3 plant aggregates. Each sample was dried at 60°C until the weight
became constant (weight variation less than 0.1% between two weighings 24h apart).
Specimens were put into permeable nets for which the water absorption was negligible. Their

mass, of 25 g for straw, 20 g for hemp shiv and 50 g for corn cob, depended on the available volume of the nets. It is assumed that representativeness was ensured by careful mixing and quartering the particles. After water immersion, the samples were drained for 1 minute in their nets with a salad spinner and then weighed to determine their water absorption (%) according to the following equation:

$$w(t) = \frac{m(t) - m_0}{m_0} \times 100$$
 (5)

where m(t) is the wet mass after spinning (kg) and  $m_0$  is the dry mass (kg).

255

#### 256 2.4. Chemical characterization

257 Before the tests, samples were crushed to a grain size of less than 1 mm and dried at 105°C 258 for at least 12 h. The main chemical compounds were measured by the Eurofins company 259 using the Van Soest method, according to standard NF V18-122 [44]. This test provides 3 260 results: NDF (Neutral Detergent Fibre), corresponding to the total fibre; ADF (Acid Detergent 261 Fibre), which contains mainly cellulose and lignin; and ADL (Acid Detergent Lignin), 262 corresponding to the lignin. Measurement uncertainties were 10% for NDF and ADF and 263 15% for ADL. Cellulose and hemicellulose were thus calculated by the subtractions ADF-264 ADL and NDF-ADF, respectively.

The following two tests were carried out in triplicate in the laboratory. To determine the proportion of water-soluble components, around 1 g of dried material ( $m_i$ , kg) and 100 mL of distilled water were introduced into a flask and boiled for 1 h in a heating system with return flow. The mixture was then separated by filtration on a sintered-glass filter. The flask and the filter containing the sample were dried at 105°C and weighed to obtain the mass of aggregates after boiling ( $m_f$ , kg) by deducting the tare weights t<sub>1</sub> (flask) and t<sub>2</sub> (filter). The water-soluble content (WS) was determined according to equation 6:

$$WS(\%) = \frac{m_i - m_f}{m_i} \times 100$$
 (6)

To determine the mineral matter content, around 1 g of dried material (m<sub>i</sub>) was heated at 550°C for 7 h in a crucible of tare weight t. After cooling in a desiccator, the ash was weighed in the crucible (m<sub>f</sub>). Mineral matter content (MM) was calculated with equation 7:

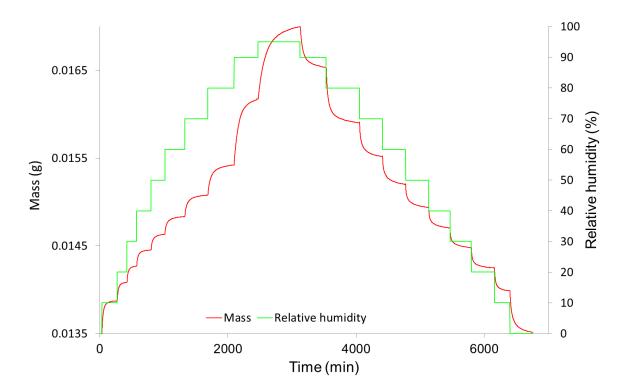
$$MM(\%) = \frac{m_f - t}{m_i} \times 100$$
 (7)

275

The coefficients of variation were between 10 and 18% and between 2 and 8% for extractive and ash contents respectively.

- 278
- 279 2.5. Sorption-desorption isotherms

280 The sorption-desorption property is necessary to model the buffering effect of a material and 281 has great influence on its resistance to the proliferation of micro-organisms [34]. The 282 sorption-desorption isotherms of the 3 plant aggregates were evaluated by the Dynamic 283 Vapour Sorption (DVS) method. Temperature and relative humidity were regulated by the 284 device (Surface Measurement Systems, London, UK). The uncertainties of the device are ± 285 0.01 mg for the microbalance,  $\pm$  0.2°C for the PT100 thermometer and  $\pm$  0.5% for the dew 286 point sensor. The specimen, suspended by a micro-balance, was weighed every 60 seconds. 287 Two specimens of each plant aggregate were tested and were assumed to be representative 288 of these very hygroscopic materials [45-47]. The mass of the samples tested was very low, 289 between 13 and 65 mg, due to the volume available in the sample holder. The samples were 290 composed of 10 to 20 plant particles. However, Bui et al. [47] have shown that a sample of 291 20 mg of cut straw shows quite a good representativeness on DVS measurements. Before 292 testing, the specimen was dried for 2 h at 50°C (using dry  $N_2$  gas) in the DVS device. The 293 test was carried out at 23°C, which is the temperature specified in the standard for the 294 saturated salt solution method, NF EN ISO 12571 [48]. Relative humidity was regulated in 295 successive stages from 0 to 95% by steps of 10%, except for the last stage, which was equal 296 to 5%. For each step, the specimen was considered to have reached moisture balance if 297  $dm/dt < 5.10^{-5}$  %.min<sup>-1</sup> over a ten-minute period [49] or in a maximum time interval of 360 298 minutes (twice this time for the last three steps). Fig.4 shows an example of straw sorption-299 desorption behaviour with this programme. It can be seen that, at high relative humidity, the 300 change of step was triggered by the time criterion, which resulted in a slight underestimation 301 of the moisture content for the last three steps.



302

Fig.4 Typical variation of mass and relative humidity for the DVS (here sorption-desorption ofbarley straw)

## 305 3. RESULTS AND DISCUSSION

306 3.1. Availability of by-products

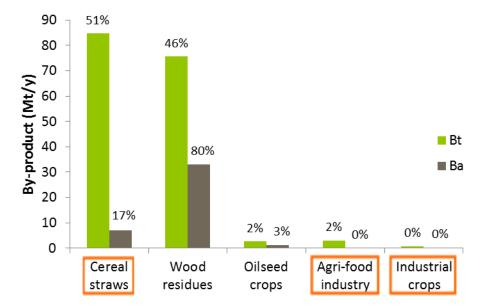
Fig.5 represents the quantities of by-product produced (Bt) and available (Ba) for the 5 families mentioned in the Material and Methods section. Production is greatest for the cereal straw family with 85 Mt/y, while the most available by-product is wood residue with 33 Mt/y.

310 Nevertheless, the availability of cereal straw is 7 Mt/y.

311 The families of the three plant particles of the present study are framed in orange: barley

312 straw, hemp shiv and corn cob, belonging respectively to cereal straws, industrial crops and

313 agri-food industry by-products.



#### 314

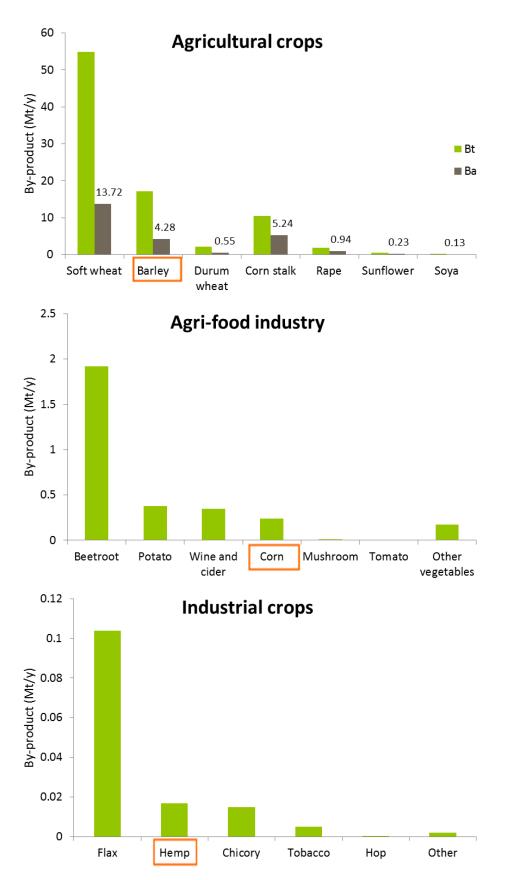
315 Fig.5 Production and availability of different by-product families

The quantities of by-products produced are represented in Fig.6 for the 3 families (agricultural crops, agri-food industry and industrial crops). Production is presented rather than availability, because available resources are not reported by France Agrimer [18] or others for the agri-food industry and industrial by-products. The majority of agri-food industry by-products are used for animal fodder.

321 Cereal straw and stalks and oleaginous crops are included in agricultural crops. Barley straw 322 makes up the second highest quantity produced in this category and the third most available 323 crop by-product, with 4.3 Mt/y, after soft wheat straw and maize stalk. Much more cereal 324 straw is produced than oleaginous straw (rape, sunflower and soya).

325 Corn cob is a by-product of the agri-food industry. It is included in corn by-product, along with 326 leaf and damaged grain. The quantity of corn by-product produced is around 0.24 Mt/y, 327 which makes it the fourth category produced in this family.

Hemp is the second most-produced industrial crop by-product after flax, with around 17 thousand tons. This value is much lower than those of the other plant aggregates selected, but it is a plant by-product that has already been the subject of a number of studies for building materials. France is the biggest European hemp producer [27], and some professional rules exist [50]. This has led to the development of construction or rehabilitation of buildings with hemp concrete in the past 10 years.



334 Fig.6 Quantities of by-products from agricultural crops, agri-food industry and industrial crops

335 In France, various types of by-products are available, in different proportions. Cereal straws 336 are the greatest resource available. It is thus interesting to study barley straw in order to 337 develop new bio-composites promoting this kind of resource. Maize and hemp do not provide 338 the greatest quantities of by-products of their respective families. However, they both have 339 huge potential: maize is the cereal most produced in the world [36] and France is the biggest 340 hemp producer in Europe [27]. Forthcoming studies should focus on bioresources with 341 widespread availability, such as wood residues, which represent 80% of the by-products 342 available; flax, which yields around five times as much by-product as hemp; or beetroot 343 residue, which constitutes the largest by-product by weight from agro-industry.

- 344
- 345 3.2. Physical properties

## 346 3.2.1. Microscopic description

The morphology and porous structure of the plant particles are illustrated by the SEM imagesof Fig.7.

349

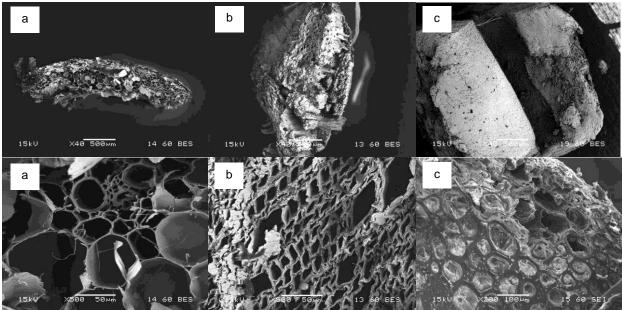


Fig.7 SEM images of: (a) straw, (b) hemp shiv and (c) corn cob at low (first line) and high (second line) magnification factors

These SEM images clearly show a tubular microstructure for the three materials. However, some differences can be observed. The pores of the straw, from 2 to 100  $\mu$ m, are multi-scale and the cell walls are very thin (maximum thickness of 2  $\mu$ m). Hemp shiv pores range from 5 to 40  $\mu$ m and the particles present regular cell walls 4  $\mu$ m thick on average. Concerning corn cob, the diameter of the pores is between 20 and 80  $\mu$ m with a thick cell wall of up to 45  $\mu$ m. The fact that the parenchyma is thicker for corn cob than for hemp shiv or straw indicates a lower macro-porosity and thus a higher density of the plant particle. According to Pinto et al.[51], this could lead to a strength capacity comparable to that of soft woods.

361 362

#### 3.2.2. Particle size analysis

363 The particle size distribution of plant aggregates seems to have an influence on the 364 mechanical performance of bio-based building materials. For example, Millogo et al. have 365 shown that the compressive strength of an earth-based composite with short pieces of straw 366 (3 cm) is higher than that of similar composite with longer pieces (6 cm) [4]. Conversely, in 367 the case of hemp concrete, it has been shown that the coarser the hemp shiv is, the higher is 368 the mechanical performance at 28 days [11], [52]. Danso et al. [53] have studied the effect of 369 fibre aspect ratio on mechanical strength in an earth matrix. Compressive and tensile 370 strengths improved for coconut, oil palm and bagasse fibres when the major axes increased.

In this study, the morphological characteristics of straw, hemp shiv and corn cob were compared. Dust content, determined by sieving at 500 µm, was about 7.2%, 2.1% and 0.3% respectively for the straw, hemp shiv and corn cob. The grading curves are presented in Fig.8. Averages and standard deviations of the major and minor axes, EAD or aspect ratio were calculated from equations 8 and 9 [40] and are presented in Table 1.

$$E_{am}(x) = \frac{\sum A_i(x_i)}{\sum A_i}$$
(8)

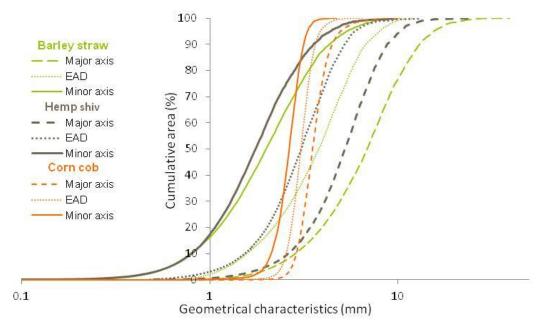
$$Sd_{am}(x) = \sqrt{\frac{\sum A_i (x_i - E_{am}(x))^2}{\sum A_i}}$$
 (9)

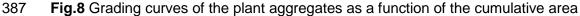
where  $E_{am}(x)$  is the arithmetic mean of the dimension x (Major, Minor, EAD or AR), A<sub>i</sub> is the projected area of each particle detected (mm<sup>2</sup>), x<sub>i</sub> is the dimension of each particle detected and Sd<sub>am</sub>(x) is the associated standard deviation.

Dimension	Barley straw	Hemp shiv	Corn cob
Major (mm)	7.6 ± 4.4	5.6 ± 2.6	3.6 ± 0.8
Minor (mm)	2.3 ± 1.5	2.0 ± 1.2	$2.6 \pm 0.4$
EAD (mm)	4.0 ± 2.1	3.3 ± 1.6	3.1 ± 0.5
AR	4.1 ± 3.7	3.3 ± 2.0	$1.4 \pm 0.4$

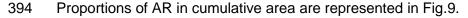
**Table 1.** Arithmetic means and dispersions of plant aggregate dimensions

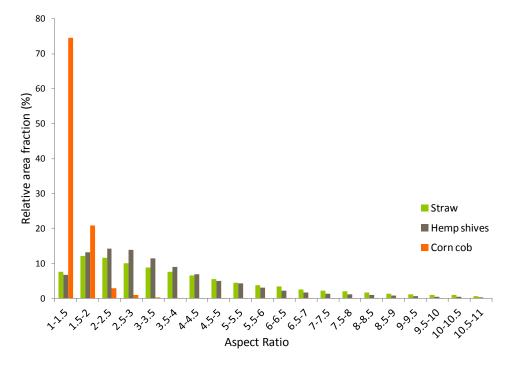
The standard deviations associated with the mean dimensions of barley straw and hemp shiv are higher than for the corn cob. This is due to the marked heterogeneity of these particles, which are obtained by mechanical grinding without any specific calibration process. In contrast, the standard deviation associated with the mean values of the corn cob morphological parameters is quite low since this aggregate is made up of a single granular fraction obtained after an industrial process of calibration.





388 It can be observed in Fig.8 that the corn cob spindle (between the major and minor axes) is 389 the smallest and the steepest. This means that the major and minor axes are of similar 390 length and the size of the particles is fairly regular. This result is understandable because 391 corn cob is a calibrated material (by the Eurocob company). Grading curves are quite similar 392 between straw and hemp shiv. The size of straw particles is just slightly larger than the size 393 of hemp shiv particles.

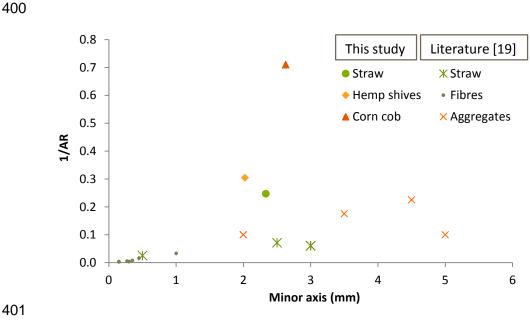






396 Fig.9 Relative area distribution as a function of aspect ratio

397 It can be noted that the AR of corn cob is very close to 1, meaning that corn cob particles 398 present a nearly circular cross section. Straw and hemp shiv are more elongated (especially 399 straw) with more variation among particles.





402 Fig.10 Reciprocal of the aspect ratio as a function of average minor axis

403 In Fig.10, the reciprocal of the AR is represented as a function of the average minor axis, in 404 order to be compared with some values found in the literature. The minor axis of this study 405 was considered to be equivalent to the diameter of the literature. These values from the 406 literature, quoted in a review by Laborel-Préneron et al. [19], were classified by type of 407 particle: fibres, aggregates and straw. Their AR was lower than that of the aggregates 408 studied here, although their minor axes were of the same order of magnitude as in the 409 particles of this study. For the straw, this can be explained by the shortness of our particles 410 even though the diameter was similar to those in the literature. Hemp shiv was more crushed 411 and finer than in the literature and corn cob was almost spherical, which is not very common 412 for plant aggregates.

413 Optimizing the particle size distribution could be an interesting lever to improve the 414 compactness of the particle arrangement of bio-based building materials, as is common for 415 basic concretes. The selection of specific particle fractions or the combination of particles 416 with different morphologies could lead to an enhancement of their mechanical performances.

417

418

#### 3.2.3. Bulk density and thermal conductivity

419 Using insulating materials in buildings is a way to save energy. Adding some vegetal 420 particles into existing building materials such as earth or concrete is a means of reducing 421 their density and thus improving their thermal insulation [6], [54]. Such particles can also be

422 applied in buildings as loose-fill insulation. Bulk density (Table 2) and thermal conductivity

423 (Table 3) are presented together, because thermal conductivity is highly dependent on the

424 density [19].

Plant aggregate	Barley straw	Hemp shiv	Corn cob
This study	57 ± 1	153 ± 2	497 ± 14
Literature	47 [55]	110.9 [9]	450 [58]
	116 [56]	148.3 [57]	495 [57]
		130 [29]	

425 **Table 2.** Bulk densities (kg.m<sup>-3</sup>) of the plant aggregates studied

426

Table 2 presents the average bulk density of each plant aggregate with the standard deviation and some values from the literature. The values from this study are close to the values from literature, except for one value for barley straw. This difference may be due the length of the straw or the method used to measure it. Barley straw has the lowest bulk density, followed by hemp shiv and then corn cob, which has the highest. The coefficients of variation are 2.0, 1.6 and 2.8% respectively for straw, hemp shiv and corn cob. This value is lower than 5% which suggests good representativeness of the different samples.

434

Plant aggregate	Barley straw	Hemp shiv Corn cob		
This study	$0.044 \pm 0.001$	$0.051 \pm 0.002$	$0.096 \pm 0.001$	
Literature	0.035-0.054 [22]	0.058 [9]	0.099 [57]	
		0.055 [28]		
		0.057 [42]		

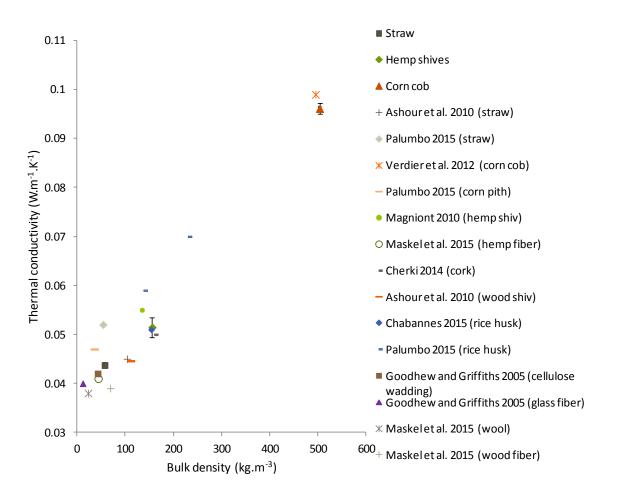
**Table 3.** Thermal conductivity (W.m<sup>-1</sup>.K<sup>-1</sup>) of the plant aggregates studied

Table 3 shows that the thermal conductivity values measured were similar to those found in the literature. The coefficients of variation are 1.4, 3.9 and 1.1% respectively for straw, hemp shiv and corn cob. This value is lower than 5% which suggests good representativeness of the different samples. Moreover, the water uptake during the test was lower than 0.2% for each specimen. The moisture content, influencing thermal conductivity, can thus be neglected.

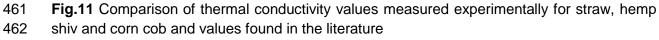
Fig.11 compares the thermal conductivity of various plant aggregates from this study and the literature in function of their bulk densities. The relation plotted is linear: the lower the bulk density is, the lower is the thermal conductivity. Thermal conductivity depends mostly on the bulk density. However, there are small variations even within a given particle type. They can be explained by the difference in moisture content or in the testing method. The type of vegetal does not seem to influence the thermal conductivity significantly, but more results would be needed to confirm that hypothesis. The barley straw and hemp shiv characterized in this study present bulk densities and thermal conductivities similar to those of loose-fill insulation materials such as cellulose wadding or glass fibre (quoted in Goodhew and Griffiths [59]). Maskell et al. [60] characterized other natural loose-fill insulation materials: wool, hemp fibre and wood fibre.

Such lightweight aggregates could be used in great quantities in an earth matrix as was done
by Labat et al. [5] with an earth clay material. The density was 241 kg.m<sup>-3</sup> for a thermal
conductivity of 0.071 W.m<sup>-1</sup>.K<sup>-1</sup>, much lower than for a traditional earth material, for which the
corresponding values are between 1940 and 2007 kg.m<sup>-3</sup> and 0.47 and 0.59 W.m<sup>-1</sup>.K<sup>-1</sup> [49].
As far as hemp concrete is concerned, it presents a thermal conductivity between 0.06 and
0.19 W.m<sup>-1</sup>.K<sup>-1</sup> for a dry density between 200 and 840 kg.m<sup>-3</sup> [29].









463

These materials, especially barley straw and hemp shiv, could thus be used either as lightweight aggregates to improve the thermal insulation properties of an earth or mineral matrix, or as loose-fill insulation materials. A material is considered to be a thermal insulator when the thermal conductivity is lower than 0.065 W.m<sup>-1</sup>.K<sup>-1</sup> [61]. However, the thermal conductivity found for these agro-resources was measured for particles in the dry state and it 469 is known that thermal conductivity increases with relative humidity [62]. The round robin tests 470 of RILEM TC 236 BBM [35] revealed an increase of the thermal conductivity by 12.9% 471 between the dry state and a relative humidity of 50%. If that increase is applied to the values 472 measured for the dried plant aggregates, thermal conductivities become 0.049 W.m<sup>-1</sup>.K<sup>-1</sup> for 473 straw, 0.058 W.m<sup>-1</sup>.K<sup>-1</sup> for hemp shiv and 0.109 W.m<sup>-1</sup>.K<sup>-1</sup> for corn cob. In the case of straw 474 and hemp shiv, these estimated values are still lower than the value expected for an 475 insulation material.

476 477

#### 3.2.4. Water absorption

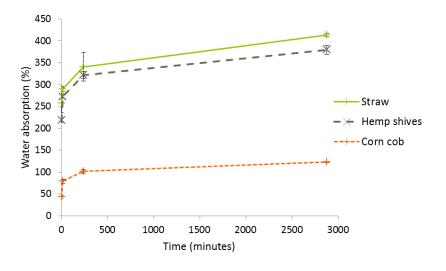
Within a hydraulic matrix, plant aggregate water absorption is an important formulation parameter as competition can occur between the particle absorption and the matrix hydration [9], leading to potential problems. Consequently, the amount of mixing water has to be largely overestimated. This implies a very long drying time, hardly compatible with the current rate of building. Water absorption was evaluated for up to 48 h for the three kinds of aggregates (Table 4).

484

Plant aggregate	Barley straw	Hemp shiv	<b>Corn cob</b> 123 ± 2	
This study	414 ± 4	380 ± 11		
Literature	500-600 [25]	280 [30]	90 [58]	
	400 [55]	301 [9]	~150 [57]	
		406 [42]		

## 485 **Table 4.** Absorption capacity (%) after 48 h of immersion

486 Maximum absorption was 414% for straw followed by 380% for hemp shiv and 123% for corn 487 cob in the present work. Calculating the coefficients of variation gave 1.1% for barley straw, 488 2.8% for hemp shiv and 1.3% for corn cob. These values are lower than 5%, which indicates 489 good representativeness. These retention capacities seemed to be consistent with the 490 literature, which presents nevertheless a high range of water absorption. This high variability 491 could be due to the diversity of the plant particle itself or to the test method used. Only the 492 value from [9] was obtained with the same protocol. Absorbent paper was used in references 493 [30], [57] and the method used was not specified in the other cases. The low water 494 absorption of corn cob could be interesting because, according to Bouhicha et al. [25], a high 495 retention capacity is not good for adhesion to a soil matrix. During the manufacturing 496 process, the swelling of the particles engendered by water absorption in the first 24 hours 497 pushes the soil away. Then, when the composite material dries, shrinkage creates voids 498 around the particles at the interface with the soil [63].

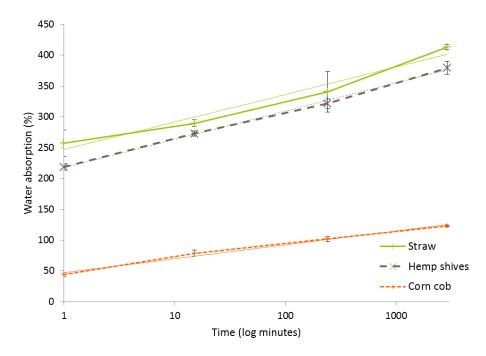


499

500 **Fig.12** Water absorption as a function of time

The kinetics of this absorption is presented in Fig.12. It is very fast for these plant aggregates: absorption by straw and hemp shiv at 1 minute is close to 60% of the final absorption (48 h) and 36% for corn cob. These curves can thus be considered in two parts: the first one, with fast kinetics, represents an absorption by capillarity forces in the pores filled by free water [12], [55]. The second one corresponds to a diffusion mechanism based on Fick's law in the micro-pores and water bonding through openings (20-40 nm) in the plant cell walls [64].

Water absorption occurs through the multi-scale porosity of the particles, especially for stems such as straw and hemp shiv, which transport the sap in the plant. This water content seems to be linked with the internal porosity of the material [41]. On the SEM pictures (Fig.7), high internal porosity can be seen for straw and hemp shiv. Corn cob is less porous and the water absorption is calculated from the particle mass, so the volume of water absorbed might not be very different from that found for straw and hemp shiv.



514

515 Fig.13 Water absorption as a function of logarithm of time

516 This absorption can be represented as a function of logarithm of time (Fig.13), where the 517 curves of the equation:

$$W = IRA + K_1 \times Log(t) \tag{10}$$

proposed by Nozahic and Amziane [12], are linear. The Initial Rate of Absorption (IRA, %) is 518 519 the absorption relative to an immersion of 1 minute, representing the adsorption of external 520 water on the surface of the particles [65]. K<sub>1</sub> represents the diffusion rate in the cells (%.(log 521 min)<sup>-1</sup>), the second part of the curve. Both values, IRA and  $K_1$ , are recapitulated in Table 5, with R<sup>2</sup>, the correlation coefficient between the experimental values and the straight line. 522

523

Plant aggregate	Barley straw	aw Hemp shiv Corn cob	
IRAª	247	218	48
K <sub>1</sub> <sup>b</sup>	19.4	19.9	9.8
R <sup>2c</sup>	0.9632	0.9972	0.9874

524

<sup>a</sup> IRA is the Initial Rate of Absorption; <sup>b</sup>K<sub>1</sub> represents the diffusion rate in the cells; <sup>c</sup> R<sup>2</sup> 525 is the correlation coefficient

526 Table 5. Water absorption parameters

527 K<sub>1</sub> and IRA, to a lesser extent, of barley straw and hemp shiv are very close to each other. 528 However, the logarithmic representation of barley straw water absorption is less linear (R<sup>2</sup> of 529 0.96). The coefficient K<sub>1</sub> of corn cob is lower than the other two, meaning that the water 530 diffusion rate in the cells is quite low.

531 As previously commented, due to the high water absorption of barley straw and hemp shiv, 532 the amount of mixing water required should be increased if these particles are added to a 533 hydraulic binder [66]. This can lead to a problematic increase of the drying time after 534 demoulding [9]. However, different treatments could be applied to reduce the water 535 absorption and drying time. Some treatments can also increase the bonding between the 536 plant particles and the matrix. Nozahic and Amziane [12] studied three different treatments to 537 improve the adhesion of sunflower aggregates to a mineral matrix: pre-wetting by an alkaline 538 solution, a linseed oil coating, and a paraffin wax coating, which showed the best efficiency. 539 Other plant aggregate treatments were studied in the case of an earth matrix, such as 540 acetylation, rosin-alcohol coating or thermal immersion in boiling water, and are summarized 541 in Laborel-Préneron et al. [19].

542

#### 543 3.3. Chemical characterization

544 The chemical characterization of plant aggregates is important in the case of bio-composites 545 with hydraulic binder as chemical composition can influence their properties or those of the 546 composites, such as setting time or hydration mechanisms.

547 Lignocellulosic raw materials are composed of three main components: cellulose, 548 hemicellulose and lignin. There are also other chemical species present such as pectin, 549 extractives and ash. Cellulose, a polymer containing various alcoholic hydroxyl groups, can 550 significantly affect the mechanical performance of the fibres [67]. Hemicellulose is a highly 551 hydrophilic component, easily hydrolysed by acids and soluble in dilute alkali solutions. This 552 could thus influence the water absorption of the plant particle and affect its durability in an 553 alkaline mineral matrix, such as cement or lime, and the bonding mechanisms at the 554 interface in these composite materials [68]. Lignin is a polymer able to protect the stem of the 555 plant from chemical or physical aggressions, notably from most microbial attacks. The nature 556 and the amount of lignin thus affect the durability and the biodegradability of the distinct 557 vegetal materials [67]. A variety of functions is attributed to pectins, including mechanical 558 properties, cell-cell adhesion, wall porosity and binding of ions [69]. An affinity between 559 pectin and cations exists and could affect the setting mechanisms of mineral binders 560 (Portland cement, lime, etc.) used in bioaggregate-based composites.

561

These interactions can take place at different times. At early age, they can disturb the setting and hardening mechanisms of mineral binders. Hemp shiv [70], hemp fibres [71], wood particles [72-75], cereal straw [76], [77] (cited in [78]), arhar stalks [79], sugar cane bagasse [80] and coir particles [81], among others, have been shown to negatively impact the setting and early hardening of cement paste. Wood particles can also be associated with a plaster matrix (calcium sulfate hemihydrate). Boustingorry et al. [82] emphasized that poplar and 568 forest pine extracts clearly delayed the hydration of hemihydrate. Finally, the setting of a 569 pozzolanic binder (mix of lime and metakaolin) has been shown to be affected by the 570 presence of lavender stalks [13]. In the hardened state, they can modify the properties of the 571 composite. Poor cohesion has been observed between plant aggregates and the mineral 572 matrix, associated with a powdering of the binder [70]. In the long term, they can influence 573 the durability of the material through mineralization of the plant aggregates by cement 574 hydration products [83]. This engenders a loss of ductility of the fibres, which is a 575 disadvantage for plant fibre reinforced concrete, which has to work in flexion. However, it 576 might be an advantage for bioaggregate-based composites, leading to a continuous 577 enhancement of compressive strength [84].

578

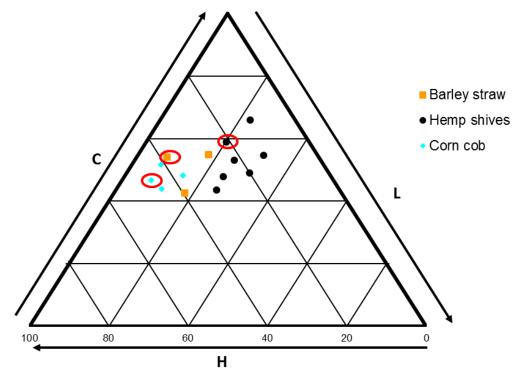
579 The chemical composition of the three plant aggregates is presented in Table 6 and 580 compared with some other values from the literature. Values are expressed in percentage of 581 dry mass of the plant material. The column "Extractives" refers to the water-soluble content 582 (this study), the sum of pectin, wax, fat and protein, or the content obtained with Soxhlet 583 extraction (literature).

584
-----

Aggregate	Reference	Lignin (%)	Cellulose (%)	Hemicellulose (%)	Extractives (%)	Ash (%)
Barley straw	This study	5.5	37.7	26.7	14.4	12.3
	[85]	15.8	37.6	34.9	-	-
	[86]	15	46	23	-	-
Hemp shiv	This study	17.2	50.3	17.9	5.9	2.1
	[87]	18	52	9	-	2
	[88]	22.1	37.7	26.8	8.9	-
	[70]	21.8-23.3	45.6-49.2	17.8-21	5.1-6.2	2.6-3.7
	[89], [90]	28	48	12	10	2
	[91]	28	44	18	10	2
	[92]	23	44	25	4	1.2
Corn cob	This study	6.6	41.4	40.7	6.9	1.4
	[58]	6.8	47.1	37.3	-	1.2
	[93]	6.7-13.9	32.5-45.6	39.8	-	-
	[68]	14.7	48.1	37.2	7	-

585 **Table 6.** Chemical composition of the 3 plant aggregates

Among the three types of particles studied, barley straw showed the highest amount of extractives (14.4%) and ash (12.3%). The extractive contents of hemp shiv and corn cob were 5.2 and 6.9%, respectively. The ash content of these two aggregates was also lower, at 2.1 and 1.4%. It is important to take the extractives content into account because it is the main cause of interactions with the hydraulic binder. 591 These chemical compositions are represented in a ternary diagram showing lignin, cellulose 592 and hemicellulose (Fig.14).The values are normalized to 100%, as in [68]. The comparison of 593 the composition of particles is facilitated by this presentation. The plant aggregates used in 594 this study are circled in red.



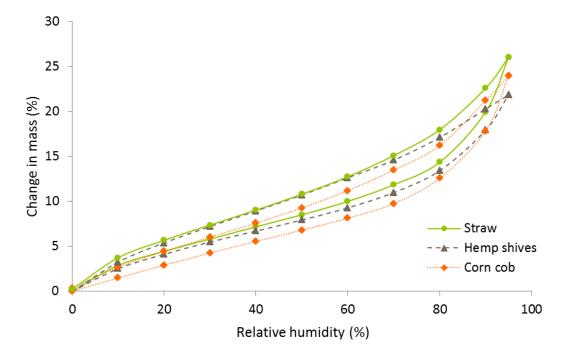
595

596 **Fig.14** Chemical composition of the 3 plant aggregates

All the bioaggregates were rich in cellulose, which several authors link to the mechanical performance of the aggregate [67], [94], [95]. Corn cob was the aggregate presenting the highest hemicellulose content, a component easily dissolved by alkaline attack. It is thus the least usable in an alkaline mineral matrix. The lignin content was higher for hemp shiv. This aggregate could thus be the most durable of the three types.

Values for a type of aggregate are quite scattered. These variations may be due to the measurement method used but may also be connected with differences in the maturity of the stems, the season of harvest, the variety or, in the case of hemp, the retting process [96].

- 605
- 606 3.4. Sorption-desorption isotherms (DVS)
- Fig.15 presents the sorption-desorption isotherms of the 3 plant aggregates.



#### 608

609 Fig.15 DVS water vapour sorption isotherm of the 3 plant aggregates at 23°C

The shape of the sorption curves is similar for all the particles and corresponds to a sigmoidal isotherm, Type II according to the IUPAC (International Union of Pure and Applied Chemistry) classification. This result is very common for cellulosic and lignocellulosic materials [34]. Although the results are similar for the three aggregate types, straw has a slightly higher sorption value at high relative humidity (but below 90% of relative humidity), followed by hemp shiv and corn cob.

616

Hysteresis (Fig.16) represents the gap between the sorption and desorption isotherms (moisture content in desorption is higher than in sorption). This phenomenon is commonly explained by capillary condensation, the ink-bottle effect and the contact angle difference between adsorption and desorption [97], [98]. This phenomenon also seems to be influenced by the lignin content of the natural fibres [98]. The hysteresis values, ranging from 0.1 to 3.8%, increase with relative humidity except for the last 1 or 2 steps. They are comparable for the three plant particles.

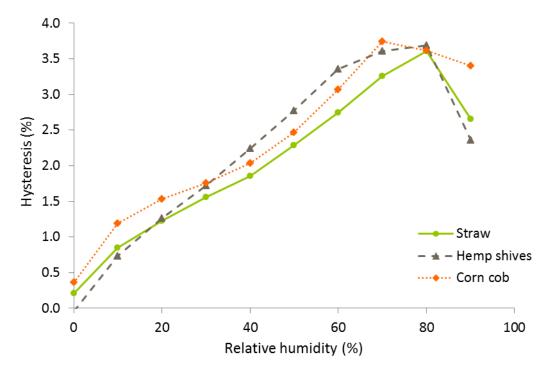


Fig.16 Hysteresis calculated from the sorption and desorption isotherms of the 3 plantaggregates at 23°C

627 These plant aggregates, whose sorption values reach 20 to 26% at 95% of relative humidity, 628 could be used as aggregates in a matrix to increase the sorption capacity of the material. A 629 high sorption capacity could induce good moisture buffering if the kinetics of sorption-630 desorption proved to be fast. This would improve the balance of the indoor air humidity, 631 making it more comfortable for the occupant [99]. Complementary tests to study the kinetics 632 of the sorption and desorption of each materials would be necessary to conclude on the 633 subject of moisture buffering. This improvement has already been studied by Ashour et al. 634 [100] with straw added to an earth plaster. The sorption capacity improved from 1.7% for 635 earth alone to 6.5% with the addition of 75% of straw by volume.

At 80% RH, the sorption capacity of a lime plaster studied by Černý et al. 2006 [101] was lower than 1% and those of pozzolanic lime plasters were up to 4%. The sorption capacity of the plant aggregates of this study was between 12 and 14%. Their addition to that kind of mineral matrix could increase the sorption capacity of the composite material.

640

624

#### 641 4. CONCLUSION

In this paper, three potential resources for bio-based building materials were characterized: barley straw, hemp shiv and corn cob. Their availability in France, physical properties, chemical composition and hygric properties were investigated. This overall methodology is mostly adapted from the RILEM method for characterizing bio-based aggregates. Although the round robin test was performed for hemp shiv, it can be adapted to other plant particles:

the mass of the samples should be modified according to the bulk density of the particle type. However, image analysis may be less useful in the case of spherical particles, such as corn cob, which can be characterized by the faster sieving method, as is done for mineral aggregate. The study of the availability of plants was deliberately restricted to France, as the use of local resources allows the environmental impact to be limited. Nevertheless, this kind of investigation should be carried out to evaluate the potential each time an agro-resource is considered for the development of a new bio-based material.

654 The main results are summarized below:

- Barley straw is a resource having good availability, with more than 4 million tons available
   each year. Corn cob and hemp shiv also present an interesting potential with 240000 and
   17000 tons of by-products available each year.
- The microstructure of these three aggregates is composed of tubular pores, but with a
   different cell wall thickness for each type.
- Bulk density, highly dependent on these microstructures, is around 60,150 and 500 kg.m<sup>-</sup>
   <sup>3</sup> respectively for the straw, hemp shiv and corn cob.
- Thermal conductivity is, like bulk density, the lowest for straw, followed by hemp shiv and
   then corn cob.
- The morphology of the particles is quite similar for straw and hemp shiv (the straw being slightly more elongated) whereas corn cob aggregate is more spherical. That property could lead to different qualities of adhesion in case of use in a matrix.
- Water absorption is very high for straw and hemp shiv (414% and 380% respectively
   after 48h of immersion) but it is much lower for corn cob, with only 123% of water
   absorption.
- The chemical composition of the bioaggregates is rich in cellulose. Corn cob is rich in
   hemicellulose, hemp shiv has the highest lignin content (17%) and straw presents the
   highest extractive and ash content (around 25%).
- Sorption-desorption isotherms are similar for the three types of particles.

674 Some conclusions can thus be drawn for each particle type. Barley straw is the most 675 available agro-resource of this study and the best thermal insulator thanks to its low bulk 676 density. A major drawback is its high water absorption which would be prejudicial in case of 677 introduction of this straw into a pozzolanic or hydraulic matrix. It would induce the need for a 678 surplus of water leading to a longer drying time. However, there are some possibilities for 679 treating the particles to reduce this absorption and avoid its negative effects on adhesion or 680 setting time. Straw also presents the highest aspect ratio, which seems to be a positive factor 681 in terms of mechanical strength in an earth matrix [53]. Hemp shiv appears to be the most 682 suitable plant aggregate for use within a hydraulic matrix thanks to its lowest hemicellulose and extractive contents. The thermal conductivity of both straw and hemp shiv is compatible
with their use as loose-fill insulation. As far as corn cob is concerned, its use might be
interesting because of its low water absorption, which would avoid the earth to be expanded.
However, its high hemicellulose content, sensitive to alkaline attack, limits its use in a
pozzolanic or hydraulic matrix for example.

688 All three plant aggregates could be used in an earth matrix, where there is no risk of 689 interaction. The high vapour sorption capacity of these lignocellulosic materials could be 690 useful to improve the capacity of earth or mineral matrices to store moisture. Concerning 691 morphological parameters, it has been shown that mechanical strength is higher when 692 coarser particles are incorporated [52]. However, complementary studies will be necessary to 693 correlate morphological parameters or size distribution of the plant particles with the 694 performances of the composites. These bioaggregates show promise for the development of 695 bio-based building materials if they are used in an appropriate matrix. More research is 696 needed in order to study other parameters such as mechanical strength, fire resistance or 697 microbial growth resistance. Other available resources should also be investigated to 698 develop new building materials, with beetroot for instance.

699

## 700 ACKNOWLEDGEMENTS

The authors wish to thank the French National Research Agency - France (ANR) for funding
 project BIOTERRA - ANR - 13 - VBDU - 0005 Villes et Bâtiments Durables.

703

#### 704 REFERENCES

- 705 [1] European Commission, "Buildings." 2016.
- 706 [2] Ministère de l'Environnement, de l'Energie et de la Mer, "Bâtiments et villes durables 707 Déchets du bâtiment." 2012.
- A. Shea, M. Lawrence, and P. Walker, "Hygrothermal performance of an experimental hemp–lime building," *Constr. Build. Mater.*, vol. 36, pp. 270–275, Nov. 2012.
- Y. Millogo, J.-C. Morel, J.-E. Aubert, and K. Ghavami, "Experimental analysis of
  Pressed Adobe Blocks reinforced with Hibiscus cannabinus fibers," *Constr. Build. Mater.*, vol. 52, pp. 71–78, 2014.
- M. Labat, C. Magniont, N. Oudhof, and J.-E. Aubert, "From the experimental characterization of the hygrothermal properties of straw-clay mixtures to the numerical assessment of their buffering potential," *Build. Environ.*, vol. 97, pp. 69–81, 2016.
- K. Al Rim, A. Ledhem, O. Douzane, R. M. Dheilly, and M. Queneudec, "Influence of the
  proportion of wood on the thermal and mechanical performances of clay-cement-wood
  composites," *Cem. Concr. Compos.*, vol. 21, no. 4, pp. 269–276, 1999.

- F. Aymerich, L. Fenu, and P. Meloni, "Effect of reinforcing wool fibres on fracture and energy absorption properties of an earthen material," *Constr. Build. Mater.*, vol. 27, no.
  1, pp. 66–72, Feb. 2012.
- P. Tronet, T. Lecompte, V. Picandet, and C. Baley, "Study of lime hemp composite
  precasting by compaction of fresh mix An instrumented die to measure friction and
  stress state," *Powder Technol.*, vol. 258, pp. 285–296, May 2014.
- T. M. Dinh, "Contribution to the development of precast hempcrete using innovative
   pozzolanic binder," PhD dissertation in Civil Engineering, Université Toulouse III Paul
   Sabatier, Toulouse, 2014.
- [10] C. Niyigena *et al.*, "Variability of the mechanical properties of hemp concrete," *Mater. Today Commun.*, vol. 7, pp. 122-133, 2016.
- [11] L. Arnaud and E. Gourlay, "Experimental study of parameters influencing mechanical
  properties of hemp concretes," *Constr. Build. Mater.*, vol. 28, no. 1, pp. 50–56, Mar.
  2012.
- [12] V. Nozahic and S. Amziane, "Influence of sunflower aggregates surface treatments on
  physical properties and adhesion with a mineral binder," *Compos. Part Appl. Sci. Manuf.*, vol. 43, no. 11, pp. 1837–1849, Nov. 2012.
- [13] V. Ratiarisoa, C. Magniont, S. Ginestet, C. Oms, and G. Escadeillas, "Assessment of
  distilled lavender stalks as bioaggregate for building materials: Hygrothermal properties,
  mechanical performance and chemical interactions with mineral pozzolanic binder" *Constr. Build. Mater.*, vol. 124, pp. 801–815, Oct. 2016.
- [14] M. de Wit and A. Faaij, "European biomass resource potential and costs," *Biomass Bioenergy*, vol. 34, no. 2, pp. 188–202, Feb. 2010.
- [15] G. Fischer, S. Prieler, H. van Velthuizen, S. M. Lensink, M. Londo, and M. de Wit,
  "Biofuel production potentials in Europe: Sustainable use of cultivated land and
  pastures. Part I: Land productivity potentials," *Biomass Bioenergy*, vol. 34, no. 2, pp.
  159–172, Feb. 2010.
- [16] K. Ericsson and L. J. Nilsson, "Assessment of the potential biomass supply in Europe
  using a resource-focused approach," *Biomass Bioenergy*, vol. 30, no. 1, pp. 1–15, Jan.
  2006.
- [17] M. Palumbo, J. Avellaneda, and A. M. Lacasta, "Availability of crop by-products in
  Spain: New raw materials for natural thermal insulation," *Resour. Conserv. Recycl.*, vol.
  99, pp. 1–6, 2015.
- [18] France Agrimer, "L'observatoire national des ressources en biomasse Evaluation des ressources disponibles en France." France Agrimer, 2015.

- [19] A. Laborel-Préneron, J. E. Aubert, C. Magniont, C. Tribout, and A. Bertron, "Plant
  aggregates and fibers in earth construction materials: A review," *Constr. Build. Mater.*,
  vol. 111, pp. 719–734, 2016.
- J.-E. Aubert, A. Marcom, P. Oliva, and P. Segui, "Chequered earth construction in
  south-western France," *J. Cult. Herit.*, vol. 16, no. 3, pp. 293–298.
- [21] E. Quagliarini and S. Lenci, "The influence of natural stabilizers and natural fibres on
  the mechanical properties of ancient Roman adobe bricks," *J. Cult. Herit.*, vol. 11, no. 3,
  pp. 309–314, Jul. 2010.
- T. Ashour, H. Wieland, H. Georg, F.-J. Bockisch, and W. Wu, "The influence of natural reinforcement fibres on insulation values of earth plaster for straw bale buildings,"
   *Mater. Des.*, vol. 31, no. 10, pp. 4676–4685, Dec. 2010.
- [23] L. Turanli and A. Saritas, "Strengthening the structural behavior of adobe walls through
  the use of plaster reinforcement mesh," *Constr. Build. Mater.*, vol. 25, no. 4, pp. 1747–
  1752, Apr. 2011.
- [24] Ş. Yetgin, Ö. Çavdar, and A. Çavdar, "The effects of the fiber contents on the mechanic
  properties of the adobes," *Constr. Build. Mater.*, vol. 22, no. 3, pp. 222–227, Mar. 2008.
- [25] M. Bouhicha, F. Aouissi, and S. Kenai, "Performance of composite soil reinforced with
  barley straw," *Cem. Concr. Compos.*, vol. 27, no. 5, pp. 617–621, May 2005.
- P. Faria, T. Santos, and J.-E. Aubert, "Experimental characterization of an earth ecoefficient plastering mortar," *J. Mater. Civ. Eng.*, vol. 28, no. 1, 2016.
- 774 [27] Nomadéis, "Etude sur le secteur et les filières de production des matériaux et produits
  775 bio-sourcés utilisés dans la construction (à l'exception du bois)." 2012.
- [28] C. Magniont, "Contribution à la formulation et à la caractérisation d'un écomatériau de
  construction à base d'agroressources," PhD dissertation in Civil Engieneering,
  Université Toulouse III Paul Sabatier, Toulouse, 2010.
- [29] V. Cerezo, "Propriétés mécaniques, thermiques et acoustiques d'un matériau à base de particules végétales: approche expérimentale et modélisation théorique," PhD dissertation in Civil Engineering, Institut National des Sciences Appliquées, Lyon, 2005.
- [30] C. Flament, "Valorisation de fines de lavage de granulats : application à la construction
   en terre crue," PhD dissertation in Civil Engineering, Université d'Artois, Béthune, 2013.
- [31] E. Hamard, J.-C. Morel, F. Salgado, A. Marcom, and N. Meunier, "A procedure to
  assess the suitability of plaster to protect vernacular earthen architecture," *J. Cult. Herit.*, vol. 14, no. 2, pp. 109–115, Mar. 2013.
- [32] J. Pinto *et al.*, "Corn's cob as a potential ecological thermal insulation material," *Energy Build.*, vol. 43, no. 8, pp. 1985–1990, Aug. 2011.

- [33] T. Verdier, C. Magniont, and G. Escadeillas, "Etude comparative de 3 types de particules végétales en vue de leur incorporation comme granulats légers dans une matrice minérale," presented at the NoMaD, Toulouse, France, 2012.
- [34] M. Palumbo, "Contribution to the development of new bio-based thermal insulation
  materials made from vegetal pith and natural binders," PhD Thesis, Universitat
  Politècnica de Catalunya, Barcelona, 2015.
- [35] S. Amziane, F. Collet, M. Lawrence, C. Magniont, and V. Picandet, "Round robin test for
  hemp shiv characterisation," in *Bio-aggregates based building materials State-of-the- Art Report of the RILEM Technical Committee 236-BBM*, Springer., vol. 23, Sofiane
  Amziane, Florence Collet, 2017.
- [36] FAOSTAT, "Statistical pocketbook World food and agriculture." 2015.
- 800 [37] Agreste, "Statistique agricole annuelle." 2014.
- [38] D. Jölli and S. Giljum, "Unused biomass extraction in agriculture, forestry and fishery."
  Sustainable Europe Research Institute (SERI), 2005.
- 803 [39] FCBA, "Mémento 2015." 2015.
- [40] V. Picandet, "Characterization of Plant-Based Aggregates," in *Bio-aggregate-based Building Materials*, S. Amziane, L. Arnaud, and N. Challamel, Eds. Hoboken, NJ 07030
  USA: John Wiley & Sons, Inc., 2013, pp. 27–74.
- [41] M. Chabannes, V. Nozahic, and S. Amziane, "Design and multi-physical properties of a
   new insulating concrete using sunflower stem aggregates and eco-friendly binders,"
   *Mater. Struct.*, vol. 48, no. 6, pp. 1815–1829, Jun. 2015.
- [42] V. Nozahic, S. Amziane, G. Torrent, K. Saïdi, and H. De Baynast, "Design of green
  concrete made of plant-derived aggregates and a pumice–lime binder," *Cem. Concr. Compos.*, vol. 34, no. 2, pp. 231–241, Feb. 2012.
- [43] M. Chabannes, J.-C. Bénézet, L. Clerc, and E. Garcia-Diaz, "Use of raw rice husk as
  natural aggregate in a lightweight insulating concrete: An innovative application," *Constr. Build. Mater.*, vol. 70, pp. 428–438, 2014.
- 816 [44] AFNOR, "NF V18-122 Aliments des animaux Détermination séquentielle des
  817 constituants pariétaux Méthode par traitement aux détergents neutre et acide et à
  818 l'acide sulfurique." 2013.
- [45] F. McGregor, A. Heath, E. Fodde, and A. Shea, "Conditions affecting the moisture
  buffering measurement performed on compressed earth blocks," *Build. Environ.*, vol.
  75, pp. 11–18, May 2014.
- [46] C. Feng, H. Janssen, Y. Feng, and Q. Meng, "Hygric properties of porous building
  materials: Analysis of measurement repeatability and reproducibility," *Build. Environ.*,
  vol. 85, pp. 160–172, Feb. 2015.

- [47] R. Bui, M. Labat, and J.-E. Aubert, "Comparison of the Saturated Salt Solution and the
  Dynamic Vapor Sorption techniques based on the measured sorption isotherm of
  barley straw," *Accepted in Constr. Build. Mater.*, 2017.
- [48] AFNOR, "Performance hygrothermique des matériaux et produits pour le bâtiment Détermination des propriétés de sorption hygroscopique." NF EN ISO 12571, 2013.
- [49] H. Cagnon, J. E. Aubert, M. Coutand, and C. Magniont, "Hygrothermal properties of
  earth bricks," *Energy Build.*, vol. 80, pp. 208–217, Sep. 2014.
- [50] Association Construire en Chanvre, "Exécution d'ouvrages en bétons de chanvre : mur
  en béton de chanvre, isolation de sol en béton de chanvre, isolation de toiture en béton
  de chanvre, enduits en mortier de chanvre (Règles professionnelles)." Société d'édition
  du bâtiment et des travaux publics, 2012.
- [51] J. Pinto *et al.*, "Characterization of corn cob as a possible raw building material," *Constr. Build. Mater.*, vol. 34, pp. 28–33, Sep. 2012.
- [52] T. T. Nguyen, "Contribution à l'étude de la formulation et du procédé de fabrication
  d'éléments de construction en béton de chanvre," PhD dissertation in Civil Engineering,
  Université de Bretagne-SUD, 2010.
- [53] H. Danso, D. B. Martinson, M. Ali, and J. Williams, "Effect of fibre aspect ratio on
  mechanical properties of soil building blocks," *Constr. Build. Mater.*, vol. 83, pp. 314–
  319, May 2015.
- [54] H. Binici, O. Aksogan, M. N. Bodur, E. Akca, and S. Kapur, "Thermal isolation and
  mechanical properties of fibre reinforced mud bricks as wall materials," *Constr. Build. Mater.*, vol. 21, no. 4, pp. 901–906, 2007.
- [55] M. Bouasker, N. Belayachi, D. Hoxha, and M. Al-Mukhtar, "Physical characterization of
  natural straw fibers as aggregates for construction materials applications," *Materials*,
  vol. 7, no. 4, pp. 3034–3048, Apr. 2014.
- [56] B. Belhadj, M. Bederina, Z. Makhloufi, A. Goullieux, and M. Quéneudec, "Study of the
  thermal performances of an exterior wall of barley straw sand concrete in an arid
  environment," *Energy Build.*, vol. 87, pp. 166–175, Jan. 2015.
- [57] T. Verdier, C. Magniont, and G. Escadeillas, "Valorisation de granulats végétaux dans
  un matériau de construction à matrice minérale," presented at the Colloque
  International Francophone NoMaD, Toulouse, France, 2012.
- [58] Eurocob, Corn cob products, "Product specifications, EU-GRITS 8/10." 2003.
- 857 [59] S. Goodhew and R. Griffiths, "Sustainable earth walls to meet the building regulations,"
  858 *Energy Build.*, vol. 37, no. 5, pp. 451–459, May 2005.
- [60] D. Maskell *et al.*, "Properties of bio-based insulation materials and their potential impact
  on indoor air quality," presented at the First International Conference on Bio-based
  Building Materials, Clermont-Ferrand, France, 2015.

- [61] D. Molle and P.-M. Patry, *RT 2012 et RT Existant: réglementation thermique et efficacité énergétique*. Editions Eyrolles, 2011.
- [62] H. Bal, Y. Jannot, N. Quenette, A. Chenu, and S. Gaye, "Water content dependence of
  the porosity, density and thermal capacity of laterite based bricks with millet waste
  additive," *Constr. Build. Mater.*, vol. 31, pp. 144–150, 2012.
- [63] M. Segetin, K. Jayaraman, and X. Xu, "Harakeke reinforcement of soil–cement building
  materials: Manufacturability and properties," *Build. Environ.*, vol. 42, no. 8, pp. 3066–
  3079, Aug. 2007.
- [64] W. Banks, "Water uptake by scots pine sapwood, and its restriction by the use of water
  repellents," *Wood Sci. Technol.*, vol. 7, pp. 271–284, 1973.
- [65] C. Groot and J. Larbi, "The influence of water flow (reversal) on bond strength
  development in young masonry," *Heron*, vol. 44, no. 2, 1999.
- [66] H. M. Algin and P. Turgut, "Cotton and limestone powder wastes as brick material," *Constr. Build. Mater.*, vol. 22, no. 6, pp. 1074–1080, Jun. 2008.
- [67] A. Mohanty, M. Misra, and L. Drzal, *Natural Fibers, Biopolymers, and Biocomposites*,
  CRC Press. 2005.
- [68] S. V. Vassilev, D. Baxter, L. K. Andersen, C. G. Vassileva, and T. J. Morgan, "An
  overview of the organic and inorganic phase composition of biomass," *Fuel*, vol. 94, pp.
  1–33, Apr. 2012.
- [69] D. Mohnen, "Pectin structure and biosynthesis," *Curr. Opin. Plant Biol.*, vol. 11, no. 3,
  pp. 266–277, Jun. 2008.
- [70] Y. Diquélou, E. Gourlay, L. Arnaud, and B. Kurek, "Impact of hemp shiv on cement
  setting and hardening: Influence of the extracted components from the aggregates and
  study of the interfaces with the inorganic matrix," *Cem. Concr. Compos.*, vol. 55, pp.
  112–121, Jan. 2015.
- [71] D. Sedan, C. Pagnoux, A. Smith, and T. Chotard, "Mechanical properties of hemp fibre
  reinforced cement: Influence of the fibre/matrix interaction," *J. Eur. Ceram. Soc.*, vol. 28,
  no. 1, pp. 183–192, 2008.
- [72] F. Jorge, C. Pereira, and J. Ferrera, "Wood-cement composites: a review," *Holz Roh Werkst*, no. 62, pp. 370–377, 2008.
- 892 [73] B. Na, Z. Wang, H. Wang, and X. Lu, "Wood-cement compatibility review," *Wood Res.*,
  893 vol. 5, no. 59, pp. 813–826, 2014.
- [74] A. Govin, A. Peschard, and R. Guyonnet, "Modification of cement hydration at early
  ages by natural and heated wood," *Cem. Concr. Compos.*, vol. 28, no. 1, pp. 12–20,
  Jan. 2006.

- [75] G. Vaickelionis and R. Vaickelioniene, "Cement hydration in the presence of wood
  extractives and pozzolan mineral additives," *Ceram. Silik.*, vol. 2, no. 50, pp. 115–122,
  2006.
- 900 [76] M. Irle and H. Simpson, "Agricultural residues for cement-bonded composites,"
   901 presented at the Moslemi A (ed) Inorganic-Bonded Wood and Fiber Composite Material
   902 Conference Proceedings, 1996, vol. 5, pp. 54–58.
- [77] E. Eusebio and M. Suzuki, "Production and properties of plant materials cement bonded
   composites," *Bull. Exp. For. Lab. Tokyo Univ. Agric. Technol.*, p. 27, 1990.
- 905 [78] P. Soroushian, F. Aouadi, H. Chowdhury, A. Nossoni, and G. Sarwar, "Cement-bonded
  906 straw board subjected to accelerated processing," *Cem. Concr. Compos.*, vol. 26, no. 7,
  907 pp. 797–802, Oct. 2004.
- [79] L. K. Aggarwal, S. P. Agrawal, P. C. Thapliyal, and S. R. Karade, "Cement-bonded composite boards with arhar stalks," *Cem. Concr. Compos.*, vol. 30, no. 1, pp. 44–51, Jan. 2008.
- [80] K. Bilba, M.-A. Arsene, and A. Ouensanga, "Sugar cane bagasse fibre reinforced
  cement composites. Part I. Influence of the botanical components of bagasse on the
  setting of bagasse/cement composite," *Cem. Concr. Compos.*, vol. 25, no. 1, pp. 91–96,
  Jan. 2003.
- [81] G. A. M. Brasileiro, J. A. R. Vieira, and L. S. Barreto, "Use of coir pith particles in composites with Portland cement," *J. Environ. Manage.*, vol. 131, pp. 228–238, Dec.
  2013.
- 918 [82] P. Boustingorry, P. Grosseau, R. Guyonnet, and B. Guilhot, "The influence of wood
  919 aqueous extractives on the hydration kinetics of plaster," *Cem. Concr. Res.*, vol. 35, no.
  920 11, pp. 2081–2086, Nov. 2005.
- [83] M. Ardanuy, J. Claramunt, and R. D. Toledo Filho, "Cellulosic fiber reinforced cementbased composites: A review of recent research," *Constr. Build. Mater.*, vol. 79, pp. 115–
  128, Mar. 2015.
- 924 [84] G. Balčiūnas, S. Vėjelis, S. Vaitkus, and A. Kairytė, "Modern building materials,
  925 structures and techniques physical properties and structure of composite made by using
  926 hemp hurds and different binding materials," *Procedia Eng.*, vol. 57, pp. 159–166, 2013.
- 927 [85] J. X. Sun, F. Xu, X. F. Sun, B. Xiao, and R. C. Sun, "Physico-chemical and thermal
  928 characterization of cellulose from barley straw," *Polym. Degrad. Stab.*, vol. 88, no. 3, pp.
  929 521–531, Jun. 2005.
- [86] Z. Zhu, S. S. Toor, L. Rosendahl, D. Yu, and G. Chen, "Influence of alkali catalyst on
  product yield and properties via hydrothermal liquefaction of barley straw," *Energy*, vol.
  80, pp. 284–292, Feb. 2015.
- 933 [87] La chanvrière de l'Aube, "Kanabat, technical document." .

- [88] B. De Groot, "Alkaline hemp woody core pulping impregnation characteristics, kinetic
  modelling and papermaking qualities," 1994.
- 936 [89] Y. Hustache and L. Arnaud, "Synthèse des connaissances sur les bétons et mortiers de
   937 chanvre." Fibres Recherche Développement, Lhoist, Construire en Chanvre, 2008.
- 938 [90] C. Garcia-Jaldon and D. Dupeyre, "Fibres from semi-retted hemp bundles by steam
  939 explosion treatment," *Biomass Bioenergy*, vol. 14, no. 3, pp. 251–260, Mar. 1998.
- 940 [91] M. R. Vignon, D. Dupeyre, and C. Garcia-Jaldon, "IEA Network-Biotechnology for the
  941 conversion of lignocellulosics morphological characterization of steam-exploded hemp
  942 fibers and their utilization in polypropylene-based composites," *Bioresour. Technol.*, vol.
  943 58, no. 2, pp. 203–215, Nov. 1996.
- 944 [92] S. Gandolfi, G. Ottolina, S. Riva, G. P. Fantoni, and I. Patel, "Complete chemical 945 analysis of carmagnola hemp hurds and structural features of its components," 946 *BioResources*, vol. 8, no. 2, pp. 2641–2656, Apr. 2013.
- 947 [93] P. Velmurugan *et al.*, "Monascus pigment production by solid-state fermentation with
  948 corn cob substrate," *J. Biosci. Bioeng.*, vol. 112, no. 6, pp. 590–594, Dec. 2011.
- 949 [94] Y. Millogo, J.-E. Aubert, E. Hamard, and J.-C. Morel, "How properties of kenaf fibers
  950 from Burkina Faso contribute to the reinforcement of earth blocks," *Materials*, vol. 8, no.
  951 5, pp. 2332–2345, 2015.
- 952 [95] V. A. Alvarez and A. Vázquez, "Influence of fiber chemical modification procedure on
  953 the mechanical properties and water absorption of MaterBi-Y/sisal fiber composites,"
  954 *Compos. Part Appl. Sci. Manuf.*, vol. 37, no. 10, pp. 1672–1680, Oct. 2006.
- 955 [96] H.-R. Kymäläinen and A.-M. Sjöberg, "Flax and hemp fibres as raw materials for
  956 thermal insulations," *Build. Environ.*, vol. 43, no. 7, pp. 1261–1269, Jul. 2008.
- 957 [97] F. Collet, M. Bart, L. Serres, and J. Miriel, "Porous structure and water vapour sorption
  958 of hemp-based materials," *Constr. Build. Mater.*, vol. 22, no. 6, pp. 1271–1280, Jun.
  959 2008.
- [98] C. A. S. Hill, A. Norton, and G. Newman, "The water vapor sorption behavior of natural fibers," *J. Appl. Polym. Sci.*, vol. 112, no. 3, pp. 1524–1537, 2009.
- 962 [99] M. Maddison, T. Mauring, K. Kirsimäe, and Ü. Mander, "The humidity buffer capacity of
  963 clay–sand plaster filled with phytomass from treatment wetlands," *Build. Environ.*, vol.
  964 44, no. 9, pp. 1864–1868, Sep. 2009.
- 965 [100]T. Ashour, H. Georg, and W. Wu, "An experimental investigation on equilibrium
  966 moisture content of earth plaster with natural reinforcement fibres for straw bale
  967 buildings," *Appl. Therm. Eng.*, vol. 31, no. 2–3, pp. 293–303, Feb. 2011.
- [101]R. Černý, A. Kunca, V. Tydlitát, J. Drchalová, and P. Rovnaníková, "Effect of pozzolanic
  admixtures on mechanical, thermal and hygric properties of lime plasters," *Constr. Build. Mater.*, vol. 20, no. 10, pp. 849–857, Dec. 2006.