

Development and characterization of architectured silicone membranes

Grégory Chagnon, Arthur Stricher, Guilherme Machado, R.G. Rinaldi, François Ganachaud, Denis Favier, Laurent Chazeau

▶ To cite this version:

Grégory Chagnon, Arthur Stricher, Guilherme Machado, R.G. Rinaldi, François Ganachaud, et al.. Development and characterization of architectured silicone membranes. 9th European Solid Mechanics Conference (ESMC 2015), Jul 2015, Madrid, Spain. hal-01872476

HAL Id: hal-01872476 https://hal.science/hal-01872476

Submitted on 12 Sep 2018 $\,$

HAL is a multi-disciplinary open access archive for the deposit and dissemination of scientific research documents, whether they are published or not. The documents may come from teaching and research institutions in France or abroad, or from public or private research centers. L'archive ouverte pluridisciplinaire **HAL**, est destinée au dépôt et à la diffusion de documents scientifiques de niveau recherche, publiés ou non, émanant des établissements d'enseignement et de recherche français ou étrangers, des laboratoires publics ou privés.

Development and characterization of architectured silicone membranes

G. Chagnon^{1,*}, A. Stricher^{2,3}, G. Machado¹, R. Rinaldi³, F. Ganachaud², D. Favier¹, L. Chazeau³

¹ Université de Grenoble, CNRS, TIMC-IMAG UMR 5525, Grenoble, France <u>gregory.chagnon@imag.fr</u>, <u>guilherme.machado@imag.fr</u>, <u>denis.favier@imag.fr</u>

² Université de Lyon, Insa-Lyon, IMP@INSA-Lyon, CNRS UMR5223, Villeurbanne, France <u>arthur.stricher@insa-lyon.fr, francois.ganachaud@insa-lyon.fr</u>

³ Université de Lyon, Insa-Lyon, MATEIS CNRS UMR5510, Villeurbanne, France renaud.rinaldi@insa-lyon.fr, laurent.chazeau@insa-lyon.fr

Key words: Silicone rubber, crosslink density, bulge test

Some medical applications need the elaboration of membranes with specific anisotropic mechanical behaviour. The present study aims at proposing a solution based on the use of only one material. The idea lies on the creation of architectured membranes by controlling the cross-linking heterogeneities at scale of the representative elementary volume. A silicone rubber is chosen for the elaboration of such membranes, because of its elastomeric properties and its easiness to modify chemistry.

The cross-linking density is locally controlled by the use of a photo-inhibitor UV irradiated before the elastomer crosslinking. Irradiated zones crosslink less during the elastomer curing, and have therefore weaker mechanical properties than the non-irradiated zones. A minimum cross-linking density is imposed to the weak zones to keep an elastomeric behaviour with a moderate residual deformation. A modulus ratio between soft and hard phases of about 3.5 has been reached. An example [1] is proposed in figure 1 during a manual uniaxial tensile test. Different zones can be observed on the specimen due to the different cross-linking degrees. The heterogeneous deformation of the specimen is observed with smaller lateral deformations in the highly cross-linked zones of the specimen.




Figure 1. Architectured membrane (a) with no loading (b) manually stretched (A: Hard zones, B: Soft zones).

A circular membrane was finally processed. It presents a circular central zone weakly crosslinked and an exterior zone highly cross-linked. A bulge test was performed with this membrane (cf. figure 2). The tests highlight a strong influence of the heterogeneous crosslinking state in the membrane.

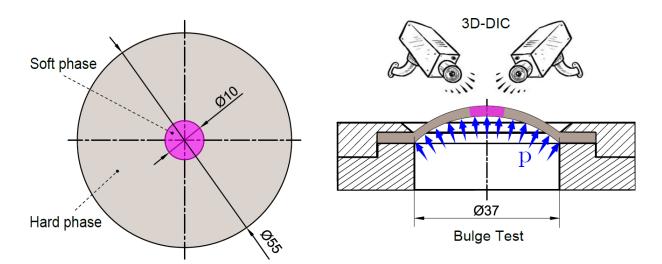


Figure 2. Description of a circular membrane with two zones (a soft and a hard one) and of the bulge test apparatus.

The stresses of the bulge test are obtained through the method developed in [2]. A simulation of the same test was performed using with two different Mooney-Rivlin (MR) constitutive equations fitted on the uniaxial tests performed on each phase. Large differences are observed between experimental results and simulations at the interface between soft and hard phases in the membrane. Finally an inverse analysis is carried out, identifying which should be the MR parameters in each point of the membrane. The results of the simulation are presented in Figure 3. It can be observed that the centre and the border of the membrane are quite homogeneous whereas an interface of about 3mm width exists.

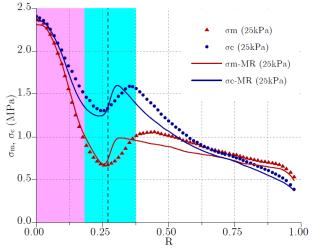


Figure 3. Comparison of experimental and numerical circumferential and meridian stresses along the normal radius of the membrane for a bulge test at a pressure of 25kPa.

REFERENCES

- [1] A. Stricher, F. Ganachaud, L. Chazeau, G. Chagnon, R. Rinaldi, Depos 25, Giens, France (2014).
- [2] G. Machado, D. Favier, G. Chagnon, Exp. Mech., 52 (2012), 865.