

## New developments in inkjet of deposits carried out under localized extraction or helium

Véronique Conédéra, Fabien Mesnilgrente, Paul Fadel, Norbert Fabre

### ► To cite this version:

Véronique Conédéra, Fabien Mesnilgrente, Paul Fadel, Norbert Fabre. New developments in inkjet of deposits carried out under localized extraction or helium. TechConnect World 2011. Microtech 2011, Jun 2011, Boston, MA, United States. pp.554-557. hal-01867487

### HAL Id: hal-01867487 https://hal.science/hal-01867487

Submitted on 4 Sep 2018

**HAL** is a multi-disciplinary open access archive for the deposit and dissemination of scientific research documents, whether they are published or not. The documents may come from teaching and research institutions in France or abroad, or from public or private research centers. L'archive ouverte pluridisciplinaire **HAL**, est destinée au dépôt et à la diffusion de documents scientifiques de niveau recherche, publiés ou non, émanant des établissements d'enseignement et de recherche français ou étrangers, des laboratoires publics ou privés.

# New developments in inkjet of deposits carried out under localized extraction or helium

Véronique Conédéra<sup>1,2</sup>, Fabien Mesnilgrente<sup>1,2</sup>, Paul Fadel<sup>1,2</sup>, Norbert Fabre<sup>1,2</sup>

<sup>1</sup>CNRS ; LAAS ; 7 Avenue du colonel Roche, F-31077 Toulouse, France
<sup>2</sup>Université de Toulouse ; UPS, INSA, INP, ISAE ; LAAS ; F-31077 Toulouse, France conedera@laas.fr, fabien.mesnilgrente@laas.fr, pfadel@laas.fr, nfabre@laas.fr

### ABSTRACT

This paper presents the first results obtained by mounting on an ink-jet print head two first systems which through injection of a helium flow, allow faster ink-jet evaporation rates and higher resolution or increased droplet velocity without modifying the droplet diameter. A third type of system features extraction specifically located at the impact of the droplets onto the substrate. This avoids contamination of the machine environment while significantly improving printing resolution. In all cases, these systems allow printing at much lower temperatures and the use of inks with high-boiling point solvents.

*Keywords*: ink-jet printing, helium flow, localized extraction, low temperature deposition

### 1. INTRODUCTION

The ink-jet deposition technology has been undergoing development for almost twenty years [1], showing the difficulty of this technique which is now extensively used in graphics industries. Indeed more than 3,000 patents have been filed between 1989 and 2000. This technique which seems highly appealing when considered from the point of view of its principle nevertheless poses new problems in micro and nanotechnology applications, such as the safety issue of inks with nanoparticles, the clogging of ejection nozzles when low-boiling point solvents are employed and resolution problems associated with the print head fabrication technology and with deposition parameters. Line width can be predicted based on the well-known relationship reported in the literature [2]; and it is explained by the following equation:

$$\omega^2 = \frac{\frac{\pi d^3}{6p}}{\frac{\theta}{4\sin^2\theta} - \frac{\cos\theta}{4\sin\theta}}$$

where  $\omega$  is the as-printed track width, d is the drop diameter,  $\theta$  is the contact angle, p is the spacing of adjacent droplets. This function takes account of the contact angle, the droplet diameter and spacing between two droplets. As a first approximation, to increase resolution, one has to increase the contact angle or spacing between two droplets. However, this entails inherent limitations as it cannot be repeated indefinitely. Beyond a certain point the printed line becomes unstable [3, 4]. Another solution consists in diminishing the droplet diameter; the latter depending on the nozzle diameter; in this case one is limited by the nozzle fabrication technology. However a number of methods have been studied to produce smaller droplets than the ejection nozzle hole diameter [5], but the implementation is sometimes difficult to address.

In this paper, three types of systems for which patents have been filed are presented. The first system based on helium flow injection allows the substrate temperature to be decreased during printing and to improve line resolution. A second system features a helium flow injected through use of a venturi-like design. It exhibits the same performance as the first system with the additional advantage of increasing droplet velocity without increasing the droplet diameter. The third system with localized extraction absorbs the gas emitted during solvent evaporation as well as the solid particles likely to be generated during evaporation. This system is equally used to enhance resolution.

### 2. EXPERIMENTAL RESULTS

To validate our equipment, we used an ethylene glycolbased ink with ZnO nanoparticles (10% in weight). Ethylene glycol was selected because of its high boiling point (198°C) which allows synthesis of inks which will not easily dry at the end of the ejection nozzle and therefore will not cause clogging during stop phases. But the disadvantage of working with a solvent at high boiling point involves a low writing velocity in order to allow the evaporation of solvent; in our case, the writing speed was fixed for all the operations at 0,4. 10<sup>-3</sup> m/sec. To achieve suspension of ZnO nanoparticles in ethylene glycol, there is no need to add a surfactant. Thus a deposition containing mainly pure ZnO is obtained following drying, supporting the fabrication of devices like gas sensors [6,7]. An Altatech equipment fitted out with a single nozzle from MicroFab is used.

## 2.1 Use of a system without droplet acceleration

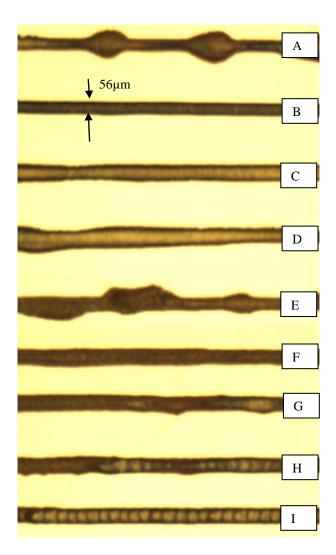


Figure 1: Optical picture of ZnO nanoparticles deposited on gold layer at different temperatures. Contact angle  $40^{\circ}$ ; diameter of the nozzle 50µm; distance between two droplets 50µm.

The helium flow is injected at a rate of 300ml to 1,100ml per minute. Below 280ml per minute, the benefit of helium disappears. Between 300ml and 1,100ml per minute no improvement in terms of resolution, drying temperature or printing instability can be noticed. Figure 1 shows the resolution obtained with ZnO deposited on a substrate heated at 65°C: (A) without helium injection; (B) with helium injection (370ml/min); (C) with injection of nitrogen (370ml/min). Note that the line printed in (C) is thinner than in (A), but wider than in (B). In (B) the diffusion rate of the ethylene glycol vapour under helium atmosphere occurs faster than in air or nitrogen, leading to a higher evaporation rate.

The phenomenon associated with evaporation has been investigated and reported in the literature [8]. Starting from lines (D) to (I), the helium flow has been suppressed while the substrate temperature was gradually increased; (D:70°C); (E:85°C); (F:90°C); (G:95°C); (H:100°C). Up to line F, it can be noticed with the observation camera fitted onto our machine that ethylene glycol evaporates within a few seconds following deposition. In H, nothing occurs; in I (105°C), the annular structure of the deposition is typical of a rapid evaporation featuring deposition inhomogeneity. It can be considered that lines G and H best correspond to the aspect of line B, although the particle distribution seems less good. In this example, the temperature gain obtained with the use of helium is between 30°C and 35°C.

## **2.2** Use of a venturi-type system with droplet acceleration

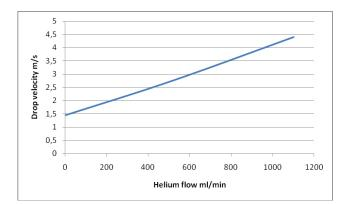


Figure 2: Droplet velocity vs helium flow with the venturi system.

A venturi-type system has been added at the outlet of the ejection nozzle. The results in terms of temperature or resolution are identical to those given by the previous system. On the other hand, we can increase the droplet velocity by increasing the helium output as shown in Figure 2. Thus this system enables us to increase droplet velocity without increasing the diameter as in the case of a voltage increase in the piezoelectric actuator. This is well accounted for in the literature [2].

The benefit of a higher velocity lies in having more spacing between the ejection nozzle and the substrate with no loss of resolution, and being able to print on high-aspect ratio substrates.

In our example of Fig. 3 for a 20 Volt excitation voltage of the piezoelectric actuator the droplet diameter is  $51\mu m$  with a velocity of 1.5m/s. To obtain a velocity of 4.5m/s, a 40 Volt excitation is needed. In this case a droplet with a 60 $\mu m$  diameter will be obtained. With the use of the venturi system, one can keep an excitation voltage of 25 Volts and get a velocity of 4.5 m/s with a helium output of 1,100ml/min.

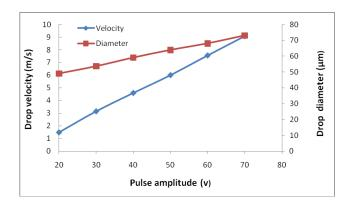


Figure 3: Drop velocity and diameter as a function of piezoelectric excitation voltage for an ink-jet  $50\mu m$  dia. nozzle.

### 2.3 System with gas extraction

Extraction occurs at the outlet of the nozzle or in an annular fashion. Output may range from 500ml/min to 1,000ml/min. The advantage of this system lies in the extraction of gas or solid particles at the time of evaporation preventing the latter particles from settling in the machine environment. Given the high scan on the substrate, evaporation occurs more quickly than without suction; the major output can create a vacuum locally which promotes evaporation. Also a significant gain is achieved in terms of resolution as can be seen in Fig 4 where the three printing methods have been compared.




Figure 4: Comparison between the 3 methods. ZnO nanoparticles deposited on Silicon substrate at  $65^{\circ}$ C; nozzle diameter 50µm; more spacing between two droplets: 50µm; contact angle  $17^{\circ}$ .

(K) without injection of helium and without vacuum; (L) with suction; (M) with injection of helium. In this experimental case, the line width decreases from  $278\mu$ m for a deposition without any system to  $244\mu$ m for a system equipped with localized extraction (D) to  $168\mu$ m for a system fitted out with helium injection.

Helium injection remains more efficient in terms of resolution.

#### **3. CONCLUSIONS**

These new systems, particularly those with helium injection, offer advantages relative to the other systems devoid of such improvements. The print resolution is greatly improved (up to 40% in certain cases). Printing can be performed at a lower temperature and high boiling-point solvents can be employed. Their use can be made compatible with biological molecules or substrates that cannot withstand high temperatures. With the venturi system, one can print with more spacing between the source and the substrate.

Additionally, these improvements greatly simplify the design of these machines. Although the system equipped with an extraction facility does not offer the same resolution performance as systems with a helium injection, it offers the advantage of efficiency protecting operators.

### Acknowledgements

This work has been supported by the French National Agency (ANR) in the frame of its technological Research NANO-INNOV/TR program (NANOCOMM, project N° ANR-09-NIRT-004) and the authors would like to thank Robert Plana, Daniela Dragomirescu and Sebastien Pacchini

### REFERENCES

- Neil Clymer, Shigeru Asaba, "A new approach for understanding dominant design: the case of the inkjet printer"J. Eng. Technol. Manage. 25 (2008) 137-156
- [2] P.J. Smith and all.J. Mater.Sci, "Direct ink-jet printing and low temperature conversion of conductive silver patterns" 2006, 41, 4153-4158
- [3] S.Schiaffino, A.Sonin "Formation and stability of liquid and molten beads on a solid surface" J. Fluid Mech. (1997), Vol.343, pp.95-110
- [4] J.Stringer, B. Derby, "Limits to feature size and resolution in ink jet printing" Journal. of the European Ceramic Society, 29 (2009) 913-918
- [5] Christian Rensch, "Creation of small microdrops" Micro Fab Technologies, Inc Jun 2006
- [6] V. Conedera, P. Yoboue, F. Mesnilgrente, N. Fabre, P. Menini, "Manufacturability of gas sensor with ZnO nanoparticles suspension deposited by ink jet printing

SPIE Photonics West (23-28 Juanary 2010) San Francisco

[7] F. Mesnilgrente ,V.Conedera P. Yoboue , P. Menini , N. Fabre, "Geometric control of inkjet printing features using ethylene glycol and diethylene glycol in

ZnO nanoparticules ink". Nanotech jun. 2010 , Anaheim USA

[8] ] G.J. Dunn, and all, "A mathematical model for the evaporation of a thin sessile liquid droplet: comparison between experiment and theory" Colloids and Surfaces A. 323 (2008) 50-55