

# Domain Meissner state and spontaneous vortex-antivortex generation in the ferromagnetic superconductor EuFe 2 (As 0.79 P 0.21) 2

Vasily V Stolyarov, Ivan S Veshchunov, Sergey Yu Grebenchuk, Denis S Baranov, Igor A Golovchanskiy, Andrey G Shishkin, Nan Zhou, Zhixiang Shi, Xiaofeng Xu, Sunseng Pyon, et al.

# ▶ To cite this version:

Vasily V Stolyarov, Ivan S Veshchunov, Sergey Yu Grebenchuk, Denis S Baranov, Igor A Golovchanskiy, et al.. Domain Meissner state and spontaneous vortex-antivortex generation in the ferromagnetic superconductor EuFe 2 (As 0.79~P~0.21) 2. Science Advances , 2018, 4 (7), pp.eaat1061. 10.1126/sciadv.aat1061. hal-01859202

# HAL Id: hal-01859202

https://hal.science/hal-01859202

Submitted on 21 Aug 2018

**HAL** is a multi-disciplinary open access archive for the deposit and dissemination of scientific research documents, whether they are published or not. The documents may come from teaching and research institutions in France or abroad, or from public or private research centers. L'archive ouverte pluridisciplinaire **HAL**, est destinée au dépôt et à la diffusion de documents scientifiques de niveau recherche, publiés ou non, émanant des établissements d'enseignement et de recherche français ou étrangers, des laboratoires publics ou privés.



#### **PHYSICS**

# Domain Meissner state and spontaneous vortex-antivortex generation in the ferromagnetic superconductor EuFe<sub>2</sub>(As<sub>0.79</sub>P<sub>0.21</sub>)<sub>2</sub>

Vasily S. Stolyarov<sup>1,2,3,4,5</sup>\*, Ivan S. Veshchunov<sup>1,6</sup>, Sergey Yu. Grebenchuk<sup>1</sup>, Denis S. Baranov<sup>1,2,7</sup>, Igor A. Golovchanskiy<sup>1,3</sup>, Andrey G. Shishkin<sup>1,2</sup>, Nan Zhou<sup>8</sup>, Zhixiang Shi<sup>8</sup>, Xiaofeng Xu<sup>9</sup>, Sunseng Pyon<sup>6</sup>, Yue Sun<sup>6,10</sup>, Wenhe Jiao<sup>11</sup>, Guang-Han Cao<sup>11</sup>, Lev Ya. Vinnikov<sup>2</sup>, Alexander A. Golubov<sup>1,12</sup>, Tsuyoshi Tamegai<sup>6</sup>, Alexander I. Buzdin<sup>13,14</sup>, Dimitri Roditchev<sup>7</sup>\*

The interplay between superconductivity and magnetism is one of the oldest enigmas in physics. Usually, the strong exchange field of ferromagnet suppresses singlet superconductivity via the paramagnetic effect. In EuFe<sub>2</sub>(As<sub>0.79</sub>P<sub>0.21</sub>)<sub>2</sub>, a material that becomes not only superconducting at 24.2 K but also ferromagnetic below 19 K, the coexistence of the two antagonistic phenomena becomes possible because of the unusually weak exchange field produced by the Eu subsystem. We demonstrate experimentally and theoretically that when the ferromagnetism adds to superconductivity, the Meissner state becomes spontaneously inhomogeneous, characterized by a nanometer-scale striped domain structure. At yet lower temperature and without any externally applied magnetic field, the system locally generates quantum vortex-antivortex pairs and undergoes a phase transition into a domain vortex-antivortex state characterized by much larger domains and peculiar Turing-like patterns. We develop a quantitative theory of this phenomenon and put forth a new way to realize superconducting superlattices and control the vortex motion in ferromagnetic superconductors by tuning magnetic domains—unprecedented opportunity to consider for advanced superconducting hybrids.

Copyright © 2018
The Authors, some rights reserved; exclusive licensee
American Association for the Advancement of Science. No claim to original U.S. Government Works. Distributed under a Creative
Commons Attribution
NonCommercial
License 4.0 (CC BY-NC).

#### INTRODUCTION

The internal exchange energy in ferromagnets is usually significantly larger than the condensation energy of conventional superconductivity. Consequently, strong exchange fields destroy singlet Cooper pairs via the paramagnetic and orbital effects (1), making the coexistence of ferromagnetism and superconductivity a very rare phenomenon. Only a triplet superconductivity could coexist with a strong ferromagnetism—a situation expected in ferromagnetic (FM) superconductors  $UGe_2$ , URhGe, and UCoGe (2), in which the FM transition temperature  $T_{\rm FM}$  is substantially higher than the superconductivity appears in these compounds when a strong FM order already exists, resulting in the absence of the Meissner phase and in a domain structure of the vortex phase, as recently discovered by scanning superconducting quantum interference device (SQUID) microscopy in UCoGe (3). Consequently, the transition into the SC

<sup>1</sup>Moscow Institute of Physics and Technology (State University), Dolgoprudny, Moscow 141700, Russia. <sup>2</sup>Institute of Solid State Physics, Russian Academy of Sciences, Chernogolovka, Moscow 142432, Russia. <sup>3</sup>National University of Science and Technology MISiS, Moscow 119049, Russia. <sup>4</sup>Fundamental Physical and Chemical Engineering Department, Moscow State University, Moscow 119991, Russia. <sup>5</sup>Solid State Physics Department, Kazan Federal University, Kazan 420008, Russia. <sup>6</sup>Department of Applied Physics, University of Tokyo, 7-3-1 Hongo, Bunkyo-ku, Tokyo 113-8656, Japan. <sup>7</sup>Laboratoire de Physique et d'Etude des Materiaux, UMR8213, École supérieure de physique et de chimie industrielles de la Ville de Paris, Paris Sciences et Lettres Research University, Institut des NanoSciences de Paris-Sorbonne Universite, 10 rue Vauguelin, 75005 Paris, France. 8School of Physics and Key Laboratory of MEMS of the Ministry of Education, Southeast University, Nanjing 211189, China. Department of Physics, Changshu Institute of Technology, Changshu 215500, China. <sup>10</sup>Institute for Solid State Physics, The University of Tokyo, Kashiwa 277-8581, Japan. <sup>11</sup>Department of Physics, Zhejiang University, Hangzhou 310027, China. <sup>12</sup>Faculty of Science and Technology and MESA+ Institute of Nanotechnology, University of Twente, 7500 AE Enschede, Netherlands. <sup>13</sup>University Bordeaux, Laboratoire Ondes et Matière d'Aquitaine, F-33405 Talence, France. <sup>14</sup>Department of Materials Science and Metallurgy, University of Cambridge, CB3 0FS Cambridge, UK.

\*Corresponding author. Email: stoliarov.vs@mipt.ru (V.S.S.); dimitri.roditchev@espci.fr (D.R.)

state at  $T_{\rm c} \ll T_{\rm FM}$  does not significantly influence the already "frozen" FM domain structure. On the contrary, in EuFe<sub>2</sub> $(As_{0.79}P_{0.21})_2$ , the superconductivity, associated with Fe-3d electrons and induced by the chemical pressure of P atoms, occurs above the temperature of the long-range FM ordering of Eu-4f spins,  $T_C > T_{FM}$  (see Fig. 1, A to C). Below  $T_{\rm FM}$ , the two orders coexist (4–8). It is precisely the competition between them that results in unprecedented SC phases with internal spatial structure at nanoscale, as we show below. In this context, the FM transition in EuFe<sub>2</sub>(As<sub>0.79</sub>P<sub>0.21</sub>)<sub>2</sub> below its SC critical temperature (see Fig. 1, A to C) is of great interest. The condition  $T_{\rm FM}$  <  $T_{\rm c}$  offers a unique opportunity to explore the influence of superconductivity on a weak emergent ferromagnetism at  $T \lesssim T_{\rm FM}$  and to follow the interplay between the two orders with temperature. To make ferromagnetism and superconductivity coexist at nanoscale, the paramagnetic effect should be switched off. In P-doped EuFe<sub>2</sub>As<sub>2</sub> (the structure of the compound is presented in Fig. 1A), the superconductivity emerges in-between the Eu layers and is induced by the chemical pressure of P atoms on the sublattice (see the phase diagram in Fig. 1B). The superconductivity is associated with Fe-3d electrons and the FM response with the long-range ordering of Eu-4f spins [similar Eu-free compounds  $BaFe_2(As_{1-x}Ni_x)$  and  $BaFe_2(As_{1-x}Ni_x)$  are not FM (9, 10)]; the triplet character of superconductivity is quite improbable. Rather, a very weak exchange interaction between Eu atoms and conducting electrons could be a more plausible explanation (11-14). On this stage of development, the triplet superconductivity in EuFe<sub>2</sub>(As<sub>0.79</sub>P<sub>0.21</sub>)<sub>2</sub> cannot be completely ruled out. However, as compared to all known triplet superconductors, the compound is characterized by very high critical temperature. Moreover, all experimental observations of the present work find the theoretical explanation without any need for a hypothesis on the triplet nature of Cooper pairs. In this case, the main mechanism of the interplay between the two orders is the orbital effect.

Here, we explore the interplay at nanoscale between superconductivity and emerging magnetism in EuFe<sub>2</sub>(As<sub>0.79</sub>P<sub>0.21</sub>)<sub>2</sub> by

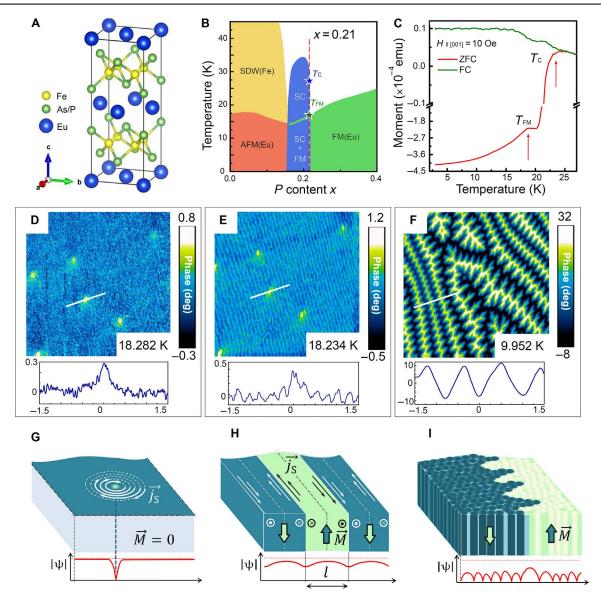


Fig. 1. Coexistence of superconductivity and ferromagnetism in EuFe<sub>2</sub>(As<sub>0.79</sub>P<sub>0.21</sub>)<sub>2</sub>. (A) Atomic structure of the material. (B) Phase diagram of EuFe<sub>2</sub>(As<sub>1-x</sub>P<sub>x</sub>) as a function of P/As substitution. Vertical red dashed line marks the P content x = 0.21 of the studied samples. The stars denote the FM transition temperature  $T_{\rm FM}$  and SC critical temperature  $T_{\rm C}$ ,  $T_{\rm FM} < T_{\rm C}$ . (C) Zero magnetic field cooled (ZFC; red line) and 10 Oe field cooled (FC; green line) magnetization curves. The onsets of superconductivity  $T_{\rm C}$  and of ferromagnetism  $T_{\rm FM}$  are marked by red arrows. emu, electromagnetic unit. (D to F) Local magnetic MFM maps acquired at the same sample area  $8 \, \mu \text{m} \times 8 \, \mu \text{m}$  at  $T = 18.28 \, \text{K}$ ,  $T = 18.23 \, \text{K}$ , and  $T = 9.95 \, \text{K}$  in zero magnetic field. They demonstrate, respectively, a conventional Meissner state at  $T_{\rm FM} < T < T_{\rm C}$ , striped DMS discovered in a temperature range of 17.80 K <  $T < 18.25 \, \text{K}$ , and a domain vortex state revealed below  $T = 17.2 \, \text{K}$ . (G to I) Schematic views (not to scale) of the three discovered phases in (D) to (F). White arrows in (G) depict the vortex currents; white and black arrows in (H) depict the Meissner currents inside the Meissner domains; white and black dashed lines in (H) define vertical planes at the centers of FM domains, where Meissner currents are zero. Bold arrows mark the magnetization direction. Red solid lines define spatial evolution of the SC order parameter  $|\psi(\vec{r})|$  in the three states; red dashed lines depict  $|\psi_0(T)|$ —the maximum possible value of the order parameter at a given temperature (see explanations in the text).

low-temperature magnetic force microscopy (MFM) (see the Supplementary Materials). Single crystals of EuFe<sub>2</sub>(As<sub>0.79</sub>P<sub>0.21</sub>)<sub>2</sub> were grown using a self-flux method. The sample synthesis, chemical composition, structure, transport, and magnetic properties, preparation for experiments, as well as the details of the MFM experiments are presented in the Supplementary Materials. The global magnetic response of the system (Fig. 1C) witnesses the superconductivity and the ferromagnetism to establish at the expected temperatures  $T_{\rm FM}\approx 19~{\rm K} < T_{\rm c}\approx 24~{\rm K}$ .

### **RESULTS**

# Main experimental discoveries

Local MFM maps presented in Fig. 1 (D to F) summarize our discovery (full set of data is available in the Supplementary Materials). The maps were acquired at the same 8  $\mu$ m  $\times$  8  $\mu$ m region of the sample while cooling it in zero applied magnetic field. These maps are representative of the three temperature regions of the explored phase diagram:  $T_{\rm FM} \lesssim T < T_{\rm c}, \ T \lesssim T_{\rm FM} < T_{\rm c}$  and  $T < T_{\rm FM} < T_{\rm c}$ . Above FM transition, the Meissner state in Fig. 1D is homogeneous,

as expected for a conventional superconductor. Below  $T_{\rm FM}$ , the Meissner state becomes spontaneously striped (Fig. 1E), characterized by the domain width l = 100 to 200 nm (inset in Fig. 1E). This domain Meissner state (DMS) lasts in a narrow temperature region ~1 K just below  $T_{\rm FM}$ . At temperatures below 17 K, a new phase—a domain vortex-antivortex state (DVS)—is observed (Fig. 1F). It is characterized by large domain widths  $l \sim 350$  nm (inset in Fig. 1F) and by up to 40 times stronger magnetic contrast. The first-order phase transition from DMS to DVS is rather complex. It is accompanied by a spontaneous vortex-antivortex (V-AV) generation at FM domain walls, filling of oppositely polarized FM domains with vortex and antivortex networks, and subsequent transformation of linear narrow DMS domains into enlarged interpenetrating DVS pattern. We not only studied this phase transition in detail, both experimentally and theoretically, but also explored the DVS phase down to 5 K, where the FM subsystem strongly dominates the total response.

Understanding the featureless map in Fig. 1D is straightforward, as the Meissner state of nonmagnetic superconductors is expected to be spatially homogeneous. As also expected, a few bright spots were observed in this map, which are magnetic signatures of individual Abrikosov vortices trapped in the sample at the SC transition, due to the residual external magnetic field (estimated to ~0.5 Oe). In our experiments, we used these vortices and other defects as location markers, which enabled us to probe the same region of the sample at all temperatures during several months' period of the nonstop MFM study. Remarkably, when the temperature is lowered by only 50 mK, the map in Fig. 1E acquired at T = 18.23 K reveals a striped magnetic pattern—a fingerprint of a spatially inhomogeneous magnetic DMS. The striped pattern of the DMS reversibly disappears (appears) upon heating (cooling) the sample in a narrow temperature window around  $T_{\rm FM}$ , yet it is not reproduced exactly at each temperature cycling. Thus, the DMS phase is linked to the onset of the FM order. The schematic drawings in Fig. 1 (G to I) depict the underlying nature of the observed phases. Above the FM transition, the Meissner state is conventional, characterized by a spatially homogeneous order parameter  $\psi$  (r) = const (Fig. 1G). The order parameter is only locally depleted in the trapped Abrikosov vortex cores on the scale  $\sim 2\xi$ , where  $\xi$  is the SC coherence length,  $\xi \simeq 5$  to 10 nm in EuFe<sub>2</sub>(As<sub>0.79</sub>P<sub>0.21</sub>)<sub>2</sub>. The MFM is not sensitive to these tiny vortex cores; it probes the magnetic footprint of the vortex on a scale of the London penetration depth  $\lambda$ (~350 nm). The homogeneous Meissner state corresponds to the minimum of the free energy of the conventional SC system above  $T_{\rm FM}$ . When the FM order sets in, the situation changes dramatically, as the FM subsystem generates magnetic domains (Fig. 1H). The SC subsystem reacts on the emerging magnetic induction by generating screening Meissner currents. This increases the kinetic energy of the SC subsystem and causes depairing, resulting in a local reduction of the SC order parameter. Theoretically, the situation was first addressed by Krey (15) who noted that the interaction between magnetic induction and superconductivity may strongly influence the FM properties and even cause an intrinsic domain generation. Precisely, the Meissner state of such an FM superconductor should be spatially inhomogeneous and should consist of intrinsic Meissner domains forming a DMS (see Fig. 1, E and H) (15). This DMS should have a narrow domain width  $l_{DMS}$ , which is shorter than not only the penetration depth but also the intrinsic domain width  $l_N$  of the same FM material in the absence of superconductivity. Later on, Fauré and Buzdin (16) and Dao et al. (17) predicted that the demagnetization effect should lead to the additional shrinkage of the DMS. This would

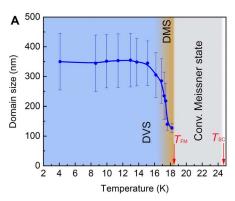
correspond to the experimentally revealed short-period DMS in Fig. 1E. Because  $l < \lambda$  (T) in our sample, the Meissner screening in each domain is not perfect, and the MFM contrast in Fig. 1E can be seen as a superposition of the magnetic field due to FM domains weakened by a partial diamagnetic effect of Meissner currents. With lowering temperature, the MFM contrast of the DMS increases owing to the rising magnetization of FM domains. A remarkable effect of the DMS is the quasi-periodic modulation of the SC order parameter (Fig. 1H) due to the depairing effect of Meissner screening currents flowing along domain walls. This opens interesting perspectives that are discussed in the final section of the paper.

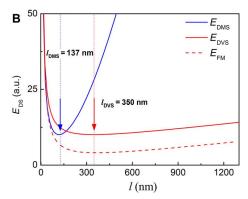
## **Domain Meissner state**

The DMS exists in  $EuFe_2(As_{0.79}P_{0.21})_2$  in a narrow temperature range,  $17.80 \text{ K} \lesssim T_{\text{DMS}} \lesssim 18.25 \text{ K}$ . Inside the DMS phase, the domain width is  $l_{\rm DMS}$  = (120 to 140) nm (Fig. 2A). This is not only much shorter than the sample thickness  $d_{\rm F} \sim 12 \,\mu{\rm m}$  but also shorter than the zerotemperature penetration depth  $\lambda(0) \sim 350$  nm of EuFe<sub>2</sub>(As<sub>0.79</sub>P<sub>0.21</sub>)<sub>2</sub>, in agreement with theoretical anticipations (15-17). The narrow DMS period and its smooth temperature evolution are the consequence of the competition between the emerging FM order and subsequent SC screening, both contributing to the total energy  $E_{DMS}$  of the DMS phase. In thin non-SC ferromagnets, the equilibrium domain width  $l_{\rm N}$  originates from the energy balance between the magnetic induction energy, which tends to create alternating FM domains, and the energy cost of the domain walls  $M^2 \tilde{w}$  per unit surface, where M and  $\tilde{w}$  are the magnetization and the effective width of the domain wall, respectively (18). As a result, the total energy  $E_{\rm FM}$  of the FM state is a function of the domain width; it has a shallow minimum at  $l_{\rm N}$  (Fig. 2B). The equilibrium FM domain width  $l_{\rm N}$  is linked to  $d_{\rm F}$ and  $\tilde{w}$  as  $l_N \simeq \sqrt{d_F \tilde{w}}$  (16) (exact relation is available in the Supplementary Materials) and usually lies in the range of 0.5 to 10 μm. In our case, however, the FM subsystem is magnetically coupled to the SC one, making the energy balance more subtle. While having too narrow domains ( $\ll l_N$ ) makes the FM energy very high, enlarging domains rapidly increases magnetic and kinetic energy contributions because of screening Meissner currents [see  $E_{DMS}(l)$  plot in Fig. 2B] (16, 19). The thermodynamically stable state corresponds to the minimum in  $E_{DMS}(l)$ ; it occurs at a significantly shorter domain width,  $l_{\rm DMS} < l_{\rm N}$ . Precise calculations using known  $T_{\rm DMS}$ ,  $\lambda$ , and  $d_{\rm F}$  (see the Supplementary Materials) give the equilibrium  $l_{DMS} = 137$  nm, that is, close to the experimentally found DMS domain width. Moreover, because  $E_{\rm DMS}$  depends on  $\lambda$  and  $l_{\rm N}$ , both  $E_{\rm DMS}$  and  $l_{\rm DMS}$  evolve with temperature. In superconductors,  $\lambda(T) \simeq \lambda(0)(1 - (T/T_c)^4)^{-1/2}$ . In ferromagnets just below the Curie temperature, the domain walls are linear (20); when temperature lowers, the energy of the linear domain walls increases as  $\sim (T_{\rm FM} - T)^{1/2}$  and results in  $l_{\rm N}(T)$ . These  $\lambda(T)$ and  $l_N(T)$  dependencies are reflected in  $l_{DMS}(T)$ ; they are nicely captured by the experiment.

#### First-order transition into DVS

As the temperature is further lowered, the magnetic moments produced by the FM subsystem in each domain increase. When the local moment generated by a domain exceeds  $H_{\rm C1}$  significantly, the SC subsystem would transit to a vortex state (Fig. 11). However, a conventional vortex phase is impossible because, in the absence of the external magnetic field, the global magnetization is zero. Rather, the first-order transition into a spontaneous V-AV state was predicted (19, 21), when the FM domains carry vortex lattices of opposite polarities.





**Fig. 2. Energy of the domain phases in EuFe**<sub>2</sub>( $As_{0.79}P_{0.21}$ )<sub>2</sub>. (A) Temperature evolution of the domain widths extracted from MFM maps (the error bars represent the variations of the domain period over the studied sample area). Domains appear just below  $T_{\rm FMr}$  marking a transition from a conventional Meissner state to the DMS. Inside the DMS phase, the domain width slightly increases with lowering temperature. Around T = 17.5 K, the DMS/DVS phase transition takes place; the domain width rapidly increases. Below T = 15 K, deep in the DVS phase, the domain width is almost constant. (B) Total energy of the DMS  $E_{\rm DMS}$  (blue curve), of the DVS  $E_{\rm DVS}$  (red curve), and of the corresponding non-SC FM phase  $E_{\rm FM}$  (dashed curve) as a function of the domain width I at DMS/DVS transition. The calculation is done for T = 18 K and  $\lambda(T)$  420 nm (see the Supplementary Materials). In the DMS phase, the minimum energy corresponds to I = 137 nm and, in the DVS phase, to I = 350 nm, in agreement with the experiment. a.u., arbitrary units.

In the limit of a dense vortex lattice, the energy  $E_{\rm DVS}$  of this new DVS differs from  $E_{\rm FM}$  only by the vortex lattice energy:  $E_{\rm DVS} \simeq E_{\rm FM} + M\,H_{\rm cl}\,d_{\rm F}$  (see Fig. 2B). Within this approximation, the equilibrium domain width in the DVS phase,  $l_{\rm DVS} = l_{\rm N}$ , that is, significantly larger than  $l_{\rm DMS}$ . A simplified picture here is that, deep inside the DVS phase, the vortex magnetism compensates the Meissner diamagnetism. This compensation leaves the ferromagnetism to decide alone the width of the domains. That is why the equilibrium width  $l_{\rm DVS} \simeq l_{\rm N}$ , that is, as it would be in a case of a non-SC FM sample. Experimentally, we found that, at the DMS/DVS transition, the domain width rapidly increases (Fig. 2A). At low temperatures, that is, deep in the DVS, the domains are large, and their width  $l_{\rm DVS} \simeq 350$  nm does not vary significantly below 15 K.

We now follow the essential steps of the phase transition from DMS to DVS, which are presented in Fig. 3. In these maps, trapped Abrikosov vortices are surrounded by dashed circles. The onset of the transition takes place at T = 17.8 K, 1 K below  $T_{\rm FM}$ , when new magnetic objects start to appear (follow the evolution from Fig. 3A to Fig. 3B, etc.). New objects are revealed as pairs of tiny dark and bright spots (surrounded by yellow circles). These pairs of spots are identified as locally generated V-AV pairs. They are never observed in the maps at  $T > T_{\text{FM}}$ . The magnetic contrast of the emerging V-AV pairs is significantly lower than that of single Abrikosov vortices, because, at nucleation, the V-AV distance is of the order of the effective width of the domain wall,  $\tilde{w} \ll \lambda$ , and their oppositely directed magnetic fluxes partially cancel each other. Remarkably, the V-AV pairs nucleate systematically at locations where the SC order parameter is additionally weakened, such as normal cores of individual vortices or "Y"-shaped domain dislocations at which the "current crowding" effect at sharp turns (22) causes depairing and subsequent reduction of SC order parameter.


### Local V-AV generation at the transition

The principal reason why the V-AV pairs generate, thus destroying DMS, resides in a continuous increase of the kinetic energy of Cooper pairs due to Meissner currents inside each FM domain as temperature is lowered and the magnetic moment inside each domain increases. At some temperature, the creation of vortices in a domain becomes energetically favorable. At the same moment, the appearance of antivortex

becomes favorable in FM domains of the opposite polarity. Moreover, owing to peculiar distribution of Meissner currents in the DMS phase (Fig. 1H), the superconductivity at the domain walls is substantially weakened. Large screening currents circulate along the domain walls. Their amplitude (in the limit  $l \ll \lambda$ ) is  $j_{\text{wall}} = cMl/(6\lambda^2)$  (16). Because, in our case,  $l \simeq 0.5\lambda$ , these currents can be strong, comparable to the critical current density  $j_c$ 

$$\frac{j_{\text{wall}}}{j_{\text{c}}(T)} = \frac{2\pi}{3} \frac{M}{H_{\text{c}}} \frac{l}{\lambda}$$

where  $H_c$  is the thermodynamic critical field. As a result, the SC order parameter at the domain wall  $\psi_{\text{wall}}$  is reduced compared to the maximum order parameter  $\psi_0(T)$  at the same temperature,  $(\psi_0(T) - \psi_{\text{wall}})/$  $\psi_0(T) \sim j_{\text{wall}}/j_c$ ; the effect is depicted in Fig. 1H. Therefore, the peculiar geometry of the DMS phase offers a unique opportunity to nucleate V-AV cores locally at domain walls at a reduced energy cost. The presence of defects only facilitates the local V-AV nucleation. The simultaneous nucleation of V-AV pairs does not modify the total angular momentum of the system; this makes local V-AV generation topologically permitted. The experimentally demonstrated V-AV generation is at variance with the vortices in conventional superconductors, which carry a net angular momentum and nucleate at macroscopically distant sample edges. Therefore, the DMS/DVS transition is microscopically different from Meissner-to-vortex phase transitions in nonmagnetic superconductors. From the MFM maps in Fig. 3 (D to I), it is straightforward that the V-AV nucleation is followed by their separation and penetration into the oppositely oriented FM domains, where their presence reduces the total currents and the corresponding kinetic energy (the detailed scenario of V-AV nucleation is available in the Supplementary Materials) (23). Penetrating vortices and antivortices locally distort the quasi-one-dimensional order of the Meissner domains. As new V-AV pairs continue to nucleate at the locations where the SC order parameter is weakened, new domains filled with vortices appear. Once nucleated, the vortex domains proliferate (Fig. 3, I to L). Rapidly, several vortex domains nucleate at the locations where V-AV pairs are already present. Similar to Meissner domains, these new domains also have a quasi-one-dimensional topology, yet they are larger



**Fig. 3. Spontaneous V-AV generation and domain structure evolution at DMS/DVS transition.** (**A** to **K**) Local magnetic MFM maps acquired in a narrow temperature window  $\Delta T \approx 0.6$  K from T = 17.86 K (A) to T = 17.25 K (K) in the same sample area 8 μm × 8 μm as in Fig. 1 (D to F). Pinned Abrikosov vortices are marked with dashed circles. Yellow arrows point to specific locations (Y-shaped dislocations of the domain structure, trapped Abrikosov vortices, newly nucleated V-AV pairs, etc.) that work as nucleation sites for V-AV pairs; the latter are surrounded by yellow circles in the following maps (see explanation in the main text). Already existing and growing V-AV clusters are marked by white ellipses. In (I) to (K), DMS and DVS coexist. (**L**) A map acquired at 16.53 K already resembles the low-temperature DVS of Fig. 1F. (**M** to **O**) Zoomed images on the upper region of the maps (A) to (C), showing single V-AV pair nucleation at a Y dislocation. (**P**) Once created, vortex and antivortex separate and serve as secondary nucleation centers for other V-AV pairs. The contrast in (M) to (P) was optimized for better visibility.

and have a complex internal structure. Because the propagation of the vortex domains is mainly parallel to the existing DMS domain walls, at some moment, a mixed phase is realized, consisting of alternating DMS and DVS clusters (Fig. 3, I to K). As the temperature lowers, new V-AV regions appear, and the DVS phase proliferates and finally occupies all available space. Note that, in Fig. 3, the contrast of each map is optimized for clarity, but the real contrast of the DVS increases at low temperatures and becomes approximately 30 times larger than the contrast of the DMS phase.

# Spatial structure of the DVS

Deeply inside the DVS, we observed a puzzling fine structure of the vortex domains (Fig. 1F). This structure is not captured by the existing theories (15, 19) that consider only straight domain boundaries and, consequently, do not account for the internal structure of the DVS. There could be several mechanisms leading to such a complex DVS. The first to consider is the intrinsic domain structure of the ferromagnet, which is masked in the DMS but is recovered deep in the DVS. Many FM materials, especially when put in the form of thick samples, adopt such complex geometries (24). The second mechanism

could involve an attractive interaction between vortices and antivortices of neighboring domains. This interaction tends to minimize V-AV distance and could also lead to the vortex and antivortex domain interpenetration and zigzagging domain walls in the DVS phase via vortex-domain coupling (25). Both these microscopic mechanisms are similar in that they locally promote a given order that is inhibited on a larger scale, similar to the Turing's mechanisms of the pattern formation by the reaction of two substances with different diffusion rates (26) or patterns in biology stabilized by local activator and lateral inhibitor processes (27). The present solid-state counterpart is even richer as it involves two competing orders, each having its own "activation" and "inhibition" scales, although its evolution can be simply tuned by temperature. Third, in several weakly disordered superconductors, the avalanche dynamics of the vortex penetration led to a dendrite-like vortex clusters (28, 29), similar to "fractal" DVS domains that we observed here. Thus, the dynamic nature of the observed interpenetrating domains in DVS cannot be excluded. Moreover, because the minimum in  $E_{DVS}(l)$  is very shallow (see Fig. 2B), all above mentioned mechanisms could, in principle, destabilize the straight domain structure.

#### **CONCLUSION**

Finally, we experimentally revealed the existence of a new Meissner phase—the magnetic DMS and the subsequent first-order transition into the DVS in the FM superconductor EuFe<sub>2</sub>(As<sub>0.79</sub>P<sub>0.21</sub>)<sub>2</sub>. We also demonstrated the local generation of V-AV pairs directly inside this material. These phenomena should be common to weak FM superconductors with  $T_{\rm FM} < T_c$ , as in Eu(Fe<sub>0.91</sub>Rh<sub>0.09</sub>)<sub>2</sub>As<sub>2</sub>, for instance (30). They enable one to anticipate several interesting effects. In the DMS, the quasi-one-dimensional modulation of the SC order parameter should lead to the angular anisotropy of critical currents. This modulation and resulting anisotropy could thus be simply controlled by temperature. By applying an external magnetic field, the Abrikosov vortex penetration and their guided motion inside the crystal along FM domains of a given polarity can also be controlled. Near DMS/DVS transition, external currents could be applied to generate, on demand, and manipulate individual V-AV pairs. All these effects could be exploited in advanced SC hybrids. At the present stage, however, the narrowness of the discovered DMS phase and the sharpness of the DMS/DVS transition would complicate the use of such hybrids. The search for novel FM superconductors (31) is therefore urgently required.

#### **MATERIALS AND METHODS**

Single crystals of  $EuFe_2(As_{0.79}P_{0.21})_2$  were grown using a self-flux method (8). The actual chemical composition of the studied samples was determined using energy-dispersive x-ray analysis on Carl Zeiss Supra 50VP scanning electron microscope. The FM superconductivity of  $EuFe_2(As_{0.79}P_{0.21})_2$  was verified by performing ZFC and FC M(T) magnetization cycles on a commercial SQUID magnetometer (MPMS-XL5, Quantum Design).

Atomic force microscopy (AFM) and MFM were performed using an attocube attoDRY 1000 closed-cycle cryogenic microscope with a base temperature of 4 K, supplied with a SC magnet up to 9 T. CoCr-coated silicon probes with a resonance frequency of 87 kHz, a spring constant of 2.8 N/m, and coercivity of 1400 Oe (MESP, Bruker) were used. The probes were magnetized at T = 30 K and H = 2000 Oe. All AFM/MFM images were taken in He buffer gas at pressure P =0.5 mbar and at temperature that varied from 4 to 30 K, with the temperature stabilized within ±0.3 mK. Before MFM imaging, the EuFe<sub>2</sub>(As<sub>0.79</sub>P<sub>0.21</sub>)<sub>2</sub> single crystals were cleaved in air and placed on the MFM sample holder with an out-of-plane c axis perpendicular to the scan directions. Hereinafter, MFM imaging of the domain structure at  $T < T_{FM}$  was performed in a dual-pass mode when, first, the topography was recorded along a single line in the tapping mode, after which the tip was raised above the surface and scanned along the same line in a lift mode. In this mode, the tip is lifted by 15 nm above the surface, thus avoiding the distortion of the magnetic structure maps due to the magnetic interaction with MFM tips. In general, the magnetic contrast was observed in both the tapping (amplitude and phase signals) and the lift (phase signal) modes.

#### SUPPLEMENTARY MATERIALS

Supplementary material for this article is available at http://advances.sciencemag.org/cgi/content/full/4/7/eaat1061/DC1

Section S1. Sample characterizations

Section S2. Interplay between superconductivity and ferromagnetism in EuFe<sub>2</sub>(As<sub>0.79</sub>P<sub>0.21</sub>)<sub>2</sub>: Supplementary MFM maps

Section S3. Energy balance between FM and SC states

Section S4. Simultaneous V-AV nucleation at FM domain boundaries

Fig. S1. Resistance temperature dependence.

- Fig. S2. M(H) and  $\chi(T)$  curves acquired on EuFe<sub>2</sub>(As<sub>0.79</sub>P<sub>0.21</sub>)<sub>2</sub> crystal.
- Fig. S3. Full set of images of spontaneous V-AV generation.
- Fig. S4. Full set of maps demonstrating the domain structure evolution at DMS/DVS transition.
- Fig. S5. The total energy of the domain structure  $\widetilde{E}_{\mathrm{DS}}$  in the Meissner and normal states.
- Fig. S6. Schematics of the local V-AV nucleation.

Movie S1. Movie of the local V-AV nucleation and domain structure evolution at DMS/DVS. References (32–38)

#### **REFERENCES AND NOTES**

- L. N. Bulaevskii, A. I. Buzdin, M. L. Kulić, S. V. Panjukov, Coexistence of superconductivity and magnetism theoretical predictions and experimental results. Adv. Phys. 34, 175–261 (1985)
- D. Aoki, J. Flouquet, Ferromagnetism and superconductivity in uranium compounds. J. Phys. Soc. Jpn. 81, 011003 (2012).
- C. Paulsen, D. J. Hykel, K. Hasselbach, D. Aoki, Observation of the Meissner-Ochsenfeld effect and the absence of the Meissner state in UCoGe. Phys. Rev. Lett. 109, 237001 (2012).
- Z. Ren, Q. Tao, S. Jiang, C. Feng, C. Wang, J. H. Dai, G. H. Cao, Z. Xu, Superconductivity induced by phosphorus doping and its coexistence with ferromagnetism in EuFe<sub>2</sub>(As<sub>0.7</sub>P<sub>0.3</sub>)<sub>2</sub>. *Phys. Rev. Lett.* **102**, 137002 (2009).
- H. S. Jeevan, D. Kasinathan, H. Rosner, P. Gegenwart, Interplay of antiferromagnetism, ferromagnetism, and superconductivity in EuFe<sub>2</sub>(As<sub>1-x</sub>P<sub>x</sub>)<sub>2</sub> single crystals. *Phys. Rev. B* 83, 054511 (2011).
- S. Nandi, W. T. Jin, Y. Xiao, Y. Su, S. Price, D. K. Shukla, J. Strempfer, H. S. Jeevan, P. Gegenwart, Th. Brückel, Coexistence of superconductivity and ferromagnetism in P-doped EuFe<sub>2</sub>As<sub>2</sub>. *Phys. Rev. B* 89, 014512 (2014).
- S. Zapf, Optical and magnetization studies on europium based iron pnictides, thesis, University of Stuttgart. Stuttgart. Germany (2015).
- X. Xu, W. H. Jiao, N. Zhou, Y. K. Li, B. Chen, C. Cao, J. Dai, A. F. Bangura, G. Cao, Electronic nematicity revealed by torque magnetometry in EuFe<sub>2</sub>(As<sub>1-x</sub>P<sub>x</sub>)<sub>2</sub>. Phys. Rev. B 89, 104517 (2014).
- R. Zhou, Z. Li, J. Yang, D. L. Sun, C. T. Lin, G.-q. Zheng, Quantum criticality in electron-doped BaFe<sub>2-x</sub>Ni<sub>x</sub>As<sub>2</sub>. Nat. Commun. 4, 2265 (2013).
- Y. Nakai, T. Iye, S. Kitagawa, K. Ishida, H. Ikeda, S. Kasahara, H. Shishido, T. Shibauchi, Y. Matsuda, T. Terashima, Unconventional superconductivity and antiferromagnetic quantum critical behavior in the isovalent-doped BaFe<sub>2</sub>(As<sub>1-x</sub>P<sub>x</sub>)<sub>2</sub>. Phys. Rev. Lett. 105, 107003 (2010).
- A. Pogrebna, T. Mertelj, N. Vujičić, G. Cao, Z. A. Xu, D. Mihailovic, Coexistence of ferromagnetism and superconductivity in iron based pnictides: A time resolved magnetooptical study. Sci. Rep. 5, 7754 (2015).
- I. Nowik, I. Felner, Z. Ren, G. H. Cao, Z. A. Xu, Coexistence of ferromagnetism and superconductivity: Magnetization and Mössbauer studies of EuFe<sub>2</sub>(As<sub>1-x</sub>P<sub>x</sub>)<sub>2</sub>.
   J. Phys. Condens. Matter 23, 065701 (2011).
- T. Goltz, On the electronic phase diagram of Ba<sub>1-x</sub>K<sub>x</sub>(Fe<sub>1-y</sub>Co<sub>y</sub>)<sub>2</sub>As<sub>2</sub> and EuFe<sub>2</sub>(As<sub>1-x</sub>P<sub>x</sub>)<sub>2</sub> superconductors. A local probe study using Mössbauer spectroscopy and muon spin relaxation, thesis, University of Dresden , Dresden, Germany (2015).
- E. Mörsen, B. D. Mosel, W. Müller-Warmuth, M. Reehuis, W. Jeitschko, Mössbauer and magnetic susceptibility investigations of strontium, lanthanum and europium transition metal phosphides with ThCr<sub>2</sub>Si<sub>2</sub> type structure. *J. Phys. Chem. Solids* 49, 785–795 (1988).
- U. Krey, Micromagnetic theory of ferromagnetic superconductors. Int. J. Magn. 3, 65–73 (1972).
- M. Fauré, A. I. Buzdin, Domain structure in a superconducting ferromagnet. Phys. Rev. Lett. 94, 187202 (2005).
- V. H. Dao, S. Burdin, A. Buzdin, Size of stripe domains in a superconducting ferromagnet. Phys. Rev. B 84, 134503 (2011).
- L. D. Landau, E. M. Lifshitz, Electrodynamics of Continuous Media (Pergamon Press, 1984).
- A. I. Buzdin, L. N. Bulaevskii, S. S. Krotov, Magnetic structures in the superconductivity weak-ferromagnetism coexistence phase. Zh. Eksp. Teor. Fiz 85, 678–690 (1983).
- L. N. Bulaevskii, V. L. Ginzburg, Temperature dependence of the shape of the domain wall in ferromagnetics and ferroelectrics. *Zh. Eksp. Teor. Fiz.* 45, 772–779 (1963)
   [Sov. Phys. JETP 18, 530 (1964)].
- L. N. Bulaevskii, A. I. Buzdin, S. S. Crotov, Magnetic structures in the coexistence phase of superconductivity and weak ferromagnetism. Solid State Commun. 48, 719–723 (1983).
- C. Di Giorgio, F. Bobba, A. M. Cucolo, A. Scarfato, S. A. Moore, G. Karapetrov, D. D'Agostino, V. Novosad, V. Yefremenko, M. lavarone, Observation of superconducting vortex clusters in S/F hybrids. Scientific Reports 6, 38557 (2016).
- 23. P. G. de Gennes, Superconductivity of Metals and Alloys (Addison-Wesley, 1989).
- A. Hubert, R. Schäfer, Magnetic Domains. The Analysis of Magnetic Microstructures (Springer-Verlag, 1998), 720 pp.

- V. Vlasko-Vlasov, U. Welp, W. Kwok, D. Rosenmann, H. Claus, A. A. Buzdin, A. Melnikov, Coupled domain structures in superconductor/ferromagnet Nb-Fe/garnet bilayers. Phys. Rev. B 82, 100502 (2010).
- A. M. Turing, The chemical basis of morphogenesis. Philos. Trans. R. Soc. Lond. B Biol. Sci. 237, 37–72 (1952).
- H. Meinhardt, Pattern formation in biology: A comparison of models and experiments. Rep. Prog. Phys. 55, 797 (1992). Printed in the UK
- C. A. Durán, P. L. Gammel, R. E. Miller, D. J. Bishop, Observation of magnetic-field penetration via dendritic growth in superconducting niobium films. *Phys. Rev. B* 52, 75–78 (1995)
- E. Altshuler, T. H. Johansen, Colloquium: Experiments in vortex avalanches. Rev. Mod. Phys. 76, 471–487 (2004).
- W.-H. Jiao, Q. Tao, Z. Ren, Y. Liu, G.-H. Cao, Evidence of spontaneous vortex ground state in an iron-based ferromagnetic superconductor. NPJ Quant. Mater. 2, 50 (2017).
- Y. Liu, Y.-B. Liu, Z.-T. Tang, H. Jiang, Z.-C. Wang, A. Ablimit, W.-H. Jiao, Q. Tao, C.-M. Feng, Z.-A. Xu, G.-H. Cao, Superconductivity and ferromagnetism in hole-doped RbEuFe<sub>4</sub>As<sub>4</sub>. *Phys. Rev. B* 93, 214503 (2016).
- S. Nandi, W. T. Jin, Y. Xiao, Y. Su, S. Price, W. Schmidt, K. Schmalzl, T. Chatterji, H. S. Jeevan, P. Gegenwart, Th. Brückel, Magnetic structure of the Eu<sup>2+</sup> moments in superconducting EuFe<sub>2</sub>(As<sub>1-x</sub>P<sub>x</sub>)<sub>2</sub> with x = 0.19. Phys. Rev. B 90, 094407 (2014).
- A. A. Abrikosov, On the magnetic properties of superconductors of the second group.
   Soviet Physics JETP 5, 1174–1182 (1957); In Russian: Zh. Eksp. i Teor. Fiz. 32, 1442–1452 (1957)
- D. Neubauer, A. V. Pronin, S. Zapf, J. Merz, H. S. Jeevan, W.-H. Jiao, P. Gegenwart, G.-H. Cao, M. Dressel, Optical properties of superconducting EuFe<sub>2</sub>(As<sub>1-x</sub>P<sub>x</sub>)<sub>2</sub>. *Phys. Status Solidi B Basic Solid State Phys.* 254, 1600148 (2017).
- D. Wu, G. Chanda, H. S. Jeevan, P. Gegenwart, M. Dressel, Optical investigations of chemically pressurized EuFe<sub>2</sub>(As<sub>1-x</sub>P<sub>x</sub>)<sub>2</sub>: An s-wave superconductor with strong interband interactions. *Phys. Rev. B* 83, 100503 (2011).
- I. M. Khaymovich, A. S. Mel'nikov, A. I. Buzdin, Phase transitions in the domain structure of ferromagnetic superconductors. *Phys. Rev. B* 89, 094524 (2014).
- V. K. Anand, D. T. Adroja, A. Bhattacharyya, U. B. Paramanik, P. Manuel, A. D. Hillier, D. Khalyavin, Z. Hossain, μSR and neutron diffraction investigations on the reentrant ferromagnetic superconductor Eu(Fe<sub>0.86</sub>Ir<sub>0.14</sub>)<sub>2</sub>As<sub>2</sub>. *Phys. Rev. B* 91, 094427 (2015).
- I. S. Veshchunov, L. Ya. Vinnikov, V. S. Stolyarov, N. Zhou, Z. X. Shi, X. F. Xu,
   S. Yu. Grebenchuk, D. S. Baranov, I. A. Golovchanskiy, S. Pyon, Y. Sun, W. Jiao, G. Cao,
   T. Tamegai, A. A. Golubov, Visualization of the magnetic flux structure in phosphorus-doped EuFe<sub>2</sub>As<sub>2</sub> single crystals. *JETP Lett.* 105, 98–102 (2017).

**Acknowledgments:** We thank V. Ryazanov, V. Dremov, and V. Vinokur for fruitful discussions and advice. A.I.B. wish to thank the Leverhulme Trust for supporting his stay in Cambridge University. **Funding:** This work was supported by the French National Agency for

Research (grants MISTRAL, SUPERSTRIPES, and SUPERTRONICS) and the Ministry of Education and Science of the Russian Federation (grant 14.Y26.31.0007), V.S.S. acknowledges the partial financial support of the Ministry of Education and Science of the Russian Federation in the framework of Increase Competitiveness Program of National University of Science and Technology MISiS (no. K3-2017-042). V.S.S acknowledges the partial support by the Program of Competitive Growth of Kazan Federal University. D.R., V.S.S., and S.Y.G. acknowledge the partial financial support within the framework of the state competitiveness enhancement program of improving the prestige of leading Russian universities among world leading research and education centers. The sample fabrication and magnetometry characterization were supported by the National Science Foundation of China (NSFC) (grants 11474252, 11611140101, and U1432135). We also thank the Russian Foundation for Basic Research (16-02-00727 and 17-52-50080). This work was also supported by a Grant-in-Aid for Scientific Research (A) (17H01141) and by the Japan Society for the Promotion of Science/NSFC under the Japan-China Scientific Cooperation Program. Part of this work was performed using equipment of Moscow Institute of Physics and Technology Shared Facilities Center and with financial support from the Ministry of Education and Science of the Russian Federation (grant no. RFMEFI59417X0014). V.S.S. and D.R. acknowledges the partial financial support by the Programme Metchnikov 2018. A.I.B. and D.R. acknowledge the COST project nanoscale coherent hybrid devices for SC quantum technologies—Action CA16218. A.I.B. thanks the Leverhulme Trust for supporting his stay in Cambridge University. Author contributions: V.S.S., I.S.V., and L.Y.V. directed the study. A.I.B., A.A.G., I.S.V., V.S.S., and D.R. developed the theoretical aspects of the study. V.S.S., I.S.V., S.Y.G., and D.R. performed all the simulations. A.G.S. carried out the SEM sample characterization. V.S.S., I.S.V., S.Y.G., and D.S.B. performed all experiments, data processing, and analysis, I.S.V., V.S.S., N.Z., Z.S., X.X., S.P., Y.S., W.J., G.-H.C., and T.T. provided and prepared the samples. V.S.S., I.S.V., I.A.G., and D.R. wrote the manuscript with contributions from the other authors, V.S.S., I.S.V., A.I.B., and D.R. conceived and supervised the work. Competing interests: The authors declare that they have no competing interests. Data and materials availability: All data needed to evaluate the conclusions in the paper are present in the paper and/or the Supplementary Materials. Additional data related to this paper may be requested from the authors.

Submitted 24 January 2018 Accepted 1 June 2018 Published 13 July 2018 10.1126/sciadv.aat1061

Citation: V. S. Stolyarov, I. S. Veshchunov, S. Y. Grebenchuk, D. S. Baranov, I. A. Golovchanskiy, A. G. Shishkin, N. Zhou, Z. Shi, X. Xu, S. Pyon, Y. Sun, W. Jiao, G.-H. Cao, L. Y. Vinnikov, A. A. Golubov, T. Tamegai, A. I. Buzdin, D. Roditchev, Domain Meissner state and spontaneous vortex-antivortex generation in the ferromagnetic superconductor EuFe<sub>2</sub>(As<sub>0.79</sub>P<sub>0.21</sub>)<sub>2</sub>. Sci. Adv. 4, eaat 1061 (2018)



# Domain Meissner state and spontaneous vortex-antivortex generation in the ferromagnetic superconductor EuFe <sub>2</sub>(As<sub>0.79</sub>P<sub>0.21</sub>)<sub>2</sub>

Vasily S. Stolyarov, Ivan S. Veshchunov, Sergey Yu. Grebenchuk, Denis S. Baranov, Igor A. Golovchanskiy, Andrey G. Shishkin, Nan Zhou, Zhixiang Shi, Xiaofeng Xu, Sunseng Pyon, Yue Sun, Wenhe Jiao, Guang-Han Cao, Lev Ya. Vinnikov, Alexander A. Golubov, Tsuyoshi Tamegai, Alexander I. Buzdin and Dimitri Roditchev

Sci Adv 4 (7), eaat1061. DOI: 10.1126/sciadv.aat1061

ARTICLE TOOLS http://advances.sciencemag.org/content/4/7/eaat1061

SUPPLEMENTARY MATERIALS http://advances.sciencemag.org/content/suppl/2018/07/09/4.7.eaat1061.DC1

This article cites 33 articles, 1 of which you can access for free http://advances.sciencemag.org/content/4/7/eaat1061#BIBL REFERENCES

**PERMISSIONS** http://www.sciencemag.org/help/reprints-and-permissions

Use of this article is subject to the Terms of Service