

Microbial and plant-derived compounds both contribute to persistent soil organic carbon in temperate soils

Pierre Barre, Katell Quénéa, Alix Vidal, Lauric Cécillon, Bent T. Christensen, Thomas Kätterer, Andy Macdonald, Léo Petit, Alain F. Plante, Folkert van

Oort, et al.

► To cite this version:

Pierre Barre, Katell Quénéa, Alix Vidal, Lauric Cécillon, Bent T. Christensen, et al.. Microbial and plant-derived compounds both contribute to persistent soil organic carbon in temperate soils. Biogeochemistry, 2018, 140 (1), pp.81-92. 10.1007/s10533-018-0475-5. hal-01852142

HAL Id: hal-01852142 https://hal.science/hal-01852142

Submitted on 5 Feb 2024

HAL is a multi-disciplinary open access archive for the deposit and dissemination of scientific research documents, whether they are published or not. The documents may come from teaching and research institutions in France or abroad, or from public or private research centers. L'archive ouverte pluridisciplinaire **HAL**, est destinée au dépôt et à la diffusion de documents scientifiques de niveau recherche, publiés ou non, émanant des établissements d'enseignement et de recherche français ou étrangers, des laboratoires publics ou privés.

1	Microbial and plant-derived compounds both contribute to persistent soil organic
2	carbon in temperate soils
3	
4	Pierre Barré ¹ , Katell Quénéa ² , Alix Vidal ³ , Lauric Cécillon ⁴ , Bent T. Christensen ⁵ , Thomas
5	Kätterer ⁶ , Andy Macdonald ⁷ , Léo Petit ² , Alain F. Plante ⁸ , Folkert van Oort ⁹ , Claire Chenu ⁹
6	
7	Affiliations:
8	¹ Laboratoire de Géologie de l'ENS - PSL Research University – CNRS UMR8538, 75005 Paris,
9	France
10	² Sorbonne Universités, UPMC Univ Paris 06, CNRS, EPHE, UMR 7619 Metis, 4, place
11	Jussieu, 75252 Paris cedex 05
12	³ Lehrstuhl für Bodenkunde, TU München, Emil-Ramann-Strasse 2, 85356 Freising, Germany
13	⁴ Université Grenoble Alpes, Irstea, UR EMGR, 2 rue de la Papeterie-BP 76, F-38402 St-
14	Martin-d'Hères, France
15	⁵ Department of Agroecology, Aarhus University, AU-Foulum, DK-8830 Tjele, Denmark
16	⁶ Department of Ecology, Swedish University of Agricultural Sciences, 75007 Uppsala, Sweden
17	⁷ Department of Sustainable Agriculture Sciences, Rothamsted Research, Harpenden,
18	Hertfordshire, UK
19	⁸ Earth and Environmental Science, University of Pennsylvania, Philadelphia, USA
20	⁹ AgroParisTech - INRA, UMR 1402 ECOSYS, 78850 Thiverval Grignon, France
21	
22	*Correspondence to: Pierre Barré, e-mail: <u>barre@geologie.ens.fr</u> , phone: +33 1 44 32 22 94
23	
24	
25	

26 Abstract

27 Our study tests the emerging paradigm that biochemical recalcitrance does not affect substantially long-term (50 years) SOC persistence. We analyzed the molecular composition of 28 SOC in archived soils originating from four European long-term bare fallow experiments 29 (Askov, Rothamsted, Versailles and Ultuna). The soils had been collected after various periods 30 (up to 53 years) under bare fallow. With increasing duration of bare fallow without new organic 31 inputs, the relative abundance of cutin- and suberin-derived compounds declined substantially, 32 and the abundance of lignin-derived compounds was close to zero. Conversely, the relative 33 abundance of plant-derived long-chain alkanes remained almost constant or increased during 34 35 the bare fallow period. The relative abundance of N-containing compounds, considered to be abundant in SOC derived from microbial activity, increased consistently illustrating that 36 microbial turnover of SOC continues even when plant inputs are stopped. The persistence of 37 38 the different families of plant-derived compounds differed markedly over the scale of half a century, which may be ascribed to their contrasting chemical characteristics and recalcitrance, 39 or to differences in their interactions with the soil mineral matrix, and likely some combination 40 since chemical composition drives the degree of mineral association. Using soil from this 41 unique set of long-term bare fallow experiments, we provide direct evidence that multi-decadal 42 43 scale persistent SOC is enriched in microbe-derived compounds but also includes a substantial fraction of plant-derived compounds. 44

- 45
- 46
- 47

Keywords: TMAH-Py-GC-MS, long-term bare fallow, plant-derived compounds, soil
organic carbon persistence

51 Introduction

In spite of their importance for soil quality and climate regulation, the mechanisms responsible 52 for long-term storage of soil organic carbon (SOC) remain insufficiently understood 53 (Stockmann et al. 2013). Emerging paradigms suggest that the persistence of SOC is less 54 defined by its chemical composition and recalcitrance than previously conceived (Schmidt et 55 al. 2011; Lehmann and Kleber, 2015). It is envisioned that the chemical composition of organic 56 inputs influence short-term C dynamics whereas the long-term persistence of SOC is defined 57 mainly by its interactions with the mineral matrix and environmental constraints. Evidence 58 supporting the reduced role of inherent biochemical recalcitrance as the primary mechanism for 59 60 SOC persistence is derived from studies showing shorter residence times of specific compounds 61 presumed to be recalcitrant compared to bulk SOC (e.g. Amelung et al. 2008; Schmidt et al. 2011), and the predominance of SOC of microbial rather than plant origin. Specifically, plant-62 derived compounds such as lignin show much shorter residence times than previously 63 anticipated (e.g. Dignac et al. 2005; Amelung et al., 2008; Hofmann et al. 2009), and recent 64 molecular level characterization suggest that microbial metabolites and necromass are 65 important constituents of the most persistent fractions of SOC (Miltner et al. 2012; Kallenbach 66 et al. 2016). Although biochemical recalcitrance may not play a primary and direct role in SOC 67 68 stabilization, the molecular composition of SOC remains an essential feature that plays important indirect roles in its long-term persistence in soil. For example, it has been 69 demonstrated that diverse soil minerals provide selective chemical affinities and induce 70 71 chemical fractionation of SOC through differential sorption processes (e.g. Sollins et al. 2009; Mitchell et al. 2013; Coward et al. 2018). 72

Nonetheless, the link between SOC persistence and molecular composition remains obscured partly because of lack of analytical procedures that allow persistent SOC to be physically separated from labile SOC. One obvious way to assure that only persistent SOC is

present in a soil is to cease C inputs and allow the more decomposable compounds to 76 77 decompose. Long-term bare fallow experiments (LTBF) provide such conditions. LTBF experiments consist of soil plots that have been kept free of organic inputs and vegetation for 78 decades by manual or chemical means. New C inputs to the soils have therefore been negligible 79 during the fallow period, and the SOC remaining has consequently persisted for at least the 80 duration of the fallow period. With regular sampling and archiving of soils, LTBF experiments 81 now provide a unique research platform for studies of the characteristics of SOC that has 82 persisted in soils for decades (Barré et al. 2010; 2016). It is noteworthy that the persistence over 83 decades of a C atom in the LTBF soils does not necessarily imply that the organic molecule 84 85 containing this C atom also has persisted for decades. Soil microbial activity in LTBF plots may transfer a C atom, initially present in a plant-derived molecule, into a microbe-derived 86 molecule during the bare fallow period. Consequently, while our experimental set-up allows 87 for studies on the persistence of C entering the soil before the fallow period, it does not reflect 88 the persistence of pre-fallow organic matter. 89

This study examines changes in the molecular composition of SOC after decades of in-90 situ decomposition without new organic inputs. We hypothesize that the molecular composition 91 92 of SOC is dominated by plant residues in the early phase of LTBF (~10-30 years), whereas 93 plant-derived compounds contribute insignificantly to SOC that persists for half a century, and that this persistent SOC is dominated by SOC of microbial origin. We tested the hypotheses by 94 analyzing the molecular composition of soils collected after different periods under bare fallow 95 96 from four experiments located at Askov (Denmark), Rothamsted (United Kingdom), Ultuna (Sweden) and Versailles (France). The soils were analyzed using pyrolysis gas-chromatography 97 mass-spectrometry after tetramethylammonium hydroxide derivatization (TMAH-Py-GC-MS). 98 Molecular characterization of SOC using Py-GC-MS is a well-established method that allows 99 identification of plant-derived compounds such as lignin, cutin, suberin and long-chain aliphatic 100

compounds and compounds of microbial origin such as short-chain or ramified alkanes
(Derenne & Quenea 2015). Results obtained by Py-GC-MS have been used to compare soils
from different biomes (*e.g.* Carr et al. 2013), and soils under contrasting land-use (*e.g.*Schellekens et al. 2013; Oliveira et al.. 2016) or land management practices (Buurman &
Roscoe 2011).

106

107 Materials and Methods

108 Study sites and soil samples

The LTBF experiments were initiated at different times at four sites across NW Europe: (1) 109 INRA "42 parcels" experiment initiated in 1928 and located in the grounds of the Château de 110 Versailles in Versailles, France; (2) the long-term bare fallow initiated in 1959 and located 111 adjacent to the Ley-Arable experiment at Rothamsted Research, Harpenden, United Kingdom; 112 (3) the Ultuna long-term field experiment initiated in 1956 and located at the Swedish 113 University of Agricultural Sciences, Uppsala, Sweden; and (4) the Lermarken long-term bare 114 fallow initiated in 1956 and located at Askov Experimental Station, Denmark (Table 1). More 115 details on the LTBF sites are available in Barré et al. (2010) and references cited therein. 116 Surface (up to 25 cm deep) soil samples collected just before and periodically during the bare 117 118 fallow period were ground and sieved at 2 mm, air-dried and archived in the dark at ambient temperatures. In total, 26 samples were included in the study: eight from each of Rothamsted 119 and Versailles (4 dates \times 2 plots), four from Ultuna (4 dates \times 1 plot) and six from Askov (3 120 121 dates \times 2 plots). Sampling dates of samples included in the study are mentioned in Table 1. For the Versailles LTBF experiment, only soils sampled until 1980 (up to 51 years of bare fallow) 122 were included in this study because molecular analyses of soils sampled after 1980 yielded 123 compound abundances that were too low for quantification due to low SOC contents (6-8 mg 124 C g⁻¹ soil). 125

127

128 TMAH-Py-GC-MS TMAH analysis

All samples were subjected to Curie point pyrolysis in the presence of TMAH. Samples (5–10 129 mg, depending on OC content) were impregnated with a few drops of TMAH in 25% MeOH 130 (1/1, w/w) prior to loading into ferromagnetic tubes. Samples were pyrolysed at a Curie 131 132 temperature of 650 °C for 10 s using a pyrolysis unit (Pilodist), coupled to a gas chromatograph (GC, Trace Ultra Thermo electron) and a mass spectrometer (MS, DSQ 1 Thermo). After 10 133 min at 50 °C, the GC oven temperature gradually increased from 50 °C to 310 °C at 2°C min⁻¹. 134 135 For the sake of clarity, the carbon number of the parent compound is reported for aliphatic products since TMAH induces in situ methylation. Semi-quantitative information was derived 136 from TMAH-Py-GC-MS using the Agilent ChemStation software by manually subtracting the 137 background signal from the total ion current (TIC) of each peak of interest, and integrating each 138 peak area. The relative abundance of each compound was calculated by dividing its peak area 139 by the sum of all of the areas of identified pyrolysis products. Compounds corresponding to 140 each peak were identified by MS using the NIST compound library and published data. Only 141 142 results for elution times greater than 30 minutes were used because of strong co-elution and 143 artefacts due to TMAH elution before 30 minutes. Consequently, only part of SOC (generally 50-60%) is recovered as pyrolysis effluents and characterized by Py-GC-MS (Haddix et al. 144 2016). Identified pyrolysis products or groups of products, and their probable origins (i.e., 145 146 plants, microbes or ubiquitous) are reported in Table 2 with key references.

147

148 Statistical analyses

A principal component analysis (PCA) was performed to assess similarities and differences in
molecular composition among the 26 soil samples (*i.e.*, all sites, years of LTBF duration, and

plots) based on the 18 selected mean-centered and variance-scaled Py-GC-MS TIC relative abundances using the multivariate analysis R package Factoextra (http://www.sthda.com).
Trends in the relative abundance of each identified compound were investigated using leastsquares linear regression analysis with bare fallow duration as the independent variable using the lm R statistical package.

156

157 **Results and Discussion**

158 Molecular characteristics of soils at the start of bare fallow

The thermo-chemolysates of samples collected at the start of the bare fallow periods (Figure 1) 159 are consistent with the products commonly identified in Py-GC-MS using similar acquisition 160 parameters (Vidal et al. 2016). At all sites, aromatic compounds are mainly represented by 161 lignin derived compounds and to a lesser extent by phenolic compounds. Aliphatic compounds 162 comprise *n*-alkanoic acids, ω -hydroxyalkanoic acids, *n*-alkanedioic acids, *n*-alkanes, *n*-163 alkanols, 8,16 - 9,16 and 10, 16 or 18 dihydroxyhexadecanoic acids (DiOH) and 9,10,18 164 trihydroxyoctadecanoic acid (TriOH). Carbohydrates and N-containing compounds were also 165 166 observed.

The molecular composition of SOC varies substantially among experimental sites 167 (Figure 2a) as evidenced by the lack of clustering of the year-zero samples in PC space, and 168 conversely the clustering of samples by site and separation of sites in PC space. Differences in 169 the molecular composition among sites are illustrated by separation along PC 1 in the scores 170 plot (Figure 2a), where soil from Versailles and Ultuna are relatively similar but differ from 171 those from Rothamsted and Askov. These differences between sites are maintained over the 172 duration of the LTBF experiments, suggesting that variability in molecular composition among 173 sites may be greater than changes over time. The relative abundance of ω -hydroxyalkanoic 174 acids was greater at Rothamsted and Askov compared to Versailles and Ultuna (Figure 2, 175

Supplementary Table 1). Long chain ω -hydroxyalkanoic acids (C₂₂ and C₂₄) are recognized as 176 177 suberin-derived compounds, *i.e.* a typical biopolymer mainly present in plant roots (Kolattukudy 1980; Nierop 2001; Kögel-Knabner et al. 2002). Compared to other sites, Askov 178 also shows greater relative abundances of DiOH, TriOH, and long chain *n*-alkanols. These 179 compounds are typical plant-derived compounds, with TriOH and DiOH being commonly 180 identified as cutin monomer-derived compounds (Riederer et al. 1993; Del Rio and Hatcher 181 182 1998; Otto and Simpson 2006). As such, Askov and to some extent also Rothamsted exhibit greater plant contributions compared to Versailles and Ultuna which in turn have greater 183 abundances of N-containing compounds (especially Versailles) than Askov and Rothamsted. 184 185 The greater proportion of N-containing compounds suggests a higher contribution of microbial products to SOM (Grandy & Neff 2007; Vancampenhout et al. 2009). The observed N-186 containing compounds are dominated by pyrrole and pyridine which are usually associated with 187 microbial material whereas N-containing compounds from plant origin (for instance 188 diketodipyrrole or diketopiperazines) were not observed. The different contribution of N-189 containing compounds may also be related to the different abundance of legumes in the 190 vegetation before bare fallow implementation. However, information on plant community 191 compositions before bare fallow implementation is not available. The addition of N fertilizers 192 193 does not seem to play an important role for the relative content of N-containing compounds as a higher contribution of N-containing compounds was not observed at Askov where fertilizers 194 were added throughout the bare fallow. 195

A number of edaphic factors may explain the observed differences among sites in molecular composition, including climate (temperature, precipitation), management history, pre-fallow vegetation and productivity, and soil properties such as texture, mineralogy and pH. The SOC associated with fine mineral fractions has been ascribed to microbial origin (Nierop et al. 2005; Grandy & Neff 2008), partly because of the affinity of reactive mineral surfaces for

N-containing functional groups. The long agricultural history and sandy texture at Askov 201 202 compared to the three other sites (Table 1), may explain why compounds usually associated with fine fractions (i.e., microbe-derived N-containing compounds) are recovered in smaller 203 relative proportions at Askov. Conversely, high proportions of fine particles in Versailles and 204 Ultuna soils may explain the greater proportions of microbial products. Despite the high 205 proportion of fine particles in soils at Rothamsted, results indicate a large plant-derived 206 207 contribution. Before being converted to fallow, the Rothamsted site had a long history of permanent grassland and probably a greater accumulation of plant inputs than the other sites, 208 as reflected by the larger initial soil C contents (Table 1). The larger pre-fallow plant inputs at 209 210 Rothamsted might explain the greater relative proportion of plant-derived compounds in the fallowed soil. 211

212

213 Evolution of SOC molecular composition during the bare fallow period

The degree to which samples from the same site cluster in PCA scores reflects the degree to 214 which SOC molecular composition changed relative to other sites. Tight clustering of samples 215 216 from the same site but different bare fallow durations would indicate less change in chemical composition compared to more scattered samples (Figure 2a). As such, changes in SOC 217 composition appears to be greatest at Rothamsted, followed by Versailles, Ultuna, and Askov. 218 PCA loadings (Figure 2b) indicate that most plant-derived compounds (ω -hydroxyalkanoic 219 acids, long chain *n*-alkanedioic acids, dihydroxyhexadecanoic acids, trihydroxyoctadecanoic 220 acid and long chain *n*-alkanoic acids) contribute negatively to PC 1 whereas microbial-derived 221 compounds (FAmicro) have a positive contribution to PC 1. N-containing compounds are 222 considered to be mainly of microbial origin and have a positive contribution to PC 1, whereas 223 ubiquitous compounds considered to be mostly derived from plants such as short chain diacids 224 (C₈, C₉) contribute negatively to PC 1. The changes in SOC molecular composition with time 225

under bare fallow for samples from Versailles and Ultuna are illustrated by PCA trends toward 226 227 more positive PC 1 and more negative PC 2 scores (*i.e.*, towards the bottom-right quadrant; Figure 2a). For samples from Rothamsted, only the trend towards more negative PC2 scores is 228 observed. Lack of divergence in PC scores for samples within sites during the first 25 years of 229 bare fallow suggests that changes in the chemical composition of SOM were limited for all sites 230 except Rothamsted. This site showed the greatest loss of SOC during the first 25 years (from 231 30 mg C g⁻¹ soil to 15 mg C g⁻¹ soil). Conversely, no temporal evolution is observed in PCA 232 scores for Askov samples. 233

Temporal trends in the relative abundances of pyrolysis products were compound 234 235 specific (Figures 2a and 3; supplementary Table 1). Lignin-derived compounds decreased with bare fallow duration at all sites, though the trend is not statistically significant for Askov (Figure 236 3; supplementary Table 1). Lignin-derived compounds are not observed after 50 years of bare 237 fallow at Versailles, Ultuna and Rothamsted, suggesting that the downward trend might have 238 been more pronounced at Askov after a longer period of bare fallow. These results are consistent 239 with previous results showing a low persistence of lignin compounds in soils (Dignac et al. 240 2005; Kelleher et al. 2006; Hofmann et al. 2009). Cutin- and suberin-derived compounds 241 (ω OH, diacids long chain, TriOH and DiOH) contributed similarly to the PCA axis (Figure 2b). 242 243 As for lignin-derived compounds, the sum of cutin- and suberin-derived compounds during the bare fallow period showed that their relative contributions decreased with duration of bare 244 fallow, except at Askov with the shortest bare-fallow period (Figure 3; Supplementary Table 245 246 1). The decrease in cutin+suberin derived compounds is statistically significant for Rothamsted and Versailles, but not for Ultuna (Supplementary Table 2), likely because of the smaller 247 number of samples retrieved at this site. A rapid decay of cutin- and suberin-derived compounds 248 (water repellant wax-like substances from the cuticle) has previously been reported (Armas-249 Herrera et al. 2016). Conversely, the relative abundance of long chain alkanes, also of plant 250

origin, showed no trends with bare fallow duration, with the exception of Versailles where a statistically significant increase was observed. However, the significance of this trend relies on the last sampling date (Figure 3; Supplementary Table 2). The different slopes of the regressions models for the various groups of plant-derived compounds (Supplementary Table 2) suggest that alkanes have a greater persistence than cutin and suberin, which in turn are more persistent than lignin. Thus, the chemistry of these plant-derived compounds affects their persistence in soil for at least 50 years.

The relative abundance of N-containing compounds tended to increase with bare fallow duration at all sites except Askov (Figure 3), the increases being statistically significant for Rothamsted and Versailles (Supplementary Table 2). This is consistent with Carr et al. (2013), who observed a relative decrease in lignin-derived compounds and a relative increase in Ncontaining compounds in soils with degraded SOM retrieved from arid and semi-arid regions in South Africa. For all other compounds, the trends with duration of bare fallow were minor, not statistically significant or not consistent across sites (supplementary Table 2).

265

266 Plant and microbial contributions to persistent SOC

267 Differences in the relative abundance of plant-derived, microbial-derived, and N-containing 268 compounds between the start of the bare fallow period and the last sampling varied by compound group and site (Figure 4). Except at Askov, the relative abundances of plant-derived 269 compounds decreased and microbial products and N-containing compounds increased after 270 271 decades of bare fallow. This illustrates that the microbial turnover of SOC continues even when plant inputs are stopped and may promote an ongoing relative increase of microbial products in 272 the bare fallow soils compared to plant-derived compounds. However, compounds of plant 273 origin are still recovered in substantial quantities after 50 years without new organic inputs. At 274 Rothamsted plant-derived compounds represent about 50% of relative peak areas while they 275

accounted for 25% at Versailles and Ultuna at the last sampling. The presence of plant-derived 276 277 compounds after 50 years of bare fallow substantiates the influence of initial plant chemistry on the resulting SOC composition. Contrary to our hypothesis, this demonstrates that persistent 278 SOC is not composed exclusively of compounds derived from microbial activity but that plant-279 derived compounds contribute to SOC even after several decades of degradation. Our findings 280 contribute to the current debate on the composition of persistent SOC and the importance of 281 282 substrate quality for the chemical composition of SOC that is formed during consecutive cycles of microbial turnover (Kallenbach et al. 2016; Liang et al. 2017). Thus, biochemical 283 characteristics remain a mechanism to consider for long-term (>50 years) persistence of SOC. 284 285 Chemically complex plant components undergo substantial alteration during microbial decomposition, and decomposition products, as well as compounds originating from the 286 microbial population, are retained in organo-mineral associations (Christensen 2001). Indeed, 287 previous studies demonstrated negligible amounts of non-mineral associated particulate OM 288 (Balabane & Plante 2004). 289

Wickings et al. (2012) proposed three hypotheses to describe changes in the chemical 290 composition of litter during decomposition: (1) the chemical convergence hypothesis ("all 291 292 litters will converge eventually towards a common chemistry"); (2) the initial litter quality 293 hypothesis ("the initial litter quality has persistent effects on litter chemical composition"); (3) the decomposer control hypothesis ("changes of litter chemistry during decomposition do not 294 simply reflect the effects of time or initial litter quality, but are also strongly influenced by the 295 functional attributes of distinct decomposer communities"). Our dataset allows for testing these 296 hypotheses of organic matter decomposition in soil. Previous results from spectroscopic 297 analyses (MIRS and NEXAFS) of LTBF soils failed to provide clear evidence of chemical 298 trends and convergence in SOC composition over time (Barré et al. 2016). Conversely, the Py-299 GC-MS data reported here demonstrate that, despite contrasting initial molecular 300

characteristics, SOC in soils subject to more than 25 years of bare fallow had similar chemical 301 302 trajectories during degradation. The trajectory was characterized by a decrease in lignin-, cutinand suberin-derived compounds and a relative increase in N-containing compounds and alkanes 303 (Figure 3). However, initial differences in SOC composition among the sites were reflected 304 even after 50 years of decomposition, and these differences among sites appear to be greater 305 than the changes undergone during long-term decomposition. The degradation of SOC may 306 307 therefore be explained by a combination of the chemical convergence and the initial chemical quality hypotheses proposed by Wickings et al. (2012). Our focus on the evolution of the 308 chemical and molecular composition of SOC during decomposition under long-term bare 309 310 fallow does not address the structure of the decomposer communities. Consequently, the decomposer control hypothesis cannot be rules out. 311

312

313 Acknowledgements

The INSU EC2CO program is acknowledged for financial support (CARACAS project). We 314 315 thank Rothamsted Research and the Lawes Agricultural Trust for access to archived samples and the BBSRC for support under the Institute National Capabilities program grant. Related 316 information and data can be found in the electronic Rothamsted Archive (era.rothamsted.ac.uk). 317 The Danish contribution was financially supported by The Ministry of Environment and Food. 318 The Swedish contribution was supported by the Faculty of Natural Resources and Agriculture 319 320 at the Swedish University of Agricultural Sciences. We thank the two reviewers for their 321 constructive comments on the manuscript.

322

324 **References**

325	Amelung W, Brodowski S, Sandhage-Hofmann A, Bol R (2008) Combining biomarker with
326	stable isotope analysis for assessing the transformation and turnover of soil organic
327	matter. Advances in Agronomy, 100: 155-250

- 328 Armas-Herrera CM, Dignac MF, Rumpel C, Arbelo CD, Chabbi A (2016) Management effects
- on composition and dynamics of cutin and suberin in topsoil under agricultural use. Eur.
 J. Soil Sci., 67: 360-373
- Balabane, M, Plante, AF (2004) Aggregation and carbon storage in silty soil using physical
 fractionation techniques. Eur. J. Soil Sci., 55: 415-427.
- Barré P, Plante AF, Cécillon L, Lutfalla S, Baudin F, Bernard S, Christensen BT, Eglin T,
- Fernandez JM, Houot S, Kätterer T, Le Guillou C, Macdonald A, van Oort F, Chenu C
- 335 (2016) The energetic and chemical signatures of persistent soil organic matter.
 336 Biogeochem., 130: 1-12
- Barré P, Eglin T, Christensen BT, Ciais P, Houot S, Kätterer T, van Oort F, Peylin P, Poulton,
- PR, Romanenkov V, Chenu C (2010) Quantifying and isolating stable soil organic

carbon using long-term bare fallow experiments. Biogeosciences, 7: 3839-3850

- Buurman P, Roscoe R (2011) Different chemical composition of free light, occluded light and
 extractable SOM fractions in soils of Cerrado and tilled and untilled fields, Minas
- 342 Gerais, Brazil: a pyrolysis–GC/MS study. Eur. J. Soil Sc., 62: 253–266

Carr AS, Boom A, Chase BM, Meadows ME, Roberts ZE, Britton MN, Cumming AM (2013)

- Biome-scale characterization and differentiation of semi-arid and arid zone soil organic
 matter compositions using pyrolysis–GC/MS analysis. Geoderma, 200: 189–201
- Chefetz B, Chen Y, Clapp CE, Hatcher PG (2000) Characterization of organic matter in soils
 by thermochemolysis using tetramethylammonium hydroxide (TMAH). Soil Sci. Soc.
- 348 Am. J., 64: 283–289

- Christensen BT (2001) Physical fractionation of soil and structural and functional complexity
 in organic matter turnover. Eur. J. Soil Sci., 52: 345-353
- Clifford DJ, Carson DM, McKinney DE, Bortiatynski JM, Hatcher PG (1995) A new rapid
 technique for the characterization of lignin in vascular plants: thermochemolysis with
 tetramethylammonium hydroxide (TMAH). Organic Geochem., 23: 169–175
- Coward EK, Ohno T, Plante AF (2018) Adsorption and molecular fractionation of dissolved
 organic matter on iron-bearing mineral matrices of varying crystallinity. Environ. Sci.
 Technol. 52(3): 1036-1044
- 357 Del Río JC, Hatcher PG (1998) Analysis of aliphatic biopolymers using thermochemolysis with
 358 tetramethylammonium hydroxide (TMAH) and gas chromatography–mass
 359 spectrometry. Organic Geochem., 29: 1441–1451
- 360 Derenne S, Quenea K (2015) Analytical pyrolysis as a tool to probe soil organic matter. J. Anal.
 361 Appl. Pyrolysis, 111 : 108–120
- Dignac M-F, Bahri H, Rumpel C, Rasse DP, Bardoux G, Balesdent J, Girardin C, Chenu C,
 Mariotti A (2005) 13C natural abundance as a tool to study the dynamics of lignin
 monomers in soil: an appraisal at the Closeaux experimental field (France). Geoderma,
 128: 3–17
- Fabbri D, Helleur R (1999) Characterization of the tetramethylammonium hydroxide
 thermochemolysis products of carbohydrates. J. Anal. Appl. Pyrolysis, 49: 277–293
- González-Vila FJ, Del Rio JC, Martin F, Verdejo T (1996) Pyrolytic alkylation-gas
 chromatography-mass spectrometry of model polymers further insights into the
 mechanism and scope of the technique. Journal of Chromatography, 750: 155–160.
- Grandy SG, Neff JC (2008) Molecular C dynamics downstream: The biochemical
 decomposition sequence and its impact on soil organic matter structure and function.
 Sci. Tot. Env., 404: 297-307

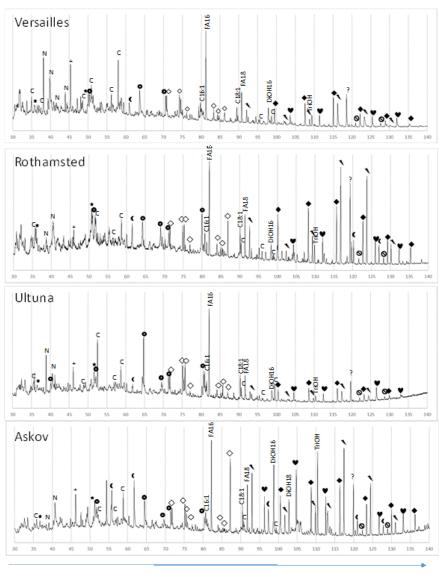
374	Grasset L, Amblès A (1998) Aliphatic lipids released from a soil humin after enzymatic
375	degradation of cellulose. Organic Geochem. 29: 893-897
376	Haddix ML, Magrini-Bair K, Evans RJ, Conant RT, Wallenstein MD, Morris SJ, Calderon F,
377	Paul EA (2016) Progressing towards more quantitative analytical pyrolysis of soil
378	organic matter using molecular beam mass spectroscopy of whole soils and added
379	standards. Geoderma, 283: 88-100
380	Han J, Calvin M (1969) Hydrocarbon distribution of algae and bacteria, and microbiological
381	activity in sediments. Proc. Natl. Acad. Sci. USA, 64: 436-443
382	Hofmann A, Heim A, Christensen BT, Miltner A, Gehre M, Schmidt MWI (2009) Lignin
383	dynamics in two 13C-labelled arable soils during 18 years. Eur. J. Soil Sci., 60: 250-
384	257.
385	Kallenbach CM, Frey SD, Grandy SG (2016) Direct evidence for microbial-derived soil organic
386	matter formation and its ecophysiological controls. Nature Comm., 7, 13630
387	Kelleher BP, Simpson MJ, Simpson AJ (2006) Assessing the fate and transformation of plant
388	residues in the terrestrial environment using HR-MAS NMR spectroscopy. Geochim.
389	Cosmochim. Acta, 70: 4080–4094
390	Kögel-Knabner I (2002) The macromolecular organic composition of plant and microbial
391	residues as inputs to soil organic matter. Soil Biol. Biochem., 34:139-162
392	Kolattukudy PE (1980) Biopolyester membranes of plants: cutin and suberin. Science, 208:
393	990–1000
394	Lehmann J, Kleber M (2015) The contentious nature of soil organic matter. Nature, 528: 60-
395	68
396	Liang C, Schimel JP, Jastrow JD (2017) The importance of anabolism in microbial control over
397	soil carbon storage. Nature Microbiol., 2, 17105.

- Miltner A, Bombach P, Schmidt-Brücken B, Kästner M (2012) SOM genesis: microbial
 biomass as a significant source. Biogeochem., 111: 41-55
- Mitchell PJ, Simpson AJ, Soong R, Oren A, Chefetz B, Simpson MJ (2013) Solution-state
 NMR investigation of the sorptive fractionation of dissolved organic matter by alkaline
 mineral soils. Env. Chem., 10: 333-340
- Nierop KG (2001) Temporal and vertical organic matter differentiation along a vegetation
 succession as revealed by pyrolysis and thermally assisted hydrolysis and methylation.
 J. Anal. Appl. Pyrolysis, 61: 111–132
- Oliveira, DMS, Schellenkens J, Cerri CEP (2016) Molecular characterization of soil organic
 matter from native vegetation-pasture-sugarcane transitions in Brazil. Sci. Tot. Env.,
 548-549: 450-462
- 409 Otto A, Shunthirasingham C, Simpson MJ (2005) A comparison of plant and microbial
 410 biomarkers in grassland soils from the Prairie Ecozone of Canada. Organic Geochem.,
 411 36: 425–448
- Otto A, Simpson MJ (2006) Sources and composition of hydrolysable aliphatic lipids and
 phenols in soils from western Canada. Organic Geochem., 37: 385–407
- 414 Quénéa K, Largeau C, Derenne S, Spaccini R, Bardoux G, Mariotti A (2006) Molecular and
 415 isotopic study of lipids in particle size fractions of a sandy cultivated soil (Cestas
 416 cultivation sequence, southwest France): sources, degradation, and comparison with
 417 Cestas forest soil. Organic Geochem., 37: 20–44
- 418 Quénéa K, Mathieu J, Derenne S (2012) Soil lipids from accelerated solvent extraction:
 419 influence of temperature and solvent on extract composition. Organic Geochem., 44:
 420 45–52

- 421 Riederer M, Matzke K, Ziegler F, Kögel-Knabner I (1993) Occurrence, distribution and fate of
 422 the lipid plant biopolymers cutin and suberin in temperate forest soils. Organic
 423 Geochem., 20: 1063–1076
- Rieley G, Collier RJ, Jones DM, Eglinton G, Eakin PA, Fallick AE (1991) Sources of
 sedimentary lipids deduced from stable carbon-isotope analyses of individual
 compounds. Nature, 352(6334), 425.
- 427 Schellekens J, Barberá GG, Buurman P, Pérez-Jordà G ,Martínez-Cortizas A (2013) Soil
 428 organic matter dynamics in Mediterranean A-horizons the use of analytical pyrolysis
 429 to ascertain land-use history. J. Anal. Appl. Pyrolysis, 104: 287–298
- 430 Schmidt MWI, Torn MS, Abiven S, Dittmar T, Guggenberger G, Janssens IA, Kleber M,
- 431 Kogel-Knabner I, Lehmann J, Manning DAC, Nannipieri P, Rasse DP, Weiner S,
- 432 Trumbore SE (2011) Persistence of soil organic matter. Nature, 478: 49-56
- 433 Sollins P, Kramer MG, Swanston C, Lajtha K, Filley T, Aufdenkampe AK, Wagai R, Bowden
- 434 RD (2009) Sequential density fractionation across soils of contrasted mineralogy:
- 435 evidence for both microbial- and mineral-controlled soil organic matter stabilization.
- 436 Biogeochem., 96: 209-231
- 437 Stockmann U, Adams MA, Crawford JW, Field DJ, et al. (2013) The knowns, known
- 438 unknowns and unknowns of sequestration of soil organic carbon. Agriculture
- 439 Ecosystems & Environment, 164: 80-99
- Vancampenhout K, Wouters K, De Vos B, Buurman P, Swennen R, Deckers J
 (2009) Differences in chemical composition of soil organic matter in natural ecosystems
 from different climatic regions a pyrolysis-GC/MS study. Soil Biol. Biochem., 41:
 568-579
- Vidal A, Quenea K, Alexis M, Derenne S (2016) Molecular fate of root and shoot litter on
 incorporation and decomposition in earthworm casts. Organic Geochem., 101: 1-10

446	Wickings K, Grandy SG, Reed SC, Cleveland CC (2012) The origin of litter chemical
447	complexity during decomposition. Ecol. Let., 15: 1180-1188
448	Wannigama GP, Volkman JK, Gillan FT, Nichols PD, Johns RB (1981) A comparison of lipid
449	components of the fresh and dead leaves and pneumatophores of the mangrove
450	Avicennia marina. Phytochemistry, 20: 659–666
451	Wiesenberg GLB, Gocke M, Kuzyakov Y (2010) Fast incorporation of root-derived lipids and
452	fatty acids into soil – evidence from a short term multiple pulse labelling experiment.
453	Organic Geochem., 41: 1049–1055
454	

456 Figures



457

Retention time (min)

Fig. 1 Total ion concentration (TIC) traces of 650°C Curie point pyrolysate of initial samples 458 of each site. Compound families are identified using various symbols. C refers to 459 "carbohydrates", N to "N-containing compounds", \bullet to "lignin-derived" compounds and \star to 460 other phenolic compounds. Aliphatic compounds were identified as follows: methyl esters of 461 microbe-derived fatty acids (\diamondsuit), long-chain methyl esters of n-alkanoic acids (\blacklozenge), ω -462 hydroxyalkanoic acids (𝔍), n-alkanedioic acids (𝔇), n-alkanes (𝔊), n-alkanols (♥), 8,16 - 9,16 463 and 10, 16 or 18 dihydroxyhexadecanoic acids (DiOH16), 9,10,18 trihydroxyoctadecanoic acid 464 (TriOH). + corresponds to a contaminant and ? to an unidentified compound. 465

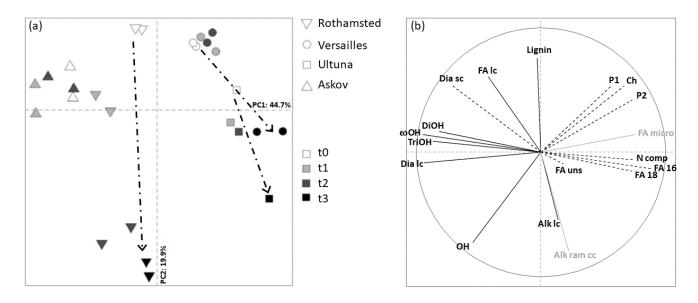


Fig. 2 Scores (a) and loadings (b) of principal component analysis carried out with the relative
abundance of the 18 compounds (see Table 2 for description) of soil samples from different
durations of long-term bare fallow at four sites. Arrows on Figure 2a were added from visual
interpretation. Variables in black and grey with solid lines correspond to plant-derived and
microbe-derived compounds respectively. Variables in black with dashed lines correspond to
ubiquitous compounds.

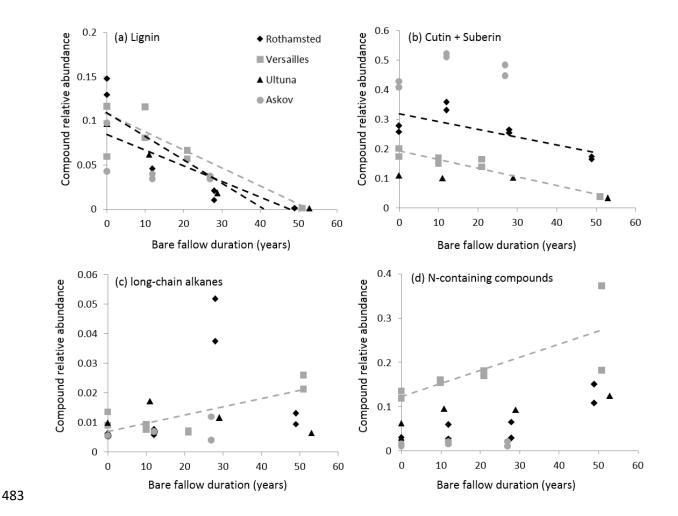
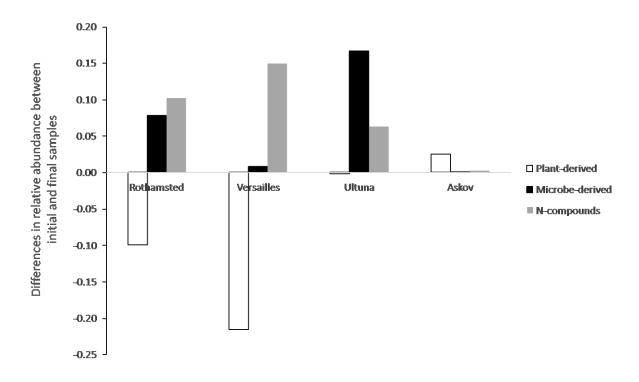


Fig. 3 Evolution with bare fallow duration of the relative abundances of lignin, cutin+suberin 484 (sum of ω OH, diacids long chain, TriOH and DiOH), long-chain alkanes and N-containing 485 compounds at four long-term bare fallow sites. As cutin- and suberin-derived products (ω -486 487 hydroxyalkanoic acids, *n*-alkanedioic acids, dihydroxyhexadecanoic acids, trihydroxyoctadecanoic acid) had a similar contribution to the PCA axis (Figure 2b), their 488 relative abundances were combined in this figure. Dotted lines refer to statistically significant 489 490 (p<0.05) relationships.



493 Fig. 4 Differences in the relative abundances of plant-derived, microbe-derived and N-494 compounds between initial and final soil samples from four long-term bare fallow sites. All 495 compounds within the plant and microbial origins groups were summed. For Rothamsted, 496 Versailles and Askov, where two replicates were analyzed, the two values were averaged. 497 Differences were obtained by subtracting the averaged relative abundances in the final samples 498 from the averaged values in initial samples.

508 Tables

Versailles (FR)	Rothamsted (UK)	Ultuna (SE)	Askov (DK)
48°48' N 2°08' E	51°82' N 0°35' E	59°49' N 17°38' E	55°28' N 9°07' E
10.7	9.5	5.5	7.8
628	712	533	862
Luvisol	Chromic Luvisol	Eutric Cambisol	Orthic Luvisol
Unmanaged grassland	Managed grassland	Arable	Arable
Silty loam (26/57/17)	Flinty silty clay loam (13/62/25)	Clay loam (23/41/36)	Coarse sandy Ioam (79/11/10)
25	23	20	20
1928	1959	1956	1956
2	2	1	2
1929 (18.7 ; 16.2) 1939 (13.2 ; 11.9) 1950 (11.9 ; 11.3) 1980	1959 (30.5 ; 30.1) 1971 (18.2 ; 18.1) 1987 (12.5 ; 13.9) 2008	1956 (15.0) 1967 (13.3) 1985 (10.6) 2009	1956 (17.5 ; 16.9) 1968 (11.8 ; 14.1) 1983 (11.4 ; 11.2)
	48°48' N 2°08' E 10.7 628 Luvisol Unmanaged grassland Silty loam (26/57/17) 25 1928 2 1928 2 1929 (18.7 ; 16.2) 1939 (13.2 ; 11.9) 1950 (11.9 ; 11.3)	48°48' N 51°82' N 2°08' E 0°35' E 10.7 9.5 628 712 Luvisol Chromic Luvisol Unmanaged grassland Managed grassland Silty loam (26/57/17) Flinty silty clay loam (13/62/25) 25 23 1928 1959 2 2 1929 1959 (18.7 ; 16.2) (30.5 ; 30.1) 1939 1971 (13.2 ; 11.9) (18.2 ; 18.1) 1950 1987 (11.9 ; 11.3) (12.5 ; 13.9)	48°48' N 51°82' N 59°49' N 2°08' E 0°35' E 17°38' E 10.7 9.5 5.5 628 712 533 Luvisol Chromic Luvisol Eutric Cambisol Unmanaged grassland Managed grassland Arable Silty loam (26/57/17) Flinty silty clay loam (13/62/25) Clay loam (23/41/36) 25 23 20 1928 1959 1956 18.7; 16.2) (30.5; 30.1) (15.0) 1939 1971 1967 (13.2; 11.9) (18.2; 18.1) (13.3) 1950 1987 1985 (11.9; 11.3) (12.5; 13.9) (10.6)

509

510 Table 1 Selected site characteristics of four long-term bare fallow field experiments, and the 511 identification of archived soil samples used for characterization of the molecular composition

512 of soil organic matter.

513

514

515

Code (Figure 2)	Symbol (Figure 1)	Compound	Origin	Key references				
Lignin	0	Lignin derived aromatic compounds	Higher plants	Clifford et al. (1995), Chefetz et al. (2000), Nierop (2001) and Otto et al. (2005)				
Other phenolic	<u>compounds</u>							
P1	*	1,4-Dimethoxy benzene	Higher plants	Chefetz et al. (2000)				
P2	*	1,2,4-Trimethoxy benzene (4-methoxy catechol)	Higher plants	Fabbri & Helleur (1999)				
Aliphatic comp	Aliphatic compounds							
FAmicro	\diamond	C14, C14i, C15i,a and C17i,a n-alkanoic acids	Microorganisms	Wannigama et al. (1981), Quénéa et al. (2012)				
FA_lc	•	C20-32 even chain n-alkanoic acid	Higher plants	Chefetz et al. (2000), Wannigama et al. (1981)				
FA16	FA16	C16 n-alkanoic acid	Ubiquitous	Nierop (2001)				
FA18	FA18	C18 n-alkanoic acid	Ubiquitous	Wiesenberg et al. (2010)				
FAuns	C16:1 C18:1	C16:1 and C18:1 n-alkanoic acid	Ubiquitous	Wiesenberg et al. (2010)				
Alk_lc	0	C25–33 n-alkanes	Higher plants	Rieley et al. (1991 <u>)</u> , Wiesenberg et al. (2010)				
Alk_ram_sc	0	C13–15 n-alkanes + ramified short chain alkanes	Microorganisms	Han and Calvin (1969 <u>)</u>				
ОН	•	C18–30 n-alkanols	Higher plants	Kolattukudy (1980 <u>)</u> , Quénéa et al. (2006)				
ωΟΗ	٦	C16–26 even chain x-hydroxyalkanoic acids	Higher plants (Cutin and Suberin)	Kolattukudy (1980) and Nierop (2001)				
Dia_sc	C	C8, C9 n-alkanedioic acids	Ubiquitous	Kolattukudy (1980) and Nierop (2001), Grasset & Amblès (1998)				
Dia_lc	(C18, C22 and C24 <i>n</i> -alkanedioic acids	Higher plants (Cutin and Suberin)	Kolattukudy (1980) and Nierop (2001)				
DiOH	DiOH16	8,16 - 9,16 and 10, 16 or 18 dihydroxyhexadecanoic acids	Higher plants (Cutin)	Riederer et al. (1993) and Del Río & Hatcher (1998)				
TriOH	TriOH	9,10,18 trihydroxyoctadecanoic acid	Higher plants (Cutin)	Otto & Simpson (2006)				
Other compour	Other compounds							
Ch	С	Carbohydrates	Ubiquitous					
N-compounds	N	N-containing compounds	Ubiquitous					

Table 2 Identified pyrolysis products, the probable origins of each product or group of products, and associated key references