

Evaluation of CT Scan Usability for Saudi Arabian Users

Saad Aldoihi, Omar Hammami

▶ To cite this version:

Saad Aldoihi, Omar Hammami. Evaluation of CT Scan Usability for Saudi Arabian Users. International Conference on Computer, Information, and Telecommunication Systems, Jul 2018, Colmar, France. hal-01841450

HAL Id: hal-01841450

https://hal.science/hal-01841450

Submitted on 17 Jul 2018

HAL is a multi-disciplinary open access archive for the deposit and dissemination of scientific research documents, whether they are published or not. The documents may come from teaching and research institutions in France or abroad, or from public or private research centers.

L'archive ouverte pluridisciplinaire **HAL**, est destinée au dépôt et à la diffusion de documents scientifiques de niveau recherche, publiés ou non, émanant des établissements d'enseignement et de recherche français ou étrangers, des laboratoires publics ou privés.

Evaluation of CT Scan Usability for Saudi Arabian Users

Saad Aldoihi Computer and System Engineering. ENSTA PARISTECH Palaiseau, France saad.aldoihi@ensta-paristech.fr

Omar Hammami

Computer and System Engineering

ENSTA PARISTECH

Palaiseau, France
hammami@ensta-paristech.fr

Abstract— Like consumer electronic products, medical devices are becoming more complicated, with performance doubling every two years. With multiple commands and systems to negotiate, cognitive load can make it difficult for users to execute commands effectively. In the case of medical which use advanced technology and require multidisciplinary inputs for design and development, cognitive workload is a significant factor. As these devices are very expensive and operators require specialized training, effective and economical methods are needed to evaluate the user experience. Heuristic evaluation is an effective method of identifying major usability problems and related issues. This study used heuristic evaluation to assess the usability of a CT scan and associated physical and mental loads for Saudi Arabian users. The findings indicate a gender difference in terms of consistency, flexibility, and document attributes, with a statistically significant gender difference in mental load.

Keywords— Usability, CT scan Heuristic Evaluation, Human-computer Interaction.

I. INTRODUCTION

In performing a CT scan, it is important to ensure effective interaction between the radiologist and the CT scan device itself as well as the patient. In particular, the impeded speech command, which directs the patient to take, hold, and release their breath (available in many languages) is a key interaction between operator and machine. This fundamental task involves multiple disciplines, including Human Computer Interaction, Human Computer Design, and Usability. As much of the scan's accuracy depends on how fluently the operator can interact with the machine, designers are under pressure to extend the machine's capabilities and usability. According to the FDA database MAUDE [1], 437 incidences of "User used incorrect product for intended use" were reported in the years 2016 and 2017, 11 of which resulted in death. For that reason, designers have a serious responsibility to ensure devices usability. This is not a straightforward matter like following a cooking recipe but depends on rules that emphasize goals rather than sets of actions [2]. In most tasks, the interactions between operator and device are goal-oriented; once the user completes the desired task successfully and efficiently, the goal can be said to have been met [3]. In the case of a CT scan, the goal is achieved when the radiologist effectively completes successful testing of the patient.

In relation to usability, safety is a critical consideration when assessing the success of a CT scan. One study [4] showed that CT emits as much radiation as 200 chest X-rays, which for the average person is equivalent to more than seven years exposure in a natural setting. The same article reported that children commonly received adult doses of radiation. In her Testimony [5] before The United States House of Representatives Health Committee Subcommittee on Energy and Commerce, Rebecca Smith-Bindman MD stated that the most common type of CT scan emits a level of radiation equivalent to 1500 dental X-rays, and that in some CT scan models, the level is equivalent to 5,000 such X-rays. In most cases, whether on the basis of fact and reason or unfounded speculation, patients express concern about the possible effects of a CT scan on their health.

As it is difficult to determine or evaluate current usability practices within the medical device industry, medical device usability issues need to be publicized, analyzed, and explained [6]. Other industries such as air traffic control and nuclear energy have benefited immensely from human factors and usability practices to eliminate errors and improve safety [7]–[9]. Ultimately, whatever the industry, human factors and usability analyses are safety-driven [10]. To the best of our knowledge, no existing study has applied heuristic evaluation specifically to CT scans. Any related studies have not measured CT scans as a direct product but rather as part of a picture archiving and communication system (PACS) or medical imaging software. To the best of our knowledge, this is the first paper to specifically apply heuristic evaluation to CT scans.

II. CONSOLIDATED USABILITY ATTRIBUTES

A. Baseline attributes

Nielsen and Molich [11] proposed a new method for evaluating usability, which they called "heuristics", and heuristic evaluation has since become a popular tool because of its effectiveness and low cost. Following its successful application in evaluating the user interface, heuristic evaluation has since been adopted in other domains [12]. Nielsen [13] introduced ten heuristics that serve as an evaluation guide for practitioners: 1) visibility of system status; 2) match between system and real world; 3) user control and freedom; 4) consistency and standards; 5) error prevention; 6) recognition rather than recall; 7) flexibility and efficiency of use; 8) aesthetic and minimalist design; 9)

help for users to recognize, diagnose, and recover from error; and 10) help and documentation. As many authors in the usability field have sought to develop definitions and a holistic approach to usability, it may be inferred that usability cannot be consolidated as a single attribute, and many attempts have been made to compile a list of attributes. Similarly, Makoid [14] noted that there is no single agreed definition of usability; instead, different definitions may incorporate different parameters and attributes. Nevertheless, there is consensus on the importance of usability, and international organizations such as ISO have introduced usability attributes for the purposes of standardization. As noted by Shneiderman and Plaisant [15], standardization accelerates industry adoption

B. Improved attributes

Shneiderman and Plaisant [15] postulated that it is extremely difficult to designers to accomplish the final design without being forced to tradeoffs between attributes. In other word, increasing effectiveness of one attribute comes on the expenses of the another attributes. In order to achieve better yield of discovering usability problem, traditional heuristic evaluation has been modified, extended, and improved to suit a specific domain or task [16]. To Ling and Salvendy [16] heuristics evaluation categorized into three approaches: 1) alteration of the evaluation procedure, 2) expansion of the heuristics evaluation procedure, and 3) extending the HE method with a conformance rating scale. In the medical equipment domain, Zhang, et al (2003) developed heuristics evaluation which are extended and modified version of Nielsen [17] and Shneiderman [18]. Zhang et al. [19] combined Nielsen [17] and Shneiderman [18] to constitute an extended and more fitted heuristics to medical devices.

III. METHOD

A. Participant

Careful sampling is a crucial element of successful research. In user research studies, recruiting participants who meet precisely determined criteria can prove very challenging [20]. Cairns and Cox [21] insisted that recruiting people with specialist knowledge is essential to user study success. To ensure scientific integrity, the authors carefully specified a rigorous pre-qualification procedure to eliminate unwanted participants. To qualify as a participant, candidates had to meet three criteria: 1) their primary work involved handling and operating CT scans; 2) their job category was radiology (Radiologist or Technician); and 3) they were currently working in the Saudi public healthcare system. At the time of this study, there were 400 CT scan technicians working in the public sector, and there were about 191 CT scan devices (according to the Radiology Department in the Ministry of Health, November 2017). In total, there were 44 participants, ranging in age from 20 to 49 years (26 male and 18 female). Table 1 shows the participants' demographic data.

TABLE I. PARTICIPANT DEMOGRAPHIC

Variable	Frequency	N %
Gender		

Male	26	59.10%		
Female	18	40.90%		
Total	44	100%		
Age	•			
20-29	14	31.80%		
30-39	23	52.30%		
40-49	7	15.90%		
Total	44	100%		
Level of Education				
Diploma	11	25.00%		
Bachelor	25	56.80%		
Master	8	18.20%		
Total	44	100%		
Years of Experience				
0-3 years	16	36.40%		
4-7 years	11	25.00%		
8-11 years	9	20.50%		
12+	8	18.20%		
Total	44	100%		
Radiology Job Title				
Consultant Technician	1	2.30%		
Registrar	3	6.80%		
Senior Technician Specialist	9	20.50%		
Technician	15	34.10%		
Technician Specialist	16	36.40%		
Total	44	100%		
Nationality		l		
Filipino	7	15.90%		
Indian	1	2.30%		
Pakistani	2	4.50%		
Saudi	33	75.00%		
Sudanese	1	2.30%		
Total	44	100%		
	1	1		

B. Instrument

The study instrument comprised two elements, the first of which was a two-part questionnaire. The first part gathered information about participant characteristics including gender, age, educational level, years of experience, job title, and nationality. The six measured variables included the following options: (1) Gender (Male, Female); (2) Age (20–29, 30–39, 40–49); (3) Level of Education (Diploma, Bachelor, Master); (4) Years of Experience (0–3 years, 4–7 years, 8–11 years, 12+ years); (5) Radiology Job Title

(Technician, Technician Specialist, Senior Technician Specialist, Consultant Technician, Registrar); (5) Nationality (Open).

As shown in Fig. 1, the second element comprised two adapted questionnaires. The first section adapted the standard heuristic evaluation approach to identify major usability issues vis-à-vis CT scan, based on Zhang et al.'s [19] approach to heuristic evaluation. As shown in Table 2, heuristic evaluation tends to measure CT scan usability in terms of 14 attributes: (1) Consistency; (2) Visibility; (3) Match; (4) Minimalism; (5) Memory; (6) Feedback; (7) Flexibility; (8) Message; (9) Error; (10) Closure; (11) Undo; (12) Language; (13) Control; (14) Document. Each attribute was measured by items ranked on a five-point Likert scale (0 = *No Problem*, 1 = *Cosmetic*, 2 = *Minor*, 3 = *Major*, 4 = *Usability Catastrophe*).

In a third step, NASA-TLX [22] was used to assess the physical and mental loads associated with operating a CT scan. The questionnaire measured the following variables: (1) Physical, (2) Mental, (3) Frustration, (4) Discomfort. Responses were again based on a five-point Likert scale (1 = Low, 2 = Fairly Low, 3 = Medium, 4 = Fairly High, 5 = High).

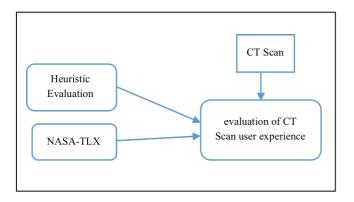


Fig. 1. Model Framework

The second set was field observation. The first author conducted 16 hours of on-site observations at King Saud Medical City (KSMC) to investigate technicians' use of the CT scan in terms of usability and physical and mental loads. During that time, 8 hours were dedicated to CT scan operation in the Emergency Room (ER), and the other 8 hours were dedicated to CT scan operation in the Radiology Department. KSMC was chosen as the observation site after careful evaluation of several Riyadh hospitals in terms of throughtput and diversity of patients.

The observed technicians were made aware of the study's purpose, and a consent form was distributed and obtained from each participant.

TABLE II. USABILITY ATTRIBUTES AS DEFINED BY ZHANG [19]

Attribute	Explanation
Consistency	Consistency and standards: Users should not have to wonder whether different words, situations, or actions mean the same thing. Standards and conventions in product design should be followed.

Visibility	Visibility of system state: Users should be informed
	about what is going on with the system through
	appropriate feedback and display of information.
Match	Match between system and world: The image of the
	system perceived by users should match the model the
	users have about the system.
Minimalist	Minimalist: Any extraneous information is a
	distraction and a slow-down.
Memory	Minimize memory load: Users should not be required
	to memorize a lot of information to carry out tasks.
	Memory load reduces users' capacity to carry out the
	main tasks.
Feedback	Informative feedback: Users should be given prompt
	and informative feedback about their actions.
Flexibility	Flexibility and efficiency: Users always learn and
	users are always different. Give users the flexibility of
	creating customization and shortcuts to accelerate
	their performance.
Maggagg	Good error messages: The messages should be
Message	informative enough such that users can understand the
	nature of errors, learn from errors, and recover from
	1
	errors.
Error	Prevent errors: It is always better to design interfaces
	that prevent errors from happening in the first place.
Closure	Clear closure: Every task has a beginning and an end.
	Users should be clearly notified about the completion
	of a task.
Undo	Reversible actions: Users should be allowed to
	recover from errors. Reversible actions also
	encourage exploratory learning.
Language	Use users' language: The language should be always
	presented in a form understandable by the intended
	users.
Control	Users in control: Do not give users that impression
Control	that they are controlled by the systems.
Document	Help and documentation: Always provide help when
Document	needed, ideally context-sensitive help.
1	needed, ideally context sensitive neip.

IV. RESULTS

A. Questionnaires reliability

The reliability of the heuristic questionnaire and NASA-TLX was measured using Cronbach's alpha. For the heuristic questionnaire, alpha was .98; for NASA-TLX, alpha was .79. As a rule of thumb, Leary [23] suggested that a Cronbach alpha in excess of .70 is generally adequate for newly developed questionnaires.

B. Usability attributes

A heuristic evaluation was conducted to identify usability issues faced by CT scan technicians. As shown in Fig. 2, the evaluation indicated a potentially catastrophic usability issue (i.e., leading to death) on all 14 tested usability attributes. The results in Fig. 3 show that technicians identified 529 issues in operating the CT scan, ranging in severity from Cosmetic to Catastrophe. Fig. 3 shows the combined severity for all 14 attributes, incorporating Cosmetic (88.2 cases), Minor (193.2 cases), Major (180.7 cases), and Catastrophe (66.9 cases).

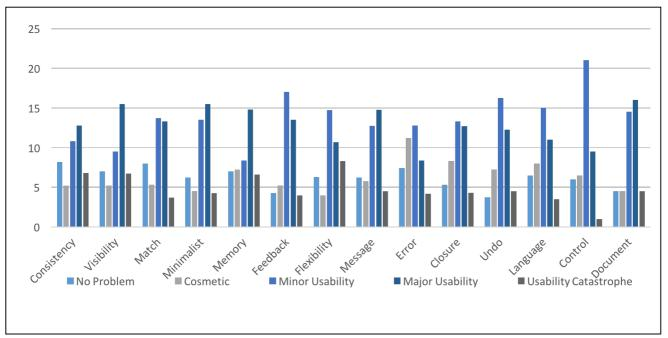


Fig. 2. Usability issues by attribute

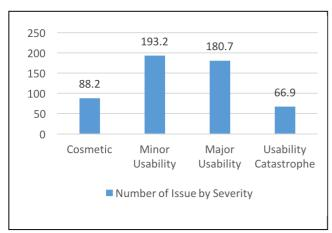


Fig. 3. Number of issues categorized by severity

1) Gender

Of 14 attributes, Mann Whitney tests showed a difference between Male and Female on Consistency (z = 2.21, p = .027, 2-sided); Flexibility (z = 1.99, p = .046, 2-sided); and Document (z = 2.09, p = .036, 2-sided).

2) Age, Level of Education, and Years of Experience The nonparametric Kruskal-Wallis test showed no differences between category groups.

C. NASA-TLX

NASA-TLX was used to identify the physical and mental loads associated with operating the CT scan. As shown in Fig. 4, a total of 3 cases registered high on physical load; 10 cases registered high on mental load; 2 cases registered high on frustration; and 5 cases registered high on discomfort.

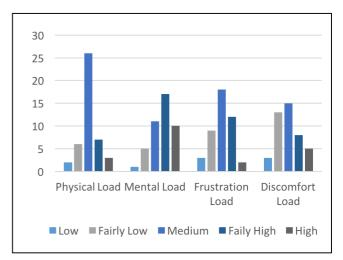


Fig. 4. NASA-TLX severity

1) Gender

A Mann Whitney test showed a difference between Male and Female on mental load (z = 3.23, p = .001, 2-sided).

2) Age and Level of Education

The nonparametric Kruskal-Wallis test showed no difference between category groups.

3) Years of Experience

A Kruskal-Wallis test showed a statistically significant difference by years of experience for at least one group on Frustration ($x^2 = 10.9$, p = .012) and Discomfort ($x^2 = 9.2$, p = .026). Dunn's pairwise test was performed for the six pairs of groups. There was strong evidence (p = .006, adjusted using the Bonferroni correction) of a difference in Frustration between 0–3 years and 8–11 years. The same pair also differed significantly (p = .036, adjusted using the Bonferroni correction) on Discomfort.

V. CONCLUSION

Advances in technology entail advances in systems, increasing the pressure on users to manage complexity safely and efficiently. These findings support the mounting evidence of physical load (high = 3, fairly high = 7, medium = 26) where users see themselves as contributing physically to operate a CT. As 86.3% of users believed that operating CT scan involves medium to high mental load, manufacturers should pursue designs that reduce both physical and mental loads. Across the 14 usability attributes, 66.9 cases of Catastrophic usability were recorded. These should be fixed immediately before allowing the product to go to market. To ensure that users are willing and able to operate within the confines of rigid safety and regulatory guidelines, manufacturers should devote more effort to CT scan usability.

These findings add to mounting evidence that users differ according to gender and years of experience. In the context of CT scan operation, males and females different on the Consistency attribute (Sequence of action, Color, Layout, Font, Terminology, and Standards). For that reason, it is recommended that designers should provide customizable options to suit end-user needs and requirements. In addition, as males and females differed significantly on mental load, designers should take account of these differences in the design process and should actively iterate to the end of the process, testing and comparing in order to accommodate the usability needs of both genders.

ACKNOWLEDGMENT

Saad Aldoihi thanks King Abdulaziz City Of Science and Technology for making this research possible by providing scholarship assistance. A thank you goes to Saudi Health Ministry for providing access to its hospitals and employees. A special thanks go to all participants who made the time and effort to participate in this study.

REFERENCES

[1] "MAUDE - Manufacturer and User Facility Device Experience," accessdata.fda.gov. [Online]. Available: https://www.accessdata.fda.gov/scripts/cdrh/cfdocs/cfmaude/searc h.cfm.

- [2] J. Johnson, Designing with the Mind in Mind: Simple Guide to Understanding User Interface Design Guidelines. Elsevier, 2014.
- [3] I. S. MacKenzie, *Human-Computer Interaction: An Empirical Research Perspective*. Elsevier Science, 2012.
- [4] "The surprising dangers of CT scans and X-rays," Consumer Reports magazine, Mar. 2015.
- [5] Improving the Safety of Medical Imaging. 2012.
- [6] K. R. Campoe, "Medical device usability analyses: An integrative review," presented at the Proceedings of the International Symposium on Human Factors and Ergonomics in Health Care, 2013, vol. 2, pp. 123–130.
- [7] S. J. Alper and B.-T. Karsh, "A systematic review of safety violations in industry," *Accident Analysis & Prevention*, vol. 41, no. 4, pp. 739–754, 2009.
- [8] G. H. Lewis, R. Vaithianathan, P. M. Hockey, G. Hirst, and J. P. Bagian, "Counterheroism, common knowledge, and ergonomics: concepts from aviation that could improve patient safety," *The Milbank Quarterly*, vol. 89, no. 1, pp. 4–38, 2011.
- [9] M. C. Scanlon and B.-T. Karsh, "The value of human factors to medication and patient safety in the ICU," *Critical care medicine*, vol. 38, no. 6 0, p. S90, 2010.
- [10] C. A. Miller, "Lessons from Another Industry: Aviation, Usability, and Medical Device Design," *Biomedical instrumentation & technology*, vol. 47, no. s2, pp. 40–44, 2013.
- [11] J. Nielsen and R. Molich, "Heuristic evaluation of user interfaces," presented at the Proceedings of the SIGCHI conference on Human factors in computing systems, 1990, pp. 249–256.
- [12] S. Hermawati and G. Lawson, "Establishing usability heuristics for heuristics evaluation in a specific domain: Is there a consensus?," *Applied ergonomics*, vol. 56, pp. 34–51, 2016.
- [13] J. Nielsen, "10 usability heuristics for user interface design," Nielsen Norman Group, vol. 1, no. 1, 1995.
- [14] L. Makoid, C. Forte, and J. Perry, "An Empirical Model for Usability Evaluation Based on the Dynamics of the Human-Computer Interface," Technical Report TR-85-15, North Carolina State University, 1985.
- [15] B. Shneiderman and C. Plaisant, "Designing the User Interface: Strategies for Effective Human-Computer Interaction," 2004.
- [16] C. Ling and G. Salvendy, "Extension of heuristic evaluation method: a review and reappraisal," *Ergonomia IJE & HF*, vol. 27, no. 3, pp. 179–197, 2005.
- [17] J. Nielsen, Usability Engineering. 1994.
- [18] B. Shneiderman, "Designing the user interface: strategies for effective human-computer interaction," Designing the user interface: strategies for effective human-computer interaction, 3rd edn, by B. Shneiderman, 1998, Addison-Wesley, Reading, MA, USA (ISBN: 0-201-69497-2)., 1998.
- [19] J. Zhang, T. R. Johnson, V. L. Patel, D. L. Paige, and T. Kubose, "Using usability heuristics to evaluate patient safety of medical devices," *Journal of biomedical informatics*, vol. 36, no. 1–2, pp. 23–30, 2003.
- [20] W. Albert, T. Tullis, and D. Tedesco, Beyond the Usability Lab: Conducting Large-scale Online User Experience Studies. Elsevier Science, 2009.
- [21] P. Cairns and A. L. Cox, Research Methods for Human-Computer Interaction. Cambridge University Press, 2008.
- [22] S. G. Hart, "NASA Task load Index (TLX). Volume 1.0; Paper and pencil package," 1986.
- [23] M. R. Leary, Introduction to Behavioral Research Methods. Pearson, 2016.