



Marketing resource allocation in duopolies over social networks

Vineeth Varma, Irinel-Constantin Morarescu, Samson Lasaulce, Samuel Martin

► To cite this version:

Vineeth Varma, Irinel-Constantin Morarescu, Samson Lasaulce, Samuel Martin. Marketing resource allocation in duopolies over social networks. IEEE Control Systems Letters, 2018, 2 (4), pp.593-598. 10.1109/LCSYS.2018.2846185 . hal-01814187

HAL Id: hal-01814187

<https://hal.science/hal-01814187>

Submitted on 13 Jun 2018

HAL is a multi-disciplinary open access archive for the deposit and dissemination of scientific research documents, whether they are published or not. The documents may come from teaching and research institutions in France or abroad, or from public or private research centers.

L'archive ouverte pluridisciplinaire **HAL**, est destinée au dépôt et à la diffusion de documents scientifiques de niveau recherche, publiés ou non, émanant des établissements d'enseignement et de recherche français ou étrangers, des laboratoires publics ou privés.

Marketing resource allocation in duopolies over social networks

Vineeth S. Varma, Irinel-Constantin Morărescu, Samson Lasaulce, and Samuel Martin

Abstract—One of the key features of this paper is that the agents’ opinion of a social network is assumed to be not only influenced by the other agents but also by two marketers in competition. One of our contributions is to propose a pragmatic game-theoretical formulation of the problem and to conduct the complete corresponding equilibrium analysis (existence, uniqueness, dynamic characterization, and determination). Our analysis provides practical insights to know how a marketer should exploit its knowledge about the social network to allocate its marketing or advertising budget among the agents (who are the consumers). By providing relevant definitions for the agent influence power (AIP) and the gain of targeting (GoT), the benefit of using a smart budget allocation policy instead of a uniform one is assessed and operating conditions under which it is potentially high are identified.

Index Terms—Game theory; Network analysis and control; Agents-based systems

I. INTRODUCTION

DUOPOLY is a standard scenario in economics, politics, and marketing that considers the competition between two (dominant) players over a market, for example, see [1]. Illustrative examples of real-life duopolies are Airbus/Boeing in the market of large commercial airplanes, Republican/Democratic parties in the American politics.

Traditional research on competitive games between marketers assumes a homogeneous population of consumers [2], [3]. Unlike these works, we propose a marketing resource allocation based on the influence power that each individual has over the (physical or digital) social network. Basically, we consider that the advertising is done in two steps: the first is done by the marketer that allocate her resources to sway some individuals/agents on her opinion and the second is done by the agents of the social network who influence each other. Consequently, each marketer has to target appropriate influential agents in the network in order to optimize her revenue. Since the focus of the paper is on the resource allocation of the marketer, the second step is modeled by a simple opinion dynamics model introduced in [4].

There is an obvious gap between the literature of economics and the literature on formal opinion dynamics seen from the control community perspective. On one hand, the literature of economics on the considered problems contains many ideas, concepts, approaches but is not very formal, see [5], [6] which illustrate this point. On the other hand, the control

literature is formal but does not address aspects such as the problem of competition over social networks as we do in the manuscript. Therefore, our approach can be seen as a contribution to bridging this gap and the model we propose can be seen as the first step in this direction. Although some recent studies propose the control of one or few agents (see [7], [8]) in order to enforce consensus, there are very few that deal with the control of opinion dynamics. Besides these methods of controlling opinion dynamics towards consensus, we also find recent attempts to control the discrete-time dynamics of opinions such that as many agents as possible reach a certain set after a finite number of influences [9]. In the literature on *viral marketing*, the idea that members of a social network influence each others purchasing decisions have been studied, with the goal being to select the best set of people, such that marketing to this set would maximize the overall profit by propagation of influence through the network [10]. This problem has since received much attention, including both empirical and theoretical results [11], but these results often consider a single entity influencing the network.

In this paper, we consider two competing marketers who want to use their marketing budget in order to sway on their side as many individuals of the network as possible. Thus, the natural framework to exploit is that of game theory and a reasonable solution concept (for arguments see *e.g.*, [12]) for analyzing such a competition situation is the Nash equilibrium (NE). In [13], the authors consider multiple influential entities competing to control the opinion of consumers under a game theoretical setting. However, this work assumes an undirected graph and a voter model for opinion dynamics resulting in strategies that are independent of the node centrality (*i.e.*, agent influence power). On the other hand, the recently published work [14] considers a similar competition with opinion dynamics over a directed graph but with no budget constraints and by considering the average agents’ opinion instead of the final one; these two differences change the problem significantly.

The main contributions of this paper are the followings. We introduce and analyze a **new generic model for marketing over social networks**. We conduct a **complete equilibrium analysis (existence, uniqueness, determination)** for the corresponding model. We conduct a **numerical performance analysis** that allows one, in particular, to obtain very useful insights in terms of investment for the marketers.

Notation. Let $\mathbb{R}_{\geq 0} := [0, \infty)$ denote the set of non-negative real numbers. If $f(t)$ is a lower semi-continuous function at t_0 , we use the notation $f(t_0^+)$ to imply $f(t_0^+) := \lim_{t \rightarrow t_0, t > t_0} f(t)$. Since we are concerned with a duopoly in this work, for ease of exposition, we will denote by $-i$ when

This work has been funded by the CNRS PEPS project YPSOC

V. S. Varma, I-C. Morărescu and S. Martin are with the Université de Lorraine, CNRS, CRAN, F-54000 Nancy, France, {vineeth.satheeskumar-varma}@univ-lorraine.fr.

S. Lasaulce is with the Laboratoire des Signaux et Systemes (L2S, CNRS-CentraleSupélec-Univ. Paris Sud), Gif-sur-Yvette, France.

$i \in \{1, 2\}$ is a player index, to refer to the index of the other player, i.e. $-i := 1 + i(\text{mod } 2)$.

II. PROBLEM STATEMENT

We consider a market with Firms 1 and 2 that are interested in attracting consumers (referred to as *agents*) to their product. We consider a set of N agents that continuously interact over a fixed social network. In the sequel we denote by $\mathcal{V} = \{1, 2, \dots, N\}$ the set of agents and the social network is represented by a fixed weighted directed graph $(\mathcal{V}, \mathcal{E}, \Omega)$, with \mathcal{E} and Ω respectively representing the set of edges of the graph and the matrix of corresponding weights. To agent $n \in \mathcal{V}$ we assign a normalized scalar opinion $x_n(t) \in (0, 1)$ which denotes the opinion in favor of the product or ideas of Firm 1. The revenue obtained by a firm is assumed to be proportional to its average market share. Thus, for agent n at time $t \in \mathbb{R}_{\geq 0}$, the revenue of Firm 1 is proportional to $x_n(t)$ and for Firm 2 the revenue is proportional to $1 - x_n(t)$. We use $x(t) = (x_1(t), x_2(t), \dots, x_N(t))^T$ to denote the state of the network at any time t , where $x(t) \in \mathcal{X}_0$ and $\mathcal{X}_0 = (0, 1)^N$. We can define $x_{n;i}(t)$ as the opinion of agent n in favor of Firm i , with $x_{n;1}(t) = x_n(t)$ and $x_{n;2}(t) = 1 - x_n(t)$, i.e., the two firms have competing products.

A. External influence model (through marketing campaigns)

In order to obtain a larger market share, Firm i invests according to the investment or action vector which corresponds to the marketing campaign. Without loss of generality we can consider that the campaign is reduced to a time instant and it has an impulsive instantaneous effect on the opinion of the agents. At the campaign instant, Firm i invests according to the vector $a_i \in \mathcal{A}_i$ where the action space for Firm i is

$$\mathcal{A}_i := \left\{ a_i \in [0, b_i]^N \mid \sum_{n=1}^N a_{i,n} \leq B_i \right\} \quad (1)$$

where $b_i \leq B_i \in \mathbb{R}_{\geq 0}$ for $i \in \{1, 2\}$ represent the maximum influence/discount for one specific agent and the total budget, respectively. The vector a_i , $i \in \{1, 2\}$ is called the *action* of Firm i , with $a_{i,n}$ being the marketing expenditure targeted at agent n . The campaign modify the opinions of agents according to a function $\Phi(x_0, a_i, a_{-i}) : \mathcal{X}_0 \times \mathcal{A}_i \times \mathcal{A}_{-i} \rightarrow \mathcal{X}_0$ where $x_0 = (x_{0,1}, \dots, x_{0,N})^T \in \mathcal{X}_0$ is the vector collecting the initial opinions of the agents before the campaign in favour of Firm i , i.e. $x_0 = x(0)$. Without any loss of generality, we consider that the campaign occurs at $t = 0$. In the sequel we consider the function $\Phi(x_{0;i}, a_i, a_{-i}) = (\phi(x_{0,1;i}, a_{i,1}, a_{-i,1}), \dots, \phi(x_{0,N;i}, a_{i,N}, a_{-i,N}))^T$ with

$$\phi(x_{0,n;i}, a_{i,n}, a_{-i,n}) = \frac{x_{0,n;i} + a_{i,n}}{1 + a_{i,n} + a_{-i,n}}, \quad \forall n \in \{1, \dots, N\}. \quad (2)$$

If $x_n(t)$ is seen as the probability of agent n picking the product of Firm 1, $\phi(\cdot)$ corresponds to a Bayesian update rule on the opinion as used in [15]. This probability is updated at the campaign instant $t = 0$, with $a_{1,n}$ increasing the odds of choosing Firm 1, and $a_{2,n}$ increasing the odds of choosing

Firm 2. Note that

$$\phi(x_{n;i}(0), a_{i,n}, a_{-i,n}) = 1 - \phi(x_{n;-i}(0), a_{-i,n}, a_{i,n}),$$

and therefore, the opinion's change is symmetric w.r.t the two firms. This results in the campaign opinion's change

$$x_{n;i}(0^+) = \phi(x_{n;i}(0), a_{i,n}, a_{-i,n}) \quad (3)$$

for all $n \in \mathcal{V}$. The proposed function also satisfies the following properties. If both firms spend very little on agent n , its opinion at 0 is preserved after the campaign as we have

$$\lim_{a_{i,n} \rightarrow 0, a_{-i,n} \rightarrow 0} \phi(x_{0,n;i}, a_{i,n}, a_{-i,n}) = x_{0,n;i}. \quad (4)$$

Additionally, when the resources allocated to agent n are large by both firms (provided that b_i is large), the final opinion depends only on the ratio of investments and not on the initial opinion.

$$\lim_{a_{i,n} \rightarrow \infty, a_{-i,n} \rightarrow \infty, \frac{a_{-i,n}}{a_{i,n}} \rightarrow c} \phi(x_{0,n;i}, a_{i,n}, a_{-i,n}) = \frac{1}{1+c} \quad (5)$$

B. Internal influence model (within the social network)

After the campaign, the consumer's opinion is only influenced by the other consumers of the networks. In this work we consider that opinion dynamics in the social network is characterized by a linear model described by the following differential equation:

$$\dot{x}(t) = -\mathbf{L}x(t) \quad (6)$$

where $\mathbf{L} \in \mathbb{R}^{N \times N}$ is the Laplacian matrix associated with the graph $(\mathcal{V}, \mathcal{E}, \Omega)$, whose components are defined as:

$$L_{m,n} = \begin{cases} \sum_{n=1}^N \Omega_{m,n} & \text{if } m = n \\ -\Omega_{m,n} & \text{if } m \neq n \end{cases} \quad (7)$$

As a result of the marketing campaigns, we have the following hybrid opinion dynamics model

$$\begin{cases} \dot{x}(t) &= -\mathbf{L}x(t) & \forall t \in \mathbb{R}_{\geq 0} \setminus \{0\} \\ x_n(0^+) &= \phi(x_{0,n}, a_{1,n}, a_{2,n}) & \forall n \in \mathcal{V} \end{cases} \quad (8)$$

C. Revenue model

In this work, we assume that the profit is based only on the opinion the agents have after some time $T > 0$. Other profit models such as an integral over time for the opinion have been studied in [14]. In either case, we observe that the profit can be expressed as a linear combination of the opinions after the campaign. We define the *agent influence power* (AIP) of Agent n as follows.

Definition 1: The AIP of Agent n is given by $\rho_n > 0$ where

$$\rho = \mathbf{1}_N^T \exp(-\mathbf{L}T) \quad (9)$$

where $\mathbf{1}_N$ is a column vector of ones.

The net revenue earned by Firm i can therefore be written as the difference between the profit and the marketing expenses resulting in

$$u_1(x_0, a_1, a_2) := \gamma_1 \rho x(0^+) - \lambda_1 \mathbf{1}_N^T a_1, \quad (10)$$

$$u_2(x_0, a_1, a_2) := \gamma_2 \rho [1_N - x(0^+)] - \lambda_2 1_N^\top a_2. \quad (11)$$

where $x_n(0^+) = \phi(x_{0,n}, a_{1,n}, a_{2,n})$, $\gamma_i \geq 0$ is the revenue generated per consumer for Firm i , and $\lambda_i \geq 0$ is the advertising efficiency or pricing factor for Firm i .

D. Game-theoretic formulation of the problem

The ingredients introduced in this section allow us to formulate the problem as a game under strategic form that is, a triplet which is defined as follows:

$$\mathcal{G} = (\{1, 2\}, \{\mathcal{A}_1, \mathcal{A}_2\}, \{u_1, u_2\}), \quad (12)$$

where:

- $\{1, 2\}$ is the set of players (i.e., Firms 1 and 2);
- \mathcal{A}_i defined in (1) is the set of pure actions for Player i ;
- u_i as defined per (10) (11) is the utility function for Firm i .

Throughout the paper we assume non-aligned utility functions and partial control for the players. In other words, in the game theoretical framework, the meaning of optimality is not clear and there is a need for defining a solution concept for the considered problem (see e.g., [12] for further discussion). The solution retained here is the Nash equilibrium (NE) [16], as commonly assumed for duopolies. The definition of a pure NE is as follows.

Definition 2 (Pure NE): A strategy profile $(a_1^*, a_2^*) \in \mathcal{A}_1 \times \mathcal{A}_2$ is a pure NE for \mathcal{G} for a given x_0 if $\forall i \in \{1, 2\}$,

$$\forall a_i \in \mathcal{A}_i, u_i(x_0, a_i^*, a_{-i}^*) \geq u_i(x_0, a_i, a_{-i}^*). \quad (13)$$

III. GAME-THEORETIC ANALYSIS

This section analyse whether the solution of the problem formulated above exists, is unique and how it can be attained.

A. Nash equilibrium analysis

We start by showing that the game \mathcal{G} does have a pure and unique NE. First, we provide some auxiliary lemmas that will help us to characterize the utility function.

Lemma 1: The utility function $u_i(x_{0,i}, a_i, a_{-i})$ is concave w.r.t a_i .

Proof: Recall that $x_{0,n;i}$ stands for the initial opinion of agent n w.r.t. Firm i and that $x_{0,n;i} = 1 - x_{0,n;-i}$. We evaluate

$$\frac{\partial u_i}{\partial a_{i,n}} = \frac{\gamma_i \rho_n}{1 + a_{i,n} + a_{-i,n}} - \frac{\gamma_i \rho_n (x_{0,n;i} + a_{i,n})}{(1 + a_{i,n} + a_{-i,n})^2} - \lambda_i \quad (14)$$

Next, we evaluate

$$\begin{aligned} \frac{\partial^2 u_i}{\partial a_{i,n}^2} &= -\frac{2\gamma_i \rho_n}{(1 + a_{i,n} + a_{-i,n})^2} + \frac{2\gamma_i \rho_n (x_{0,n;i} + a_{i,n})}{(1 + a_{i,n} + a_{-i,n})^3} \\ &= -\frac{2\gamma_i \rho_n (1 - x_{0,n;i} + a_{-i,n})}{(1 + a_{i,n} + a_{-i,n})^3} \end{aligned} \quad (15)$$

Note that $a_{i,n}, a_{-i,n} \geq 0$ and $0 < x_{0,n;i} < 1$ for all $i \in \{1, 2\}$, $n \in \{1, 2, \dots, N\}$. Therefore, we have $\frac{\partial^2 u_i}{\partial a_{i,n}^2} < 0$ for all n .

We can also easily see that $\frac{\partial^2 u_i}{\partial a_{i,n} \partial a_{j,m}} = 0$ for all $m \neq n$. The Hessian of the utility function is therefore a diagonal matrix with all entries negative. Therefore, $u_i(\cdot)$ is concave w.r.t. $a_i \in [0, b_i]^N$. ■

Next, consider the weighted sum of utilities for the game \mathcal{G} for a given initial opinion x_0 defined as

$$\sigma(a, r) := r_1 u_1(x_0, a_1, a_2) + r_2 u_2(x_0, a_1, a_2). \quad (16)$$

for some $r_1, r_2 > 0$. We look at the pseudo-gradient of $\sigma(a, r)$, used by Rosen in [17], and defined as

$$g(a, r) = (r_1 \nabla_{a_1} u_1(a), r_2 \nabla_{a_2} u_2(a))^\top. \quad (17)$$

This allows us to look at the generalized diagonally strict concavity (DSC) condition [17], which can be exploited to prove the uniqueness of the NE.

Definition 3: A function $\sigma(a, r)$ is said to satisfy the DSC for a given $r > 0$ if for every distinct pairs of action profiles a, a' , i.e., with $(a_1, a_2) \neq (a'_1, a'_2)$, $x_0 = x'_0$, we have

$$(a - a')^\top (g(a, r) - g(a', r)) < 0. \quad (18)$$

Lemma 2: The function $\sigma(a, r)$ satisfies the DSC property w.r.t (a_1, a_2) .

Proof: When the utility functions are twice differentiable, a sufficient condition for DSC (see [17, Th.6]) is that

$$G(a, r) + G(a, r)^\top < 0 \quad (19)$$

where $G(a, r)$ is the Jacobian of $g(a, r)$ w.r.t. (a_1, a_2) and (19) means that $G(a, r) + G(a, r)^\top$ is negative definite.

We choose $r = (\frac{1}{\gamma_1}, \frac{1}{\gamma_2})$ and we look at the elements of $G(a, r)$. The diagonal elements are $r_i \frac{\partial^2 u_i}{\partial a_{i,n}^2}$ which are negative as we have already shown in Lemma 1. The off-diagonal elements are in general given by $r_i \frac{\partial^2 u_i}{\partial a_{i,n} \partial a_{j,m}}$. If $m \neq n$, we notice from (14) that $\frac{\partial^2 u_i}{\partial a_{i,n} \partial a_{j,m}} = 0$ for any $j \neq i$.

However, if $m = n$, then the off-diagonal terms of G at positions $(n, N + n)$ and $(N + n, n)$ for $1 \leq i \leq N$ are non zero and can be evaluated as

$$\frac{1}{\gamma_i} \frac{\partial^2 u_i}{\partial a_{i,n} \partial a_{-i,n}} = \rho_n \frac{-1 - a_{-i,n} + 2x_{0,n;i} + a_{i,n}}{(1 + a_{i,n} + a_{-i,n})^3} \quad (20)$$

Note that

$$-1 + 2x_{0,n;i} = 2 - 2x_{0,n;-i} - 1 = -(-1 + 2x_{0,n;-i}).$$

Therefore, the term at $(n, N + n)$ of $G(a, r)$ is opposite to the term at $(N + n, n)$. As a result, $G(a, r) + G(a, r)^\top$ becomes a diagonal matrix with all diagonal entries negative, which is therefore a negative definite matrix. ■

Theorem 1: The game \mathcal{G} has a pure and unique NE.

Proof: Notice that the action space \mathcal{A}_i defined as $a_{i,n} \in [0, b_i]$ with $\sum_{n=1}^N a_{i,n} \leq B_i$ is a convex and compact subset of $\mathbb{R}_{\geq 0}^N$. The utility function is therefore concave w.r.t $a_i \in \mathcal{A}_i$ from Lemma 1, with \mathcal{A}_i being a compact and convex set and is also (jointly) continuous in a . This allows us to use the result in [17, Th.1] and prove that the game \mathcal{G} has at least one pure Nash equilibrium. We can use the result in [17, Th.2] to prove that the NE is unique since the DSC condition shown in Lemma 2 is met if the NE exists. ■

B. Dynamic characterization of the NE

We have shown that \mathcal{G} has a unique pure NE. To evaluate the performance of the two firms at equilibrium it is necessary

to determine the NE. While it is not always possible to express the equilibrium actions, it is possible to fully characterize the equilibrium through a set of dynamic equations, which is given next. The corresponding system of equations can either be seen as a way of numerically determining the NE or as a way of modeling the firms economical behavior. Indeed, we propose to exploit the smooth or continuous time best-response dynamics introduced in [18] and used more recently *e.g.*, in [19], [20]. A continuous-time best-response dynamics is a set of differential equations which allows one to generate a trajectory converging to the NE. It is given by

$$\dot{a}_{i,n} = \beta_{i,n}(x_{0;i}, a_{-i}) - a_{i,n} \quad (21)$$

for all $i \in \{1, 2\}$ and $n \in \mathcal{V}$. The quantity $\beta_{i,n}(x_{0;i}, a_{-i})$ corresponds to the best-response, which is defined by: $\beta_i(x_{0;i}, a_i) := \arg \max_{a_i} \{u_i(x_{0;i}, a_i, a_{-i})\}$. We note that (21) should be a differential inclusion since the best-response function is in general a set-valued function. However, the argmax operation returns singleton sets (due to strict concavity). By definition, if (a_1^*, a_2^*) is a NE of \mathcal{G} at $x_{0;i}$ then

$$a_1^* = \beta_1(x_{0;1}, a_2^*), a_2^* = \beta_2(x_{0;1}, a_1^*) \quad (22)$$

and can be found by computing the unique point in $\mathcal{A}_1 \times \mathcal{A}_2$ where $\beta_{i,n}(x_{0;i}, a_{-i}) - a_{i,n} = 0$ holds for all i, n .

Given an action profile a_{-i} , the best-response by Firm i can be evaluated by optimizing u_i w.r.t. a_i while respecting the budget constraint. Our next proposition gives a method of evaluating β_i . Denote $\beta_{i,n}(x_{0;i}, a_{-i})$ as the n -th component of β_i . Then, we have

Proposition 1: The best-response functions are given by

$$\beta_{i,n}(x_{0;i}, a_{-i}) = \min\{b_i, \max\{0, \alpha_{i,n}(x_{0;i}, a_{-i})\}\} \quad (23)$$

where

$$\alpha_{i,n}(x_{0;i}, a_{-i}) = \sqrt{\frac{\gamma_i \rho_n(x_{0,n;-i} + a_{-i,n})}{\mu_{0;i} + \lambda_i}} - 1 - a_{-i,n} \quad (24)$$

for all $n \in \mathcal{V}$, and $\mu_0 \in \mathbb{R}_{\geq 0}$ is such that

$$\sum_{n=1}^N \beta_{i,n}(x_{0;i}, a_{-i}) \leq B_i, \mu_{0;i} (\sum_n \beta_{i,n}(x_{0;i}, a_{-i}) - B_i) = 0$$

Proof: The optimization problem to be solved in order to evaluate β_i can be written as

$$\begin{aligned} & \text{Maximize}_{a_i} u_i(a_i, a_{-i}) \\ & \text{subject to } \sum_{n=1}^N a_{i,n} \leq B_i \quad \& \\ & 0 \leq a_{i,n} \leq b_i \quad \forall n \end{aligned} \quad (25)$$

Problem (25) necessarily has an optimal solution as u_i is continuous and the optimization space is a compact set. Since all the constraint functions are linear, Karush-Kuhn-Tucker (KKT) conditions [21] can be applied. Additionally, the problem being convex, KKT conditions are not only necessary but also sufficient conditions for optimality. For all $n \in \{-N, \dots, N\}$ let $\mu_n \geq 0$ be the KKT multipliers. We use μ_n for the constraint $a_{i,n} \geq 0$, μ_{-n} for the constraint $a_{i,-n} \leq b_i$ for all $n \in \mathcal{V}$ and $\mu_0 \geq 0$ as the multiplier for the total budget constraint in (25). Then, the KKT conditions can

be written as

$$\begin{cases} \nabla_{a_i} u_i(a_i^*) = \sum_{n=1}^N -\mu_n \nabla_{a_i} a_{i,n}^* + \mu_0 \nabla_{a_i} \sum_{n=1}^N a_{i,n}^* \\ \quad + \mu_{-n} \nabla_{a_i} a_{i,n}^* \geq 0, \\ a_{i,n}^* \leq b_i, \quad \sum_{n=1}^N a_{i,n}^* - B_i \leq 0, \\ \mu_n, \mu_{-n} \geq 0, \quad \forall n \in \{-N, \dots, N\}, \\ \mu_n(a_{i,n}^* - b_i) = 0, \quad \mu_{-n} a_{i,n}^* = 0 \quad \forall n \in \{1, \dots, N\}, \\ \mu_0 (\sum_{n=1}^N a_{i,n}^* - B_i) = 0. \end{cases}$$

In order to evaluate $\nabla_{a_i} u_i(a_i, a_{-i})$, we have

$$\begin{aligned} \frac{\partial u_i(a_i, a_{-i})}{\partial a_{i,n}} &= \gamma_i \rho_n \left(\frac{x_{0,n;-i} + a_{-i,n}}{1 + a_{i,n} + a_{-i,n}} \right)' - \lambda_i \\ &= \gamma_i \rho_n \frac{x_{0,n;-i} + a_{-i,n}}{(1 + a_{i,n} + a_{-i,n})^2} - \lambda_i. \end{aligned} \quad (26)$$

As $x_{0,n;-i}$ and $a_{-i,n}$ are constants, we define $d_{i,n} := \rho_n(x_{0,n;-i} + a_{-i,n})$. Thus, the first KKT condition can be now written as

$$\frac{d_{i,n}}{(1 + a_{i,n}^* + a_{-i,n})^2} = \lambda_1 + \mu_0 + \mu_n - \mu_{-n} \quad (27)$$

which must be satisfied for all $n \in \mathcal{V}$. Let $\mathcal{W}_0 \subseteq \mathcal{V}$ be the set of agents for which $a_{i,n} = 0$ which leaves $\mu_{-n} \geq 0$ free in order to satisfy the KKT condition for $n \in \mathcal{W}_0$. Similarly, let $\mathcal{W}_1 \subset \mathcal{V}$ such that $a_{i,n} = b_i$ for all $n \in \mathcal{W}_1$. Finally, let $\mathcal{W}_3 := \mathcal{V} \setminus \mathcal{W}_1 \setminus \mathcal{W}_0$. Then, we have

$$\beta_{i,n}(x_{0;i}, a_{-i}) = \begin{cases} \sqrt{\frac{d_{i,n}}{\mu_0 + \lambda_i}} - 1 - a_{-i,n} & \forall n \in \mathcal{W}_2 \\ 0 & \forall n \in \mathcal{W}_0 \\ b_i & \forall n \in \mathcal{W}_1 \end{cases} \quad (28)$$

which must be positive. We can use the final complementary slackness condition to solve for μ_0 and get

$$\mu_0 = \left(\frac{\sum_{n \in \mathcal{W}_2} \sqrt{d_{i,n}}}{B_i - b_i |\mathcal{W}_1| + |\mathcal{W}_2| + \sum_{n \in \mathcal{W}_2} a_{-i,n}} \right)^2 - \lambda_i. \quad (29)$$

Therefore \mathcal{W}_2 must be chosen such that $0 \leq \beta_{i,n}(a_{-i}) \leq b_i$ for all $n \in \mathcal{V}$. This gives us (23). We write $\mu_{0;i}$ in the BR function as this parameter is player dependent. Finally, since the problem is concave as shown in Lemma 1, we know that any point in which the KKT conditions are satisfied must also be the global maximum. ■

Practically, the water level $\mu_{0;i}$ can be found with a lower complexity by first sorting all the agents based on $\frac{1+a_{-i,n}}{\sqrt{d_{i,n}}}$. This is because for a given a_{-i} , the agent with a lower value of $\frac{1+a_{-i,n}}{\sqrt{d_{i,n}}}$ will necessarily have a larger $\beta_{i,n}$. This lets us enforce that any agent with 0 resource allocation to have a lower sorting index than the ones based on (24), which in turn will have a lower sorting index than the ones with allocation b_i .

C. Expressing the NE

Although we have provided a dynamical characterization of the NE from which a discrete-time iterative algorithm that converges to the NE, we have no insights on how this NE depends on the various key parameters of the problem. In particular, we would like to determine the relationship between the structure of the resource allocation policy at NE, the AIP

parameter ρ_n , and the initial opinion $x_{0,n;i}$. The following proposition shows that the amount of budget allocated to Agent n at NE increases proportionally with ρ_n , and will decrease if the initial opinion of Agent n is already in favor of Firm i . The allocation also depends on budget constraints, the profit multiplier γ_i , and the advertising efficiency λ_i .

Proposition 2: For each $n \in \mathcal{V}$, the NE $(a_{1,n}^*, a_{2,n}^*)$ is given by

- $(y, 0)$ (or $(0, y)$) if $\exists y \in [0, b_1]$ (or $[0, b_2]$) respectively such that (22) is satisfied by one of these pairs,
- or (y, b_2) (or (b_1, y)) if $\exists y \in [0, b_1]$ (or $[0, b_2]$) respectively such that (22) is satisfied by one of these pairs,
- or $(a_{1,n}^*, a_{2,n}^*) \in (0, b_1) \times (0, b_2)$ and is given by

$$a_{i,n}^* = \left(\frac{k_i}{k_i + k_{-i}} \right)^2 k_{-i} \rho_n - x_{0,n;i}, \quad (30)$$

where $k_i = \frac{\gamma_i}{\lambda_i + \mu_{0;i}}$ and $\mu_{0;i}$ is a common constant for all $n \in \mathcal{V}$ given by (1).

Proof: We observe from (22) and (23) that if $a_{i,n}^*$ for some $i \in \{1, 2\}$, $n \in \mathcal{V}$ is in the interval $(0, b_i)$, then, it must be equal to (24). Looking at (24), we observe that at NE, we have

$$\begin{aligned} a_{1,n}^* &= \sqrt{k_1 \rho_n (1 - x_{0,n} + a_{2,n}^*)} - 1 - a_{2,n}^* \\ a_{2,n}^* &= \sqrt{k_2 \rho_n (x_{0,n} + a_{1,n}^*)} - 1 - a_{1,n}^* \\ \Rightarrow k_1 (1 - x_{0,n} + a_{2,n}^*) &= k_2 (x_{0,n} + a_{1,n}^*) \\ \Rightarrow a_{2,n}^* &= \frac{k_2}{k_1} (x_{0,n} + a_{1,n}^*) - 1 + x_{0,n} \end{aligned} \quad (31)$$

for all $n \in \mathcal{V}$ such that $a_{i,n}^* \in [0, b_i]$, where $k_i = \frac{\gamma_i}{\lambda_i + \mu_{0;i}}$. Substituting back, we get

$$\begin{aligned} \left[\frac{k_2}{k_1} (x_{0,n} + a_{1,n}^*) + x_{0,n} + a_{1,n}^* \right]^2 &= k_1 \rho_n (x_{0,n} + a_{1,n}^*) \\ \Rightarrow (x_{0,n} + a_{1,n}^*) (k_2 + k_1)^2 &= k_1^2 k_2 \rho_n \\ \Rightarrow a_{1,n}^* &= \left(\frac{k_1}{k_1 + k_2} \right)^2 k_2 \rho_n - x_{0,n} \\ a_{2,n}^* &= \left(\frac{k_2}{k_1 + k_2} \right)^2 k_1 \rho_n - (1 - x_{0,n}). \end{aligned} \quad (32)$$

If the resulting $x_{0,i}^* \notin (0, b_i)$ from (32) for some i , then we have the other two cases of the proposition. ■

IV. NUMERICAL PERFORMANCE ANALYSIS

For all simulations we fix $\gamma_1 = \gamma_2 = 1$, $B_1 = B_2 = 10$ and $\lambda_1 = \lambda_2 = 0.1$ implying symmetry between the two firms in advertising efficiency and profit ratios.

A. Network aware marketing versus broadcasting

For a comparison of the proposed graph aware marketing policy with classical policies, we define the *uniform budget allocation (UBA)* policy, i.e., a broadcast strategy as

$$a_i^{\text{UBA}} := \frac{B_i}{N}. \quad (33)$$

This strategy is of particular interest as a broadcast strategy is traditionally used by firms to advertise over media such as television or radio, while social media marketing is targeted to particular users but requires some investment in order to learn the initial opinion of users as well as the network structure.

In Fig. 1, we study the gain a player can make by implementing the best-response strategy (23) instead of a UBA strategy with uniform resource allocation. For this simulation, we consider $N = 100$ with $\rho_n \in \{1, C\}$. This can be interpreted as the AIP of a collection of disconnected star graphs with the internal nodes being the leaders and C representing the influence the leaders have on the rest. If n is a “leader”, he will have $\rho_n = C$, and 1 otherwise. We directly consider this configuration for ρ instead of looking at the exact graph structure in order to highlight the message of this numerical example. The resulting difference in utility between the two strategies is referred to as the *gain of targeting* (GoT), and is measured as

$$\text{GoT} := \frac{u_1(x_0, \beta_1(a_2^{\text{UBA}}), a_2^{\text{UBA}}) - u_1(x_0, a_1^{\text{UBA}}, a_2^{\text{UBA}})}{u_1(x_0, a_1^{\text{UBA}}, a_2^{\text{UBA}})}. \quad (34)$$

We take $x_n(0) = 0.5$ for all $n \in \mathcal{V}$ to remove any bias due to initial opinions. As expected, we observe that a larger disparity in the AIP (C) leads to a larger gain by allocating more resources to the leaders. If there are too few leaders, and C is not large enough (as in $C \in \{5, 10\}$), this profit saturates resulting in a lower gain.

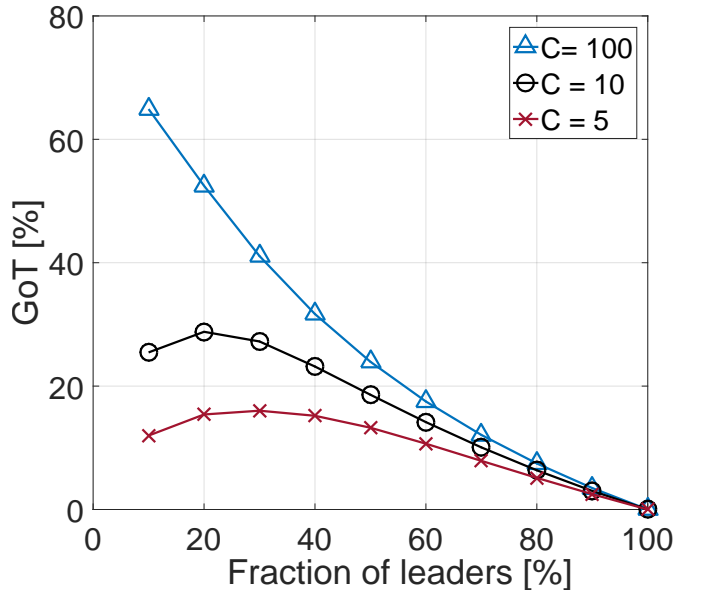


Fig. 1: Gain by implementing the best response strategy over the uniform budget allocation strategy (34) based on the fraction of leaders.

B. Influence of the initial opinions and graph structure

For our next numerical analysis, we use the graph structure shown in Fig. 2 with 15 agents which results in

$$\rho = (0.27, 0.37, 0.98, 0.48, 0.59, 1.58, 0.81, 2.30, 1.09, 1.40, 0.59, 0.81, 0.81, 1.46, 1.46)$$

by taking the duration $T = 10$ and calculating the AIP as $\rho = \mathbf{1}_N^\top \exp(-10\mathbf{L})$. We initialize the starting opinions to a random opinion given by

$$x(0) = (0.26, 0.76, 0.82, 0.10, 0.18, 0.26, 0.6, 0.52, 0.34, 0.18, 0.21, 0.61, 0.68, 0.47, 0.31)^T.$$

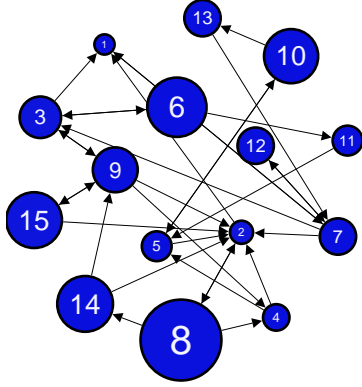


Fig. 2: The size of the nodes are scaled based on the AIP ρ_n .

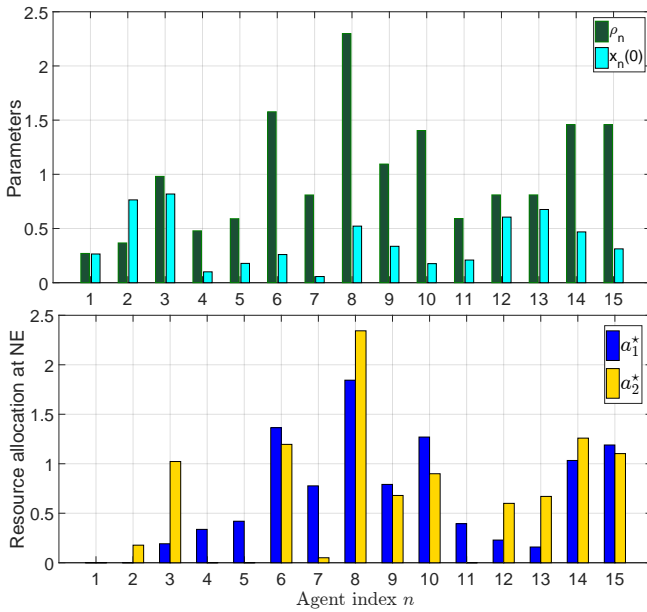


Fig. 3: The sub-figure on top shows the AIP ρ_n and initial opinion $x_n(0)$ for Agent n , $n \in \{1, \dots, N\}$. Corresponding to this initial configuration, the sub-figure on the bottom shows the resource allocation strategies at the NE.

In Fig. 3, we compare the allocation of budget by the two players at the NE. We observe that if $x_n(0)$ is closer to 1, i.e., initially biased towards Firm 1, Firm 2 will invest more to bring it closer to 0 while a starting opinion close to 0 makes Firm 1 invest more. Both firms invest more on agents with a larger AIP ρ_n . This allocation corresponds to the inference from Proposition 2.

V. CONCLUSION

In this paper, we introduce a novel static game model which studies the competition between firms trying to capture a market share by advertising over social media. The consumers of the social network are therefore not only under influence of the other consumers of the network but also of the firms. We conduct a complete equilibrium analysis for the proposed game. Our analysis provides concrete insight into how firms should allocate their budget. In particular, the amount of

budget a firm should invest is shown under typical conditions to be proportional to a quantity which we define as the agent influence power (AIP). Interestingly, our analysis allows one to quantify the gain of targeting (GoT) i.e., the benefit of implementing a smart allocation policy (based on best-response) instead of allocating the available budget uniformly over the consumers. The corresponding gain is clearly shown to be related to the fraction of dominant consumers and the value of their agent influence power. All these encouraging results show the strong interest in developing the proposed framework. One very relevant extension might be given by a stochastic formulation of the problem.

REFERENCES

- [1] N. Singh and X. Vives, "Price and quantity competition in a differentiated duopoly," *The RAND Journal of Economics*, pp. 546–554, 1984.
- [2] L. Friedman, "Game-theory models in the allocation of advertising expenditures," *Operations Research*, vol. 6, no. 5, pp. 699–709, 1958.
- [3] M. Esmaili, M.-B. Aryanezhad, and P. Zeephongsekul, "A game theory approach in seller-buyer supply chain," *European Journal of Operational Research*, vol. 195, no. 2, pp. 442–448, 2009.
- [4] M. H. DeGroot, "Reaching a consensus," *Journal of the American Statistical Association*, vol. 69, no. 345, pp. 118–121, 1974.
- [5] M. Tsang, S.-C. Ho, and T.-P. Liang, "Consumer attitudes toward mobile advertising: An empirical study," *International journal of electronic commerce*, vol. 8, no. 3, pp. 65–78, 2004.
- [6] M. Woerndl, S. Papagiannidis, M. Bourlakis, and F. Li, "Internet-induced marketing techniques: Critical factors in viral marketing campaigns," *International Journal of Business Science and Applied Management*, vol. 3, no. 1, 2008.
- [7] M. Caponigro, B. Piccoli, F. Rossi, and E. Trélat, "Sparse feedback stabilization of multi-agent dynamics," in *Proceedings of the 55th IEEE Conference on Decision and Control*, 2016, pp. 4278–4283.
- [8] F. Dietrich, S. Martin, and M. Jungers, "Control via leadership of opinion dynamics with state and time-dependent interactions," *IEEE Trans. on Automatic Control*, vol. 10.1109/TAC.2017.2742139, 2017.
- [9] R. Hegselmann, S. Kurz, C. Niemann, and J. Rambau, "Optimal opinion control : The campaign problem," *Journal of Artificial Societies and Social Simulation*, vol. 18, no. 3, 2015.
- [10] P. Domingos and M. Richardson, "Mining the network value of customers," in *Proceedings of the seventh ACM SIGKDD international conference on Knowledge discovery and data mining*. ACM, 2001, pp. 57–66.
- [11] D. Arthur, R. Motwani, A. Sharma, and Y. Xu, "Pricing strategies for viral marketing on social networks," in *International Workshop on Internet and Network Economics*. Springer, 2009, pp. 101–112.
- [12] S. Lasaulce and H. Tembine, *Game Theory and Learning for Wireless Networks : Fundamentals and Applications*. Academic Press, 2011.
- [13] A. M. Masucci and A. Silva, "Strategic resource allocation for competitive influence in social networks," in *Communication, Control, and Computing (Allerton)*, 2014 52nd Annual Allerton Conference on. IEEE, 2014, pp. 951–958.
- [14] V. Varma, I.-C. Morarescu, S. Lasaulce, and S. Martin, "Opinion dynamics aware marketing strategies in duopolies," in *56th IEEE Conference on Decision and Control, CDC 2017*, 2017.
- [15] A. Martins, "Continuous opinions and discrete actions in opinion dynamics problems," *International Journal of Modern Physics C*, vol. 19, no. 04, pp. 617–624, 2008.
- [16] J. Nash, "Non-cooperative games," *Annals of Mathematics*, pp. 286–295, 1951.
- [17] J. B. Rosen, "Existence and uniqueness of equilibrium points for concave n-person games," *Econometrica: Journal of the Econometric Society*, pp. 520–534, 1965.
- [18] I. Gilboa and A. Matsui, "Social stability and equilibrium," *Econometrica: Journal of the Econometric Society*, pp. 859–867, 1991.
- [19] A. Matsui, "Best response dynamics and socially stable strategies," *Journal of Economic Theory*, vol. 57, no. 2, pp. 343–362, 1992.
- [20] J. Hofbauer and S. Sorin, "Best response dynamics for continuous zero-sum games," *Discrete and Continuous Dynamical Systems Series B*, vol. 6, no. 1, p. 215, 2006.
- [21] S. Boyd and L. Vandenberghe, *Convex optimization*. Cambridge University Press, 2004.