

Universality in Freezing Cellular Automata

Florent Becker, Diego Maldonado, Nicolas Ollinger, Guillaume Theyssier

▶ To cite this version:

Florent Becker, Diego Maldonado, Nicolas Ollinger, Guillaume Theyssier. Universality in Freezing Cellular Automata. 14th Conference on Computability in Europe (CiE 2018), Jul 2018, Kiel, Germany. pp. 50-59, $10.1007/978\text{-}3\text{-}319\text{-}94418\text{-}0_5$. hal-01772500

HAL Id: hal-01772500 https://hal.science/hal-01772500v1

Submitted on 20 Apr 2018

HAL is a multi-disciplinary open access archive for the deposit and dissemination of scientific research documents, whether they are published or not. The documents may come from teaching and research institutions in France or abroad, or from public or private research centers.

L'archive ouverte pluridisciplinaire **HAL**, est destinée au dépôt et à la diffusion de documents scientifiques de niveau recherche, publiés ou non, émanant des établissements d'enseignement et de recherche français ou étrangers, des laboratoires publics ou privés.

Universality in Freezing Cellular Automata

Florent Becker¹, Diego Maldonado¹, Nicolas Ollinger¹, and Guillaume Theyssier²

Université Orléans, LIFO EA 4022, FR-45067 Orléans, France
 Institut de Mathématiques de Marseille (Université Aix Marseille, CNRS, Centrale Marseille), France, guillaume.theyssier@cnrs.fr

Abstract. Cellular Automata have been used since their introduction as a discrete tool of modelization. In many of the physical processes one may modelize thus (such as bootstrap percolation, forest fire or epidemic propagation models, life without death, etc), each local change is irreversible. The class of freezing Cellular Automata (FCA) captures this feature. In a freezing cellular automaton the states are ordered and the cells can only decrease their state according to this "freezing-order". We investigate the dynamics of such systems through the questions of simulation and universality in this class: is there a Freezing Cellular Automaton (FCA) that is able to simulate any Freezing Cellular Automata, i.e. an intrinsically universal FCA? We show that the answer to that question is sensitive to both the number of changes cells are allowed to make, and geometric features of the space. In dimension 1, there is no universal FCA. In dimension 2, if either the number of changes is at least 2, or the neighborhood is Moore, then there are universal FCA. On the other hand, there is no universal FCA with one change and Von Neumann neighborhood. We also show that monotonicity of the local rule with respect to the freezing-order (a common feature of bootstrap percolation) is also an obstacle to universality.

1 Introduction

Cellular automata (CA for short) are discrete dynamical systems at the crossroad of several reasearch fields and points of view (dynamical systems theory,
computer science, physical modeling, etc). In the pioneering works impulsed by
J. von Neumann and S. Ulam in the 50-60s, when cellular automata were formally defined for the first time, two important themes were already present:
universality [16,13,19] and growth dynamics [20]. Since then, these themes have
received a considerable attention in the literature. Concerning universality, production of examples [1,18] was accompanied by progresses on the formalization
and the theoretical analysis of the concept [17], in particular with the emergence of intrinsic simulations and universality [4,5]. Growing dynamics in cellular automata were also much studied, mostly through (classes of) examples
with different points of view [11,12,7,2]. More recently, substantial work have
been published on models of self-assembly tilings, most of which can be seen as

a particular non-deterministic 2D CA where structures grow from a seed. Interestingly, the question of intrinsic universality was particularly studied in that case [6,15].

A common feature of all these examples is that only a bounded number of changes per cell can occur during the evolution. To our knowledge, the first time that the class of CAs with that feature was considered as a whole is in [21] with a point of view of language recognition. More recently the notion of *freezing* CA was introduced in [10], which captures essentially the same idea with an explicit order on states, and a systematic study of this class (dynamics, predictability, complexity) was started. In particular it was established that the class is Turing universal (even in dimension 1).

In this paper, we study intrinsic universality in freezing CA as a first step to understand universality in growth dynamics in general. Our central result is the construction of such intrinsically universal freezing CA: it shows that the class of freezing CA is a natural computational model with maximally complex elements which can be thought of as machines that can be 'programmed' to produce any behavior of the class. Moreover, the universal CA that we construct are surprisingly small (5 states, see Section 6.3) which is in strong contrast with the complicated construction known to obtain intrinsic universality for the classical self-assembly aTAM model [6]. Our contribution also lays in the negative results we prove (Theorems 5, 6 and 7): interpreting them as necessary conditions to achieve universality for freezing CA, we obtain a clear landscape of the fundamental computational or dynamical features of this class.

The paper is organized as follows. In Section 2 we define the main concepts (freezing CA, and intrinsic simulation) and prove that the use of context-free simulation cannot lead to universality. Section 3 gives a general construction scheme to obtain universal freezing CA giving three positive results in three different settings depending on the dimension, the neighborhood and the maximum number of state changes per cell. In section 4, we show several obstacles to the existence of universal freezing CA: dimension 1, 1 change per cell with von Neumann neighborhood in 2D, and monotonicity.

2 Definitions

Definition 1. A cellular automaton F of dimension d and state set Q is a tuple F = (d, Q, N, f), where d, its dimension is an integer, Q, its set of states is a finite set, $N \subset \mathbb{Z}^d$ is its finite neighborhood, and $f: Q^N \to Q$ is its local function.

It induces a global function, which we also note F, acting on the set of configurations $Q^{\mathbb{Z}^d}$ as follows:

$$\forall c \in Q^{\mathbb{Z}^d}, \forall z \in \mathbb{Z}^d, \ F(c)_z = f(c|_{z+N})$$

Let e_1, \ldots, e_d be the canonical basis of \mathbb{Z}^d ; $VN_d = \{0, e_1, \ldots, e_d\}$ is the von Neumann neighborhood. We also use the following neighborhoods in dimension

2: MN = $\{(0,0), (\pm 1,0), (0,\pm 1), (\pm 1,\pm 1), (\mp 1,\pm 1)\}$ is the *Moore Neighborhood*; LN = $\{(0,0), (1,0), (0,1)\}$ is the *L-neighborhood*.

In many cellular automata from the literature, there is a global bound on the number of times a cell can change: they are bounded-change cellular automata. This property is found in most of the Cellular Automata considered in bootsrap percolation, as well as in other well-known examples such as 'Life without death' [12] and various models of propagation phenomena like in [7]. We say that a CA is k-change if any cell in any orbit changes at most k times of state.

Moreover, in all those examples, the bound is defined through an explicit order on states. Such an automaton is a *freezing cellular automaton*; they were introduced in [10]. This *freezing-order* on state can also be used to define interesting subclasses (see Section 4).

Definition 2 (Freezing Cellular Automaton). A CA F is a \prec -freezing CA, for some (partial) order \prec on states, if $F(c)_z \prec c_z$ for any configuration c and any cell z. A CA is freezing if it is \prec -freezing for some order.

Any freezing CA is k-change for some k (at most the depth of its freezing order, but possibly less). For $V \subset \mathbb{Z}^d$, we note \mathbf{FCA}_V for the class of d-dimensional freezing cellular automata with neighborhood V. Finally, we set $\mathbf{FCA}^d = \bigcup_{V \subset \mathbb{Z}^d} \mathbf{FCA}_V$ and omit d when context makes it clear.

Intrinsic universality is defined through a notion of simulation between CA. Roughly speaking, F simulates G if there is an encoding of configurations of G into configurations of F such that one step of G is simulated through this encoding by a fixed number of steps of F.

Definition 3 (Simulation). Let T > 0, and $B \subseteq \mathbb{Z}^d$ be a d-dimensional rectangular block, with size-vector $b \in \mathbb{Z}^d$. Let $C \subset \mathbb{Z}^d$ be a finite set, with $\mathbf{0} \in C$. Let F = (d, Q, N, f) and G = (d, Q', N', g) be two d-dimensional cellular automata. F simulates G with slowdown T, block B and context C if there is a coding map $\phi: Q_G^C \to Q_F^B$ such that the global map $\bar{\phi}: Q_G^{\mathbb{Z}^d} \to Q_F^{\mathbb{Z}^d}$ verifies:

```
 \begin{array}{l} -\ \bar{\phi} \ \ is \ injective; \\ -\ \forall c \in Q_G^{\mathbb{Z}^d} : \bar{\phi}(G(c)) = F^T(\bar{\phi}(c)). \\ \\ where \ \bar{\phi} \ \ is \ defined \ \ by: \ for \ z \in \mathbb{Z}^d, r \in B, \ \overline{\phi}(c)_{bz+r} = \phi(c|_{z+C})_r \end{array}
```

When $C = \{0\}$, this definition corresponds with the classical notion of 'injective simulation', as in [4,5] and we call it *context-free*.

In the context of freezing CAs, context-free universality is prevented by the irreversibility of any computation performed by a putative U combined with the injectivity of the coding map, as witnessed by the following theorem.

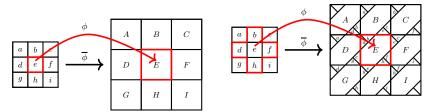
Theorem 1 (No freezing context-free universality). Let $d \in \mathbb{N}$, there is no $F \in \mathbf{FCA}^d$ which is context-free $\mathbf{FCA}_{\mathrm{VN}_d}$ -universal.

Context-sensitive simulation can get us over this hurdle as we show below; it is akin to the notion of conjugacy in symbolic dynamics [14].

3 Constructing Intrinsically Universal FCA

We give a number of constructions for intrinsically universal freezing cellular automata. All of these exhibit the same running theme: if there is a means of crossing information asynchronously, then universality can be reached. This insight yields three constructions which are concrete implementations under various technical constraints of a common abstract construction. The abstract construction can be described by: the structure of macro-cells, the mechanism to trigger state change in each macro-cell, and the wiring between neighboring macro-cells to ensure communication. At this abstract level we assume that there is a mean to cross wires without interference. Another aspect of wiring is the necessity to put delays on some wires in order to keep synchronicity of information: it is a standard aspect of circuit encoding in CAs [1,17], which we won't address in detail here but which can be dealt with by having wires make zigzag to adjust their length as desired. The freezing condition imposes strong restrictions on the way we can code, transport and process information. We focus below on where our construction differs from the classical approach in general CAs.

Wires are Fuses. It is not possible to implement classical wires where bits of information travel freely without violating the freezing condition. In all of our constructions wires are actually fuses that can be used only once and they are usually implemented with two states: 1 stays stable without presence of neighboring 0s and 0 propagates over neighboring 1s. With that behavior our wires can be trees connecting various positions in such a way that a 0 appearing at any position is broadcasted to the whole tree. A finite wire can either be uniformly in state $b \in \{0,1\}$ in which case all leaves 'agree' on the bit of information transported by it, or not uniform in which case information is incoherent between leaves. As it will become clear later, our constructions will use wires between adjacent blocks (or macro-cells) in the simulator CA and our encodings require that those wires are in a coherent state (uniformly $b \in \{0,1\}$): it is precisely in this aspect that we use the power of context sensitive simulations, because the content of a block (or macro-cell) cannot be fixed independently of its neighbors in that case.



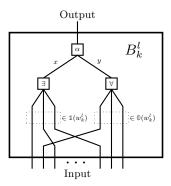
(b) Context-sensitive simulation with (a) Context-free simulation, $C = \{0\}$. context $C = VN_2$.

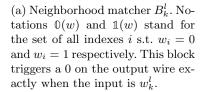
Fig. 1: Coding of states into blocks for the two modes of simulation

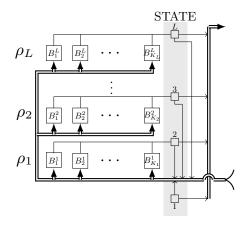
State Codification. In each macro-cell we must code in some way a (possibly very big) state that can change a (possibly very big) number of times: a classical binary encoding would violate the freezing condition so we actually use a unary coding. Given a finite set S and a quasi order (Q, \preceq) , let $q_0 \preceq \ldots \preceq q_{|Q|-1}$ be a linearization of \preceq , and let $\iota(q_i) = i$. Then let $Q_u = 1^*0^+ \cap \{0,1\}^{|Q|}$, and $\phi \in Q \to Q_u : q \mapsto 1^{\iota(q)}0^{|Q|-\iota(q)}$. Note that for any i < |Q| we have $q \preceq q' \Leftrightarrow \phi(q)_i \leq \phi(q')_i$ (where \leq is the lexicographic order). Since ϕ is a bijection, for any cellular automaton F with state set Q, $\bar{\phi} \circ F \circ \bar{\phi}^{-1}$ is a cellular automaton isomorphic to F, with state set Q_u , which we call the unary representation of F. If F is \preceq -freezing, then its unary representation is \leq -freezing. We will use this unary encoding everywhere in the structure of our macro-cells: each state of a simulated CA F will be represented by a collection of wires representing the bits of an element of Q_u defined above. This encoding is coherent with the freezing property of the simulated CA because the fact that states can only decrease corresponds to the fact that the number of wires uniformly equal to 0 increases.

Neighborhood Matchers. The fundamental basic block of our construction is a circuit that detects a fixed pattern in the neighborhood and outputs a bit of information saying: "given this particular neighborhood pattern w, the new state of the macro-cell must be smaller than l". Our unary encoding is adapted for this because the predicate "smaller than l" for a state translates into a condition on a single bit of an element of Q_u , that is to say a single wire in our concrete representation of states. Without loss of generality we assume that F = $(\mathbb{Z}^2, Q_u, f, N)$ is a FCA with state in unary representation. Take $L = |Q_u|$, and m = |N|. For $l \in Q_u$, let $\{w_1^l, ..., w_{K_l}^l\} = \bigcup_{s' \leq l} f^{-1}(s') = \{n \in (Q_u)^N | f(n) \leq l\}$. Take, for some state l, $w_k^l = (q_1, ..., q_m) \in \bigcup_{s' \leq l} f^{-1}(s')$ a fixed neighborhood with output smaller than l; each state q_i is in $\{0,1\}^L$, so w_k^l is a binary word in $\{0,1\}^{mL}$. Given l and k, the logic gate diagram of Figure 2a, the Neighborhood Matcher, called B_k^l , outputs 0 if and only if in the input in the wires is exactly w_k^l or the output cable was already in state 0. The i-th wire joins the i-th letter in w with either the \exists gate on the left if the i-th letter of w_k^l is 1 or the \forall gate on the right if the i-th letter of w_k^l is 0. Gate \exists triggers a 0 on wire x if at least on of its incoming wire is 0, while gate \forall triggers a 0 on wire y if all incoming wires are 0. Note that both behaviors are compatible with the freezing conditions since the set of wires in state 0 can only grow during evolution. The gate α at the top triggers a 0 on the output wire if wire y is in state 0 and wire x is in state 1 (see Figure 2a). It is also a freezing gate, meaning that once it has triggered a 0 it will never change its state again, even if the wire x turns to state 0. Moreover this gate also turns into "trigger" state as soon as the output wire is 0.

Local Function Computation. Now we can compute the local function of F through a macro-cell \mathbb{C}_F , receiving the states $x=(x_n)_{n\in N}$ of the neighborhood as input, and yielding the next state f(x) as output. For this we will divide the space into rows ρ_l for $l \in Q_u$, and some number of columns. Intuitively, the role of row ρ_l is to maintain the information "the current state of the macro-cell is less than l". For a given $l \in Q_u$, ρ_l contains all block B_k^l for $k \in \{1, \ldots, K_l\}$.







(b) Construction of a macro-cell. Single line represent wires transporting one bit and double lines represent multi-bit wires (representing a state).

Fig. 2: Recognizing one neighborhood (left), and wiring these *neighborhood* matchers into a macro-cell which computes the local function of F (right).

The inputs are distributed to each block, and the outputs of all blocks in ρ_l are connected together by a broadcast wire. Thus, the final output in ρ_l is 0 as soon as one block K_k^l triggers, *i.e.* as soon as $f(x) \leq l$, see Figure 2b. Notice that once a neighborhood matcher B_k^l in row l has output 0, the output of the macro-cell it belongs to must be less than l for ever: indeed, at the time when the B_k^l was triggered to output 0 the output value of the Macro-Cell must be less than l by definition of B_k^l , after that time the output is always less than l thanks to the freezing condition on the CA being simulated. Concatenating rows in the right order, we obtain as output of the gate the correct state codification f(x) for any state of the neighborhood x received as input.

Information exchanging. Given these basic blocks, one needs to embed one *macro-cell* per simulated cell on the simulator CA, and wire the inputs and outputs of neighboring macro-cells, as in Figure 3. The wiring between *macro-cells* depends on the neighborhood of the simulated CA. In order to clarify the presentation we will always assume that the simulated CA has a von Neumann neighborhood which is enough to achieve universality thanks to the following lemma.

Lemma 1. For any dimension d and any $F \in \mathbf{FCA}^d$ there is $G \in \mathbf{FCA}^d$ with von Neumann neighborhood that simulates F.

The von Neumann wiring between *macro-cells* in dimension 2 is shown on Figure 3. It is straightforward to generalize it to any dimension. Technically,

thanks to Lemma 1, all the encoding map ϕ we use later have a von Neumann neighborhood context (C in Definition 3).

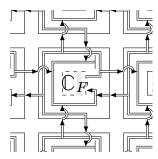


Fig. 3: The dashed block in the middle is a macro cell, as in figure 2b. The fat arrows exchange the state of each macro-cell with its neighbors.

Context-sensitive encoding. Given a configuration c of the simulated CA, the encoding is defined as follows. All wires of the construction are in a coherent state (same state along the wire). Each macro-cell holds a state of the configuration c represented in unary by the rows ρ_l described above. Wires incoming from neighboring macro-cells hold the information about neighboring states (hence the context-free encoding) which is transmitted to each block B_k^l . Inside each of this blocks the inputs arrive at gates " \exists " and " \forall " and these gates have eventually triggered a 0 on wires x and y. However, gate " α " has not yet triggered to preserve the property that the main wire of row ρ_l is coherent and represents the information on the current state of the macro-cell. Starting from that well encoded configuration, a simulation cycle begins by the possible triggering of " α " gates. After some time a well encoded configuration is reached again because changes coming from triggerings of α gates are broadcasted on each row, and, in each block B_k^l , the content up to the α gate is determined by the inputs.

We can now state three variants of the construction which differ essentially in the way crossing of information is implemented.

Theorem 2. $\exists U \in \mathbf{FCA}_{VN_2}$ with 5 states which is 2-change and \mathbf{FCA}^2 -universal.

Theorem 3. $\exists U \in \mathbf{FCA}_{VN_3}$ with 2 states which is 1-change and \mathbf{FCA}^3 -universal.

Theorem 4. $\exists U \in \mathbf{FCA}_{MN_2}$ with 4 states which is 1-change and \mathbf{FCA}^2 -universal.

4 Obstacles to FCA-Universality

The one-dimensional case. Although one-dimensional freezing CA can be computationally universal [10], they cannot be FCA¹-universal. This is a major

difference with CA in general. The intuition behind this limitation is the following: in any given 1D freezing CA, there is a bound on the number of times a zone of consecutive cells can be crossed by a signal; and above this bound, the zone becomes a blocking word preventing any information flow between left and right halves around it.

Theorem 5 (Dimension 1). There is no $F \in \mathbf{FCA}^1$ which is \mathbf{FCA}_{VN_1} -universal, even with context-sensitive simulation.

2D von Neumann 1-change FCA: information crossing. We will show that there is no freezing universal FCA which is 1-change and has the von Neumann neighborhood. This result is to be contrasted with the case of self-assembly tiling where an intrinsically universal system exists [6] (although with an unavoidably more technical definition of simulation). The intuition is that the propagation of state changes in such FCA produces 4-connected paths that can not be crossed in the future of the evolution because only 1 state change per cell is possible. As shown in the construction of Theorem 2, two changes per cell are enough to get rid of this limitation, even with the von Neumann neighborhood.

We will show that no 1-change von Neumann FCA can simulate the following 2-change FCA (\mathbb{Z}^2 , Q_F , LN, f), with $Q_F = \{0, \leftarrow, \downarrow, \leftrightarrow\}$ and where f is defined by

$$f(0,\downarrow,0) = \downarrow f(0,0,\leftarrow) = \leftarrow f(0,*,\downarrow) = \leftarrow f(\downarrow,*,\leftarrow) = \leftarrow$$

and f(a,*,*) = a else, where * stands for any state and the arguments of f correspond to neighborhood LN in the following order: center, north, east.

Theorem 6. There is no automaton in $\mathbf{FCA}_{\mathrm{VN}_2}$ which is 1-change and able to simulate F. Therefore there is no automaton in $\mathbf{FCA}_{\mathrm{VN}_2}$ which is 1-change and $\mathbf{FCA}_{\mathrm{VN}_2}$ -universal.

Monotone FCA: synchronous vs. asynchronous information. As for classical real function, we can consider the property of *monotonicity* in CA: given two configurations, one smaller that the other, their images by the CA compare in the same order. We are particularly interested in the case where the order on configurations is given by the order on states of a freezing CA. Several examples of such monotone FCAs were studied in literature. In particular, a simple model called *bootstrap percolation* was proposed by Chalupa in 1979 [3] to understand the properties in some magnetic materials. This model and several variants were studied from the point of view of percolation theory [11,2], but also from the point of view of complexity of prediction [9].

Definition 4. A \prec -freezing CA F of dimension d with alphabet Q is monotone if it satisfies: $\forall c, c' \in Q^{\mathbb{Z}^d} : c \prec c' \Rightarrow F(c) \prec F(c')$, where \prec is naturally extended to configurations by $c \prec c' \Leftrightarrow \forall z \in \mathbb{Z}^d : c_z \prec c'_z$.

The intuitive limitation of monotone freezing CAs is that they must always produce a smaller state when two signals arrive simultaneously at some cell compared to when one of the two signals arrives before the other. We now exhibit a

freezing non monotone CA F that does precisely the opposite (non-simultaneous arrival produces a smaller state). Next theorem shows that F cannot be simulated by any freezing monotone CA. F is defined by $(\mathbb{Z}^2, \{0, s_1, s_2, w, \Delta\}, LN, f)$ with f given by:

$$-f\left(\begin{bmatrix} s_i \\ w & 0 \end{bmatrix}\right) = s_i \qquad -f\left(\begin{bmatrix} s_2 \\ s_1 & 0 \end{bmatrix}\right) = s_2 \qquad -f\left(\begin{bmatrix} s_1 \\ \triangle & s_1 \end{bmatrix}\right) = s_1$$

$$-f\left(\begin{bmatrix} 0 \\ w & s_i \end{bmatrix}\right) = s_i \qquad -f\left(\begin{bmatrix} s_2 \\ s_1 & w \end{bmatrix}\right) = s_2 \qquad -f\left(\begin{bmatrix} s_1 \\ \triangle & w \end{bmatrix}\right) = s_2.$$

and unspecified transitions let the state unchanged. F is \prec -freezing for the following order on states: $s_2 \prec s_1 \prec 0$, Δ , w. Essentially F is a FCA sending the signals s_1 and s_2 towards south or west along the wires materialized by state w. s_2 can also move on wires made of s_1 . Δ plays the role of a non-monotone local gate: when two signals arrive simultaneously, a s_1 -signal is sent to the south, but when only one signal arrives, a s_2 -signal is sent to the south. F cannot be simulated by any monotone FCA, hence no monotone FCA can be **FCA**-universal.

Theorem 7. For any $d \ge 1$, there is no freezing monotone CA of dimension d which is FCA_{VN_d} -universal.

5 Perspectives

Here are some questions or research directions that we think are worth being considered:

- do CA with a bounded number of change per cell also exhibit intrinsic universality?
- what about intrinsic universality for non-deterministic or asynchronous freezing CA as a generalization of aTAM models?
- what are the limit sets of FCA?
- what can be said about FCA from an ergodic theory point of view (this includes questions from percolation theory)?

References

- 1. E. R. Banks. Universality in cellular automata. In *Eleventh Annual Symposium* on *Switching and Automata Theory*, Santa Monica, California, 1970. IEEE.
- 2. B. Bollobás, P. Smith, and A. Uzzell. Monotone cellular automata in a random environment. *Combinatorics, Probability and Computing*, 24(4):687–722, 2015.
- 3. J. Chalupa, P. L. Leath, and G. R. Reich. Bootstrap percolation on a Bethe lattice. Journal of Physics C Solid State Physics, 12:L31–L35, jan 1979.

- 4. M. Delorme, J. Mazoyer, N. Ollinger, and G. Theyssier. Bulking I: an abstract theory of bulking. *Theor. Comput. Sci.*, 412(30):3866–3880, 2011.
- M. Delorme, J. Mazoyer, N. Ollinger, and G. Theyssier. Bulking II: classifications of cellular automata. *Theor. Comput. Sci.*, 412(30):3881–3905, 2011.
- D. Doty, J. H. Lutz, M. J. Patitz, R. T. Schweller, S. M. Summers, and D. Woods. The tile assembly model is intrinsically universal. In FOCS 2012 Proceedings, pages 302–310, 2012.
- M.A. Fuentes and M.N. Kuperman. Cellular automata and epidemiological models with spatial dependence. *Physica A: Statistical Mechanics and its Applications*, 267(3-4):471 – 486, 1999.
- E. Goles, D. Maldonado, P. Montealegre, and N. Ollinger. On the computational complexity of the freezing non-strict majority automata. In AUTOMATA, pages 109–119, 2017.
- E. Goles, P. Montealegre-Barba, and I. Todinca. The complexity of the bootstraping percolation and other problems. *Theor. Comput. Sci.*, 504:73–82, 2013.
- E. Goles, N. Ollinger, and G. Theyssier. Introducing freezing cellular automata.
 In J. Kari, I. Törmä, and M. Szabados, editors, Exploratory Papers of Cellular Automata and Discrete Complex Systems (AUTOMATA 2015), pages 65-73, 2015.
- 11. J. Gravner and D. Griffeath. Cellular automaton growth on z2: Theorems, examples, and problems. Advances in Applied Mathematics, 21(2):241 304, 1998.
- D. Griffeath and C. Moore. Life without death is P-complete. Complex Systems, 10, 1996.
- 13. J. H. Holland. A universal computer capable of executing an arbitrary number of subprograms simultaneously. In A. W. Bukrs, editor, *Essays on Cellular Automata*, pages 264–276. U. of Illinois Press, 1970.
- D. A. Lind and B. Marcus. An Introduction to Symbolic Dynamics and Coding. Cambridge U. Press, New York, NY, USA, 1995.
- P.-E. Meunier, M. J. Patitz, S. M. Summers, G. Theyssier, A. Winslow, and D. Woods. Intrinsic universality in tile self-assembly requires cooperation. In SODA 2014 Proceedings, pages 752–771, 2014.
- 16. J. Von Neumann. Theory of Self-Reproducing Automata. U. of Illinois Press, 1966.
- 17. N. Ollinger. Universalities in cellular automata. In *Handbook of Natural Computing*, pages 189–229. Springer, 2012.
- N. Ollinger and G. Richard. Four states are enough! Theor. Comput. Sci., 412(1-2):22-32, 2011.
- 19. J. W. Thatcher. Universality in the von neumman cellular model. In A. W. Bukrs, editor, *Essays on Cellular Automata*, pages 132–186. U. of Illinois Press, 1970.
- S. M. Ulam. On some mathematical problems connected with patterns of growth of figures. In A. W. Bukrs, editor, *Essays on Cellular Automata*, pages 219–231. U. of Illinois Press, 1970.
- 21. R. Vollmar. On cellular automata with a finite number of state changes. In W. Knödel and H.-J. Schneider, editors, *Parallel Processes and Related Automata*, volume 3 of *Computing Supplementum*, pages 181–191. Springer Vienna, 1981.

6 Appendices

6.1 Proof of Theorem 1

Proof. Let $d \ge 1$ be any fixed dimension. By contradiction suppose that such an universal F_u with alphabet Q_u exists and consider for any n > 0 the CA F_n with states $Q_n = \{-1, \dots, -n\}$ and von Neumann neighborhood with the following rule: a cell in state q changes to state r if r < q and all its neighbors are in state r, otherwise it stays in state q. F_n is <-freezing. By hypothesis F_u must simulate each F_n because they are all freezing CA by definition. For each n let B_n be the block size in the injection $\phi_n:Q_n\to Q_u^{B_n}$ given by simulation of F_n by F_u (it is a context free simulation so the context C is a singleton). Since Q_n is unbounded then B_n is unbounded, so we can choose n such that B_n has at least one side which is at least two times the radius r_u of the neighborhood of F_u . Without loss of generality we suppose that the left to right side of B_n is long. Consider the configuration x of F_u made by a block $\phi_n(-1)$ at position $\mathbf{0} \in \mathbb{Z}^d$ surrounded by blocks $\phi_n(-2)$. Since F_u on x simulates F_n on the configuration x' made of a -1 surrounded by -2, the block at position **0** in x must become $\phi_n(-2)$ after some time and in particular it must change: let t_0 be the first time such that $F_n^{t_0}(x)$ does not contain the block $\phi_n(-1)$ at position **0**, and consider any position $i \in B_n$ such that $F_u^{t_0}(x)_i \neq x_i$. Note that for any $k \notin B_n$ and any time t we have $F_u^t(x)_k = x_k$ because cells in state -2 don't change during the evolution of x' under F_n so the corresponding blocks in the evolution of x under F_u don't change either: indeed, if such a block becomes different from $\phi_n(-2)$ at some time it will never become again $\phi_n(-2)$ (by the freezing condition on F_u and by injectivity of ϕ_n) thus contradicting the simulation of F_n by F_u through the coding ϕ_n . Therefore it holds that $F_u^{t_0-1}(x)=x$ and necessarily $t_0=1$ so that $F_u(x)_i \neq x_i$. However, since $F_u(x)_i$ depends only on the x_{i+z} for $||z||_{\infty} \leq r_u$ and since $m_n \geq 2r_u$, it is always possible to construct a pair of configurations y of F_u and y' of F_n satisfying the following conditions:

- 1. $y = \overline{\phi}(y')$ (i.e. y is a valid encoding of y');
- 2. $y'_{0} = -1$ and $F_{u}(x)_{i} = F_{u}(y)_{i}$;
- 3. any position in y' is in state -1 or -2 and has both state -1 and state -2 in its von Neumann neighborhood.

Concretely, using symmetries we can suppose without loss of generality that i belong to the left part of the block it belongs to. Then one can choose $y'_{j} = x'_{j}$ for $j \in \{(-1,0),(-1,-1),(-1,1),(0,0),(0,-1),(0,1)\}$ and complete it in a greedy way to satisfy condition 3. Such a choice guaranties that $F_{u}(x)_{i} = F_{u}(y)_{i}$ because for any z with $||z||_{\infty} \leq r_{u}$ we have $x_{i+z} = y_{i+z}$ (by the assumption that i belongs to the left part of its block and the fact the B_{n} is long enough from left to right). y' is a fixed point of F_{n} (by condition 3) so y must be a fixed point of F_{u} (by the freezing condition on F_{u} and the injectivity of ϕ_{n}): this contradicts condition 2 which implies $F_{u}(y)_{i} \neq y_{i}$.

6.2 Proof of Lemma 1

Proof. Consider a FCA F with state set Q, freezing order \prec , neighborhood $N = \{ \boldsymbol{n}_1, \dots, \boldsymbol{n}_k \} \subseteq \mathbb{Z}^d$ and local transition map $\delta : Q^N \to Q$. For a suitable choice of m and for each i $(1 \le i \le k)$ consider a von Neumann connected path $P_i = (\boldsymbol{p}_{i,1}, \dots, \boldsymbol{p}_{i,m})$ of length m linking \boldsymbol{n}_i to $\boldsymbol{0} \colon \boldsymbol{p}_{i,1} = n_i$ and $\boldsymbol{p}_{i,m} = \boldsymbol{0}$ and $\boldsymbol{\Delta}_{i,j} = \boldsymbol{p}_{i,j} - \boldsymbol{p}_{i,j+1} \in \text{VN}_d$ for $1 \le j < m$. Now define a FCA G with von Neumann neighborhood and state set made of mk+1 copies of Q, denoted by projections $\pi_0, \pi_{1,1}, \dots, \pi_{k,m}$ from $Q^{mk+1} \to Q$, and with the following behavior at each step:

- $-\pi_0(G(c)_{\boldsymbol{z}}) = \delta(\pi_{1,m}(c_{\boldsymbol{z}}), \dots, \pi_{k,m}(c_{\boldsymbol{z}})) \text{ if } \delta(\pi_{1,m}(c_{\boldsymbol{z}}), \dots, \pi_{k,m}(c_{\boldsymbol{z}})) \prec \pi_0(c_{\boldsymbol{z}})$ and $\pi_0(c_{\boldsymbol{z}})$ otherwise,
- $-\pi_{i,j+1}(G(c)_{\boldsymbol{z}}) = \pi_{i,j}(c_{\boldsymbol{z}+\boldsymbol{\Delta}_{i,j}}) \text{ if } \pi_{i,j}(c_{\boldsymbol{z}+\boldsymbol{\Delta}_{i,j}}) \prec \pi_{i,j+1}(c_{\boldsymbol{z}}) \text{ and } \pi_{i,j+1}(c_{\boldsymbol{z}}) \text{ otherwise, for } 1 \leq j < m \text{ and } 1 \leq i \leq k,$
- $-\pi_{i,1}(G(c)_{\boldsymbol{z}}) = \pi_0(c_{\boldsymbol{z}}) \text{ if } \pi_0(c_{\boldsymbol{z}}) \prec \pi_{i,1}(c_{\boldsymbol{z}}) \text{ and } \pi_{i,1}(c_{\boldsymbol{z}}) \text{ otherwise, for } 1 \leq i \leq k.$

Intuitively, G realizes in parallel the propagation of neighboring Q-states along paths of the form $z + P_i$ from any cell z and the application of the local transition δ in each cell using the Q-components corresponding to the end of each propagation path P_i . Let's show that G is a freezing CA that simulates F. First, it is clear that G is freezing because in any transition, any component of the state can only decrease according to \prec . Now consider the encoding map $\phi: Q^{\mathbb{Z}^d} \to (Q^{km+1})^{\mathbb{Z}^d}$ defined by:

$$-\pi_0(\phi(c)_{\boldsymbol{z}}) = \pi_{i,1}(\phi(c)_{\boldsymbol{z}}) = c_{\boldsymbol{z}} \text{ for } 1 \leq i \leq k, \\ -\pi_{i,j+1}(\phi(c)_{\boldsymbol{z}}) = \pi_{i,j}(\phi(c)_{\boldsymbol{z}+\boldsymbol{\Delta}_{i,j}}) \text{ for } 1 \leq j < m \text{ and } 1 \leq i \leq k.$$

A configuration $\phi(c)$ is such that the Q-value is constant along P_i paths so only the π_0 components can change when applying G and we necessarily have $\pi_0(G(\phi(c))_z) = F(c)_z$ for $1 \le i \le k$, because F is freezing for the order \prec and $\pi_{i,m}(\phi(c)_z) = c_{z+n_i}$ by the second item above and the definition of paths P_i . Then, in $G(\phi(c))$, only the $\pi_{i,1}$ components can change and it holds that

$$\pi_{i,1}(G^2(\phi(c))_z) = \pi_0(G(\phi(c))_z) = F(c)_z$$

for $1 \leq i \leq k$. Similarly it is straightforward to check that after m+1 steps the two item of the definition of ϕ are again verified and we have: $G^{m+1}(\phi(c)) = \phi(F(c))$. This shows that G simulates F and the lemma follows.

6.3 Proof sketch of Theorem 2

We can make a direct implementation of the abstract construction as a universal FCA is $U = \{\mathbb{Z}^2, \{\Box, \blacksquare, \blacksquare, \biguplus, [\updownarrow], [\lnot], \lnot], [\blacktriangledown], [\blacktriangledown], [\blacktriangledown], [\blacktriangledown], [V], VN, f_u\}$. This is a 2-change FCA with freezing order:

$$\square, \blacksquare, \boxed{\alpha}, \boxed{\exists}, \boxed{\forall} \geq \longleftrightarrow, \boxed{\updownarrow} \geq \blacksquare, \boxed{\alpha}, \boxed{\exists}, \boxed{\forall}.$$

It implements all elements of Section 3 and the states have the following meaning:

- $-\Box$ is the quiescent background,
- \blacksquare is a wire waiting for a signal,
- **\blacksquare** is a signal,
- — (resp. □) an intermediate states to manage a crossing when a first signal already passed horizontally (resp. vertically),
- $\boxed{\alpha}$ (resp. $\boxed{\exists}$ and $\boxed{\forall}$) is the α (resp. $\boxed{\exists}$ and \forall) gate waiting the conditions to trigger,
- \square (resp. \square and \square) is the α (resp. \exists and \forall) gate once it has triggered.

All wires described by the abstract construction are made by drawing trees of degree at most 3 of VN-connected cells in state \blacksquare . The case of \blacksquare with 4 neighbors in state \blacksquare is reserved to manage crossings. Also gates \exists and \forall have unbounded fan-in in the abstract construction. Here we simulate unbounded fan-in by fan-in 2 (which is possible because the semantics of these gates is associative). More precisely, all gates (\square , \exists and $\boxed{\vee}$) receive there first (resp. second) input from their left (resp. right) neighbor and send their output to the top.

The local rule is given by the following set of transitions, any cell which is in a local context not appearing in this list stays unchanged:

$$\begin{array}{c}
n \\
- w \stackrel{\exists}{=} e \mapsto \stackrel{\blacksquare}{=} \text{ if } \stackrel{\blacksquare}{=} \in \{e, w\}, \\
s \\
- \stackrel{\blacksquare}{=} \stackrel{\bullet}{=} \mapsto \stackrel{\bullet}{=} \stackrel{\bullet}{=} \\
s \\
\end{array}$$

Gates output:

$$\begin{array}{c}
 n \\
 - w \blacksquare e \mapsto \blacksquare \text{ if } s \in \{\square, \square, \vee\} \\
 s
\end{array}$$

$$\begin{array}{ccc}
n & & & & & \downarrow \uparrow, \\
& & & & & \downarrow, \\
& & & & & \downarrow \uparrow, \\
& & & & & \downarrow, \\
& \downarrow, \\$$

The gates output transitions are already realized by the behavior of \updownarrow on normal wires. Finally, it is important to note that the crossing transition that transforms a \updownarrow into \blacksquare will not interfere here because it applies only when all states surrounding \updownarrow belongs to $\{\blacksquare,\blacksquare\}$ and in the 3 transitions above to simulate gates, the \updownarrow state generated will have a state among $\{\Box,\boxdot,\updownarrow\}$ as south neighbor. We conclude that 5 states are enough to achieve universality with von Neumann neighborhood in 2D.

6.4 Proof sketch of Theorem 3

The abstract construction works exactly the same way in 3D, the only difference being that there are more neighbors in the 3D version of von Neumann neighborhood. Moreover, the 2D CA constructed in Section 6.3 can be used almost as is to obtain a 3D FCA-universal example. Indeed, all the logic circuitry of macro cell can be done in a planar way and the third dimension matters only in the wiring between 3D macro-cells.

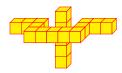


Fig. 4: Crossing signal in 3-D.

To do so, it is sufficient to add the 3-dimensional equivalent of the normal wires transition of Section 6.3. Moreover, we can build a 3D FCA-universal CA which is only 1-change. This is possible by substituting all the crossings mechanics used in Section 6.3 for the crossing given in the Figure 4. Note that crossing transitions are the only place where the intermediate states $\stackrel{\hookrightarrow}{\mapsto}$ and $\stackrel{\circlearrowleft}{\triangleright}$ can disappear. Therefore, when removing those transitions, we get a 1-change FCA with freezing order:

$$\square$$
, $\blacksquare \ge [\leftrightarrow]$, $[\updownarrow]$, \blacksquare .

At this point states $\stackrel{\leftrightarrow}{\rightarrow}$ and $\stackrel{\updownarrow}{\Rightarrow}$ are totally unrelated to crossings and are just used to code the behavior in the gates triggering transitions and the propagation of a at triggered gate outputs. However a cell in 3D has 6 von Neumann neighbors, therefore there is room to code all the different behaviors using less states.

In fact 2 states are enough and FCA-universality is achieved by the 3D von Neumann FCA on $\{0,1\}$ given by:

- a 1 surrounded by exactly two 0s becomes 0;
- 0s stay unchanged.

The 2D version of this FCA was studied in [8] were it was shown that it can implement all necessary synchronous logical gates. By using such planar constructions in the 3D version and using the third dimension to implement asynchronous crossings as above, we can realize the abstract construction of Section 3.

6.5 Proof sketch of Theorem 4

We build an intrinsically universal FCA \mathcal{U}_M with Moore Neighborhood.

$$U_M = \mathcal{CA}(\mathbb{Z}^2, \{\Box, \blacksquare, \blacksquare, \uparrow, \hookrightarrow\}, MN, f_M\}).$$

The local function f_M is an extension of the CA defined in Section 6.3, adding rules using the Moore neighborhood to build a crossing as follows:

$$-f_{M}\left(\begin{array}{c} \bullet \bullet \bullet \\ \bullet \bullet \bullet \bullet \end{array}\right) = \blacksquare \quad -f_{M}\left(\begin{array}{c} \bullet \bullet \bullet \\ \bullet \bullet \bullet \bullet \end{array}\right) = \blacksquare \quad -f_{M}\left(\begin{array}{c} \bullet \bullet \bullet \\ \bullet \bullet \bullet \bullet \end{array}\right) = \blacksquare \quad -f_{M}\left(\begin{array}{c} \bullet \bullet \bullet \\ \bullet \bullet \bullet \bullet \end{array}\right) = \blacksquare ,$$

and the rotations and reflexions of these transitions, where \blacksquare match both \blacksquare and \blacksquare , and

where f_u is the 5-states CA defined in Section 6.3 without the crossings transition. It is therefore a 1-change CA with freezing order \Box , $\blacksquare \ge \blacksquare$, \longleftrightarrow , \updownarrow .

With this local function the realization of crossings is given by Figure 5.





Fig. 5: Crossing signal in Moore neighborhood. If the cell in In 1 (2) is in state

, then after five iterations the cell in Out 2 (1) change to state
(as seen on the right).

As in previous constructions there is room for optimization of the number of states. For instance, one can remove the \hookrightarrow state used in f_u to encode a type of gate. Instead we can use the space allowed by the Moore neighborhood to encode the gate by using different patterns of \square and " in the bottom row of the neighborhood. This give a FCA-universal example with only 4 states.

A natural candidate with only 2 states in this setting is "life without death". It is quite possible that it is FCA-universal. However the circuitry built in [12] to show the P-completeness of this CA cannot be used directly here, in particular it does not yield an implementation of asynchronous crossing. We leave the question of FCA-universality of "life without death" open.

6.6 Proof of Theorem 5

Proof. Suppose that F_u is a freezing 1D CA with radius r and alphabet Q_u that can simulate any freezing 1D CA. There is a constant $M \leq |Q_u|^r$ such that the global state of a group of r consecutive cells of F_u cannot change more than M times. Consider now the CA F with states $Q_M = \{0, \ldots, M+1\}$ defined by: $F(c)_i = \min(c_i, c_{i+1})$ for any configuration c and any $i \in \mathbb{Z}$. F is a freezing CA for the natural order on integers so by hypothesis F_u simulates F using

(context-sensitive) encoding map $\overline{\phi}:Q_M^{\mathbb{Z}}\to Q_u^{\mathbb{Z}}$ defined from a local map ϕ as in Definition 3. If a configuration c of F is such that

$$c_i = \begin{cases} q & \text{if } -k \le i \le k \\ \ge q & \text{if } i < k \\ < q & \text{if } i > k \end{cases}$$

for k larger than the radius of map ϕ , then there is t such that $\overline{\phi}(c)_{[0,r-1]} \neq F_u^t(\overline{\phi}(c))_{[0,r-1]}$: indeed if $F_u^t(\overline{\phi}(c))_{[0,r-1]}$ stays constant with t, then, considering the configuration d such that $c_i = d_i$ for $i \leq k$ and $d_i = q$ for i > k, we also have that $F_u^t(\overline{\phi}(d))_{[0,r-1]}$ is constant (because $F^t(d)_i$ is constant for any $i \geq -k$ and k is larger than the radius of ϕ). Moreover $\overline{\phi}(d)_i = \overline{\phi}(c)_i$ for i < r, therefore we should have $F_u^t(\overline{\phi}(c))_i = F_u^t(\overline{\phi}(d))_i$ for all i < r and all t which would contradict the simulation of F by F_u since $F^t(c)_i$ and $F^t(d)_i$ differ for some t and i < 0.

Consider the following configuration of F:

$$d = {}^{\infty}(M+1) \cdot M^{k_1}(M-1)^{k_2} 3^{k_3} \cdots 1^{k_M} 0^{\infty}$$

where the leftmost occurrence of state M is at position $i = k_0$ for a choice of large enough k_0, \ldots, k_M . By the reasoning above, we must have that $(F_u^t(\phi(d))_{[0,r-1]})_t$ must change M+1 times but this contradicts the definition of M.

6.7 Proof of Theorem 6

Given a FCA F with von Neumann neighborhood, we call *changing path* from z to z' between configurations c and $F^t(c)$ a path z_1, \ldots, z_n such that:

```
-z_1 = z, 

-z_n = z', 

-z_{i+1} \in z_i + \text{VN}_2, \ \forall i = 1, \dots, n, 

-c_{z_i} \neq F^t(c)_{z_i}, \ \forall i = 1, \dots, n.
```

We also say that a position z is *stable* in a configuration c if $F(c)_z = c_z$ and *unstable* if it is not stable.

Lemma 2 (Changing path lemma). Let z be a position in some configuration c and let $t \ge 1$ be such that $F^t(c)_z \ne c_z$, then there exists an unstable position z' in c and a changing path of length at most t from z to z' between configurations c and $F^t(c)$.

Proof. Consider the first time t' such that $F^{t'}(c)_z \neq c_z$. If t' = 1 we are done because in this case z itself is unstable in c. Otherwise, z is stable in c and therefore one of its neighbors must have changed before time t'. Therefore we can apply inductively the lemma on this neighbor with a time $t < t' \le t$ to get a changing path of length at most t - 1 from an unstable position to this neighbor, which we complete into a changing path of length at most t from an unstable position to t.

Proof (Proof of Theorem 6). Suppose by contradiction that such a 1-change FCA $U = (\mathbb{Z}^2, Q, VN, f_s)$ exists. Let $\phi : Q_F^C \to Q^B$ be the encoding map ensuring the simulation of F by U in T steps:

$$\overline{\phi}(F(c)) = U^T(\overline{\phi}(c))$$

with $\overline{\phi}(c)_{\boldsymbol{z}}$ depending exactly on cells $\lfloor \boldsymbol{z}/b \rfloor + C$ of c, where $b \in \mathbb{Z}^2$ is the size-vector of B. The injectivity of $\overline{\phi}$, the simulation and Lemma 2 ensure that there is a finite set $E \subseteq \mathbb{Z}^2$ (depending on C, b and T) such that for any configuration $c \in Q_F^{\mathbb{Z}^2}$:

- if some position z is unstable in c then some position $z' \in bz + E$ is unstable in $\overline{\phi}(c)$;
- if all positions in z+C are stable in c then all positions in bz+B are stable in $\overline{\phi}(c)$.

Let us consider configuration $c^n \in Q_F^{\mathbb{Z}^2}$ for any $n \geq 0$ defined by:

$$c^{n}(z) = \begin{cases} \downarrow & \text{if } z = (0, n), \\ \leftarrow & \text{if } z = (n^{2}, 0), \\ 0 & \text{else.} \end{cases}$$

By definition of F, for any t, $F^t(c^n)$ contains exactly two unstable positions: (0,n-t) and $(n^2-t,0)$ (\downarrow propagates downward, \leftarrow propagates to the left eventually crossing a \downarrow and everything else stays unchanged). Using the observations above and Lemma 2 we deduce that for any large enough n there exist a changing path $P_n = (z_1, \ldots, z_m)$ of length $\Omega(n)$ from $z_1 \in b \cdot (0, n) + E$ to $z_n \in b \cdot (0, -n) + E$ between configurations $\overline{\phi}(c^n)$ and $U^{2nT}(\overline{\phi}(c^n))$. Moreover, choosing n large enough, each position of the path P_n is at distance at most K from the vertical axis where K is a constant given by the simulation that do not depend on n: indeed changes between c^n and $F^{2n}(c^n)$ occur on the vertical axis or at distance at least $n^2 - 2n$ from it. Then, for a suitable choice of a $t_0 \in o(n)$ we have that:

- there is an unstable position z=(x,y) in $U^{(n^2-t_0)T}(\overline{\phi}(c^n))$ with y>K and at distance o(n) from the center (0,0), while all other unstable positions are at distance $\Omega(n)$ from the center;
- there is a position z' = (x', y') with y' < K and at distance o(n) from the center such that $U^{(n^2+t_0)T}(\overline{\phi}(c^n))_{z'} \neq \overline{\phi}(c^n)_{z'}$.

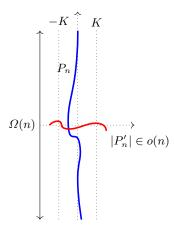


Fig. 6: Changing paths P_n and P'_n that must cross each other.

Using Lemma 2 again, we deduce the existence of a changing path P'_n of length o(n) from z to z' between configurations $U^{(n^2-t_0)T}(\overline{\phi}(c^n))$ and $U^{(n^2+t_0)T}(\overline{\phi}(c^n))$. Given the respective length and endpoints of P_n and P'_n (see Figure 6), they must necessarily cross each other: this is a contradiction because all positions of P_n have already made a change under the action of U after time 2nT, so none of them can change later since U is 1-change.

6.8 Proof of Theorem 7

The key to understand the limitations of monotone FCAs is to establish that some configurations is 'above' another one for the freezing order, and then use the fact that this relation is preserved under iterations. The next lemma gives a tool to obtain such relations in the context of a simulation between FCAs.

Given a CA F and a finite set $E \subseteq \mathbb{Z}^d$, we say that a configuration y is E-locally reachable from a configuration x if for any $i \in \mathbb{Z}^d$ there are configurations x^i and y^i with:

 $-x_{|\mathbf{i}+E}^{\mathbf{i}} = x_{|\mathbf{i}+E};$ $-y_{|\mathbf{i}+E}^{\mathbf{i}} = y_{|\mathbf{i}+E};$ $-F^{t}(x^{\mathbf{i}}) = y^{\mathbf{i}} \text{ for some } t \geq 0.$

Lemma 3 (Local reachability lemma). Let G be a \prec -freezing CA that (context sensitively) simulates a CA F, both of dimension d. Then there exists a finite set $E \subseteq \mathbb{Z}^d$ such that, if a configuration g is E-locally reachable by F from a configuration g, then $\overline{\phi}(g) \prec \overline{\phi}(g)$ where $\overline{\phi}$ is the encoding map given by the simulation as in Definition 3.

Proof. Using the notations of definition 3, there exists some finite set $E \subseteq \mathbb{Z}^d$ such that for any $x, y \in Q_F^d$ and any $i \in \mathbb{Z}^d$ it holds:

$$x|_{i+E} = y|_{i+E} \Rightarrow \overline{\phi}(x)|_{bi+B} = \overline{\phi}(y)|_{bi+B}.$$

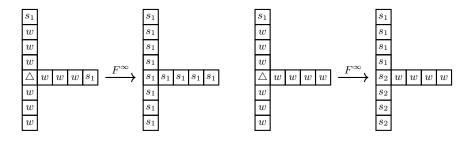
Suppose now that y is E-locally reachable from x by F. We have in particular $\overline{\phi}(y^i) \prec \overline{\phi}(x^i)$ because G is \prec -freezing and the simulation ensures that $\overline{\phi}(y^i)$ is in the orbit of $\overline{\phi}(x^i)$ under G because y^i is in the orbit of x^i under F. From the E-locality condition and the remark above we deduce:

$$\forall j \in B : \overline{\phi}(y)_{bi+j} \prec \overline{\phi}(x)_{bi+j}$$

and since the relation holds for any i we finally have: $\overline{\phi}(y) \prec \overline{\phi}(x)$.

If F is a freezing CA and c is any configuration then the limit $\lim_{t\to\infty} F^t(c)$ always exist (in the Cantor topology), is always a fix point, and will be denoted $F^{\infty}(c)$ [10].

Proof (Proof of Theorem 7). The case of dimension 1 is already handled by Theorem 5. We do the proof for d=2 using F defined above. It is straightforward to extend the argument to higher dimensions. Suppose by contradiction that there is a monotone \prec -freezing G that can simulate F and let E be the set given by Lemma 3 for this simulation. Let us define x^n , x^∞ and y^n , y^∞ as follows (see Figure 7):



- (a) Configuration y^n with n = K = 3.
- (b) Configuration y^{∞} with K=3.

Fig. 7: Configurations y^n and y^∞ and the limit fixed point reached under F.

$$x^{n}(\boldsymbol{i}) = \begin{cases} s_{2} & \text{if } \boldsymbol{i} = (0, b) \text{ with } b > -n \\ s_{1} & \text{if } \boldsymbol{i} = (0, b) \text{ with } b \leq -n \\ 0 & \text{else.} \end{cases}$$

$$y^{n}(\boldsymbol{i}) = \begin{cases} s_{1} & \text{if } \boldsymbol{i} = (0, b) \text{ with } b > K \\ w & \text{if } \boldsymbol{i} = (0, b) \text{ with } b \leq K \text{ and } b \neq 0 \\ \triangle & \text{if } \boldsymbol{i} = (0, 0) \\ s_{1} & \text{if } \boldsymbol{i} = (a, 0) \text{ with } a > n \\ w & \text{if } \boldsymbol{i} = (a, 0) \text{ with } a \leq n \text{ and } a > 0 \\ 0 & \text{else.} \end{cases}$$

where K is a large enough constant (compared to E) and x^{∞} (resp. y^{∞}) is the limit of x^n (resp. y^n) when n goes to ∞ . Choosing n=K large enough (compared to E) it is straightforward to check that x^{∞} (resp. y^n) is E-locally reachable from x^n (resp. y^{∞}). From Lemma 3, we deduce that $\overline{\phi}(x^{\infty}) \prec \overline{\phi}(x^n)$ and $\overline{\phi}(y^n) \prec \overline{\phi}(y^{\infty})$ where $\overline{\phi}$ is the encoding map involved in the simulation of F by G. Thus we also have $G^{\infty}(\overline{\phi}(y^n)) \prec G^{\infty}(\overline{\phi}(y^{\infty}))$ (by monotonicity of G), which is equivalent to $\overline{\phi}(F^{\infty}(y^n)) \prec \overline{\phi}(F^{\infty}(y^{\infty}))$ by the simulation. Denoting by P the half-plane of all positions (a,b) with b<-n, we have $F^{\infty}(y^{\infty})_{|P}=x_{|P}^{\infty}$ and $F^{\infty}(y^n)_{|P}=x_{|P}^n$. This translates by the simulation into $\overline{\phi}(F^{\infty}(y^{\infty}))_{|P'}=\overline{\phi}(x^{\infty})_{|P'}$ and $\overline{\phi}(F^{\infty}(y^n))_{|P'}=\overline{\phi}(x^n)_{|P'}$ where P' is some half-plane contained in P (depending on parameters of the simulation). We reached a contradiction because the left-hand terms and the right-hand terms of this pair of equality compare differently with respect to \prec as established above, and they cannot be all equal because $\overline{\phi}(x^n)$ is distinct from $\overline{\phi}(x^{\infty})$ over P' by injectivity of $\overline{\phi}$.