

An Extended Mean Field Game for Storage in Smart Grids

Anis Matoussi, Clémence Alasseur, Imen Ben Taher

▶ To cite this version:

Anis Matoussi, Clémence Alasseur, Imen Ben Taher. An Extended Mean Field Game for Storage in Smart Grids. 2018. hal-01740707

HAL Id: hal-01740707 https://hal.science/hal-01740707

Preprint submitted on 22 Mar 2018

HAL is a multi-disciplinary open access archive for the deposit and dissemination of scientific research documents, whether they are published or not. The documents may come from teaching and research institutions in France or abroad, or from public or private research centers. L'archive ouverte pluridisciplinaire **HAL**, est destinée au dépôt et à la diffusion de documents scientifiques de niveau recherche, publiés ou non, émanant des établissements d'enseignement et de recherche français ou étrangers, des laboratoires publics ou privés.

An Extended Mean Field Game for Storage in Smart Grids *

Alasseur Clémence †

Ben Tahar, Imen [‡]

clemence.alasseur@edf.fr

imen@ceremade.dauphine.fr

Matoussi, Anis § anis.matoussi@univ-lemans.fr

January 12, 2018

Abstract

We consider a stylized model for a power network with distributed local power generation and storage. This system is modeled as network connection a large number of nodes, where each node is characterized by a local electricity consumption, has a local electricity production (e.g. photovoltaic panels), and manages a local storage device. Depending on its instantaneous consumption and production rates as well as its storage management decision, each node may either buy or sell electricity, impacting the electricity spot price. The objective at each node is to minimize energy and storage costs by optimally controlling the storage device. In a non-cooperative game setting, we are led to the analysis of a non-zero sum stochastic game with N players where the interaction takes place through the spot price mechanism. For an infinite number of agents, our model corresponds to an Extended Mean-Field Game (EMFG). In a linear quadratic setting, we obtain and explicit solution to the EMFG, we show that it provides an approximate Nash-equilibrium for N-player game, and we compare this solution to the optimal strategy of a central planner.

Keywords: smart-grid, distributed generation, stochastic renewable generation, optimal storage, stochastic control, extended mean-field games

^{*}The authors's research is part of the ANR project CAESARS (ANR-15-CE05-0024) and PACMAN (ANR-16-CE05-0027) and of PANORISK project

[†]EDF R&D and Finance for energy Market Research Centre (FiME)

[‡]CEREMADE and Finance for energy Market Research Centre (FiME)

 $[\]S$ Institut du Risque et de l'Assurance, Le Mans Université

1 Introduction

Until the late 90's, the power system was characterized by predictable supply insured by massive vertically-integrated utilities which assumed the three major services: generation, transmission and distribution. Since then, critical changes have been occurring, and the centralized and vertically-integrated scheme is giving way to a new scheme where small-scale distributed generation and storage have an important weight [13]. Indeed, technological innovation and environmental concerns triggered and are still boosting the integration of intermittent renewable energy, part of which is provided by relatively small and geographically distributed generation. The fast growing deployment of decentralized small scale power generation is aided by the simultaneous evolution of local storage technologies and its complementary deployment. This transition calls for in-depth re-engineering of distribution networks at various levels, including tariff structures. A growing literature is interested in distributed storage management and the analysis of its development within the system. In particular, mean field games (MFG) approach has been already used by [11] who analyze a system with controlled electrical vehicles and by [12] with local batteries. These two papers deal with numerical analysis of corresponding MFG without providing the existence and uniqueness of the optimal control results.

Our Mean Field Game model for the power network with distributed storage and generation. The aim of a our paper is to provide a stylized quantitative model for a power system with distributed local energy generation and storage where some questions arising in this power grid can be tractably analyzed. This system is modeled as a network connecting a large number of nodes. Each node has a local electricity consumption, a local electricity production (e.g. photovoltaic panels), and manages a local storage device. In our model each node is characterized by two state variables: the local net production Q_t and the battery level S_t , and a control variable: the storage action α_t . At each moment, $Q_t - \alpha_t$ can be either positive or negative; if positive, respectively negative, it corresponds to electricity that the node sells to, resp. buys from, the grid at the spot price. We consider that objective of each node is to minimize its own cost of electricity consumption by controlling the storage device. As in [11] or [12], we assume that the spot price level reflects the instantaneous global consumption, hence, it depends on the strategies of the nodes. In a non-cooperative game setting, we are led to the analysis of a non-zero sum stochastic game with N players and to the search of Nash-equilibria. We rely on a Mean Field Game (MFG) approach, more precisely we formulate and solve an Extended Mean Field Game (EMFG) with common noise.

Literature review for MFG and FBSDE. First we mention that mean field game theory was introduced by the parallel works of Caines, Huang and Malhame [17, 16] and of Lasry and Lions [18, 19], see also the notes of Cardaliaguet [3] based on the lectures of P.-L. Lions at the Collège of France [22], and the recent the book of Carmona and Delarue [8]. Carmona, Delarue, and Lacker [9] have developed a probabilistic approach based on a stochastic maximum principle for a representative player and use a fixed point argument to find a mean field Nash equilibrium. A related but distinct concept is that of mean field type control. In this case, the goal is to assign a strategy to all players at once, such that the resulting crowd behavior is optimal with respect to costs imposed on a central planner. For a comparison of mean field games and mean field type control, see the book of Bensoussan, Frehse, and Yam [1] (see also [2]) as well as the article by Carmona, Delarue, and Lachapelle [7]. A key reference is the work of Carmona and Delarue [6], which characterizes solutions to the mean field type control problem in terms of a stochastic maximum principle for McKean-Vlasov type dynamics (see also [9], [10]).

Conceptually, mean field type control (MFC) is different from the mean field game (MFG), and although in general an optimal control on MFC is not an equilibrium strategy on MFG, nevertheless Lasry and Lions in [20] have pointed out that in many cases a mean field Nash equilibrium is also the solution to an optimal control problem. The work of Graber [14] also have highlighted this point of view. Motivated by economic examples, he reformulated the Nash equilibrium for MFG as an optimal control problem, therefore, he have studied the mean field type control problem associated to the MFG, even though, a priori, he was interested in mean field games. The present work also follows this point of view.

Main contributions. A primary contribution of this paper is that the EMFG approach provides an analytically and numerically tractable setting to assess questions related to the distributed generation and storage. Under proper conditions, the EMFG we associate to this power network game is proven to admit a unique solution which can be characterized though solving an associated Forward Backward Stochastic Differential Equations (FBSDE). In the particular case where the cost structure is quadratic and the pricing rule is linear, the FBSDE which characterizes the solution of the EMFG can be solved explicitly. This provides a quite tractable and efficient setting to analyze numerically various questions arising in this power grid. For example, our model gives indication to the question on how decentralized batteries could spread, be managed and how this will impact the spot price depending on the electricity tariff structure. Our model also points out how characteristics of the prosumers' consumptions/productions such as their seasonal pattern and their volatility change the way they manage a storage. In addition, our model gives clues to an aggregator on how to manage a collection of

consumers in a decentralized way. To our knowledge, only the paper by [4] also provides explicit solution for an EMFG applied to optimal liquidation of a portfolio. We refer the reader to [5] for general discussion on the probabilistic approach for MFG.

A secondary, yet important finding, is that our EMFG can be profitably compared to a suitable Mean Field Type Control (MFC) problem whose solution can be interpreted as the optimal strategy of a central planner who coordinates the storage actions at the nodes.

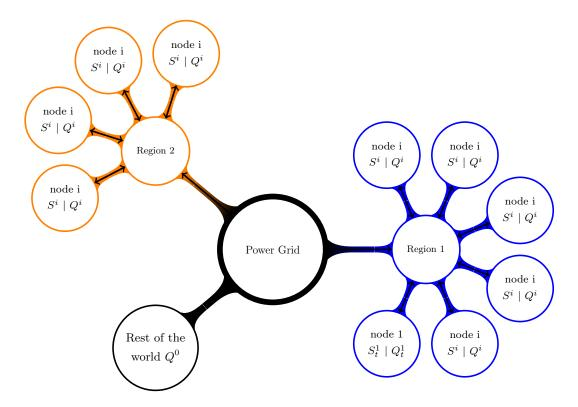
Structure of the paper. This paper is organized as follows. In Section 2 we introduce the stylized model for the power network, we define the associated N-players Nash Game as well as the problem of a central planner who aims to optimally coordinate the storage in the nodes. In Section 3 we provide the EMFG approximation, characterize the solution of this EMFG and show how it compares to the solution of the MFC problem related to the central planner. In Section 4 we provide and discuss the explicit solution in the particular case where the cost structure is quadratic and the pricing rule is linear. Finally, in Section 5 a numerical case of study is detailed: our model is applied to the case where the network is composed by two types of agents: group 1 of traditional consumers with no local production nor storage, and group 2 of prosumers with local production and storage. Both the EMFG and central planner strategies are analyzed, compared and commented.

2 The power grid model

We consider a stylized model for a power grid with distributed local energy generation and storage. The grid connects N nodes indexed by $i=1,\cdots,N$. Each node is characterized by two state variables: the local net power production Q_t^i which represents the local power production minus the local power consumption at node i, and the storage level S_t^i which represents the total energy available in the storage device. We assume that the nodes forming this grid can be partitioned in Γ different groups: the nodes a same group γ share same characteristics of local net power production and storage, yet these characteristics vary from one group to the other.

We denote by N_{γ} the number of nodes in group γ , so that $N = \sum_{\gamma=1}^{\Gamma} N_{\gamma}$, and let $\pi^{\gamma} = N_{\gamma}/N$ be the ratio of the population size of region γ to the whole population. We shall abusively write $i \in \gamma$ to signify that the node i is in region γ .

The grid also connects a group, indexed by 0, which is characterized by one state variable, its local net power production Q_t^0 , and which is does not possess any storage.



Remark 2.1 (Partitioning of the nodes) Such a partitioning of the nodes is relevant for the modelling and analysis of various situations. For instance, in Section 5 we consider a gird with two types of agents, group 1 consists of traditional consumers with no local production nor storage, and group 2 consists of prosumers with local production and storage. We may also consider a grid with Γ different geographical regions, each region beeing characterized by a specific mode of local power production, etc.

In oder to model the dynamics of the state variables, we consider a complete probability space $(\Omega, \mathcal{F}, \mathbb{P})$ on which are defined independent Brownian motions B^0, B^1, \cdots, B^N . We consider N independent identically distributed (i.i.d.) random variables $x_0^i = (s_0^i, q_0^i)$ which are independent from B^0 and the B^i . We denote by $I\!\!F = \{\mathcal{F}_t\}$ the filtration defined by $\mathcal{F}_t = \sigma((s_0^i, q_0^0, q_0^i), B_s^0, B_s^i, i = 1, \cdots N, \ s \leq t\}$, and by $I\!\!F^0 = \{\mathcal{F}_t^0\}$ the filtration generated by $B^0, \mathcal{F}_t^0 = \sigma(B_s^0, s \leq t\}$. We denote by \mathcal{A} the set of $I\!\!F$ -adapted real-valued processes $a = \{a_t\}$ such that $\mathbb{E}\left[\int_0^T |a_u|^2 du\right] < \infty$.

We assume that at node i, the battery level is controlled through a storage action $\alpha^i \in \mathcal{A}$ according to

$$S_t^{i,\alpha^i} = s_0^i + \int_0^t \alpha_s^i ds,$$

and that, if the node i is in the region γ , then the net power production is given by

$$dQ_t^i = \mu^{\gamma}(t, Q_t^i)dt + \sigma^{\gamma}(t, Q_t^i)dB_t^i + \sigma^{\gamma 0}(t, Q_t^i)dB_t^0, \quad Q_0^i = q_0^i.$$

In **net injection** of the node i is

$$Q_t^i - \alpha_t^i$$
,

it can be either positive or negative. If positive then it corresponds to electricity being sold from the node i to the grid; if negative, then it corresponds to electricity being bought by the node i from the grid.

The net injection of the rest of the world is given by

$$dQ_t^0 = \mu^0(t, Q_t^0)dt + \sigma^0(t, Q_t^0)dB_t^0, \quad Q_0^0 = q_0^0.$$

In our model B_t^0 represents a common signal which affects the energy demand of the whole grid. Then for each i, $\sigma^{\gamma 0}$: $\mathbb{R} \to \mathbb{R}$ is a given function which allows to model how the node i of region γ is affected by the common signal B_t^0 . We assume that the rest of the world is only affected by this common signal B_t^0 .

Remark 2.2 (Constraints on the storage) In our model we do not enforce constraints on the storage level nor on the injection/withdrawal rates. Indeed, we give priority to finding explicit solutions to our problem in order to analyse the qualitative behavior of the system. In the numerical examples we considered we were able to obtain reasonable interpretations and results.

2.1 Electricity spot price

We make the assumption that the electricity price per Watt-hour depends on the instantaneous demand. When the strategy $\alpha = (\alpha^1, \dots, \alpha^N) \in \mathcal{A}^N$ is implemented the spot price is given by

$$P_t^{N,\alpha} = p\left(-Q_t^0 - \sum_{i=1}^N \eta(Q_t^i - \alpha_t^i)\right),\,$$

where $p(\cdot)$ is the exogeneous inverse demand function for electricity, and η is a scaling parameter which weights the contribution of each individual node i to the whole system. We model a grid with a large number of 'small' nodes i, hence we shall be considering the limit as $N \to +\infty$ and $\eta \to 0$. Here we assume that

$$\eta = 1/N$$

Hence the spot price depends in the averaged net injections $\frac{1}{N} \sum_{i=1}^{N} (Q_t^i - \alpha_t^i)$

$$P_t^{N,\alpha} = p\left(-Q_t^0 - \sum_{i=1}^N \frac{1}{N}(Q_t^i - \alpha_t^i)\right).$$

Assumption 2.1 The function $p(\cdot)$ is assumed to be strictly increasing.

Remark 2.3 The fact that the spot price depends on the averaged net injections $\frac{1}{N}\sum_{i=1}^{N}(Q_t^i-\alpha_t^i)$ is the rationale for our Extended Mean Field Game (EMFG) approximation developed in Section 3. Recall that $\pi^{\gamma}=N_{\gamma}/N$ and notice that the electricity price can be expressed as

$$P_t^{N,\alpha} = p \left(-Q_t^0 - \sum_{\gamma=1}^{\Gamma} \pi^{\gamma} \sum_{i \in \gamma} \frac{1}{N_{\gamma}} (Q_t^i - \alpha_t^i) \right).$$

At a "macroscopic level', each region γ influences the price through the **its average** net injection $\sum_{i \in \gamma} \frac{1}{N_{\gamma}} (Q_t^i - \alpha_t^i)$ modulated by the ratio $\pi^{\gamma} = N_{\gamma}/N$.

2.2 Cost functions

We consider a finite time horizon T > 0. When the control action $\alpha = (\alpha^1, \dots, \alpha^N)$ is implemented, the cost incurred at the node i in the region $\gamma = 1, \dots, N$ breaks down into three components: a volumetric charge, a demand charge, and a storage cost. The first two components correspond to the electricity bill. Indeed, the consumer's bill is commonly the sum of two components: one proportional to the energy consumed (the volumetric charge) and one linked to the maximum power the consumer subscribed to (the demand charge) meaning that the consumer's instantaneous consumption is limited to this power. The third component of the cost corresponds to the costs of the storage (purchase, maintenance, wear).

$$J^{i,\gamma,N}(\alpha) = \underbrace{\mathbb{E}\left[\int_0^T P_t^{N,\alpha}\left(\alpha_t^i - Q_t^i\right) dt\right]}_{\text{volumetric charge}} + \underbrace{\mathbb{E}\left[\int_0^T L_T^{\gamma}(Q_t^i,\alpha_t^i) dt\right]}_{\text{storage cost}} \cdot \underbrace{\left[\int_0^T L_S(S_t^{i,\alpha^i},\alpha_t^i) dt + g(S_T^{i,\alpha^i})\right]}_{\text{storage cost}}.$$

where $L_T^{\gamma}, L_S: \mathbb{R} \times \mathbb{R} \to \mathbb{R}$, and $g: \mathbb{R} \to \mathbb{R}$ are continuous functions.

The term $P_t^{N,\alpha}\left(\alpha_t^i-Q_t^i\right)$ represents the current volumetric cost (or profit) of electricity consumed (or produced) at the spot price $P_t^{N,\alpha}$. The term $L_T^{\gamma}(Q_t^i,\alpha_t^i)$ is linked to the maximum instantaneous power subscribed by consumers. Electricity system costs are closely related to maximum power the system required in peak hours: production installed capacities and network are designed to satisfy highest level of demand. The term $L_S(S_t^{i,\alpha^i},\alpha_t^i)$ represents the current storage cost and is assumed to be identical in all the regions γ . The terminal cost $g(S_T^{i,\alpha^i})$ typically guarantees a minimal level of storage at the end of the period.

Finally, the region 0/ rest of the world incurs only energy and transmission costs

$$J^{0,N}(\alpha) = \underbrace{\mathbb{E}\left[\int_0^T -P_t^{N,\alpha}Q_t^0dt\right]}_{\text{energy cost}} + \underbrace{\mathbb{E}\left[\int_0^T L_T^0(Q_t^0,0)dt\right]}_{\text{transmission cost}}$$
(2.1)

Assumption 2.2 The current cost $(s,q,\alpha) \mapsto L_T^{\gamma}(q,\alpha) + L_S(s,\alpha)$ is strictly convex with respect to (s,α) . The terminal cost $s \mapsto g(s)$ is strictly convex with respect to s.

Assumption 2.3 There exists some constant C > 0 such that

$$\frac{1}{C} \left(|q|^2 + |s|^2 + |a|^2 \right) - C \le L_T^{\gamma}(q, a) + L_S(s, a) + g(s) \le C \left(|q|^2 + |s|^2 + |a|^2 \right) + C.$$

Assumption 2.4 The functions L_T^{γ} , L_S and g are continuously differentiable.

Remark 2.4 (On the quadratic costs hypothesis) Though characterization results of EMFG equilibria for more general cost functions exist in the literature, see e.g. [5], very few are the cases where a tractable analysis can be worked out, especially under the presence of common noise. In the case of quadratic cost functions, considered in Section 4 we are able to provide a quasi-explicit solution which allows to perform an easy-to-implement numerical analysis for the system. We defend that, even under the quadratic cost assumption, our model can to some extent accommodate for some relevant cases of study.

2.3 Optimality criteria

Non-cooperative game point of view The aim of each node i is to minimize the cost of electricity consumption by controlling the size and the management of the storage device. In a non-cooperative game setting, we are led to the analysis of a non-zero sum stochastic game with N players and to the search of Nash-equilibria:

Definition 2.1 (Nash equilibrium for the N-players game) We say that $\alpha^* = (\alpha^{*,1}, \dots, \alpha^{*,N})$ belongs to \mathcal{A}^N is a Nash-equilibrium if for each (i, γ) , for an y $u \in \mathcal{A}$:

$$J^{i,\gamma,N}(\alpha^{\star,1},\cdots,\alpha^{\star,i-1},u,\alpha^{\star,i+1},\cdots,\alpha^{\star,N}) \geq J^{i,\gamma,N}(\alpha^{\star,1},\cdots,\alpha^{\star,N}).$$

Definition 2.2 (ε -Nash equilibrium for the N-players game) Let $\varepsilon > 0$. We say that $\alpha^* = (\alpha^{*,1}, \dots, \alpha^{*,N}) \in \mathcal{A}^N$ is a ε -Nash-equilibrium if for each (i, γ) , for any $u \in \mathcal{A}$:

$$J^{i,\gamma,N}(\alpha^{\star,1},\cdots,\alpha^{\star,i-1},u,\alpha^{\star,i+1},\cdots,\alpha^{\star,N}) \ge J^{i,\gamma,N}(\alpha^{\star,1},\cdots,\alpha^{\star,N}) - \varepsilon.$$

Central Planner point of view We should also consider the power grid model from the perspective of a central planner whose aim is to dictate a storage rule: $\alpha = (\alpha^1, \dots, \alpha^N)$ in order to minimize the *egalitarian* cost function between the nodes and the rest of the world

$$J^{C,N}(\alpha) = J^{r,N}(\alpha) + \sum_{i=1}^{N} \eta J^{i,\gamma,N}(\alpha).$$

where $\eta = 1/N$ is the scaling parameter which weights the contribution of each individual node to the system. The cost function $J^{C,N}(\alpha)$ can also be written as

$$J^{\mathrm{C,N}}\left(\alpha\right) = \mathbb{E}\left[\int_{0}^{T}L_{T}^{r}(Q_{t}^{0},0,P_{t}^{N,\alpha})dt\right] + \sum_{\gamma=1}^{\Gamma}\pi^{\gamma}\sum_{i=1}^{N_{\gamma}}\frac{1}{N_{\gamma}}J^{i,\gamma,N}(\alpha).$$

Definition 2.3 (Optimal coordinated plan) We say that $\hat{\alpha} = (\hat{\alpha}^1, \dots, \hat{\alpha}^N) \in \mathcal{A}^N$ is an optimal coordinated plan if: $\hat{\alpha} = \operatorname{argmin}_{\alpha \in \mathcal{A}^N} J^{C,N,\eta}(\alpha)$.

3 An Extended Mean Field Game approximation

In this section we consider on the filtered probability space $(\Omega, \mathcal{F}, \mathbb{P}, \mathbb{F})$, Γ standard brownian motions $B^{\gamma}, \gamma = 1, \dots, \Gamma$ which are mutually independent and independent from the Brownian filtration \mathbb{F}^0 .

We shall use the following notation. If $\xi = \{\xi_t\}$ is an \mathbb{F} -adapted process, then $\bar{\xi} = \{\bar{\xi}_t\}$ denotes the process defined by : $\bar{\xi}_t := \mathbb{E}[\xi_t | \mathcal{F}_t^0]$.

Let $x_0 = (s_0, q_0) = (x_0^{\gamma} = (s_0^{\gamma}, q_0^{\gamma})_{1 \leq \gamma \leq \Gamma}$ be a random vector which is independent from $I\!\!F^0$. Let Q^0 and Q^{γ} be the processes defined by

$$Q^{\gamma} = q_0^{\gamma} + \int_0^t \mu^{\gamma}(u, Q^{\gamma}) du + \int_0^t \sigma^{\gamma}(u, Q^{\gamma}) dB_u^{\gamma} + \int_0^t \sigma^{\gamma, 0}(u, Q^{\gamma}) dB_u^{0}$$
 (3.1)

$$Q_t^0 = q_0^0 + \int_0^t \mu^r(u, Q_t^0) du + \int_0^t \sigma^0(u, Q_u^0) dB_u^0.$$
 (3.2)

If $\bar{\nu}=(\bar{\nu}^1,\cdots,\bar{\nu}^\Gamma)$ is an $I\!\!F^0$ -adapted $I\!\!R^\Gamma$ -valued process, we denote

$$P_t^{\bar{\nu}} = p \left(-Q_t^0 - \sum_{\gamma \in \Gamma} \pi^{\gamma} \left(\mathbb{E}[Q_t^{\gamma} | \mathcal{F}_t^0] - \bar{\nu}_t^{\gamma,0} \right) \right), \tag{3.3}$$

In this section we are going to consider two types of cost functions. For an \mathbb{F}^0 -adapted \mathbb{F}^Γ -valued process $\bar{\nu}^0 = (\bar{\nu}^{1,0}, \cdots, \bar{\nu}^{\Gamma,0})$ is an \mathbb{F}^0 -adapted \mathbb{F}^Γ -valued process, and for

a control process $\alpha = (\alpha^1, \dots, \alpha^{\Gamma})$, we define for each $\gamma = 1, \dots, \Gamma$

$$J_{x_0}^{\gamma}(\alpha^{\gamma}, \bar{\nu}) = \mathbb{E} \int_0^T \left[P_t^{\bar{\nu}}(\alpha_t^{\gamma} - Q_t^{\gamma}) + L_T^{\gamma}(Q_t^{\gamma}, \alpha_t^{\gamma}) + L_S(S_t^{\gamma}, \alpha_t^{\gamma}) \right] dt + \mathbb{E} \left[g(S_t^{\gamma}) \right]$$
(3.4)

and
$$J_{x_0}^C(\alpha) = \mathbb{E} \int_0^T \left[P_t^{\bar{\alpha}} Q_t^0 + L_T^0(Q_t^0, 0) \right] dt + \sum_{\gamma=1}^{\Gamma} \pi^{\gamma} J_{x_0}^{\gamma}(\alpha^{\gamma}, \bar{\alpha}_t)$$
 (3.5)

where
$$S_t^{\gamma} = s_0^{\gamma} + \int_0^t \alpha_u^{\gamma} du$$
, (3.6)

Definition 3.1 (Mean field Nash equilibrium) Let $x_0 = (s_0, q_0)$ be a random vector independent from \mathbb{F}^0 . We say that $\alpha^* = \{\alpha^{\gamma,*}, 1 \leq \gamma \leq \Gamma\}$ is a mean field Nash equilibrium if, for each γ , $\alpha^{\gamma,*}$ minimizes the function $\alpha^{\gamma} \mapsto J_{x_0}^{\gamma,\text{MFG}}(\alpha^{\gamma}, \{\mathbb{E}[\alpha_t^*|\mathcal{F}_t^0]\})$.

Definition 3.2 (Mean field optimal control) Let $x_0 = (s_0, q_0)$ be a random vector independent from \mathbb{F}^0 . We say that $\hat{\alpha} = \{\hat{\alpha}^{\gamma}, 1 \leq \gamma \leq \Gamma\}$ is a mean field optimal control if, $\hat{\alpha}$ minimizes the function $\alpha \mapsto J_{x_0}^C(\alpha^{\gamma})$.

Proposition 3.1 (Characterization of Mean field Nash equilibria) Let $\bar{\nu}$ be a given \mathbb{F}^0 -adapted \mathbb{R}^{Γ} -valued process, and $x_0 = (s_0, q_0) = \{x_0^{\gamma} = (s_0^{\gamma}, q_0^{\gamma}), 1 \leq \gamma \leq \Gamma\}$ be a random vector which is independent form \mathbb{F}^0 . Then there exists a unique control $\alpha^* = (\alpha^{1,*}, \dots, \alpha^{\Gamma,*}) = \alpha^*(\bar{\nu}, x_0)$ such that: for each γ , $\alpha^{\gamma,*}$ minimizes the function $\alpha^{\gamma} \mapsto J_{x_0}^{\gamma,\text{MFG}}(\alpha^{\gamma}, \bar{\nu})$. Moreover, if $(S^{\gamma,*}, Q^{\gamma})$ is the state process corresponding to the initial data condition x_0^{γ} , to the control $\alpha^{\gamma,*}$, and to the dynamic (3.6)-(3.1), then there exists a unique adapted solution $(Y^{\gamma,*}, Z^{0,\gamma,*}, Z^{\gamma,*})$ of the BDSE

$$\begin{cases}
dY_t^{\gamma,\star} = -\partial_s L_S(S_t^{\gamma,\star}, \alpha_t^{\gamma,\star}) dt + Z_t^{0,\gamma,\star} dB_t^0 + Z_t^{\gamma,\star} dB_t^{\gamma} \\
Y_T^{\gamma,\star} = \partial_s g(S_T^{\gamma,\star})
\end{cases} (3.7)$$

satisfying the coupling condition

$$0 = Y_t^{\gamma,\star} + P_t^{\bar{\nu}} + \partial_{\alpha} L_T^{\gamma}(Q_t^{\gamma}, \alpha_t^{\gamma,\star}) + \partial_{\alpha} L_S(S_t^{\gamma,\star}, \alpha_t^{\gamma,\star})$$
(3.8)

Conversely, assume that there exists $(\alpha^{\gamma,\star}, S^{\gamma,\star}, Y^{\gamma,\star}, Z^{0,\gamma,\star}, Z^{\gamma,\star})$ which satisfy the coupling condition (3.8) as well as the FBSDE (3.6)-(3.1)-(3.7), then $\alpha^{\gamma,\star}$ is the optimal control minimizing $J_{x_0}^{\gamma,\text{MFG}}(\alpha^{\gamma},\bar{\nu})$ and $S^{\gamma,\star}$ is the optimal trajectory. If in addition:

$$\mathbb{E}\left[\alpha_t^{\gamma,\star}|\mathcal{F}_t^0\right] = \bar{\nu}_t^{\gamma,0}, \quad \forall \gamma = 1, \cdots, \Gamma, \tag{3.9}$$

then α^* is a mean field nash equilibrium.

Proof. Fix some $\gamma \in \{1, \dots, \Gamma\}$. Assumptions 2.2, 2.3 and 2.4 insure that the function

$$\alpha^{\gamma} \in \mathcal{A} \mapsto J_{x_0}^{\gamma, \text{MFG}}(\alpha^{\gamma}, \bar{\nu})$$

is a strictly convex coercive function and Gateaux-differentiable. The Gateaux derivative of $J:=J_{x_0}^{\gamma,\mathrm{MFG}}(\cdot,\bar{\nu})$ is

$$\begin{split} d_{\beta}J(\alpha^{\gamma}) &= & \mathbb{E}\left[\int_{0}^{T}\left\{P_{u}^{\bar{\nu}} + \partial_{\alpha}L_{T}^{\gamma}(Q_{u}^{\gamma},\alpha_{u}^{\gamma}) + \partial_{\alpha}L_{S}(S_{u}^{\gamma},\alpha_{u}^{\gamma})\right\}\beta_{u}du\right] \\ &+ \mathbb{E}\left[\int_{0}^{T}\partial_{s}L(S_{u}^{\gamma},\alpha_{u}^{\gamma})\tilde{S}_{u}^{\beta}du + \tilde{S}_{T}^{\beta}\partial_{s}g(S_{T}^{\gamma})\right], \end{split}$$

where \tilde{S}_u^{β} is the process defined by

$$d\tilde{S}_{u}^{\beta} = \beta_{u}du, \quad \tilde{S}_{0}^{\beta} = 0.$$

Hence, there exists a unique optimal control $\alpha^{\gamma,\star} = \alpha^{\gamma,\star}(\bar{\nu}, x_0)$ which satisfies the Euler optimality condition

$$0 = \mathbb{E}\left[\int_{0}^{T} \left\{P_{u}^{\bar{\nu}} + \partial_{\alpha}L_{T}^{\gamma}(Q_{u}^{\gamma}, \alpha_{u}^{\gamma}) + \partial_{\alpha}L_{S}(S_{u}^{\gamma}, \alpha_{u}^{\gamma})\right\} \beta_{u}du\right] + \mathbb{E}\left[\int_{0}^{T} \partial_{s}L(S_{u}^{\gamma}, \alpha_{u}^{\gamma})\tilde{S}_{u}^{\beta}du + \tilde{S}_{T}^{\beta}\partial_{s}g(S_{T}^{\gamma})\right]$$
(3.10)

Let $S^{\gamma,\star}$ be the associated optimal trajectory, and let $(Y^{\gamma,\star}, Z^{0,\gamma,\star}, Z^{\gamma,\star})$ be the solution to the BDSE (3.7), then by Itô Lemma, for each β

$$\mathbb{E}\left[\tilde{S}_{T}^{\beta}Y_{T}^{\gamma,\star}\right] = \mathbb{E}\left[\int_{0}^{T} \left(Y_{t}^{\gamma,\star}\beta_{t} - \partial_{s}L_{S}(S_{t}^{\gamma,\star}, \alpha_{t}^{\star})\tilde{S}_{t}^{\beta}\right) dt\right]. \tag{3.11}$$

Taking into account the terminal condition $Y_T^* = \partial_s g(S_T^{\gamma,*})$ and the optimality condition (3.10), the previous equation leads to

$$\mathbb{E}\left[\int_0^T \left(Y_u^{\gamma,\star} + P_u^{\bar{\nu}} + \partial_\alpha L_T^{\gamma}(Q_u^{\gamma}, \alpha_u^{\gamma,\star}) + \partial_\alpha L_S(S_u^{\gamma,\star}, \alpha_u^{\gamma,\star})\right) \beta_u du\right] = 0.$$
 (3.12)

Since β is arbitrary we conclude to the coupling condition (3.8).

Conversely, if $(\alpha^{\gamma,\star}, S^{\gamma,\star}, Y^{\gamma,\star}, Z^{0,\gamma,\star}, Z^{\gamma,\star})$ satisfies the coupling condition (3.8) and the FBSDE system (3.6)-(3.1)-(3.7), then we verify that the gateau derivative of $J_{x_0}^{\gamma,\text{MFG}}(\cdot,\bar{\nu})$ at $\alpha^{\gamma,\star}$ is equal to zero and we conclude by the strict convexity of $J_{x_0}^{\gamma,\text{MFG}}(\cdot,\bar{\nu})$ to the desired result.

Proposition 3.2 (Characterization of Mean field optimal controls) Assume that $\hat{\alpha} = (\hat{\alpha}^1, \dots, \hat{\alpha}^{\Gamma})$ minimizes the functional $J_{x_0}^C(\alpha)$, and denote by $\hat{S} = (\hat{S}^1, \dots, \hat{S}^{\Gamma})$ is the corresponding controlled trajectory. Then there exists a unique adapted solution $(\hat{Y} = (\hat{Y}^1, \dots, \hat{Y}^{\Gamma}_t), \hat{Z} = (\hat{Z}^1, \dots, \hat{Z}^{\Gamma}_t), \hat{Z}^0 = (\hat{Z}^{0,1}, \dots, \hat{Z}^{0,\Gamma}_t))$ of the BDSE

$$\begin{cases}
d\hat{Y}_t^{\gamma} &= -\partial_s L_S(\hat{S}_t^{\gamma}, \hat{\alpha}_t^{\gamma}) dt + \hat{Z}_t^{0,\gamma} dB_t^0 + \hat{Z}_t^{\gamma} dB_t^{\gamma} \\
\hat{Y}_T^{\gamma} &= \partial_s g(\hat{S}_T^{\gamma})
\end{cases} (3.13)$$

satisfying the coupling condition: for all $\gamma = 1, \dots, \Gamma$

$$0 = \hat{Y}_{t}^{\gamma} + \partial_{\alpha} L_{T}^{\gamma} (Q_{t}^{\gamma}, \hat{\alpha}_{t}^{\gamma}) + \partial_{\alpha} L_{S}(\hat{S}_{t}, \hat{\alpha}_{t}^{\gamma}) + P_{t}^{\bar{\alpha}}$$
$$-p' \left(-Q_{t}^{0} - \Pi_{\Gamma} \cdot (\bar{Q}_{t} - \bar{\alpha}_{t}) \right) \left(Q_{t}^{0} + \Pi_{\Gamma} \cdot (\bar{Q}_{t} - \bar{\alpha}_{t}) \right)$$
(3.14)

with $\bar{\hat{\alpha}}_t = \mathbb{E}[\hat{\alpha}_t | \mathcal{F}_t^0]$ and $\Pi_{\Gamma} = (\pi_1, \cdots, \pi_{\Gamma})^T$.

Conversely, suppose $(\hat{S}, \hat{\alpha}, \hat{Y}, \hat{Z}^0, \hat{Z})$ is an adapted solution to the forward backward system (3.6)-(3.13), with the coupling condition (3.14), then $\hat{\alpha}$ is the optimal control minimizing $J_{x_0}^{\mathrm{MFC}}(\alpha)$ and \hat{S} is the optimal trajectory.

Proof. Assumption 2.4 insures that the cost function $\alpha \in \mathcal{A} \mapsto J_{x_0}^{\mathbb{C}}(\alpha)$ is Gateaux differentiable. with Gateaux derivative given by

$$\begin{split} d_{\beta}J_{x_{0}}^{MFC}(\alpha) &=& \sum_{\gamma}\pi^{\gamma}\mathbb{E}\left[\partial_{s}g(S_{T}^{\gamma})\tilde{S}_{T}^{\beta^{\gamma}} + \int_{0}^{T}\partial_{s}L_{S}(S_{u}^{\gamma},\alpha_{u}^{\gamma})S_{u}^{\beta^{\gamma}}du\right] \\ &+ \sum_{\gamma}\pi^{\gamma}\mathbb{E}\left[\int_{0}^{T}\left\{P_{u}^{\bar{\alpha}^{0}} + \partial_{\alpha}L_{T}^{\gamma}(Q^{\gamma},\alpha_{t}^{\gamma}) + \partial_{\alpha}L_{S}(S^{\gamma},\alpha^{\gamma})\right\}\beta_{u}^{\gamma}du\right] \\ &- \sum_{\gamma}\pi^{\gamma}\mathbb{E}\left[\int_{0}^{T}p'\left(-Q_{u}^{0} - \Pi_{\Gamma}\cdot\left(\bar{Q}_{u} - \bar{\alpha}_{u}\right)\right)\left(Q_{u}^{0} + \Pi_{\Gamma}\cdot\left\{\bar{Q}_{u} - \bar{\alpha}_{u}\right)\right\}\beta_{u}^{\gamma}du\right], \end{split}$$

where $\tilde{S}_{u}^{\beta^{\gamma}}$ is the process defined by

$$d\tilde{S}_u^{\beta^{\gamma}} = \beta_u^{\gamma} du, \quad \tilde{S}_0^{\beta^{\gamma}} = 0.$$

Hence the optimal control $\hat{\alpha}$ satisfies the Euler optimality condition: for all $\beta = (\beta^1, \cdots, \beta^\Gamma)$

$$0 = \sum_{\gamma} \pi^{\gamma} \mathbb{E} \left[\partial_{s} g(S_{T}^{\gamma}) \tilde{S}_{T}^{\beta^{\gamma}} + \int_{0}^{T} \partial_{s} L_{S}(S_{u}^{\gamma}, \alpha_{u}^{\gamma}) S_{u}^{\beta^{\gamma}} du \right]$$

$$+ \sum_{\gamma} \pi^{\gamma} \mathbb{E} \left[\int_{0}^{T} \left\{ P_{u}^{\bar{\alpha}^{0}} + \partial_{\alpha} L_{T}^{\gamma}(Q_{u}^{\gamma}, \alpha_{u}^{\gamma}) + \partial_{\alpha} L_{S}(S_{u}^{\gamma}, \alpha_{u}^{\gamma}) \right\} \beta_{u}^{\gamma} du \right]$$

$$- \sum_{\gamma} \pi^{\gamma} \mathbb{E} \left[\int_{0}^{T} p' \left(-Q_{u}^{0} - \Pi_{\Gamma} \cdot \left(\bar{Q}_{u}^{0} - \bar{\alpha}_{u}^{0} \right) \right) \left(Q_{u}^{0} + \Pi_{\Gamma} \cdot \left\{ \bar{Q}_{u} - \bar{\alpha}_{u} \right) \right\} \beta_{u}^{\gamma} du \right],$$

Now, let $(\hat{Y}, \hat{Z}, \hat{Z}^0)$ be the unique solution to the BSDE (3.13), and let \hat{S} be the state process associated to the optimal control $\hat{\alpha}$, applying Itô formula, we obtain

$$\sum_{\gamma} \pi^{\gamma} \mathbb{E} \left[\hat{Y}_{T}^{\gamma} \tilde{S}_{T}^{\beta^{\gamma}} \right] = \sum_{\gamma} \pi^{\gamma} \mathbb{E} \left[\int_{0}^{T} \left\{ -\partial_{s} L_{S}(\hat{S}_{u}, \hat{\alpha}_{u}) + \beta_{u}^{\gamma} \hat{Y}_{u}^{\gamma} \right\} du \right].$$

Taking into account the terminal condition $\hat{Y}_T^{\gamma} = \partial_s g(\hat{S}_T^{\gamma})$ and the Euler Optimality condition for $\hat{\alpha}$ we get: for all $\beta = (\beta^1, \dots, \beta^{\Gamma}) \in \mathcal{A}^{\Gamma}$:

$$0 = \sum_{\gamma} \pi^{\gamma} \mathbb{E} \left[\int_{0}^{T} \left\{ \hat{Y}_{u}^{\gamma} + P_{u}^{\bar{\alpha}} + \partial_{\alpha} L_{T}^{\gamma} (Q_{u}^{\gamma}, \hat{\alpha}_{u} + \partial_{\alpha} L_{S}(\hat{S}_{u}, \hat{\alpha}_{u}) \right. \right. \\ \left. - p' \left(-Q_{u}^{0} - \Pi_{\Gamma} \cdot (\bar{Q}_{u} - \bar{\alpha}_{u}) \right) \left(Q_{u}^{0} + \Pi_{\Gamma} \cdot (\bar{Q}_{u} - \bar{\alpha}_{u}) \right) \right\} \beta_{u}^{\gamma} du \right].$$

We deduce the coupling condition (3.14).

Proposition 3.3 Assume that $\hat{\alpha}$ is a mean field optimal control for the problem with a pricing rule p. Then $\hat{\alpha}$ is a mean field nash equilibrium for the MFG problem with pricing rule

$$p^{\text{MFG}}(x) = p(x) + xp'(x)$$
. (3.15)

Proof. It is sufficient to observe that in this case $\hat{\alpha}$ satisfies the characterization of the mean field Nash equilibrium of Proposition (3.1).

To conclude this section, we mention that Graber [14] (Section 3, Theorem 3.7, p.15) shows for a class of linear-quadratic extended Mean Fields an approximate Nash equilibria property. Same arguments apply in our case and lead to the following convergence result.

Proposition 3.4 (ε -Nash equilibrium for the N-players game) Let $\alpha^{i,\star}$ is a mean field Nash equilibrium for $J_{x_0}^{MFG}$. Then for each $\varepsilon > 0$ there exists N_{ε} and η_{ε} such that: if $N \geq N_{\varepsilon}$ and $\eta \leq \eta_{\varepsilon}$, then $\alpha^{\star} := (\alpha^{1,\star}, \cdots, \alpha^{N,\star})$ is an ε -Nash equilibrium for the N-players game.

4 The Linear quadratic case

In this section, we assume that the pricing rule is linear

$$p: x \mapsto p_0 + p_1 x. \tag{4.1}$$

In this case, the function $\alpha \mapsto J_{x_0}^C(\alpha)$ coercive and strictly convex, which implies the existence of a unique mean field optimal control $\hat{\alpha}$.

Moreover, we assume that

$$L_S: (s,\alpha) \mapsto \frac{A_2}{2}s^2 + A_1s + \frac{C}{2}\alpha^2$$

$$L_T^{\gamma}: (q,\alpha) \mapsto \frac{K^{\gamma}}{2}(q-\alpha)^2$$

$$g: s \mapsto \frac{B_2}{2}\left(s - \frac{B_1}{B_2}\right)^2,$$

where p_0 , p_1 , A_1 , A_2 , C, B_1 , B_2 and $\{K^{\gamma}\}_{\gamma=1}^{\Gamma}$ are some given constants with $p_1 > 0$, $A_2 > 0$, $A_1 < 0$, C < 0, $B_2 > 0$ and $K^{\gamma} \ge 0 \quad \forall \gamma$.

• In the storage cost L_S : the term $(C/2)\alpha^2$ is the current usage cost of the battery, it penalizes the injection and withdrawal rate, the term $(A_2/2)s^2$ is the current cost of storage capacity and $A_1 < 0$ is the penalized negative stock level.

- The demand charge L^{γ} is linked to the maximum instantaneous power subscribed by consumers and is approximated in this setting by a quadratic expression.
- The terminal cost $g(S_T^{i,\alpha^i})$ typically guarantees a a minimal level of storage at the end of the period.

4.1 Explicit solution of the MFC

Let's denote by $\hat{K}^{\gamma} := C + K^{\gamma}$. \hat{K}^{γ} is strictly positive since we assume C > 0 and $K^{\gamma} > 0$

Let define the matrix
$$M_{\mathrm{MFC}} := \begin{pmatrix} \hat{K}^1 + 2p_1\pi_1 & 2p_1\pi_2 & \cdots & 2p_1\pi_{\Gamma} \\ 2p_1\pi_1 & \hat{K}^2 + 2p_1\pi_2 & \cdots & 2p_1\pi_{\Gamma} \\ \vdots & \ddots & & \vdots \\ 2p_1\pi_1 & 2p_1\pi_2 & \cdots & \hat{K}^{\Gamma} + 2p_1\pi_{\Gamma} \end{pmatrix}.$$

Its determinant is $\det_{\text{MFC}} = \prod_{j=1}^{\Gamma} (\hat{K}^j) + \sum_{j=1}^{\Gamma} (2p_1\pi_j) \prod_{i \neq j} (\hat{K}^i)$.

Its inverse matrix is $M_{\rm MFC}^{-1}=\frac{1}{\det M_{\rm MFC}}\hat{M}_{\rm MFC}$ with $\hat{M}_{\rm MFC}$ the following matrix

$$\begin{pmatrix} \prod_{j \neq 1} \hat{K}^{j} + \sum_{j \neq 1} 2p_{1}\pi_{j} \prod_{i \neq 1, j} \hat{K}^{i} & -2p_{1}\pi_{2} \prod_{j \neq 1, 2} \hat{K}^{j} & \cdots & -2p_{1}\pi_{\Gamma} \prod_{j \neq 1, \Gamma} \hat{K}^{j} \\ -2p_{1}\pi_{1} \prod_{j \neq 1, 2} \hat{K}^{j} & \prod_{j \neq 2} \hat{K}^{j} + \sum_{j \neq 2} 2p_{1}\pi_{j} \prod_{i \neq 2, j} \hat{K}^{i} & \cdots & 2p_{1} - \pi_{\Gamma} \prod_{j \neq 1, \Gamma} \hat{K}^{j} \\ \vdots & \ddots & \vdots & \vdots \\ -2p_{1}\pi_{1} \prod_{j \neq 1, \Gamma} \hat{K}^{j} & \cdots & \prod_{j \neq \Gamma} \hat{K}^{j} + \sum_{j \neq \Gamma} 2p_{1}\pi_{j} \prod_{i \neq \Gamma, j} \hat{K}^{i} \end{pmatrix}.$$

Step 1. In this linear quadratic case, if α is an optimal coordinated plan then we deduce from the FBSDE (3.6)-(3.13) and the coupling condition (3.14) that

$$d\bar{S}_t = \bar{\alpha}_t dt, \quad \bar{S}_0 = \bar{S}_0,$$

$$d\bar{Y}_t = -(A_2\bar{S}_t + A_1\mathbf{1}_{\Gamma})dt + \bar{Z}_t^0 dB_t^0, \quad \bar{Y}_T = B_2\bar{S}_T + B_1, \mathbf{1}_{\Gamma}$$
with
$$\bar{\alpha}_t = M(\bar{Y}_t + b_t),$$

where

$$b_t = -\left(\operatorname{diag}[\hat{K}_{\Gamma}] + 2p_1\Pi_{\Gamma}\right)\bar{Q}_t^0 - 2p_1Q_t^r\mathbf{1}_{\Gamma} + p_0\mathbf{1}_{\Gamma},$$

$$\hat{K}_{\Gamma}=(\hat{K}^1,\cdots,\hat{K}^{\Gamma})^T$$
 and $M=-M_{\mathrm{MFC}}^{-1}.$

By looking at a solution of the form $\bar{Y}_t - B_2 \bar{S}_t = \bar{\phi}(t) \bar{S}_t + \bar{\psi}(t)$, we are held to solve the following system:

$$\begin{split} \dot{\bar{\phi}}(t) + \bar{\phi}(t) M \phi(t) + B_2 M \bar{\phi}(t) + B_2 \bar{\phi}(t) M + A_2 + B_2^2 M &= 0, \\ \bar{\phi}(T) &= 0 \\ d\bar{\psi}(t) + (B_2 M + \bar{\phi}(t) M) \bar{\psi}(t) dt + (\bar{\phi}(t) M b_t + B_2 M b_t + A_1 \mathbf{1}_{\Gamma}) dt - Z_t^0 dB_t^0 &= 0, \\ \bar{\psi}(T) &= B_1 \mathbf{1}_{\Gamma} dt - B_1 \mathbf{1}_{\Gamma} dt - B_2 M b_t + B_2 M b_t + B_2 M b_t - B_1 \mathbf{1}_{\Gamma} dt - B_2 M b_t - B$$

Denote by
$$\mathcal{A}=\left[\begin{array}{cc} B_2M & M\\ -A_2-B_2^2M & -B_2M \end{array}\right]$$
 and referring to Theorem 5.3 in [23] , if
$$\det\left[\left(0,I_{\Gamma}\right)e^{\mathcal{A}(T-t)}\left(\begin{array}{c} 0\\ I_{\Gamma} \end{array}\right)\right]>0$$

then $\bar{\phi}$ admits an explicit solution given by

$$\bar{\phi}(t) = -\left[(0, I_{\Gamma}) e^{\mathcal{A}(T-t)} \begin{pmatrix} 0 \\ I_{\Gamma} \end{pmatrix} \right]^{-1} \left[(0, I_{\Gamma}) e^{\mathcal{A}(T-t)} \begin{pmatrix} I_{\Gamma} \\ 0 \end{pmatrix} \right].$$

By denoting χ_t the solution of the following linear ordinary differential equation

$$d\chi_t = (B_2M + \bar{\phi}(t)M)\chi_t dt, \quad \chi_0 = I_{\Gamma},$$

the solution of the linear BSDE for $\bar{\psi}$ is

$$\bar{\psi}_t = \chi_t^{-1} \chi_T B_1 \mathbf{1}_{\Gamma} + \mathbb{E} \left[\int_t^T \chi_t^{-1} \chi_u \left((\bar{\phi}_u M + B_2 M) b_u + A_1 \mathbf{1}_{\Gamma} \right) du | \mathcal{F}_t^0 \right].$$

Step 2. In this linear quadratic case, if α is an optimal coordinated plan then we deduce from the FBSDE (3.6)-(3.13) and the coupling condition (3.14) that

$$\begin{split} d\hat{S}_t &= \hat{\alpha}_t dt, \quad \hat{S}_0 = \hat{s}_0, \\ d\hat{Y}_t &= -\left(A_2 \hat{S}_t + L \mathbf{1}_{\Gamma}\right) dt + \hat{Z}_t^0 dB_t^0 + \hat{Z}_t dB_t, \quad \hat{Y}_T = B_2 \hat{S}_T + B_1 \mathbf{1}_{\Gamma}, \\ \text{with} & \hat{\alpha}_t = \hat{M} \left(\bar{Y}_t + \hat{b}_t\right), \\ & \hat{M} = \operatorname{diag} \left(\frac{-1}{C + K_{\Gamma}}\right) \\ \text{and} & \hat{b}_t = p_0 \mathbf{1}_{\Gamma} - 2p_1 (Q_t^r + \Pi_{\Gamma}(\bar{Q}_t^0 - \bar{\alpha}_t^0)) \mathbf{1}_{\Gamma} - \operatorname{diag}(K_{\Gamma}) Q_t. \end{split}$$

By looking at a solution of the form $\hat{Y}_t - B_2 \hat{S}_t = \hat{\phi}(t) \hat{S}_t + \hat{\psi}_t$, we are held to solve the following system:

$$\dot{\hat{\phi}}(t) + \hat{\phi}(t)\hat{M}\hat{\phi}(t) + B_2\hat{M}\hat{\phi}(t) + B_2\hat{\phi}(t)\hat{M} + A_2 + B_2^2\hat{M} = 0,
\hat{\phi}(T) = 0
d\hat{\psi}_t + (B_2\hat{M} + \hat{\phi}(t)\hat{M})\hat{\psi}_t dt + (\hat{\phi}(t)\hat{M}b_t + B_2\hat{M}b_t + A_1\mathbf{1}_{\Gamma})dt - \hat{Z}_t^0 dB_t^0 - \hat{Z}_t dB_t = 0,
\hat{\psi}_T = B_1.$$

As \hat{M} is diagonal, the solution of the Ricatti equation is explicit and by standard computations we can get

$$\hat{\phi}^{\gamma}(t) + B_2 = -\frac{\rho^{\gamma}}{\Delta^{\gamma}} \frac{e^{-\rho^{\gamma}(T-t)}(-B_2\Delta^{\gamma} + \rho^{\gamma}) - e^{\rho^{\gamma}(T-t)}(B_2\Delta^{\gamma} + \rho^{\gamma})}{e^{-\rho^{\gamma}(T-t)}(-B_2\Delta^{\gamma} + \rho^{\gamma}) + e^{\rho^{\gamma}(T-t)}(B_2\Delta^{\gamma} + \rho^{\gamma})},$$
with
$$\rho^{\gamma} := \sqrt{A_2\Delta^{\gamma}},$$

$$\Delta^{\gamma} := \frac{1}{C + K^{\gamma}}.$$

Let's define $\hat{\phi}^{\gamma,B_2}(t) := \hat{\phi}^{\gamma}(t) + B_2$, then the solution of the BSDE is also given explicitly by

$$\begin{split} \hat{\psi}_t^{\gamma} &= B_1 \exp\left\{-\int_t^T \Delta^{\gamma} \left(\hat{\phi}^{\gamma, B_2}(u)\right) du\right\} - \\ \mathbb{E}\left[\int_t^T \Delta^{\gamma} \hat{\phi}^{\gamma, B_2}(u) \exp\left\{-\int_t^u \Delta^{\gamma} \hat{\phi}^{\gamma, B_2}(s) ds\right\} \left(\hat{b}_u - \frac{A_1}{\Delta^{\gamma} \phi^{\gamma, B_2}(u)}\right) du |\mathcal{F}_t\right]. \end{split}$$

4.2 Explicit solution of the MFC with 1 region

The system now becomes $(\pi = 1)$:

$$d\bar{S}_{t} = \bar{\alpha}_{t}dt, \quad \bar{S}_{0} = \bar{S}_{0},$$

$$d\bar{Y}_{t} = -(A_{2}\bar{S}_{t} + A_{1})dt + \bar{Z}_{t}^{0}dB_{t}^{0}, \quad \bar{Y}_{T} = B_{2}\bar{S}_{T} + B_{1},$$

with

$$\bar{P}_t := p_0 - (K + 2p_1)\bar{Q}_t^0 - p_1Q_t^r - \frac{A_1}{\Delta\bar{\phi}(t)},$$

$$\Delta := \frac{1}{K + C + 2p_1},$$

$$\bar{\alpha}_t = -\Delta\left(\bar{Y}_t + \bar{P}_t + \frac{A_1}{\Delta\bar{\phi}(t)}\right).$$

The solution is given by:

$$\bar{Y}_t = \bar{\phi}(t)\bar{S}_t + \bar{\Psi}_t,$$

where $\bar{\phi}$ is the unique solution to the Riccati equation

$$\dot{\bar{\phi}} - \Delta \bar{\phi}^2 + A_2 = 0$$
 with $\bar{\phi}(T) = B_2$.

And $\bar{\Psi}$ is the unique solution to the BSDE

$$d\bar{\Psi}_t = \Delta\bar{\phi}(t) \left(\bar{\Psi}_t + \bar{P}_t\right) dt + \bar{Z}_t^{0,\Gamma} dB_t^0, \quad \bar{\Psi}_T = B_1.$$

The function $\bar{\phi}$ and the process $\bar{\Psi}$ are given by

$$\bar{\phi}(t) = -\frac{\rho}{\Delta} \frac{e^{-\rho(T-t)}(-B_2\Delta + \rho) - e^{\rho(T-t)}(B_2\Delta + \rho)}{e^{-\rho(T-t)}(-B_2\Delta + \rho) + e^{\rho(T-t)}(B_2\Delta + \rho)} \text{ with } \rho := \sqrt{A_2\Delta},$$

$$\bar{\Psi}_t = B_1 \exp\left\{-\int_t^T \Delta \bar{\phi}(u) du\right\} - \mathbb{E}\left[\int_t^T \Delta \bar{\phi}(u) \exp\left\{-\int_t^u \Delta \bar{\phi}(s) ds\right\} \bar{P}_u du | \mathcal{F}_t^0\right].$$

It follows that \bar{S}_t^0 satisfies

$$\bar{S}_t = \exp\left\{-\int_0^t \Delta\bar{\phi}(u)du\right\}\bar{S}_0 - \Delta\int_0^t \exp\left\{-\int_u^t \Delta\bar{\phi}(s)ds\right\}\left(\bar{P}_u + \bar{\Psi}_u + \frac{A_1}{\Delta\bar{\phi}(u)}\right)du.$$

Steps 2. Now, the coupling condition states that

$$\alpha_t = -\theta \left(Y_t + P_t + \frac{A_1}{\theta \phi(t)} \right) = -\theta \left(\varphi(t) S_t + \psi_t + P_t \right),$$

where

$$\theta = \frac{1}{C+K}$$
 and $P_t = p_0 - p_1(Q_t^r + 2\bar{Q}_t^0 - 2\bar{\alpha}_t) - KQ_t - \frac{A_1}{\theta\phi(t)}$.

Then the FBSDE (3.6)-(3.7) becomes

$$dS_t = -\theta \left(Y_t + P_t + \frac{A_1}{\theta \phi(t)} \right) dt, \quad S_0 = s_0,$$

$$dY_t = -(A_2 S_t + A_1) dt + Z_t^0 dB_t^0 + Z_t dB_t, \quad Y_T = B_2 S_T + B_1.$$

Again, the solution is of the form

$$Y_t = \varphi(t)S_t + \psi_t$$

with

$$\varphi(t) = -\frac{\rho}{\theta} \frac{e^{-\rho(T-t)}(-B_2\theta + \rho) - e^{\rho(T-t)}(B_2\theta + \rho)}{e^{-\rho(T-t)}(-B_2\theta + \rho) + e^{\rho(T-t)}(B_2\theta + \rho)} \text{ with } \rho := \sqrt{A_2\theta},$$

$$\psi_t = B_1 \exp\left\{-\int_t^T \theta \varphi(u) du\right\} - \mathbb{E}\left[\int_t^T \theta \varphi(u) \exp\left\{-\int_t^u \theta \varphi(s) ds\right\} P_u du | \mathcal{F}_t\right]$$

and

$$S_t = s_0 \exp\left\{-\int_0^t \theta \varphi(u) du\right\} - \theta \int_0^t \exp\left\{-\int_u^t \theta \varphi(s) ds\right\} \left(P_u + \psi_u + \frac{A_1}{\theta \phi(u)}\right) du.$$

5 Numerical interpretations

5.1 Description of the game

The "rest of the world" region is composed by agents who are traditional consumers and do not consider the opportunity to have storage and just face random consumption for electricity and pay the resulting random bill for their electricity. Indeed, their consumption is random but also spot prices they pay for their energy. The prosumer zones

gather prosumers who optimize the capacity size of an individual battery and their injections and withdrawals. Agents could be consumers, producers or alternatively both. This last situation may represent residential consumers with photovoltaic pannels on top of their roof. These Agents are indeed producers during daytime when the sun shines and while they are out for work and these same Agents are consumers when they get back home at sunset. We will consider examples with one or two prosumer zones with different characteristics like their consumption volatility, consumption seasonality...

Remark: possible extension of the proposed model to demand side management. Let's point out that our model can be extended to handle demand side management with respect to little adjustments. Indeed, demand response actions mainly consist in postponing or moving forward electricity usages that can be typically represented by a storage. Costs of storage then represent the costs of effort it takes to the Agent to modify its electricity consumption.

The optimization horizon T of the Agents is typically several hours like a day or two. Indeed, we have in mind that residential batteries we represent in our problem can help to dispatch Agent's consumption over this horizon but not longer. In the simulations, we consider T = 1 day.

Remark: model parameters. Our examples are designed to illustrate some stylized behaviors of the model and parameter values we use in the following are not based on real figures. Extensions of our model should be considered in the future, in particular the illustration of a real system.

The random consumption of the prosumer and rest of the world zones are modeled as the sum of a deterministic seasonal function μ and an Ornstein-Uhlenbeck (OU) process (without independent noise for the rest of the world zone).

$$\begin{array}{lll} dQ^i_t & = & -a^{\gamma}(Q^i_t - \mu^{\gamma}(t))dt + \sigma^{\gamma}dB^i_t + \sigma^{\gamma} \ ^0dB^0_t \ , & Q^i_0 = q^i_0, \ i \in \gamma, \\ dQ^0_t & = & -a^0(Q^0_t - \mu^0(t))dt + \sigma^0dB^0_t \ , & Q^0_0 = q^0_0. \end{array}$$

We consider here only one prosumer zone, ie $\Gamma = 1$. We will consider examples in the following where the seasonality of the rest of the world is twice in average the one of the prosumer zones. The seasonality μ is a simple cosine function which is a proxy for the peak and off-peak consumption of residential Agents. To summarize, the seasonal component of the consumption are given for each date t expressed in day by:

$$\mu^{0}(t) = 2\cos(4\pi t - \pi/2) - 3$$
 and $\mu^{\gamma}(t) = \mu^{0}(t)/2$.

The other parameters of the model, if not stated otherwise, are in the following of the analysis: $a^0 = a^{\gamma} = 1$, $\sigma^{\gamma} = \sigma^0 = 0.8$, $\sigma^{\gamma,0} = 0.3$, $p_0 = 5$, $p_1 = 5$, $A_2 = 250$, $A_1 = -15$,

$$C = 5$$
, $K = 10$, $B_2 = 5000$ and $B_1 = -0.12B_2$.

Next figure is an example of random trajectories of the consumptions of several Agents with corresponding spot prices driven by linear pricing rule 4.1. It happens that consumption can be negative which means that the Agents are producing electricity at that particular time. In the meanwhile spot prices can be negative which is an observed feature of electricity spot price which typically occurs when the residual consumption (consumption minus wind/solar productions) is very low, see for example [21].

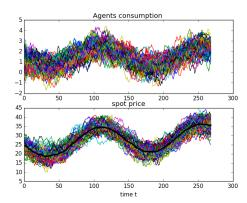


Figure 1: Agent's consumption (upper figure) and corresponding spot price (low figure) with average prices (wide black line) for several simulations, T = 1 day.

5.2 Management of the storage with respect to the bill structure and the impact of Agents on spot price

To have a storage enables Agents to influence two part of their electricity bill:

- to reduce the cost of the volumetric part of their electricity bill by reporting their consumption/production when spot prices are low/high which also means time-arbitraging spot. By doing so, they have a smoothing impact on spot prices: their peak consumption is shifted during low global consumption period whereas their off-peak consumption is shifted during high global consumption period. This impacts directly the other population who also pays their volumetric part at the spot price.
- to reduce the cost of their capacity charge by limiting their maximum consumption. In general, this has less influence on the other consumer, ie. the rest of the world, as this smoothes less spot prices.

Several factors imply that Agents are going to use their storage rather to favor one reduction or the other:

- The influence of the Agent's consumption on the spot price: the influence of the Agent's consumption is measured by two factors. First of all is the individual impact of the Agents linked to the size of the region he belongs to with respect to others (represented by parameter π_i). The second factor is the price differential between peak and off-peak period linked in our model to the global influence of the electricity consumption of the whole system over the spot price represented by parameter p_1 . Small dissemination of storage in the system (low π_i) and/or large peak/off-peak spot price differential (high p_1) favor spot arbitrage and the willingness by Agent to use their storage to reduce the cost of their volumetric part. Indeed, high π_i which means lots of storage on the system will diminish the interest of storage to make spot arbitrage because for example the individual Agent who decides to store to benefit from low spot price is also imitated by many others which has for consequence to increase spot price. On the contrary, low p_1 implies that the seasonality of spot price is less and automatically reduces the peak/off-peak differential.
- The bill structure: depending on the proportional weight of the volumetric part of the bill $(P_t^{N,\alpha}(Q_t^i-\alpha_t^i))$ compared to the demand charge part of the bill $(\frac{K^{\gamma}}{2}|Q_t^i-\alpha_t^i|^2)$, the Agents manage their storage differently. If bill are driven mainly by the demand charge, ie high K, the Agents use their storage so that they smooth the seasonality of their consumption and even obtain a residual consumption $Q_t^i-\alpha_t^i$ nearly constant and as close as possible to the average of the consumption Q_t^i over the period.

Let's illustrate these conclusions by numerical examples. First, we modeled the rest of the world and the prosumer zones to be equivalent in terms of consumption but we suppose that the **prosumers' zone has no influence over the spot price** compared to the traditional consumers zone. It means that even if the number of prosumers is non negligible (can even be approximated as being infinite), their number compared to traditional consumers is low. This should correspond to a situation where residential storages have being developed but are still an exception in the population. Fig. 1 shows one simulation of spot price and the consumption Q^i of the prosumers before they consider using their storage. The optimized way to used their storage is as expected to store when prices are low and to withdraw when prices are high as shown in Fig. 2 on one simulation of spot and Agents' consumption.

Let's point out that the storage curves are almost always positive. Negative values do occur but do not disrupt interpretations we can extract from the model. These negative value may be thought as the necessity to consider an energy reserve in the storage: the storage in normal mode is always operated above an energy reserve which may be necessary to use for some particular consumption/storage level occurrences.

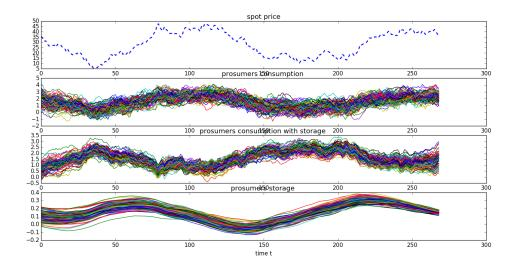


Figure 2: One simulation of spot price (upper graph), prosumers' consumption Q^i (middle graph), prosumer's net consumption $Q^i - \alpha^i$ (lower middle graph) and prosumer's storage level (lower graph) for every prosumers.

As expected, the resulting consumption that prosumers are adressing to the network is therefore a mirror of their initial ones as shown in Fig. 2. The storage is used such that Agents are reporting their high consumption when prices are low and are consuming less when prices are high. In addition, their net consumption $Q^i - \alpha^i$ is smoother compared to original consumption Q^i . To have local storage enable to reduce the maximum instantaneous power consumption in average by 21% for every prosumers and reduces the electricity bill of prosumers by more than 13% (the total reduction after including storage costs is only 7%). This is summarized in the following array which indicates the repartition of the bill between the volumetric part and the capacity part and the reduction on both parts implied by having a local storage.

	electricity bill	reduction implied by battery
volumetric charge	76%	21%
demand charge	24%	8%

prosumers - battery owners

If the prosumer zone has now equal influence on the spot price as the rest of the world, which means that batteries would have spread among the population in such a way that battery owners and non-battery owners are equally distributed among the total population. In this case, the benefit of having a local battery is as expected slightly lower. Indeed, to postpone a large consumption when price are lower is less efficient because every prosumers do the same and as such make the spot price to increase. We now observe the following impacts (after having modified spot price parameter p_1 such that the average spot price remains the same as the previous one).

- the spot price are smoothed (maximum prices decrease whereas minimum prices increase) and their volatility decreases (see upper graph of fig. 3). This smoothing benefits to non-storer zone, indeed the spot price diminishes when their consumption is high and spot price increases when their consumption is low which has a lower impact on their bill. The "rest of the world" bill has diminished by 5 %.
- it is not optimal, contrary to previous example, to completely flip the maximum and minimum consumption using the battery (see middle and lower graph of fig. 3), as such the reduction of the electricity bill on the volumetric charge is lower than in the previous case when the influence on the spot price of prosumers was very low,
- the prosumers make more effort to gain on their demand charge part of their bill: they diminish their maximum consumption more (30% reduction compared to 21% reduction when they have no influence on the spot price) because their main interest is no more spot arbitrage.
- the optimal battery capacity is slightly lower.

Remark for autosufficient prosumer: we observe that a prosumer who produces in average enough to fulfill its consumption in energy can disconnect from the system if the gain on spot is too little.

	electricity bill	reduction implied by battery
volumetric charge	76%	13%
demand charge	24%	16%

5.3 Impact of decentralized management of batteries against centralized management

The impact of decentralisation against centralization optimization can be measured with the common notion in game theory of Price of Anarchy, PoA. PoA measures the ratio

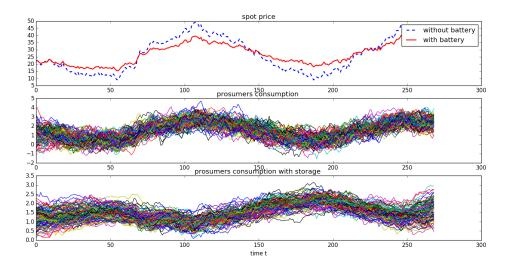


Figure 3: One simulation of spot price (upper graph) without battery in the system (straight line) and with batteries (dashed line), prosumers' original consumption Q^i (middle graph), and prosumers' net consumption $Q^i - \alpha^i$ (lower graph) for every prosumers.

of the total costs of all zones obtained with decentralized optimization (MFG optimization) and the costs of the total costs of all zones obtained with centralized optimization (MFC optimization)). PoA is always greater than 1.

In the example we consider with two equivalent zones in terms of consumption, and influence on the spot price, PoA is close to 1 meaning that the impact of having decentralized batteries in the system for the two consumer zones is not too high and that the optimization is rather close to what would be obtained by a centralized planner. Nevertheless, we observe some slight impacts: indeed a centralized management would allocate cost reductions more in favor to normal consumers ("rest of the world") than what a decentralized management does.

- a centralized planner would install slightly higher battery capacity which would penalized a bit the battery owners zone because the cost of their battery would increase
- to have bigger batteries would make the spot price smoother (see fig. 4) and benefit more to the population without battery by reducing more their energy payment (7% cost reduction compared to 5% in MFG management)

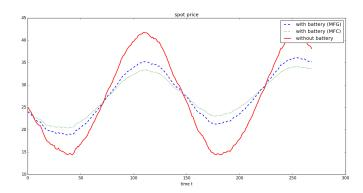


Figure 4: Average spot price over without battery in the system (straigth line), with decentralized batteries (dashed line) and with batteries optimized by a central planner (dotted line)

5.4 Consumption variability increases the benefit of storage

The more the volatility of the consumptions, the more useful the batteries are for prosumers. Indeed, when the volatility of consumptions increases, the fraction of the bill related to the demand charge increases. If the consumption variability is 2.5 times higher, the battery still diminish the maximum consumption power by around 30 %, this has therefore a bigger impact on the bill (22% reduction to be compared to 13 % when standard consumption variability). Of course, in order to be able to reduce the maximum capacity of the prosumer's consumption in the same order as when the volatility of its consumptions is 2.5 times lower, the battery capacity also increases with the variability of consumption. To summarized, increase of consumption variability has two main impacts:

- increase of battery capacity of prosumers
- a larger reduction of the electricity bill

	electricity bill	reduction implied by battery
volumetric charge	67%	15%
demand charge	23%	28%

impact for battery owners and system with 2.5 higher consumption volatilities

5.5 Example of two prosumer competing zones

Our model can deal with several zones. Let's modify a bit our core example to illustrate a competition between two zones.. We consider now one prosumer zone whose seasonal

pattern of consumption is in opposition with the "rest of the world". This means that the prosumer peak consumption now occurs when the "rest of the world" has its lowest consumption. Without storage, spot price pattern is still governed by the "rest of the world" consumption seasonality (because the seasonality of "rest of the game" is twice the one of prosumer zone as chosen in section 5.1). This induced that the energy cost of prosumers, without storage, is now lower than in previous examples (only 70%) because they naturally consumes when prices are the lowest.

If this prosumer zone now installs local batteries, prosumers will install lower battery capacity than in previous examples and only to fulfill the objective to diminish their demand charge (indeed their consumption pattern is naturally optimal and their benefit from spot arbitrage is then very low). By doing so, prosumers diminishes their maximum consumption which occur at off-peak and therefore make the off-peak spot price slightly diminish. This reduction of consumption is reported when their consumption is at the lowest which also correspond to the peak of spot prices and therefore makes the peak spot price slightly increase. In this example, the storage management has a negative impact for the "rest of the world" population which has its energy part of its bill slightly increases (1% increase).

If the prosumer zone is now divided in two zones of equal size: one zone with a seasonal pattern in phase with the "rest of the world" and referred next as "in-phase" zone and one in opposition to the seasonality of the "rest of the world" and referred as "de-phase" zone. In that case, the "de-phase" zone will have an increase of its bill after having installed batteries because the "in-phase" has also installed batteries. By doing so, the "in-phase" zone has smooth spot prices which is negative for "de-phase" zone.

5.6 Conclusion of numerical tests

Examples presented in this paper are some illustrations of what the model can enable to study. Many other experiments and tests can be conducted easily because the model is quite generic. Let's recall that the model can cope with quite general dynamics for the consumptions/production and is not limited to the simple Ornstein-Uhlenbeck considered here. In particular, the implementation of cases calibrated on real figures should be conducted in future research. Very recently [15] caracterised MFG with constrained controls, their results may be applied for our class of Extended-MFG to study how physical constraints of the storage influence numerical results.

References

- [1] A. Bensoussan, J. Frehse, and P. Yam, Mean field games and mean field type control theory, SpringerBriefs in Mathematics, Springer, New York, 2013.
- [2] A. Bensoussan, J. Frehse, and S. C. P. Yam, On the interpretation of the Master Equation, Stochastic Process. Appl., 127 (2017), pp. 2093–2137.
- [3] P. CARDALIAGUET, Notes on mean field games from p.-l. lions? lectures at coll'ege de france, in Preprint, 2013.
- [4] P. CARDALIAGUET AND C.-A. LEHALLE, Mean field game of controls and an application to trade crowding, arXiv:1610.09904, (2017).
- [5] R. CARMONA AND F. DELARUE, <u>Probabilistic analysis of mean-field games</u>, SIAM Journal on Control and Optimization, 51 (2013), pp. 2705–2734.
- [6] R. CARMONA AND F. DELARUE, <u>Forward-backward stochastic differential equations and controlled McKean-Vlasov dynamics</u>, Ann. Probab., 43 (2015), pp. 2647–2700.
- [7] R. CARMONA, F. DELARUE, AND A. LACHAPELLE, <u>Control of McKean-Vlasov</u> dynamics versus mean field games, Math. Financ. Econ., 7 (2013), pp. 131–166.
- [8] —, Probabilistic Theory of Mean Field Games with Applications I: Mean Field FBSDEs, Control, and Games (Probability Theory and Stochastic Modelling), Probability Theory and Stochastic Modelling, Springer, New York, 2017.
- [9] R. CARMONA, F. DELARUE, AND D. LACKER, Mean field games with common noise, Ann. Probab., 44 (2016), pp. 3740–3803.
- [10] ——, Mean field games of timing and models for bank runs, Appl. Math. Optim., 76 (2017), pp. 217–260.
- [11] R. COUILLET, S. MEDINA PERLAZA, H. TEMBINE, AND M. DEBBAH, <u>Electrical</u> vehicles in the smart grid: A mean field game analysis, IEEE Journal on Selected Areas in Communications, 30.
- [12] A. DE PAOLA, D. ANGELI, AND G. STRBAC, <u>Distributed control of micro-storage</u> devices with mean field games, IEEE Trans. Smart Grid, 7 (2016), pp. 1119–1127.
- [13] C. Delft, <u>The potential of energy citizens in the european union</u>, Applied Mathematics and Optimization, (2016).
- [14] P. J. Graber, Linear quadratic mean field type control and mean field games with common noise, with application to production of an exhaustible resource. arXiv:1607.02130 [math.OC] 7 Jul 2016.

- [15] Y. Hu, J. Huang, and N. T., <u>Linear-quadratic-gaussian mixed mean-field games</u> with heterogeneous input constraints, arXiv:1710.02916v1, (2017).
- [16] M. Huang, P. E. Caines, and R. P. Malhame, <u>Large-population cost-coupled lqg problems with nonuniform agents: Individual-mass behavior and decentralized nash equilibria</u>, IEEE Transactions on Automatic Control, 52 (2007), pp. 1560–1571.
- [17] M. Huang, R. P. Malhamő, and P. E. Caines, <u>Large population stochastic dynamic games: closed-loop mckean-vlasov systems and the nash certainty equivalence principle, Commun. Inf. Syst., 6 (2006), pp. 221–252.</u>
- [18] J.-M. LASRY AND P.-L. LIONS, <u>Jeux à champ moyen. i-le cas stationnaire</u>, Comptes Rendus Mathématique, 343 (2006), pp. 619–625.
- [19] —, <u>Jeux à champ moyen.</u> ii—horizon fini et contrôle optimal, Comptes Rendus Mathématique, 343 (2006), pp. 679–684.
- [20] —, Mean field games, Japanese Journal of Mathematics, 2 (2007), pp. 229–260.
- [21] F. Paraschiv, D. Erni, and R. Pietsch, <u>The impact of renewable energies on</u> eex day-ahead electricity prices, Energy Policy, 73 (2014), pp. 196–210.
- [22] L. PIERRE-LOUIS, Théorie des jeux de champ moyen et applications (mean field games), vol. 343, 2006, pp. ttp://www.college-de-france. fr/default/EN/all/equ der/audio video. jsp, 2009 (2007).
- [23] J. Yong, <u>Linear forward?backward stochastic differential equations</u>, Applied Mathematics and Optimization, 39 (1999), pp. 93–?119.