

Hybrid Analog and Digital Precoding in Millimeter Wave Massive MIMO Systems with Realistic Hardware and Channel Constraints

Mohamed Shehata, Matthieu Crussière, Maryline Hélard, Patrice Pajusco,

Bernard Uguen

▶ To cite this version:

Mohamed Shehata, Matthieu Crussière, Maryline Hélard, Patrice Pajusco, Bernard Uguen. Hybrid Analog and Digital Precoding in Millimeter Wave Massive MIMO Systems with Realistic Hardware and Channel Constraints. 2017 IEEE SPS Summer School on Signal Processing for 5G Wireless Access, May 2017, Gothenburg, Sweden. , 2017. hal-01731053

HAL Id: hal-01731053 https://hal.science/hal-01731053

Submitted on 31 Jul 2018

HAL is a multi-disciplinary open access archive for the deposit and dissemination of scientific research documents, whether they are published or not. The documents may come from teaching and research institutions in France or abroad, or from public or private research centers. L'archive ouverte pluridisciplinaire **HAL**, est destinée au dépôt et à la diffusion de documents scientifiques de niveau recherche, publiés ou non, émanant des établissements d'enseignement et de recherche français ou étrangers, des laboratoires publics ou privés.



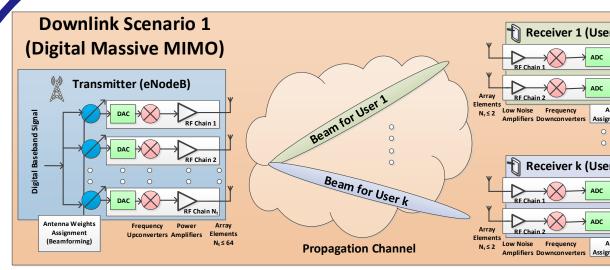
Hybrid Analog & Digital Precoding in Millimeter Wave Massive MIMO Systems with Realistic Hardware & Channel Constraints

M. Shehata¹, M. Crussière¹, M. Hélard¹, P. Pajusco², B. Uguen³ Signal Processing for 5G Wireless Access 2017, Gothenburg, Sweden

Abstract

Millimeter-Wave (mmWave) systems recently attracted attention as one of the key enablers for the Fifth Generation (5G) networks. The small wavelength at mmWave frequencies enables deploying massive Multiple Input Multiple Output (MIMO) antenna arrays with reasonable form factor. However, Massive MIMO mmWave systems suffer from a lot of practical limitations, specifically due to channel and hardware characteristics at such high frequencies. In this poster we propose multiple solutions to design a realistic massive MIMO cellular system that takes into account the imposed **limitations** and achieves considerable **gains** in terms of spectral efficiency.

Beamforming Scenarios

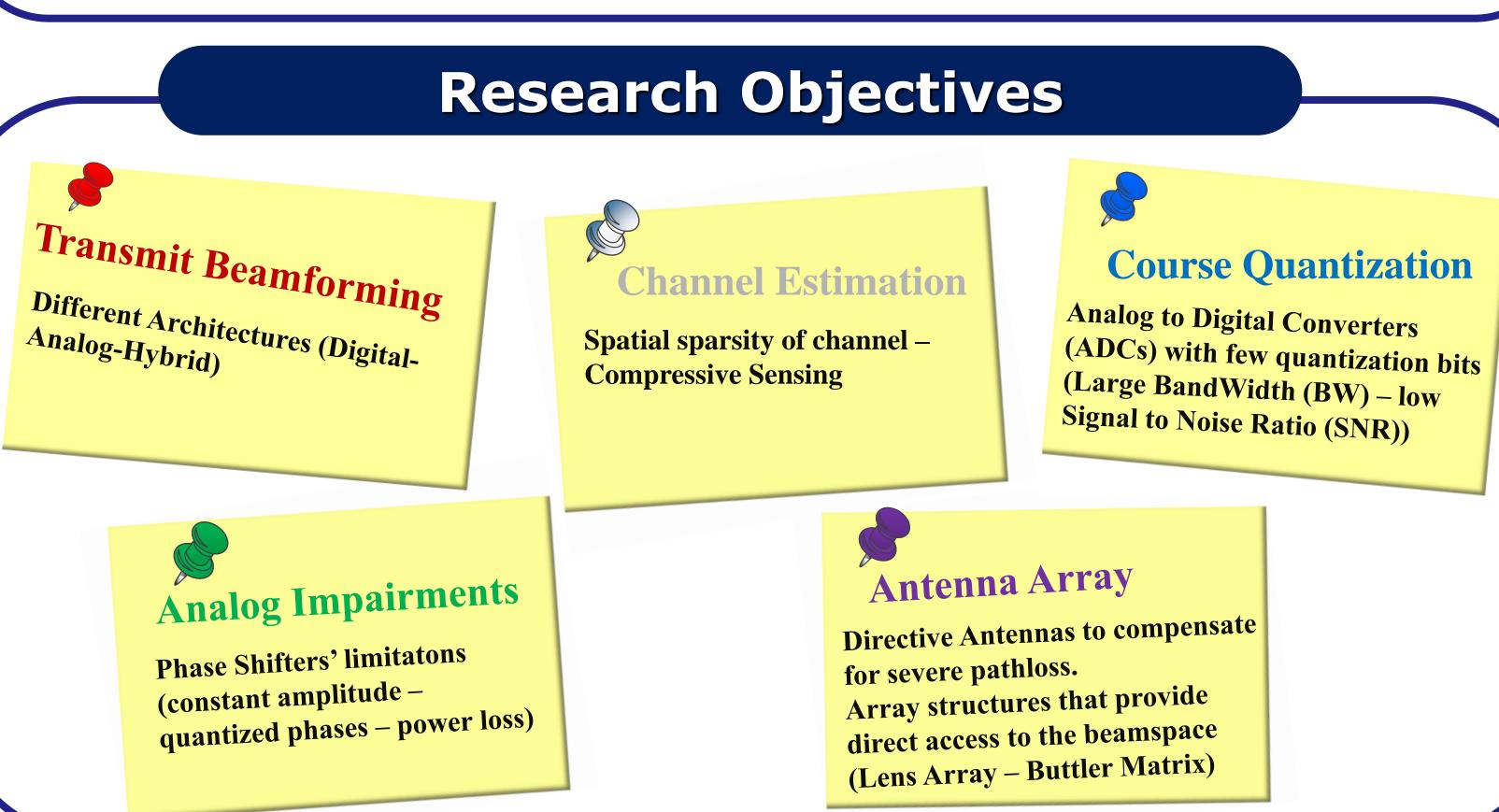


Digital Beamforming

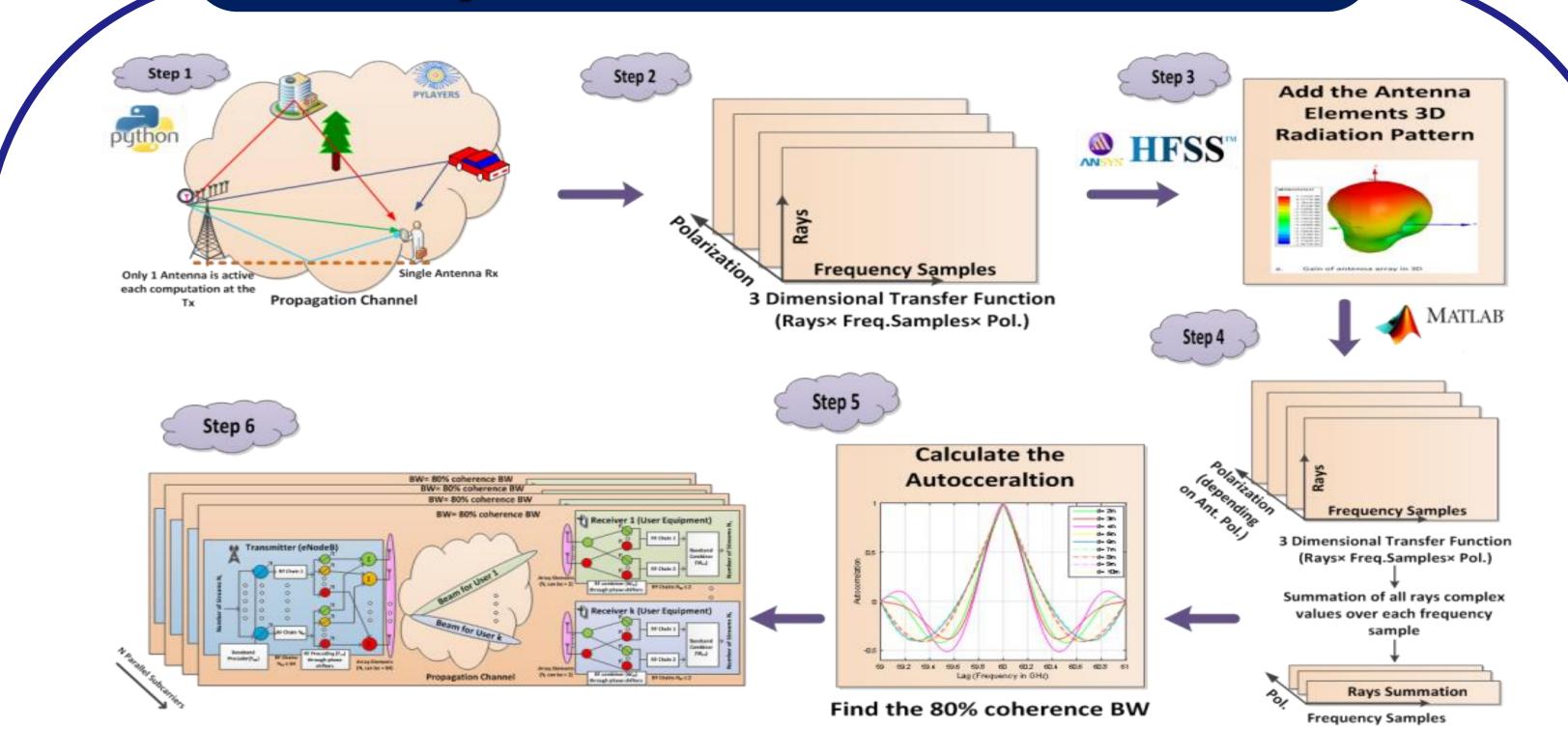
 $\mathbf{y} = \sqrt{\rho} \mathbf{W}_{BB}^{H} \mathbf{H} \mathbf{F}_{BB} \mathbf{s} + \mathbf{W}_{BB}^{H} \mathbf{n}$ Total transmit power constraint: $\|\mathbf{F}_{BB}\|_{F}^{2} \leq 1$

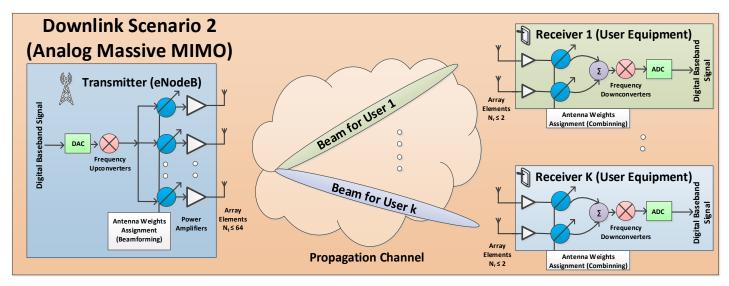
- Can serve interference free MU scenarios with number of UEs = N_T
- A lot of existing digital precoding techniques exist in the literature

- RF chain is required for each antenna
- This applies limitations on implementing Massive MIMO mmWave systems, since RF chains are complex and power hungry in



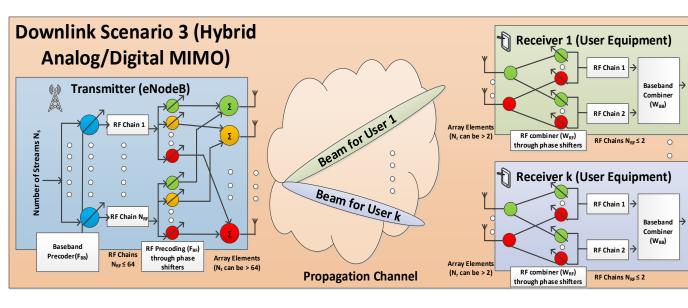
System & Channel Model





Analog Beamforming

 $\mathbf{y} = \sqrt{\rho} \mathbf{W}_{RF}^{H} \mathbf{H} \mathbf{F}_{RF} \mathbf{s} + \mathbf{W}_{RF}^{H} \mathbf{n}$ Phase shifters constraints (constant Amplitude & quantized angles): $F_{RF} \in \mathcal{F}_{RF}$, $W_{RF} \in \mathcal{W}_{RF}$



Hybrid Beamforming

 $\mathbf{y} = \sqrt{\rho} \mathbf{W}_{BB}^{H} \mathbf{W}_{RF}^{H} \mathbf{H} \mathbf{F}_{RF} \mathbf{F}_{BB} \mathbf{s} + \mathbf{W}_{BB}^{H} \mathbf{W}_{RF}^{H} \mathbf{n}$ Total transmit power constraint: $\|\mathbf{F}_{RF}\mathbf{F}_{BB}\|_{F}^{2} \leq 1$ Phase shifters constraints (constant Amplitude & quantized angles): $F_{RF} \in \mathcal{F}_{RF}, W_{RF} \in \mathcal{W}_{RF}$

mmwave regime

- Low hardware complexity and power consumption (Only 1 RF chain is required)
- Can increase the link budget
- Can serve MU scenarios through multiplexing in Time/Frequency

- Can't support MU MIMO scenarios with spatial multiplexing
- Therefore it is not favourable from Spectral Efficiency (SE) point of view

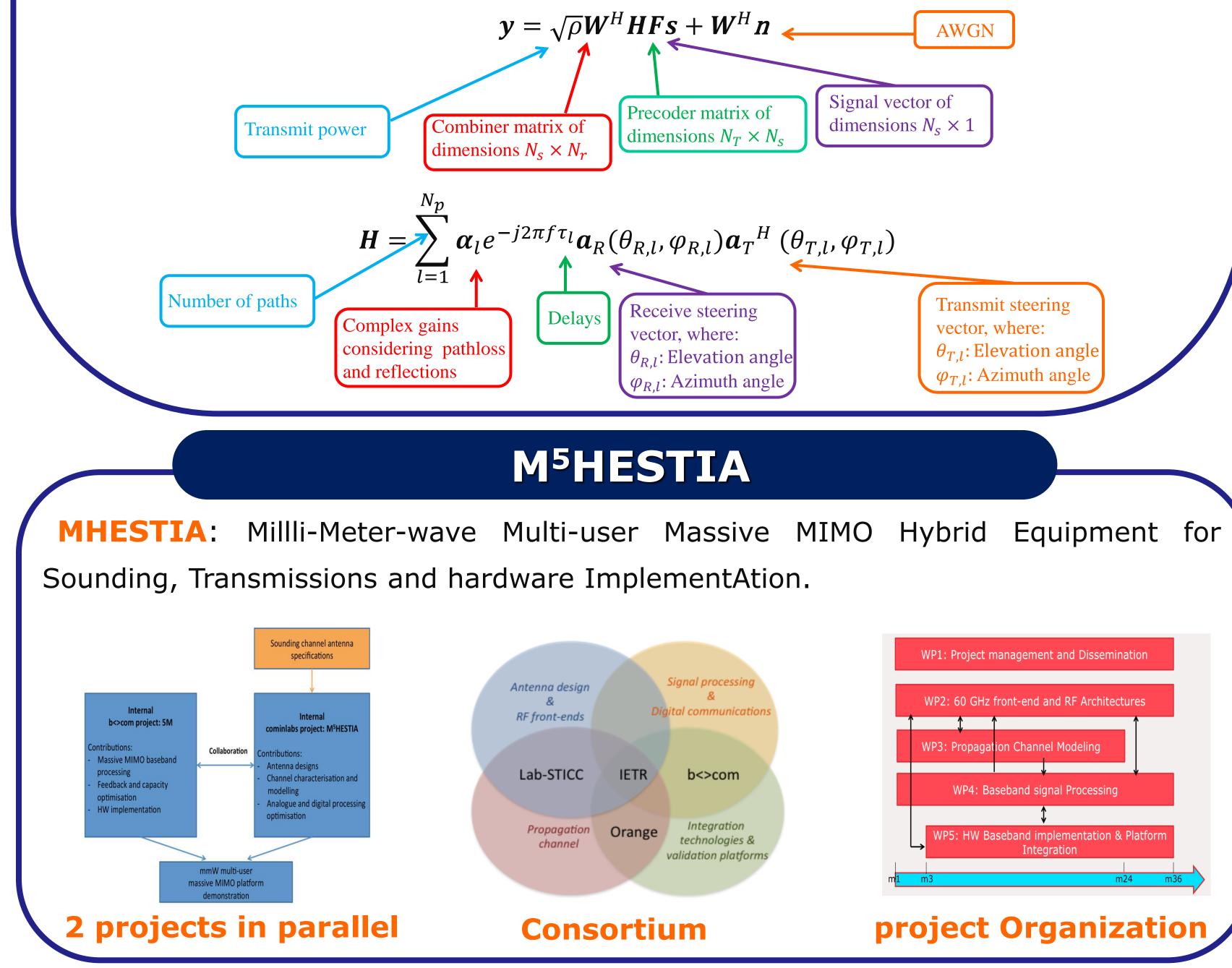
- Can employ much more transmit antennas than the number of RF chains
- Henceforth, can achieve higher transmit gain compared to digital systems with the same number of RF chains (hardware complexity)

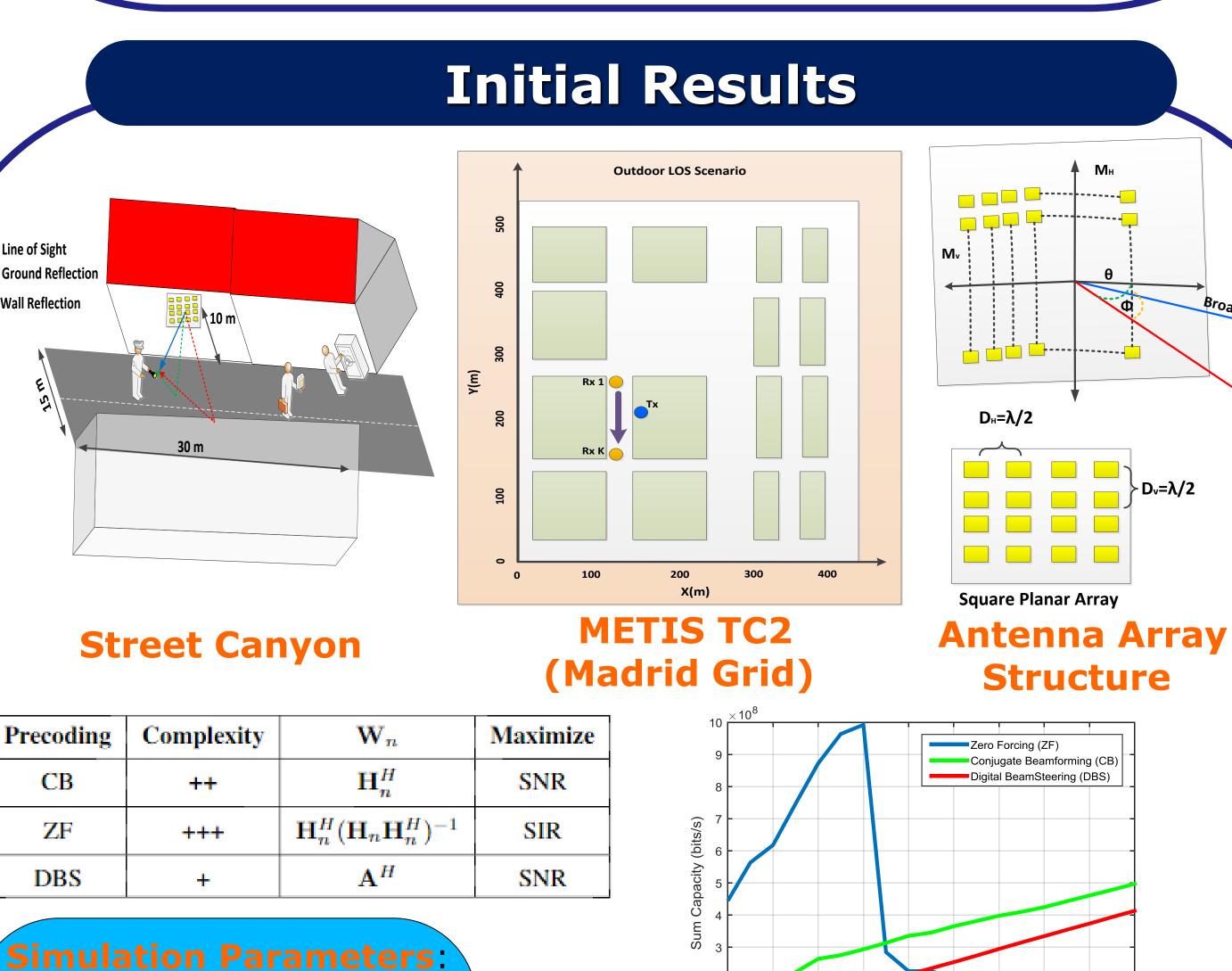
Broadside axis

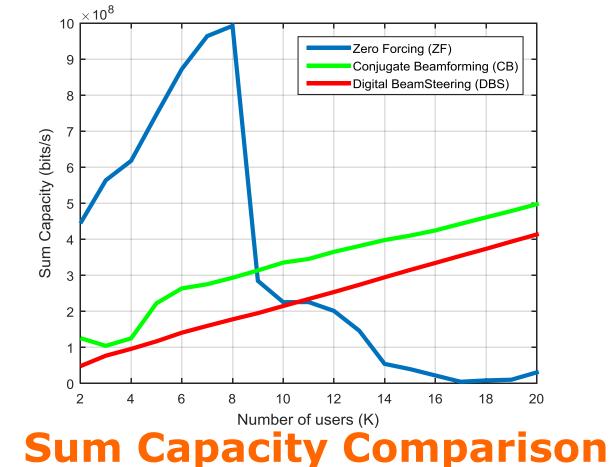
- Analog impairments due to the power loss
- and limited resolution of phase shifters

Simulation Chain Architecture

- Multi-User (MU) MIMO system with K User Equipments (UEs) each equipped with N_r antennas.
- The transmitting Base Station (BS) is equipped with N_T antennas & serving each UE with N_s streams.
- The received signal vector y is given as follows (we omit the UE index k for clarity):







Antenna Spacing: $\frac{\Lambda}{2}$

Line of Sight

Ground Reflection

► Wall Reflection

Precoding

CB

 \mathbf{ZF}

DBS

Scenario: Outdoor LoS

System: MU-MIMO

- Center Frequency: 60 GHz
- Intercarrier spacing: 20 MHz

Environment: Street Canyon

Channel Model: PyLayers [1]

Antenna Array height: 10m

- Transmit Antennas: 16
- Transmit Antenna Array: Square
- **Receive Antennas: 1**
- UEs interdistance: 1m
- Transmit Power: 26 dbm

Conclusion:

- ZF overperfoms CB and DBS in sum capacity when the number of UEs is smaller than the channel rank.
- CB and DBS still achieve high sum capacity in mmWave systems even with exceeding the degrees of freedom with lower complexity compared to ZF.
- The main advantage of the DBS lies on estimating only

2K angles instead of $\frac{K \times N_T \times N_{FFT}}{N_{PC}}$ parameters in ZF and CB.

K: the number of UEs N_T : number of transmit antennas, N_{FFT} : number of subcarriers, N_{BC} : number of subcarriers per coherence BW

[1] PyLayers : An Open Source Dynamic Simulator for Indoor Propagation and Localization, N. Amiot, M.Laaraiedh, B.Uguen, Communications Workshops ICC 2013

Authors

¹ INSA, IETR, CNRS UMR 6164, Rennes, France ² Institut Mines-Telecom, Telecom Bretagne, Brest, France ³ Université Rennes 1, IETR, CNRS UMR 6164, Rennes, France

