

Removing user fees to improve access to caesarean delivery: a quasi-experimental evaluation in western Africa

Marion Ravit, Martine Audibert, Valery Ridde, Myriam de Loenzien, Clémence Schantz, Alexandre Dumont

▶ To cite this version:

Marion Ravit, Martine Audibert, Valery Ridde, Myriam de Loenzien, Clémence Schantz, et al.. Removing user fees to improve access to caesarean delivery: a quasi-experimental evaluation in western Africa. BMJ Global Health, 2018, 3 (1), pp.e000558. 10.1136/bmjgh-2017-000558. hal-01682919

HAL Id: hal-01682919

https://hal.science/hal-01682919

Submitted on 14 Dec 2023

HAL is a multi-disciplinary open access archive for the deposit and dissemination of scientific research documents, whether they are published or not. The documents may come from teaching and research institutions in France or abroad, or from public or private research centers. L'archive ouverte pluridisciplinaire **HAL**, est destinée au dépôt et à la diffusion de documents scientifiques de niveau recherche, publiés ou non, émanant des établissements d'enseignement et de recherche français ou étrangers, des laboratoires publics ou privés.

BMJ Global Health

Removing user fees to improve access to caesarean delivery: a quasi-experimental evaluation in western Africa

Marion Ravit,¹ Martine Audibert,² Valéry Ridde,^{3,4} Myriam de Loenzien,¹ Clémence Schantz,¹ Alexandre Dumont¹

To cite: Ravit M, Audibert M, Ridde V, *et al.* Removing user fees to improve access to caesarean delivery: a quasi-experimental evaluation in western Africa. *BMJ Glob Health* 2018;**3**:e000558. doi:10.1136/bmjgh-2017-000558

Handling editor Seye Abimbola

► Additional material is published online only. To view please visit the journal online (http://dx.doi.org/10.1136/bmjgh-2017-000558).

Received 8 September 2017 Revised 21 November 2017 Accepted 26 November 2017



¹Centre Population et Développement (Ceped), IRD, INSERM, Université Paris Descartes, Paris, France ²CNRS, CERDI, Université Clermont Auvergne, Clermont-Ferrand, France ³Institut de Recherche en Santé Publique de Montréal (IRSPUM), Montreal, Quebec, Canada ⁴Ecole de santé publique de Montréal (ESPUM), Montreal, Quebec, Canada

Correspondence to

Marion Ravit, Centre Population et Développement (Ceped), IRD, INSERM Université Paris Descartes Paris France; marion.ravit@gmail.com

ABSTRACT

Introduction Mali and Benin introduced a user fee exemption policy focused on caesarean sections in 2005 and 2009, respectively. The objective of this study is to assess the impact of this policy on service utilisation and neonatal outcomes. We focus specifically on whether the policy differentially impacts women by education level, zone of residence and wealth quintile of the household. Methods We use a difference-in-differences approach using two other western African countries with no fee exemption policies as the comparison group (Cameroon and Nigeria). Data were extracted from Demographic and Health Surveys over four periods between the early 1990s and the early 2000s. We assess the impact of the policy on three outcomes: caesarean delivery, facility-based delivery

and neonatal mortality. **Results** We analyse 99 800 childbirths. The free caesarean policy had a positive impact on caesarean section rates (adjusted OR=1.36 (95% Cl 1.11 to 1.66; $P \le 0.01$), particularly in non-educated women (adjusted OR=2.71; 95% Cl 1.70 to 4.32; $P \le 0.001$), those living in rural areas (adjusted OR=2.02; 95% Cl 1.48 to 2.76; $P \le 0.001$) and women in the middle-class wealth index (adjusted OR=3.88; 95% Cl 1.77 to 4.72; $P \le 0.001$). The policy contributes to the increase in the proportion of facility-based delivery (adjusted OR=1.68; 95% Cl 1.48 to 1.89; $P \le 0.001$) and may also contribute to the decrease of neonatal mortality (adjusted OR=0.70; 95% Cl 0.58 to 0.85; $P \le 0.001$).

Conclusion This study is the first to evaluate the impact of a user fee exemption policy focused on caesarean sections on maternal and child health outcomes with robust methods. It provides evidence that eliminating fees for caesareans benefits both women and neonates in sub-Saharan countries.

INTRODUCTION

The number of maternal deaths across the world has decreased considerably since 1990, dropping from 390155 to 275288 in 2015. Almost half of these deaths occurred in sub-Saharan Africa (SSA), where the maternal mortality ratio (MMR) remains high (374.9 per 100 000) compared with the global MMR (195.7 per 100 000). One crucial issue that allows the reduction of maternal mortality is

Key questions

What is already known about this topic?

- ▶ Following the implementation of pregnancy-related fee removal, there has been evidence of increase in access to facility births and, to a much lesser extent, caesarean sections in Ghana, Senegal, Kenya and Burkina Faso.
- ▶ Mali and Benin introduced a user fee exemption policy focused on caesarean sections in 2005 and 2009, respectively; however, no study has evaluated the impact of this policy on service utilisation and neonatal outcomes.

What are the new findings?

▶ User fee removal policy focused on caesarean section had a positive impact on caesarean and facility-based delivery and contributes to improvements in neonatal outcomes, especially for less disadvantaged women.

Recommendations for policy

- These findings confirm the idea that user fees are a major barrier preventing access to caesarean sections in low-income countries.
- ► The level of implementation of the policy is far from optimal, and the impact of the policy might have been more important if caesarean sections were really free for every woman.
- Exemption policies are a way to improve universal health coverage.

access to Emergency Obstetric and Neonatal Care. Approximately 15% of women are confronted with obstetric complications during their pregnancy,²³ and between 3.6% and 6.5% of pregnant women should benefit from caesarean section (CS) delivery at birth in West Africa.⁴ The WHO suggests that at least 5% of pregnant women require a CS delivery.⁵

Many women in low-income and middle-income countries (LMICs) delay their decision to seek care or give up going to a health facility due to fear of having to pay for excessive expenses. Household wealth directly



influences access to CS.⁹ The cost of a caesarean episode can be very high, up to 10 times higher than for a normal delivery, and could lead households to catastrophic expenses.^{7 10–13} The cost of a CS is also high for the health system. In 2008, the cost of the global needed CS was estimated to be approximately US\$432 million.¹⁴

In recent years, the concept of universal health coverage (UHC), which posits that everybody should have access to health services without suffering from financial issues when paying their fees, has emerged. ¹⁵ ¹⁶ In September 2015, the Sustainable Development Goals were adopted by the United Nations, and a part of goal 3 consists of achieving UHC. ¹⁷ A common goal of different UHC programme memes around the world is to remove financial barriers such as user fees, particularly for pregnant women and children, who require priority access to health services. ¹⁸ ¹⁹

User fee exemptions at the point of service are one reform that was implemented in LMICs to remove financial barriers in health services utilisation. Fee removal can concern a targeted intervention, such as CS, or a targeted population, such as pregnant women, depending on the country. Removing user fees for facility-based delivery (FBD) services increased the access to facility births, and to a much lesser extent, to caesarean sections in Ghana and Burkina Faso.²⁰ One study, however, showed positive impact on FBD but failed to identify an effect on caesarean deliveries in Kenya, Ghana and Senegal.²¹ In contrast, user fee exemptions focused on CS, called the 'free caesarean' policy, only concerns women delivering by CS. In this case, women must pay for all other pregnancy-related care. Benin and Mali introduced such a policy in 2005 and 2009, respectively. A study showed that there is no evidence of a supplementary increase of CS rates after the implementation of the exemption policy in these two countries.²² We found no study assesses the impact of such reforms on health services utilisation with robust methods, using population data and comparison groups.

Our hypothesis is that this specific reform would increase access to CS and FBD and that this increase in utilisation of maternal health services would have positive repercussions on neonatal mortality. Some studies showed that an increase of CS rates, when these rates are below 5%-10%, could impact substantially neonatal mortality. ²³

Using long-term population data and a quasi-experimental approach, this study aims to assess the impact of a 'free caesarean' policy on access to caesarean and FBD and on early neonatal mortality in Mali and Benin. We focused specifically on whether this reform impacts women differentially by education level, zone of residence (rural vs urban) and wealth quintile of the household.

DATA AND METHOD

Selection of countries

To select comparison countries to evaluate impact of the free caesarean policy in Benin and Mali with a counterfactual, we first considered all sub-Saharan countries

with Demographic and Health Surveys (DHS), which contains information on FBDs, CS deliveries and the neonatal health status of women who reported a birth during the last 3 or 5 years before the survey. In addition to Mali and Benin, we selected a total of 37 countries to form this sample. As four DHS surveys are available between the early 1990s and the early 2000s for Mali and Benin, we chose to select the 14 countries with at least four DHS surveys between the same period to use data in a panel manner and to be able to assess the impact of the reform with robust statistical analysis. We then concentrated on the six western and central African countries to study comparable countries. Among these countries, we excluded Côte d'Ivoire due to the situation of conflict that existed during the period of study, which can significantly affect the health system.²⁴ Three additional countries that implemented a pregnancy-related fee exemption not specifically focused on CS were also excluded (Senegal, Niger and Ghana).²⁵ Two countries did not experiment with any user fee exemptions for delivery between the first and the last available survey at a national level: Cameroon and Nigeria. These two countries were used as counterfactuals in our study (see figure 1).

Description of intervention

Mali introduced the user fee removal reform on 1 January 2005. This national policy concerns all CS in the public sector and covers the surgical procedure and preoperative examinations, the surgical kit and postoperative treatment (standardised set of products and medications) and hospitalisation. Structures receive 30 000 FCFA (US\$50) for a simple caesarean and 42 000 FCFA (US\$70) for a complicated caesarean, in addition to a surgical kit.²⁶ ²⁷ In Benin, the user fee exemption policy was introduced on 1 April 2009 and concerns caesareans in all public and private hospitals that offer emergency obstetric care. Hospitals receive 100 000 FCFA (US\$166) per caesarean. The policy covers check-up costs before medical intervention, drugs, kits, surgery, blood and hospitalisation for 7 days.²² In these two countries, the state is the principal financer of the reform.²²

It is important to note that the level of implementation of the free caesarean policy in both countries is far from optimal and heterogeneous across countries. In Benin, the amount of the reimbursement is unique for all sites, while the cost of CS depends on the type of healthcare facility. Some authors reported that many pregnant women might have to pay a part of the caesarean fees not covered by the exemption policy.²⁸ Because of the lack of official documents on the policy, there is no clear information for managers, health workers or even pregnant women on the real content of the reform. It induces different interpretation of the free package by health providers and a disappointment for women who have understood the caesarean was free in the whole country.²⁸ In Malian health facilities, the introduction of free caesarean policy increased workload in public services, without financial compensation for health workers.²⁹ It

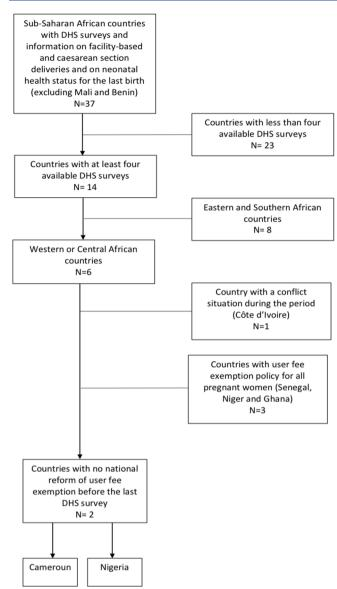


Figure 1 Flow chart for comparison countries selection. DHS. Demographic and Health Surveys.

puts more pressure on outdated equipment and leads to a deterioration of the quality of care. Furthermore, the standardised kits were often incomplete or sometimes not delivered in healthcare facilities during a long period of time. In a rural area of Mali, 91% of women still paid for their CS during the period 2008–2011. 30

Data sources

The four DHS surveys available for the included countries are distributed as follows: (1) Benin: 1996, 2001, 2006 and 2011–2012; (2) Mali: 1995–96, 2001, 2006 and 2012–13; (3) Cameroon: 1991, 1998, 2004 and 2011; and (4) Nigeria: 1990, 2003, 2008 and 2013.

We used data on women aged 15–49 years who spent the night before the interview in the surveyed household and who delivered a live-born child in the 3 years before the survey. If a woman delivered more than one child during this period, we selected the most recent birth only. We

considered only the last birth for a woman to minimise recall bias regarding the history of previous pregnancies.

The DHS surveys are nationally representative household surveys with a large sample size (between 4500 and 38 500 households per survey for the four selected countries over the four periods). Data on household characteristics (demographic, socioeconomic and environmental conditions) and on the last pregnancy, including information on the use of maternal health services, were extracted from relevant questionnaires. During the interview, the woman was asked whether her child was born by CS. As recommended, and for more accuracy, cases of CS among live births that occurred at home were recoded as vaginal birth deliveries.³¹ Socioeconomic status was evaluated using principal component analysis as a relative wealth index that is based on household conditions and assets.³² ³³ We used the household wealth quintile available in each DHS survey.

Measures

We assessed the impact of the caesarean-related fee removal policy on three binary outcomes: CS, FBD and neonatal death (up to 28 days). CS is the primary outcome because we supposed that the policy implementation had a direct positive impact on women's access to CS.

FBD and neonatal mortality were chosen as secondary outcomes to assess if the policy helped improve access to healthcare facilities and child survival. An FBD was defined as a birth that took place in a public or private healthcare facility (hospital, health centre and clinic). Other births (taxi, car and home) were coded as non-FBD. In the case of FBD, we created a specific variable to study if the birth occurred in a hospital or in another category of healthcare facility. Neonatal mortality was defined as an infant death during the first 28 days of life (0–28 days). To assess the outcome of each included birth, we used information on infant mortality (age at death in days, months or years) reported by the interviewed mothers.

Exposure variable

We created a variable denominated 'free caesarean' (yes or no) to indicate if the birth occurred in a country that implemented a caesarean-related fee exemption policy (Mali and Benin) or one that did not (Cameroon and Nigeria) over the studied period. We identified four studied periods according to the time of each DHS: period 1 (1990-1996), period 2 (1998-2003), period 3 (2004–2008) and period 4 (2011–2013). We defined two time periods according to the year of implementation of the 'free caesarean' policy in Mali and Benin: before and after the policy implementation. Each birth occurring after January 2005 in Mali and after April 2009 in Benin corresponds to the period 'after'. For the control group (women who give birth in a country that did not implement a caesarean-related fee exemption policy), we defined 1 January 2008 as the criteria for the 'time' variable because the first birth in the last survey for the Cameroon occurred in 2008. We classified each birth occurring

after January 2008 as 'after' for the time variable in the group of country with no free caesarean policy.

Statistical analysis

The effect of the policy was assessed as the difference in the change in the primary outcome from the period before to the period after implementation between the two groups of countries (free or unfree caesarean). 34 35 The additional increase in the risk of having a CS in the free caesarean group, relative to the increase in this risk in the other group, was estimated by the OR with 95% CIs for the interaction between groups (free and unfree caesarean) and time (before and after) provided by the logistics regression model. The model adjusted for variables selected a priori as potential effect modifiers for CS: zone of residence, maternal age, education level, wealth quintile of household, parity and multiple pregnancies. The model took into account sampling weight, clustering and strata. Secondary binary outcomes, related to either FBD or neonatal deaths, were analysed using the same method as for the primary outcome. We considered two different types of FBD: delivery at referral hospital and delivery at another type of healthcare facility (health post, health centre or private clinic). We supposed that the impact of a free caesarean policy would be more important for delivery at hospital because this is the place where the surgery is performed.

Furthermore, we assessed whether the free caesarean policy effects varied between educated and non-educated women, between those living in an urban and rural context and between household wealth quintiles. The free caesarean policy effects were reported separately for each stratum of the respective variable.

We performed sensitivity analysis by recoding the 'group' variable into three categories: Benin, Mali and control countries (Cameroon and Nigeria). The coefficient of interaction between group (three categories) and time in the regression model measures the effect of the policy in Benin, on the one hand, and in Mali, on the other hand, compared with the control group.

To use the differences-in-differences method, we made the assumption that changes in the proportion of CS, FBDs and neonatal mortality would not differ between the intervention and control groups without the presence of the policy. We visually checked this assumption by ensuring that trends in the predicted prevalence of the three outcomes, adjusted on variables cited above, are similar for the intervention and control areas before the implementation of the policy.

No imputation of missing data was performed. Tests were two tailed, and P<0.05 was considered statistically significant. We managed the data using SPSS V.20, and analyses were performed using Stata V.13.0.

RESULTS

Descriptive analysis

The four DHS surveys available for each country allowed us to analyse 99 800 women who delivered a live child in the last 3 years before the interview, 46 362 women in the

'free caesarean' policy group and 53 438 women in the 'no free caesarean' policy group. The mode of delivery was available for 99.5% of the 99 800 women included (99 324 women), and the place of delivery was reported for 99 476 women (99.7%). There are no missing data for neonatal mortality, as we considered a child to be alive if the infant's mortality was not reported. Table 1 presents the baseline characteristics of these women by country (ie, prior the implementation of intervention). We observed no major differences in these characteristics except for education level. At baseline, women in Benin and Mali are less educated than those of Cameroon and Nigeria.

Figure 2A illustrates the trend in the adjusted predicted prevalence of caesarean sections from period 1 to period 4 by each of the studied countries. We do not observe differences in the trend in adjusted predicted prevalence of caesarean section prior the implementation of the policy in the different countries. Similar patterns can be observed for FBD and neonatal mortality (see figure 2B,C).

Differences-in-differences analysis

After adjusting on covariates (table 2), there was a significant increase in the rate of CS in countries with a free caesarean policy compared with countries without such a policy, with an adjusted OR of 1.36 (95% CI 1.11 to 1.66; P \leq 0.01) and an adjusted absolute risk difference of 1.0% (95% CI 0.6% to 1.4%; P \leq 0.001). Furthermore, the caesarean rates increased significantly more rapidly in free caesarean countries for non-educated women (adjusted OR=2.71; 95% CI 1.70 to 4.32; P \leq 0.001), for women who live in rural areas (adjusted OR=2.02; 95% CI 1.48 to 2.76; P \leq 0.001), Q1 wealth index women (adjusted OR=2.02; 95% CI 1.07 to 3.84; P \leq 0.05) Q3 wealth index women (adjusted OR=3.88; 95% CI to 1.77–4.72; P \leq 0.001) and Q4 wealth index women (adjusted OR=1.56; 95% CI 1.05 to 2.33; P \leq 0.05).

Table 3 shows that FBD rates (adjusted OR=1.68; 95% CI 1.48 to 1.89; P \leq 0.001) and particularly hospital-based delivery rates (adjusted OR=1.71; 95% CI 1.49 to 1.95; P \leq 0.001) increased significantly more rapidly in Mali and Benin compared with Cameroon and Nigeria. This positive effect of free caesarean policy on FBD is observed for every subgroup of women (education level, zone of residence and wealth).

As shown in table 4, a free caesarean policy resulted in a significant decrease in neonatal mortality (adjusted OR=0.70; 95% CI 0.58 to 0.85; P \leq 0.001), especially in non-educated women (adjusted OR=0.75; 95% CI 0.58 to 0.95; P \leq 0.05), Q3 wealth index women (adjusted OR=0.55; 95% CI 0.36 to 0.84; P \leq 0.01) and Q4 wealth index women (adjusted OR=0.59; 95% CI 0.38 to 0.91; P \leq 0.05).

We observed differential effect of the policy according to the intervention country. We found that the impact of the policy on caesarean rates is significant in Mali (adjusted OR=1.89; 95% CI 1.42 to 2.51; P≤0.001) and

	Benin		Mali		Cameroo	n	Nigeria	
	N	%	N	%	N	%	N	%
	14397		14857		8082		18136	
Age categories								
<18 years	220	2	501	3	364	5	480	3
18-34 years	11 185	78	11 015	74	6438	80	13470	74
35 years and more	2992	21	3341	22	1280	16	4186	23
Parity								
Primiparous	2712	19	2434	16	1815	22	3237	18
Multiparous	11 685	81	12 423	84	6267	78	14899	82
Multiple pregnancy								
Simple	13974	97	14615	98	7893	98	17800	98
Multiple	423	3	242	2	189	2	336	2
Zone of residence								
Urban	4756	33	3938	27	3411	42	5427	30
Rural	9641	67	10919	73	4671	58	12709	70
Education level								
None	10837	75	12484	84	2313	29	9403	52
Primary or more	3560	25	2373	16	5769	71	8733	48
Wealth quintiles of ho	useholds							
Q1 poorest	3369	23	2984	20	1702	21	4471	25
Q2 poorer	3077	21	3017	20	1559	19	4144	23
Q3 middle	3031	21	3169	21	1649	20	3256	18
Q4 richer	2826	20	3139	21	1589	20	3217	18
Q5 richest	2094	15	2548	17	1583	20	3048	17

^{*}Women who delivered a live-born child in the last 3 years before interview.

marginal in Benin (adjusted OR=1.25; 95% CI 0.99 to 1.56; P=0.055).

The impact of the policy was similar in both countries in terms of FBD (adjusted OR for Mali=2.09; 95% CI 1.79 to 2.45; P \leq 0.001; adjusted OR for Benin=2.67; 95% CI 2.20 to 3.25; P \leq 0.001) and neonatal mortality (adjusted OR for Mali=0.63; 95% CI 0.51 to 0.78; P \leq 0.001; adjusted OR for Benin=0.76; 95% CI 0.57 to 0.98; P=0.039).

DISCUSSION

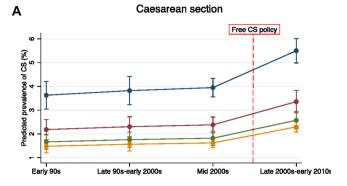
Statement of principal findings

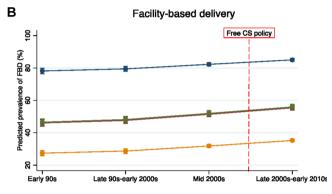
Caesarean delivery was increased by 36% in Benin and Mali after the free caesarean policy was implemented. Non-educated women and those living in rural areas or in the poorest and middle-class households benefited the most from the reforms. Finally, the policy also resulted in a marked increase in facility births and a significant decrease in neonatal mortality, especially in disadvantaged groups, such as non-educated and rural women.

In this quasi-experimental study, we used counterfactual countries (Cameroon and Nigeria) to assess the impact of free caesarean policies in Benin and Mali.³⁶ This design is recommended to evaluate the effects of

fee exemption policies on maternal and neonatal health when randomised controlled studies are not possible.³⁷ To our knowledge, this is the first study to assess the impact of a user fee exemption policy focused on CS with a robust method.

Our findings complement other studies of pregnancy-related user fee removal policies (but not specifically for CS) in SSA countries. ²⁰ ²¹ ³⁷ All of these studies found an increase in the utilisation of maternal health services after the reform, especially in FBD. However, none of these authors, except Leone et al, 20 found evidence of any positive effect on caesarean deliveries. The other study that evaluated the impact of the exemption policy in Mali and Benin using segmented regression analysis found no effect on CS rates after the implementation of the policy but they did not use comparison group.²² Our findings demonstrate that a user-fee removal policy focused on CS had a positive and marked impact on CS. A systematic review reported that the increase of caesarean delivery rates of up to 10% are associated with decreased neonatal mortality.³⁸ The different studies failed to control for concurrent reduction in neonatal mortality, however, reflecting secular trends. Our study showed that the free caesarean policy reduced neonatal





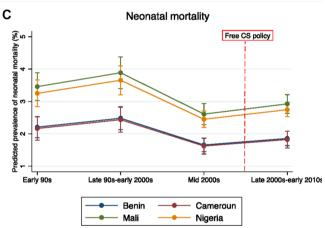


Figure 2 Trends in adjusted predicted prevalence of caesarean section with 95% confidence interval by period and by country. CS, caesarean section; FBD, facility-based delivery.

mortality by 30%, relative to the simultaneous changes in countries without a user fee removal policy. However, these results should be interpreted with caution because neonatal mortality starts to decrease in the middle of 2000s, before the introduction of the free CS policy in Mali and Benin (see figure 2A). Using a quasi-experimental design, McKinnon *et al*²¹ also showed a reduction in neonatal mortality by removing user fees for FBD services.

This study found that the abolition of user fees for CS improves access to CS, especially for vulnerable groups, such as non-educated women and those who live in rural areas. We assume that vulnerable pregnant women in Benin and Mali were less afraid of catastrophic expenditures when faced by complications after the free caesarean policy was implemented. For this reason, it was easier to make the decision to seek care. Furthermore,

when women needed a CS, the decision was less conditioned by the cost of the care and they were more confident in the system.³⁹ Even if the free policy was not totally effective, the monetary burden was less important for women after the reform.⁴⁰

There are several limitations to this study. First, quasi-experimental methods differ from experimental methods in that they are not based on randomised assignment of the intervention. If any other factors are present and affect the difference in trends between the two groups of countries, the estimation could be invalid or biased.³⁶ To address this issue, we searched the literature for other major policies and reforms in maternal health occurring during the studied period in each included country (see online supplementary file 1). We could assume that the introduction of health insurance schemes in Mali and Nigeria improved pregnant women's access to the maternal health services. 41 42 In Mali, however, despite the introduction of health insurance targeted to poor people, approximately 80% of the population did not have medical coverage in 2012. 43 In Nigeria, only approximately 3.5% of the population was enrolled (5.3 million persons) in 2010.44 In Mali, a study of rural areas showed that the referral evacuation system had a positive impact on CS rates. This system could partially explain our results through improvements in transportation and in the quality of emergency obstetric care. 45 In Nigeria, the fee exemption policy on maternal and newborn care concerned 14-36 states and was implemented heterogeneously according to the state, but we did not find information on what the exemption covers or its effectiveness. 46 47 Moreover, in the early 2010s, most primary healthcare facilities are unable to adequately provide basic emergency obstetric care services or meet the demand for obstetric care.⁴⁸ We can assume that these local interventions did not have a major impact on maternal health service utilisation. We assumed that other policies in Benin, Cameroon and Nigeria did not influence our results because they were introduced in 2012 at the end of our study period. 41 49 50 Second, the selection of comparison countries (Cameroon and Nigeria) can be considered arbitrary. In fact, we chose to exclude countries such as Senegal, Niger and Ghana because they implemented a user fee exemption policy that was not particularly focused on CS. If we had taken them into account as intervention countries, it is likely that the effect size of the policy would have been underestimated. Furthermore, the choice of timing to classify births as prepolicy or postpolicy for comparison countries (1 January 2008) can be also considered arbitrary. If we had chosen a different criterion for the time variable, we can suppose that the study results would have been different.

Third, DHS collects information on live births only. Therefore, all stillbirths were omitted in the analyses. The rate of stillbirths is high in western African countries, ⁵¹ and there is evidence that the CS rate and intrapartum stillbirth rate are correlated. ⁵² In this study, however, we could not show any impact of the free caesarean policy on stillbirth. Fourth, the period 'after' the policy is different between

Table 2 Effects of 'free	e caesarean' policy	Effects of 'free caesarean' policy on caesarean delivery	/ery					
	Countries with n policy	Countries with no 'free caesarean'		Countries with 'free caesarean' policy	ee caesarean'		Effect of 'free caesarean' policy	' policy
	Before	After	Diff.	Before	After	Diff.	Adjusted absolute risk difference (95% CI)†	Adjusted ORs (95% CI)‡
Total								
All pregnant women	26 081	27 104		29 037	17102			
CS rate (%)	2.1	2.6	0.5	2.3	3.7	1.4	1.0 (0.6 to 1.4)***	1.36 (1.11 to 1.66)**
Women by level of education	ion							
Educated	14413	15878		5884	3728			
CS rate (%)	3.1	4.1	1.0	5.5	7.2	1.7	0.6 (-0.4 to 1.6)	0.97 (0.76 to 1.25)
Non-educated	11668	11226		23 153	13374			
CS rate (%)	0.8	0.5	-0.1	1.4	2.8	4.1	1.5 (1.1 to 1.9)***	2.71 (1.70 to 4.32)***
Women by zone of residence	ce							
Urban	8779	0206		8625	5400			
CS rate (%)	3.6	5.3	1.7	4.5	6.9	2.4	1.0 (0.0 to 2.0)§	1.05 (0.81 to 1.38)
Rural	17 302	18034		20412	11702			
CS rate (%)	1.3	1.3	0.0	1.3	2.3	1.0	1.1 (0.7 to 1.5)***	2.02 (1.48 to 2.76)***
Women by wealth quintiles of households	s of households							
Q1 poorest	6151	6154		6310	3490			
CS rate (%)	9.0	9.0	0.0	1.0	2.0	1.0	1.0 (0.4 to 1.6)***	2.02 (1.07 to 3.84)*
Q2 poorer	5675	6342		6051	3580			
CS rate (%)	6.0	1.0	0.1	1.5	2.0	0.5	0.7 (0.1 to 1.3)**	1.52 (0.89 to 2.6)
Q3 middle	4884	5525		6163	3534			
CS rate (%)	1.8	1.8	0.0	1.2	2.8	1.6	1.9 (1.1 to 2.7)***	2.88 (1.77 to 4.72)***
Q4 richer	4772	4945		5910	3415			
CS rate (%)	2.9	3.4	0.5	2.3	4.0	1.7	1.4 (0.4 to 2.4)**	1.56 (1.05 to 2.33)*
Q5 richest	4599	4138		4603	3083			
CS rate (%)	4.8	8.4	3.6	6.4	8.5	2.1	-0.1 (-1.7 to 1.5)	0.92 (0.68 to 1.24)

Source: DHS surveys (http://dhsprogramme.com/).

*P≤0.05; **P≤0.01; ***P≤0.001.

The adjusted absolute risk difference represents adjusted differences between group-specific changes over time (adjusted on age, education, wealth quintile of household, parity, multiple pregnancy and took into account sampling weight).

The adjusted ORs for the interaction between groups (free caesarean or not) and time (before vs after the implementation of the policy) were estimated using multivariate logistic regression models adjusted on maternal age, zone of residence, education, wealth quintile of household, parity and multiple pregnancy and took into account sampling weight, clustering and strata. Marginal level of significance (0.05 < m < 0.10). BMJ Glob Health: first published as 10.1136/bmjgh-2017-000558 on 3 January 2018. Downloaded from http://gh.bmj.com/ on December 14, 2023 by guest. Protected by copyright.

Countries with 'free caesarean' policy: Beninand Mali. Countries with no 'free caesarean' policy: Cameroonand Nigeria.

CS, caesarean section.

Table 3 Effects of 'free caesarean' policy on facility-based delivery	arean' policy on	facility-based deliv	ery					
	Countries wit policy	Countries with no 'free caesarean' policy		Countries wi policy	Countries with 'free caesarean' policy		Effect of 'free caesarean' policy	, policy
	Before	After	Diff.	Before	After	Diff.	Adjusted absolute risk difference (95% CI)†	Adjusted ORs (95% CI)‡
All pregnant women	26129	11593		29097	17088			
FBD rate (%)	42.4	42.7	0.3	57.1	8.99	9.7	8.7 (7.7 to 9.7)***	1.68 (1.48 to 1.89)***
FBD	11078	11593		16607	11412			
Hospital delivery rate (%)	60.5	62.5	2.0	20.4	31.3	10.9	9.7 (8.1 to 11.3)***	1.71 (1.49 to 1.95)***
Women by level of education								
Educated	14456	15946		5895	3725			
FBD rate (%)	64.0	63.0	-1.0	82.8	89.2	6.4	5.0 (3.0 to 7.0)***	1.62 (1.35 to 1.96)***
Non-educated	11673	11216		23202	13363			
FBD rate (%)	15.6	13.8	1.8	50.5	60.5	10.0	9.2 (7.8 to 10.6)***	1.59 (1.36 to 1.87)***
Women by zone of residence								
Urban	8800	9142		8643	5395			
FBD rate (%)	67.8	70.0	2.2	79.8	89.3	9.5	6.4 (4.6 to 6.2)***	2.14 (1.70 to 2.70)***
Rural	17 329	18020		20454	11693			
FBD rate (%)	29.5	29.0	-0.5	47.5	56.4	8.9	9.7 (8.3 to 11.1)***	1.62 (1.40 to 1.87)***
Women by wealth quintiles of households	sployesnor							
Q1 poorest	6155	6141		6322	3487			
FBD rate (%)	15.1	9.5	-5.9	37.2	50.2	13.0	16.8 (14.6 to 19.0) ***	2.94 (2.34 to 3.71)***
Q2 poorer	5681	6338		6061	3577			
FBD rate (%)	24.3	26.8	2.5	46.2	56.1	6.6	9.3 (6.9 to 11.7)***	1.47 (1.21 to 1.78)***
Q3 middle	4896	5530		6173	3532			
FBD rate (%)	41.6	46.9	5.3	53.1	60.7	9.7	6.0 (3.3 to 8.7)***	1.31 (1.09 to 1.59)*
Q4 richer	4781	4973		5928	3412			
FBD rate (%)	62.0	64.5	2.5	67.9	76.3	8.4	8.2 (5.7 to 10.7)***	1.66 (1.33 to 2.08)***
Q5 richest	4616	4180		4613	3080			
FBD rate (%)	81.7	84.5	2.8	90.1	94.4	4.3	3.3 (1.3 to 5.3)**	2.03 (1.44 to 2.85)***

Source: DHS surveys (http://dhsprogramme.com/).

*P≤0.05; **P≤0.01; ***P≤0.001.

The adjusted absolute risk difference represents adjusted differences between group-specific changes over time (adjusted on age, education, wealth quintile of household, parity, multiple pregnancy and took into account sampling weight).

The adjusted ORs for the interaction between groups (free caesarean or not) and time (before vs after the implementation of the policy) were estimated using multivariate logistic regression models adjusted on maternal age, zone of residence, education, wealth quintile of household, parity, multiple pregnancy and took into account sampling weight, clustering and strata. \$Marginal level of significance (0.05< m < 0.10).

Countries with 'free caesarean' policy: Benin and Mali. Countries with no 'free caesarean' policy: Cameroon and Nigeria. FBD, facility-based delivery. BMJ Glob Health: first published as 10.1136/bmjgh-2017-000558 on 3 January 2018. Downloaded from http://gh.bmj.com/ on December 14, 2023 by guest. Protected by copyright.

Table 4 Effects of 'free caesarean' policy on neonatal mortality	olicy on neonal	al mortality						
	Countries with no 'fr caesarean' policy	ith no 'free policy		Countries with 'free caesarean' policy	th 'free oolicy		Effect of 'free caesarean' policy	an' policy
	Before	After	Diff.	Before	After	Diff.	Adjusted absolute risk difference (95% CI)†	Adjusted ORs (95% CI)‡
All live births	26218	27220		29254	17108			
Death per 100 births	2.5	2.8	0.3	2.8	2.3	-0.5	-0.8 (-1.2 to -0.4)***	0.70 (0.58 to 0.85)***
By level of education of the mother								
Educated	14502	15978		5933	3731			
Early neonatal death rate (%)	2.3	2.7	0.4	2.5	2.3	-0.2	-0.7 (-1.5 to 0.1)*	0.72 (0.51 to 1.03) §
Non-educated	11716	11242		23321	13377			
Early neonatal death rate (%)	2.7	2.8	0.1	2.9	2.3	9.0-	-0.7 (-1.3 to -0.1)**	0.74 (0.58 to 0.95)*
By zone of residence of the mother**								
Urban	8838	9159		8694	5404			
Early neonatal death rate (%)	2.3	2.5	0.2	2.5	2.2	-0.3	$-0.9 (-1.5 \text{ to } -0.3)^{**}$	0.65 (0.46 to 0.92)*
Rural	17380	18061		20560	11704			
Early neonatal death rate (%)	2.6	2.9	0.3	3.0	2.3	7.0-	$-0.8 (-1.4 \text{ to } -0.2)^{**}$	$0.73 (0.58 \text{ to } 0.91)^{**}$
By wealth quintiles of household								
Q1 poorest	6173	6155		6353	3491			
Early neonatal death rate (%)	2.3	2.6	0.3	2.8	2.8	0.0	-0.3 (-1.1 to 0.5)	0.87 (0.60 to 1.26)
Q2 poorer	5703	6350		6094	3580			
Early neonatal death rate (%)	2.9	2.9	0.0	2.9	2.4	-0.5	-0.6 (-1.6 to 0.4)	0.80 (0.54 to 1.18)
Q3 middle	4905	5545		6200	3536			
Early neonatal death rate (%)	2.6	2.9	0.3	3.0	1.9	<u>-</u>	-1.4 (-2.0 to -0.8)**	0.55 (0.36 to 0.84)**
Q4 richer	4806	4985		5965	3416			
Early neonatal death rate (%)	2.4	2.9	-0.5	2.7	2.1	9.0-	-1.1 (-2.1 to -0.1)*	0.59 (0.38 to 0.91)*
Q5 richest	4631	4185		4642	3085			
Early neonatal death rate (%)	2.1	2.5	0.4	2.5	2.1	-0.4	-0.7 (-1.7 to 0.3)	0.71 (0.43 to 1.16)

Source: DHS surveys (http://dhsprogramme.com/).

*P≤ 0.05; **P≤0.01; ***P≤ 0.001.

Countries with 'free caesarean' policy: Benin and Mali Countries with no 'free caesarean' policy: Cameroon and Nigeria.

BMJ Glob Health: first published as 10.1136/bmjgh-2017-000558 on 3 January 2018. Downloaded from http://gh.bmj.com/ on December 14, 2023 by guest. Protected by copyright.

The adjusted absolute risk difference represents adjusted differences between group-specific changes over time (adjusted on age, education, wealth quintile of household, parity, multiple pregnancy and took into account sampling weight).

⁺The adjusted ORs for the interaction between groups (free caesarean or not) and time (before vs after the implementation of the policy) were estimated using multivariate logistic regression models adjusted on maternal age, zone of residence, education, wealth quintile of household, parity, multiple pregnancy and took into account sampling weight, clustering and strata. \$Marginal level of significance (0.05<m<0.10).

both intervention countries: 8 years in Mali and 3 years in Benin. This could partly explain why the impact of the policy on caesarean rates in statistically significant in Mali and marginally significant in Benin. Finally, this impact study did not take into account the level of implementation of the free caesarean policy in both countries. As we mentioned previously, the implementation of the policy is not optimal in Benin and Mali. The impact of the policy might have been more important than that observed if CSs were really free for every woman.

We may wonder whether the user fee removal policy benefits the poorest women, those who could not afford a caesarean intervention before the policy's introduction. This study showed that the effect on caesarean rates was more important for women in the middle and uppermiddle wealth quintiles. Generally, only the poorest and the richest classes are studied, and the subject of the emerging middle classes in western Africa is not yet well developed in the literature. Further research is needed to understand the effect of user fee removal reforms in this subgroup. Further analyses of DHS are also required to examine if the free caesarean policy reduces inequalities in coverage and health outcomes. ¹⁶

CONCLUSION

This study provides evidence that pregnant women's access to facility-based and caesarean deliveries was improved in countries where free caesarean policies were implemented in the 2000s. It confirms the idea that user fees are one of the barriers preventing access to maternal health services, especially for CS. A free caesarean policy is entirely within the concept of UHC, because it is an effective way to provide CS to women in need. It seems important that the governments of Mali and Benin continue to finance this exemption policy and provide reimbursements, complete kits, a workforce and motivated health workers to health facilities in a timely fashion.

Acknowledgements This study was part of PhD work by MR, supported by the Université Pierre et Marie Curie (UPMC), France, and the Public Health Doctoral Network of the School for Higher Studies in Public Health (EHESP), France.

Contributors MR and AD designed the study and prepared the first draft of the manuscript. MR performed statistical analyses. All authors contributed to the data interpretation and the revisions of the manuscript and provided approval of the final submission. MR and AD are the guarantors.

Funding MR has a PhD grant from the French School of Public Health (EHESP). VR holds a CIHR-funded Research Chair in Applied Public Health (CPP-137901).

Competing interests VR has served as a consultant on the issue of user fee abolition to non-governmental organizations in West Africa. VR is a *BMJ Global Health* associate editor.

 $\label{provenance} \textbf{Provenance and peer review} \quad \text{Not commissioned; externally peer reviewed.}$

Data sharing statement No additional data are available.

Open Access This is an Open Access article distributed in accordance with the Creative Commons Attribution Non Commercial (CC BY-NC 4.0) license, which permits others to distribute, remix, adapt, build upon this work non-commercially, and license their derivative works on different terms, provided the original work is properly cited and the use is non-commercial. See: http://creativecommons.org/licenses/by-nc/4.0/

© Article author(s) (or their employer(s) unless otherwise stated in the text of the article) 2018. All rights reserved. No commercial use is permitted unless otherwise expressly granted.

REFERENCES

- Kassebaum NJ, Barber RM, Bhutta ZA, et al. Global, regional, and national levels of maternal mortality, 1990–2015: a systematic analysis for the Global Burden of Disease Study 2015. The Lancet 2016;388:1775–812.
- Ronsmans C, Etard JF, Walraven G, et al. Maternal mortality and access to obstetric services in West Africa. Trop Med Int Health 2003;8:940–8.
- Storeng KT, Baggaley RF, Ganaba R, et al. Paying the price: the cost and consequences of emergency obstetric care in Burkina Faso. Soc Sci Med 2008:66:545–57.
- Dumont A, de Bernis L, Bouvier-Colle MH, et al. Caesarean section rate for maternal indication in sub-Saharan Africa: a systematic review. Lancet 2001;358:1328–33.
- 5. Bailey P, Lobis S, Maine D, et al. Monitoring emergency obstetric care: a handbook: World Health Organization, 2009.
- Borghi J, Hanson K, Acquah CA, et al. Costs of near-miss obstetric complications for women and their families in Benin and Ghana. Health Policy Plan 2003;18:383–90.
- Borghi J, Ensor T, Neupane BD, et al. Financial implications of skilled attendance at delivery in Nepal. Trop Med Int Health 2006:11:228–37
- Skordis-Worrall J, Pace N, Bapat U, et al. Maternal and neonatal health expenditure in Mumbai slums (India): a cross sectional study. BMC Public Health 2011;11:1.
- Richard F, Witter S, de Brouwere V. Innovative approaches to reducing financial barriers to obstetric care in low-income countries. *Am J Public Health* 2010;100:1845–52.
- Kowalewski M, Mujinja P, Jahn A. Can mothers afford maternal health care costs? User costs of maternity services in rural Tanzania. Afr. J. Reprod. Health. 2002;6:65.
- Renaudin P, Prual A, Vangeenderhuysen C, et al. Ensuring financial access to emergency obstetric care: three years of experience with Obstetric Risk Insurance in Nouakchott, Mauritania. Int J Gynaecol Obstet 2007;99:183–90.
- Quayyum Z, Nadjib M, Ensor T, et al. Expenditure on obstetric care and the protective effect of insurance on the poor: lessons from two Indonesian districts. Health Policy Plan 2010;25:237–47.
- Arsenault C, Fournier P, Philibert A, et al. Emergency obstetric care in Mali: catastrophic spending and its impoverishing effects on households. Bull World Health Organ 2013;91:207–16.
- Gibbons L, Belizán JM, Lauer JA, et al. The global numbers and costs of additionally needed and unnecessary caesarean sections performed per year: overuse as a barrier to universal coverage. World Health Rep 2010;30:1–31.
- Sachs JD. Achieving universal health coverage in low-income settings. *Lancet* 2012;380:944–7.
- 16. World Health Organization,. *Health systems financing: the path to universal coverage*. Geneva, 2010.
- United Nations Publications. Sustainable development goals report 2016. UN, 2016. https://books.google.fr/books?id=rudVvgAACAAJ
- Quick J, Jay J, Langer A. Improving women's health through universal health coverage. PLoS Med 2014;11:e1001580.
- Yates R. Universal health care and the removal of user fees. Lancet 2009;373:2078–81.
- Leone T, Cetorelli V, Neal S, et al. Financial accessibility and user fee reforms for maternal healthcare in five sub-Saharan countries: a quasi-experimental analysis. BMJ Open 2016;6:e009692.
- McKinnon B, Harper S, Kaufman JS, et al. Removing user fees for facility-based delivery services: a difference-in-differences evaluation from ten sub-Saharan African countries. Health Policy Plan 2015;30:432–41.
- Witter S, Boukhalfa C, Cresswell JA, et al. Cost and impact of policies to remove and reduce fees for obstetric care in Benin, Burkina Faso, Mali and Morocco. Int J Equity Health 2016;15:123.
- Ye J, Zhang J, Mikolajczyk R, et al. Association between rates of caesarean section and maternal and neonatal mortality in the 21st century: a worldwide population-based ecological study with longitudinal data. BJOG 2016;123:745–53.
- Betsi NA, Koudou BG, Cissé G, et al. Effect of an armed conflict on human resources and health systems in Côte d'Ivoire: prevention of and care for people with HIV/AIDS. AIDS Care 2006;18:356–65.

- Richard F, Antony M, Witter S, et al. Fee exemption for maternal care in sub-Saharan Africa: a review of 11 countries and lessons for the region. Glob Health Gov 2013;6:52–72.
- El-Khoury M, Gandaho T, Arur A, et al. Improving access to life saving maternal health services: the effects of removing user fees for caesareans in mali. Health Syst 2011:20:20.
- 27. Ministère de la Santé du Mali. Décret n° 05 350/P-RM du 04 août 2005 Relatif à la prise en charge gratuité de la césarienne. 2005. http://mail.cnom.sante.gov.ml/index.php?option=com_content& task=view&id=406&Itemid=87 (accessed 7 Apr 2017).
- Centre de Recherche en Reproduction Humaine et en Démographie. Rapport de synthèse: l'évaluation de la politique de gratuité de la césarienne dans cinq zones sanitaires. Bénin: FEMHealth, 2014. http://www.abdn.ac.uk/femhealth/documents/Deliverables/Rapport_ FP7_Sourou_Benin_310314_without_table_17_2.pdf (accessed 12 Apr 2017).
- Touré L. Úser fee exemption policies in Mali: sustainability jeopardized by the malfunctioning of the health system. BMC Health Serv Res 2015:15(Suppl 3):S8.
- Ravit M, Philibert A, Tourigny C, et al. The hidden costs of a free caesarean section policy in west africa (kayes region, mali). Matern Child Health J 2015;19:1734–43.
- Holtz SA, Stanton CK. Assessing the quality of cesarean birth data in the demographic and health surveys. Stud Fam Plann 2007;38:47–54.
- 32. Rutstein SO, Johnson K. The DHS wealth index. DHS comparative reports no. 6: Calverton ORC Macro, 2004.
- 33. Sahn DE, Stifel DC. Poverty comparisons over time and across countries in Africa. *World Dev* 2000;28:2123–55.
- Angrist JD, Pischke J-S. Mostly harmless econometrics: an empiricist's companion. *Princeton university press* 2008.
- Liu X, Yan H, Wang D. The evaluation of "Safe Motherhood" program on maternal care utilization in rural western China: a difference in difference approach. BMC Public Health 2010;10:566.
- 36. Gertler PJ, Martinez S, Premand P, et al. Impact evaluation in practice. 2nd edn: World Bank Publications, 2016.
- Dzakpasu S, Powell-Jackson T, Campbell OM. Impact of user fees on maternal health service utilization and related health outcomes: a systematic review. *Health Policy Plan* 2014;29:137–50.
- Betran AP, Torloni MR, Zhang J, et al. What is the optimal rate of caesarean section at population level? A systematic review of ecologic studies. Reprod Health 2015;12:1.

- Robert E, Samb OM, Marchal B, et al. Building a middle-range theory of free public healthcare seeking in sub-Saharan Africa: a realist review. Health Policy Plan 2017;32:1002–14.
- 40. Mongbo V, Godin I, Mahieu C, et al. La césarienne dans le contexte de gratuité au Bénin. Sante Publique 2016;28:399–407.
- Cirillo C, Tebaldi R. Social Protection in Africa: inventory of noncontributory programmes: International Policy Centre for Inclusive Growth, United Nations Development Programme, 2016.
- 42. NHIS. National Health Insurance Scheme. https://www.nhis.gov.ng/ (accessed 30 Mar 2017).
- République du Mali. Rapport national sur le développement humain durable. 2012 edn: Protection Sociale et Développement Humain au Mali, 2012.
- Mohammed S, Babale M, Dong H, et al. Assessing the implementation of social health insurance in Nigeria: where are the missing links? Trop Med Int Health 2011;16:344.
- Fournier P, Dumont A, Tourigny C, et al. The free caesareans policy in low-income settings: an interrupted time series analysis in Mali (2003-2012). PLoS One 2014;9:e105130.
- Okonofua F, Lambo E, Okeibunor J, et al. Advocacy for free maternal and child health care in Nigeria--results and outcomes. Health Policy 2011:99:131–8.
- Kana MA, Doctor HV, Peleteiro B, et al. Maternal and child health interventions in Nigeria: a systematic review of published studies from 1990 to 2014. BMC Public Health 2015;15:334.
- 48. Erim DO, Resch SC, Goldie SJ. Assessing health and economic outcomes of interventions to reduce pregnancy-related mortality in Nigeria. *BMC Public Health* 2012;12:786.
- Antony M, Bertone MP, Barthes O. Exploring implementation practices in results-based financing: the case of the verification in Benin. BMC Health Serv Res 2017;17:204.
- Flink IJ, Ziebe R, Vagaï D, et al. Targeting the poorest in a performance-based financing programme in northern Cameroon. Health Policy Plan 2016;31:767–76.
- Lawn JE, Lee ACC, Kinney M, et al. Two million intrapartum-related stillbirths and neonatal deaths: where, why, and what can be done? Int J Gynecol Obstet 2009;107:S5–19.
- Goldenberg RL, McClure EM, Bann CM. The relationship of intrapartum and antepartum stillbirth rates to measures of obstetric care in developed and developing countries. *Acta Obstet Gynecol Scand* 2007:86:1303–9.