

Monte-Carlo methods for the pricing of American options: a semilinear BSDE point of view

Bruno Bouchard, Ki Wai Chau, Arij Manai, Ahmed Sid-Ali

▶ To cite this version:

Bruno Bouchard, Ki Wai Chau, Arij Manai, Ahmed Sid-Ali. Monte-Carlo methods for the pricing of American options: a semilinear BSDE point of view. 2017. hal-01666399v1

HAL Id: hal-01666399 https://hal.science/hal-01666399v1

Preprint submitted on 18 Dec 2017 (v1), last revised 13 Nov 2018 (v2)

HAL is a multi-disciplinary open access archive for the deposit and dissemination of scientific research documents, whether they are published or not. The documents may come from teaching and research institutions in France or abroad, or from public or private research centers. L'archive ouverte pluridisciplinaire **HAL**, est destinée au dépôt et à la diffusion de documents scientifiques de niveau recherche, publiés ou non, émanant des établissements d'enseignement et de recherche français ou étrangers, des laboratoires publics ou privés.

Monte-Carlo methods for the pricing of American options: a semilinear BSDE point of view

Bruno Bouchard* Ki Wai Chau[†] Arij Manai[‡] Ahmed Sid-Ali[§]

December 18, 2017

Abstract

We extend the viscosity solution characterization proved in [5] for call/put American option prices to the case of a general payoff function in a multi-dimensional setting: the price satisfies a semilinear reaction/diffusion type equation. Based on this, we propose two new numerical schemes inspired by the branching processes based algorithm of [8]. Our numerical experiments show that approximating the discontinuous driver of the associated reaction/diffusion PDE by local polynomials is not efficient, while a simple randomization procedure provides very good results.

Keywords: American options, Viscosity solution, Semilinear Black and Scholes partial differential equation, Branching method, BSDE.

1 Introduction

An American option is a financial contract which can be exercised by its holder at any time until a given future date, called maturity. When it is exercised, the holder receives a payoff that depends on the value of the underlying assets.

Putting this problem in a mathematical context, let us first consider the case of a single stock (non-dividend paying) market under the famous Black

^{*}Université Paris-Dauphine, PSL Research University, CNRS, CEREMADE, Paris. bouchard@ceremade.dauphine.fr. Research of B. Bouchard partially supported by ANR CAE-SARS (ANR-15-CE05- 0024).

[†]Centrum Wiskunde & Informatica. K.W.Chau@cwi.nl

[‡]Institut du Risque et de l'Assurance du Mans, Le Mans université. arijmanai@gmail.com

 $[\]$ Université Laval, Département de mathématiques et de statistique, Québec, Canada. ahmed.sid-ali.1@ulaval.ca

and Scholes setting, [6]. Namely, let $(\Omega, \mathcal{F}, (\mathcal{F}_t)_{t\geq 0}, \mathbb{P})$ be a filtered probability space carrying a standard one dimensional Brownian motion W and let us model the stock price process X as

$$X_s = x \exp\left(\left(r - \frac{\sigma^2}{2}\right)(s - t) + \sigma(W_s - W_t)\right), \ s \ge t,$$

under the risk natural probability. Here, x > 0 is the stock price at time t, r > 0 is the risk-free interest rate and $\sigma > 0$ is the volatility. Then, the arbitrage free value at time t of an American option maturing at $T \ge t$ is given by

$$V(t,x) = \sup_{\tau \in \mathcal{T}_{[t,T]}} \mathbb{E}[e^{-r(\tau-t)}g(X_{\tau})]$$
 (1)

where $\mathcal{T}_{[t,T]}$ is the collection of [t,T]-valued stopping times, and g is the payoff function, say continuous, see e.g. [7] and the references therein. Typical examples are

$$g(x') = \begin{cases} (x' - K)^+, & \text{for a call option} \\ (K - x')^+, & \text{for a put option,} \end{cases}$$

where K > 0 denotes the strike price.

By construction, $V(\cdot, X) \geq g(X)$, and the option should be exercised only when $V(\cdot, X) \leq g(X)$. This leads to define the following two regions:

• the continuation region:

$$C = \{(t, x) \in [0, T) \times (0, \infty) : V(t, x) > g(x)\}$$

• the stopping (or the exercise) region:

$$S = \{(t, x) \in [0, T) \times (0, \infty) : V(t, x) = q(x)\}.$$

These are the basics of the common formulation of the American option price as a free boundary problem, which already appears in McKean [15]: V solves a heat-equation type linear parabolic problem on C and equals g on S, with the contraint of being always greater than g. Another formulation is based on the quasi-variational approach of Bensoussan and Lions [3]: the price solves (at least in the viscosity solution sense) the quasi-variational partial differential equation

$$\begin{cases} \min(r\varphi - \mathcal{L}_{BS}\varphi, \varphi - g) = 0, & \text{on } [0, T) \times (0, \infty) \\ \varphi(T, \cdot) = g, & \text{on } (0, \infty) \end{cases}$$

in which \mathcal{L}_{BS} is the Dynkin operator associated to X:

$$\mathcal{L}_{BS} = \partial_t + rxD + \frac{1}{2}\sigma^2 x^2 D^2$$

where D and D^2 are the Jacobian and Hessian operators.

In this paper, we focus on another formulation that can be found in [5], see also [4] and the references therein. The American option valuation problem can be stated in terms of a semilinear Black and Scholes partial differential equation set on a fixed domain, namely:

$$\begin{cases} r\varphi - \mathcal{L}_{BS}\varphi = q(\cdot, \varphi), & \text{on } [0, T) \times (0, +\infty) \\ \varphi(T, \cdot) = g, & \text{on } (0, \infty) \end{cases}$$
 (2)

where q is a nonlinear reaction term defined as

$$q(x,\varphi(t,x)) = c(x)H(g(x) - \varphi(t,x)) = \begin{cases} 0 & \text{if } g(x) < \varphi(t,x) \\ c(x) & \text{if } g(x) \ge \varphi(t,x), \end{cases}$$

in which c is a certain cash flow function, e.g. c = rK for a put option, and H is the Heaviside function.

Note that this semilinear Black and Scholes equation does not make sense if we consider classical solutions because of the discontinuity of $y \to q(x, y)$. It has to be considered in the discontinuous viscosity solution sense, see e.g. Crandall, Ishii and Lions [11]. Namely, even if V is continuous, the supersolution property should be stated in terms of the lower-semicontinuous enveloppe of q, the other way round for the subsolution property. This means in particular that the superand subsolution properties are not defined with respect to the same operator. Still, thanks to the very specific monotonicity of $y \to q(x,y)$, it is proved in [5] that, within the Black and Scholes model, the American option price in the unique solution of (2) in the appropriate sense.

In this work, we first extend the characterization of [5] in terms of (2) to a general payoff function and to a general market model, see Section 2. Then, we suggest two numerical schemes based on this formulation. The general idea consists in (formally) identifying the solution V of (2) to the solution (Y, Z) of the backward stochastic differential equation

$$Y = e^{-rT}g(X_T) + \int_{0}^{T} e^{-rs}q(X_s, e^{rs}Y_s)ds - \int_{0}^{T} Z_s dW_s$$

by $e^{-r\cdot V}(\cdot,X)=Y$. In the first algorithm, we follow the approach of Bouchard et al. [8] and approximate the nonlinear driver q by local polynomials so as to be able to apply an extended version of the pure forward branching processes based Feynman-Kac representation of the Kolmogorov-Petrovskii-Piskunov equation, see [13, 14]. Unfortunately, our numerical experiments show that this algorithm is quite unstable, see Section 3.1. In the second algorithm, we do not try to approximate q by local polynomials but in place regularize it with a noise by replacing $q(X, e^{r\cdot Y})$ by $c(X)\mathbf{1}_{\{g(X)+\epsilon\geq e^{r\cdot Y}\}}$, in which ϵ is an independant random variable. When the variance of ϵ vanishes, this provides a converging estimator. For ϵ given, the corresponding Y is estimated by using the approach of Bouchard et al. [8] with (random) polynomial $(t,x,y,y')\mapsto c(x)\mathbf{1}_{\{g(x)+\epsilon\geq e^{rt}y'\}}$ and particles that can only die (without creating any children). This algorithm turns out to be very precise, see Section 3.2.

2 Non-linear parabolic equation representation

From now on, we take Ω as the space of \mathbb{R}^d -valued continuous maps on [0,T] starting at 0, endowed with the Wiener measure \mathbb{P} . We let W denote the canonical process and let $(\mathcal{F}_t)_{t\leq T}$ be its completed filtration. Given $t\in[0,T]$ and $x\in(0,\infty)^d$, we consider a financial market with d stocks whose prices process $X^{t,x}$ evolves according to

$$X^{t,x} = x + \int_t^{\cdot} r X_s^{t,x} ds + \int_t^{\cdot} \sigma(s, X_s^{t,x}) dW_s$$
 (3)

in which $r \in \mathbb{R}$ is a constant¹, the risk free interest rate, and $\sigma: [0,T] \times (0,\infty)^d \mapsto \mathbb{R}^{d \times d}$ is a matrix valued-function that is assumed to be continuous and uniformly Lipschitz in its second component. We also assume that $\bar{\sigma}: (t',x') \in [0,T] \times (0,\infty)^d \mapsto \operatorname{diag}[x']^{-1}\sigma(t',x')$ is uniformly Lipschitz in its second component and bounded, where $\operatorname{diag}[x']$ stands for the diagonal matrix with *i*-th diagonal entry equal to the *i*-th component of x'. This implies that $X^{t,x}$ takes values in $(0,\infty)^d$ whenever $x \in (0,\infty)^d$.

We also assume that \mathbb{P} is the only (equivalent) probability measure under which $e^{-r(\cdot-t)}X^{t,x}$ is a (local) martingale, for $(t,x) \in [0,T] \times (0,\infty)^d$. Then, given a continuous payoff function $g:(0,\infty)^d \to \mathbb{R}$, with polynomial growth, the price of the American option with payoff g is given by

$$V(t,x) = \sup_{\tau \in \mathcal{T}_{[t,T]}} \mathbb{E}[e^{-r(\tau-t)}g(X_{\tau}^{t,x})],$$

in which $\mathcal{T}_{[t,T]}$ is the collection of [t,T]-valued stopping times. See [7].

Remark 2.1. The fact that $(t,x) \in [0,T] \times \mathbb{R}^d_+ \mapsto V(t,x)$ is continuous with polynomial growth follows from standard estimates under the above assumptions. In particular, the set $\{(t,x) \in [0,T] \times \mathbb{R}^d_+ : V(t,x) = g(x)\}$ is closed.

The aim of this section is to prove that V is a viscosity solution of the non-linear parabolic equation

$$r\varphi - \mathcal{L}\varphi - q(\cdot, \varphi) = 0 \quad \text{on } [0, T) \times (0, \infty)^d$$

$$\varphi(T, \cdot) = g \quad \text{on } (0, +\infty)^d,$$
(4)

for a suitable reaction function q on $(0,\infty)^d \times \mathbb{R}$. In the above, \mathcal{L} denotes the Dynkin operator associated to (3):

$$\mathcal{L}\varphi(t',x') = \partial_t \varphi(t',x') + \langle rx', D\varphi(t',x') \rangle + \frac{1}{2} \text{Tr}[\sigma \sigma^\top D^2 \varphi](t',x'),$$

for a smooth function φ . To be more precise, we define the function q by

$$q(x,y) = \begin{cases} 0 & \text{if } g(x) < y \\ c(x) & \text{if } g(x) \ge y \end{cases}, (x,y) \in (0,\infty)^d \times \mathbb{R},$$

where c is a measurable map satisfying the following Assumption 2.2.

 $^{^{1}\}mathrm{It}$ should be clear that this assumption is only made for simplicity. Also note that a dividend rate could be added at no cost.

Assumption 2.2. The map $c:(0,\infty)^d \mapsto \mathbb{R}_+$ is continuous with polynomial growth. Moreover, g is a viscosity subsolution of $r\varphi - \mathcal{L}\varphi - c = 0$ on $\{(t,x) \in [0,T) \times (0,\infty)^d : V(t,x) = g(x)\}.$

Before providing examples of such a function c, let us make some important observations.

Remark 2.3. First, $\{(t,x) \in [0,T) \times (0,\infty)^d : V(t,x) = g(x)\} \subset \{x \in (0,\infty)^d : g(x) > 0\}$ if V > 0 on $[0,T) \times (0,\infty)^d$, which is typically the case in practice. In particular, if g is C^2 on $\{g > 0\}$ then one can choose $c = [rg - \mathcal{L}g]^+$ on $\{g > 0\}$. Second, if g is convex, then it can not be touch from above by a C^2 function at a point at which it is not C^1 .

Example 2.4. Let us consider the following examples in which $\bar{\sigma}$ is a constant matrix with i-th lines $\bar{\sigma}^i$. Fix $K, K_1, K_2 > 0$ with $K_1 < K_2$.

- For d=1 and a put $g: x \in (0,\infty) \mapsto [K-x]^+$, the function c is given by the constant rK. This is one of the cases treated in [5].
- For d=1 and a strangle $g: x \in (0,\infty) \mapsto [K_1-x]^+ + [x-K_2]^+$, the function c can be any continuous function equal to rK_1 on $(0,K_1)$ and equal to $-rK_2$ on (K_2,∞) .
- For d=2 and a put on arithmetic mean $g: x \in (0,\infty)^2 \mapsto [K-\frac{1}{2}\sum_{i=1}^2 x^i]^+$, we can take c=rK.
- For d=2 and a put on geometric mean $g: x \in (0,\infty)^2 \mapsto [K-\sqrt{x^1x^2}]^+$, c can be taken as

$$x \in (0, \infty)^2 \mapsto [rK - \frac{1}{8} (\|\bar{\sigma}^1\|^2 + \|\bar{\sigma}^2\|^2 - 2\langle \bar{\sigma}^1, \bar{\sigma}^2 \rangle) \sqrt{x^1 x^2}]^+.$$

Since q is discontinuous, we need to consider (4) in the sense of viscosity solutions for discontinuous operators. More precisely, let q_* and q^* denote the lower-and upper-semicontinuous envelopes of q. We say that a lower-semicontinuous function v is a viscosity supersolution of (4) if it is a viscosity supersolution of

$$r\varphi - \mathcal{L}\varphi - q_*(\cdot, \varphi) = 0 \quad \text{ on } [0, T) \times (0, \infty)^d$$
$$\varphi(T, \cdot) = g \quad \text{ on } (0, +\infty)^d.$$

Similarly, we say that a upper-semicontinuous function v is a viscosity subsolution of (4) if it is a viscosity subsolution of

$$\begin{split} r\varphi - \mathcal{L}\varphi - q^*(\cdot,\varphi) &= 0 \quad \text{ on } [0,T) \times (0,\infty)^d \\ \varphi(T,\cdot) &= g \quad \text{ on } (0,+\infty)^d. \end{split}$$

We say that a continuous function is a viscosity solution of (4) if it is both a viscosity super- and subsolution

Then, we have the following characterization of the American option price, which extends the result of [5] to our context. Recall Remark 2.1

Theorem 2.5. Let c be as in Assumption 2.2. Then, V is a viscosity solution of (4). It has a polynomial growth.

Proof. We just follow the arguments of [5].

a. First note that $V \ge g$, so that $q_*(\cdot, V) = 0$. Hence, the supersolution property is equivalent to being a supersolution of

$$r\varphi - \mathcal{L}\varphi = 0$$
 on $[0, T) \times (0, \infty)^d$ and $\varphi(T, \cdot) = g$ on $(0, +\infty)^d$,

which is strandard.

b. Fix $(t,x) \in [0,T] \times (0,\infty)^d$ and a smooth function φ such that (t,x) achieves a maximum on $[0,T] \times (0,\infty)^d$ of $V-\varphi$ and $(V-\varphi)(t,x)=0$. If t=T, then the required result holds by definition. We now assume that t< T. If (t,x) belongs to the open set $C:=\{V>g\}$, recall Remark 2.1, then one can find a [t,T]-valued stopping time τ such that $(\cdot \wedge \tau, X^{t,x}_{\cdot \wedge \tau}) \in C$, and it follows from the dynamic programming principle, see e.g. [9], that

$$\varphi(t,x) \le \mathbb{E}\left[e^{-r(\tau_{\varepsilon}-t)}\varphi(\tau_{\varepsilon},X_{\tau_{\varepsilon}})\right]$$

in which $\tau_{\varepsilon} := \tau \wedge (t + \varepsilon)$ for $\varepsilon > 0$. Then, standard arguments lead to

$$0 \ge r\varphi(t,x) - \mathcal{L}\varphi(t,x) = r\varphi(t,x) - \mathcal{L}\varphi(t,x) - q^*(x,\varphi(t,x)).$$

Let us now assume that $(t,x) \in S := \{V = g\}$. Since $V \ge g$, (t,x) is also a maximum of $g - \varphi$ and φ satisfies

$$0 > r\varphi(t,x) - \mathcal{L}\varphi(t,x) - c(x) = r\varphi(t,x) - \mathcal{L}\varphi(t,x) - q^*(x,\varphi(t,x)),$$

by Assumption 2.2. \Box

This viscosity solution property can be complemented with a comparison principle as in [5]. Combined with Theorem 2.5, it shows that V is the unique viscosity solution of (4) with polynomial growth.

Proposition 2.6. Let the conditions of Theorem 2.5 hold. Let v and w be respectively a super- and a subsolution of (4), with polynomial growth. Then, $v \geq w$ on $[0,T] \times (0,\infty)^d$.

Proof. We adapt the arguments of [5]. As usual, one can assume without loss of generality that r>0, uppon replacing v by $(t,x)\mapsto e^{-\rho t}v(t,x)$ and w by $(t,x)\mapsto e^{-\rho t}w(t,x)$ for some $\rho>|r|$. Fix $p\geq 1$ and C>0 such that $|v(t,x)|+|w(t,x)|\leq C(1+||x||^p)$ for all $(t,x)\in [0,T]\times (0,\infty)^d$. Set $\psi(t,x):=e^{-\kappa t}(1+||x||^{2p})$ for $(t,x)\in [0,T]\times (0,\infty)^d$, for some κ large enough so that ψ is a supersolution of $-\mathcal{L}\varphi=0$ on $[0,T)\times (0,\infty)^d$, which is possible since $\bar{\sigma}$ is bounded. Set

$$\phi_n^\varepsilon(t,x,y) := w(t,y) - v(t,x) - n\|x-y\|^{2p} - \lambda \psi(t,y) - \frac{\varepsilon}{\prod_{i=1}^d x^i} - \frac{\varepsilon}{\prod_{i=1}^d y^i}$$

for $n \geq 1$, $\varepsilon > 0$, $(t, x, y) \in [0, T] \times (0, \infty)^{2d}$, and a given $\lambda > 0$. Assume that $\sup_{[0, T] \times (0, \infty)^{2d}} (w - v) > 0$. Then one can find $\varepsilon_{\circ}, \lambda > 0$ and $\delta > 0$ such that

$$\sup_{[0,T]\times(0,\infty)^{2d}}\phi_n^{\varepsilon} \ge \delta, \text{ for } \varepsilon \in (0,\varepsilon_0) \text{ and } n \ge 1.$$
 (5)

Clearly, ϕ_n^{ε} admits a maximum point $(t_n^{\varepsilon}, x_n^{\varepsilon}, y_n^{\varepsilon})$ on $[0, T] \times (0, \infty)^{2d}$. Moreover, it follows from standard arguments that $(t_n^{\varepsilon}, x_n^{\varepsilon}, y_n^{\varepsilon})$ converges to some $(t_n, x_n, y_n) \in [0, T] \times \mathbb{R}^d_+$ as $\varepsilon \to 0$, possibly along a subsequence, and that

$$\lim_{\varepsilon \to 0} \left(\frac{\varepsilon}{\prod_{i=1}^d (x_n^{\varepsilon})^i} + \frac{\varepsilon}{\prod_{i=1}^d (y_n^{\varepsilon})^i} \right) = 0 , \quad \lim_{n \to \infty} n \|x_n - y_n\|^{2p} = 0, \tag{6}$$

$$\lim_{\varepsilon \to 0} (w(t_n^\varepsilon, y_n^\varepsilon), v(t_n^\varepsilon, x_n^\varepsilon)) = (w(t_n, y_n), v(t_n, x_n)) \tag{7}$$

$$\lim_{n \to \infty} y_n = \hat{y}, \text{ for some } \hat{y} \in \mathbb{R}^d_+,$$
(8)

possibly along subsequences, see e.g. [7, Proof of Theorem 4.5] and [11]. Combining Ishii's Lemma, see e.g. [11], with the super- and subsolution properties of v, ψ and w, we obtain

$$0 \ge r(w(t_n^{\varepsilon}, y_n^{\varepsilon}) - v(t_n^{\varepsilon}, x_n^{\varepsilon})) - q^*(y_n^{\varepsilon}, w(t_n^{\varepsilon}, y_n^{\varepsilon})) + q_*(x_n^{\varepsilon}, v(t_n^{\varepsilon}, x_n^{\varepsilon})) - O(n||x_n^{\varepsilon} - y_n^{\varepsilon}||^{2p}) - \eta_{\varepsilon}^n$$

in which, thanks to the left-hand side of (6), $\eta_{\varepsilon}^n \to 0$ as $\varepsilon \to 0$, for all $n \ge 1$. By the right-hand side of (6), the discussion just above it, and (7), sending $\varepsilon \to 0$ and then $n \to \infty$ leads to

$$0 \ge \limsup_{n \to \infty} \left\{ r(w(t_n, y_n) - v(t_n, x_n)) - q^*(y_n, w(t_n, y_n)) + q_*(x_n, v(t_n, x_n)) \right\}$$

and therefore

$$\liminf_{n \to \infty} \{ q^*(y_n, w(t_n, y_n)) - q_*(x_n, v(t_n, x_n)) \} \ge r\delta$$

by (5). Recall that c is non-negative and that $w(t_n, y_n) - v(t_n, x_n) \ge \delta$ by (5). If, along a subsequence, $g(x_n) > v(t_n, x_n)$ for all n, then $q^*(y_n, w(t_n, y_n)) - q_*(x_n, v(t_n, x_n)) \le c(y_n) - c(x_n)$ for all n, leading to a contradiction since $c(x_n) - c(y_n) \to 0$ as $n \to \infty$ (recall (6) and (8)) and r > 0. If, along a subsequence, $g(x_n) \le v(t_n, x_n)$ for all n, then $g(y_n) \le v(t_n, x_n) + \delta/2 \le w(t_n, y_n) - \delta/2$ for all n large enough and the above liminf is also non-positive. A contradiction too.

3 Monte-Carlo estimation

The solution of (4) is formally related to the solution $(Y, Z) \in \mathbf{S}_2 \times \mathbf{L}_2$ of the backward stochastic differential equation

$$Y = e^{-rT}g(X_T) + \int^T e^{-rs}q(X_s, e^{rs}Y_s)ds - \int^T Z_s dW_s$$

by $e^{-r} \cdot V(\cdot, X) = Y$. In the above, \mathbf{S}_2 denotes the space of adapted processes ξ such that $\mathbb{E}[\sup_{[0,T]} \|\xi\|^2] < \infty$ and \mathbf{L}_2 denotes the space of predictable processes ξ such that $\mathbb{E}[\int_0^T \|\xi_t\|^2 dt] < \infty$.

Remark 3.1. Note that, if (Y, Z) satisfies the above BSDE, then

$$Y_0 = \mathbb{E}[e^{-rT}g(X_T) + \int_0^T e^{-rs}q(X_s, e^{rs}Y_s)ds].$$

In the case where $c = rg - \mathcal{L}g$, on $\{(t,x) \in [0,T) \times (0,\infty)^d : V(t,x) = g(x)\}$, this corresponds to the early exercise premium formula. Recall Assumption 2.2 and see [5, Section 6].

In practice the above BSDE is not well-posed because q is not continuous. However, it can be smoothed out for the purpose of numerical approximations. In the following, we write $\mathbb{E}_s[\cdot]$ to denote the expectation given \mathcal{F}_s , $s \leq T$.

Proposition 3.2. Let the condition of Theorem 2.5 hold. Let $(q_n)_{n\geq 1}$ be a sequence of continuous functions on $(0,\infty)^d \times \mathbb{R}$ that are Lipschitz in their last component. Assume that $(q_n)_{n\geq 1}$ is uniformly bounded by a function with polynomial growth in its first component and linear growth in its last component. Assume further that

$$\lim_{\substack{n \to \infty \\ (x', y') \to (x, y)}} q_n(x', y') \le q^*(x, y) \quad and \quad \lim_{\substack{n \to \infty \\ (x', y') \to (x, y)}} q_n(x', y') \ge q_*(x, y) \quad (9)$$

for all $(x,y) \in (0,\infty)^d \times \mathbb{R}$. For $(t,x) \in [0,T] \times (0,\infty)^d$, let $(Y^{t,x,n})_{n \geq 1}$ be such that

$$Y_s^{t,x,n} = \mathbb{E}_s[e^{-rT}g(X_T^{t,x}) + \int_s^T e^{-ru}q_n(X_u^{t,x}, e^{rs}Y_u^{t,x,n})du],$$

for $s \in [t,T]$, and set $V_n(t,x) := e^{rt}Y_t^{t,x,n}$. Then, $(V_n)_{n \ge 1}$ converges pointwise to V as $n \to \infty$.

Proof. Each BSDE associated to q_n admits a unique solution $(Y^{t,x,n}, Z^{t,x,n}) \in \mathbf{S}_2 \times \mathbf{L}_2$, and it is standard to show that V_n is a continuous viscosity solution of

$$r\varphi - \mathcal{L}\varphi - q_n(\cdot,\varphi) = 0$$
 on $[0,T) \times (0,\infty)^d$ and $\varphi(T,\cdot) = g$ on $(0,\infty)^d$.

Moreover, $(V_n)_{n\geq 1}$ has (uniformly) polynomial growth, thanks to the uniform polynomial growth assumption on $(q_n)_{n\geq 1}$. See e.g. [16]. By stability and (9), see e.g. [2], it follows that the relaxed limsup V^* and liminf V_* of $(V_n)_{n\geq 1}$ are respectively sub- and super-solutions of (4). By Proposition 2.6, $V^* \leq V \leq V_*$ and therefore equality holds amongs the three functions.

Therefore, up to a smoothing procedure, we are back to essentially solving a BSDE. In the next two sections, we propose two approaches. The first one consists in smoothing q into a a smooth function q_n to which we apply the local polynomial approximation procedure of [8]. This allows us to use a pure forward

Monte-Carlo method for the estimation of V_n , based on branching processes. In the second approach, we only add an independent noise in the definition of q, which also has the effect of smoothing it out, and then use a very simple version of the algorithm in [8]. As our numerical expirements show, the first approach is quite unstable while the second one is very efficient.

3.1 Local polynomial approximation and branching processes

Given Proposition 3.2, it is tempting to estimate the American option price by using the recently developed Monte-Carlo method for BSDEs, see [10] and the references therein. Here, we propose to use the forward approach suggested by [8], which is based on the use of branching processes coupled (in theory) with Picard iterations.

The first step consists in approximating the Heaviside function $H: z \mapsto \mathbf{1}_{\{z \geq 0\}}$ by a sequence of Lipschitz functions $(H_n)_{n \geq 1}$ and to define q_n by

$$q_n:(x,y)\mapsto c(x)H_n(g(x)-y).$$

Then, q_n is approximated by a map $(t, x, y) \mapsto \bar{q}_n(x, y, y)$ of local polynomial form:

$$\bar{q}_n: (x, y, y') \to \sum_{j=1}^{j_0} \sum_{l=0}^{l_0} a_{j,l}(x) y^l \phi_j(y')$$
 (10)

where $(a_{j,l}, \phi_j)_{l \leq l_0, j \leq j_0}$ is a family of continuous and bounded maps satisfying

$$|a_{i,l}| \le C_{l_0}, |\phi_i(y_1') - \phi_i(y_2')| \le L_{\phi}|y_1' - y_2'| \text{ and } |\phi_i| \le 1,$$

for all $y_1', y_2' \in \mathbb{R}$, $j \leq j_0$ and $l \leq l_0$, for some constants C_{l_0} , $L_{\phi} \geq 0$. The elements of $(a_{j,l}(x))_{l \leq l_0}$ should be interpreted as the coefficients of a polynomial approximation of q_n on a subset A_j , in which $(A_j)_{j \leq j_0}$ forms a partition of \mathbb{R} and the ϕ_j 's as smoothing kernels that allow one to pass in a Lipschitz way from one part of the partition to another one, see [8].

Then, one can consider the sequence of BSDEs

$$\begin{split} \bar{Y}_s^{t,x,n,k+1} = & \mathbb{E}_s[e^{-rT}g(X_T^{t,x})] \\ + & \mathbb{E}[\int_s^T e^{-ru}\bar{q}_n(X_u^{t,x},e^{ru}\bar{Y}_u^{t,x,n,k+1},e^{ru}\bar{Y}_u^{t,x,n,k})du], \ k \geq 1, \end{split}$$

with $\bar{Y}^{t,x,n,1}$ given as an initial prior (e.g. $e^{r\cdot}g(X^{t,x})$). Given $\bar{Y}^{t,x,n,k}$, $\bar{Y}^{t,x,n,k+1}$ solves a BSDE with polynomial driver that can be estimated by using branching processes as in the Feynman-Kac representation of the Kolmogorov-Petrovskii-Piskunov equation, see [13, 14]. We refer to [8] for more details.

In practice, we use the Method A of [8, Section 3]. We perform a numerical experiment in dimension 1, with a time horizon of one year, and a risk-free interest rate set at 6%. We consider the Black and Scholes model with one single

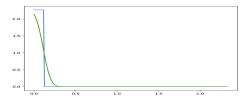


Figure 3.1: Approximation of the Heaviside function.

stock whose volatility is 40%. We price a put option with strike is K := 40. At the money, the American option price is around 5.30, while the European option is worth 5.05. In view of Example 2.4, we take c = rK. We first smooth the driver with a centered Gaussian density with variance κ^{-2} , so as to replace it by $0.5rKe^{-rt}\mathrm{erfc}(\kappa*(y-e^{-rt}(g(x)-v(t,x))))$ with $\kappa=10$. See Figure 3.1. Then, we apply a quadratic spline approximation. More precisely, we partition the bounded domain into 20 intervals with equal-distant points and define a piecewise polynomial on this domain by assigning a quadric polynomial to each intervals. Finally, we match the values and derivatives of our piecewise polynomial at each point of the grid to the original function (except at the rightend where the derivative is assumed to be zero). The resulting approximation is undistinguishable from the original function displaid on the graph.

We also partition [0, T] in 10 periods. As for the grid in the x-component, we use a 25-point uniform space-grid on the interval $[e^{-20}, 80]$.

We estimate the early exercise value by first using 1.000 Monte-Carlo paths. As can be seen on Figure 3.2, the results are not good and this does not improve much with a higher number of simulations. The algorithm turns out to be quite instable and not accurate. It remains pretty unstable even for a large number of simulated paths. This is not so surprising. Indeed, as explained in [8], their approach is dedicated to situations where the driver functions is rather smooth, so that the local polynomial's coefficients $(a_{j,l})_{j,l}$ are small, and the supports of the ϕ_j 's are large and do not intersect too much. Since we are approximating the Heaviside function, none of these requirements are met.

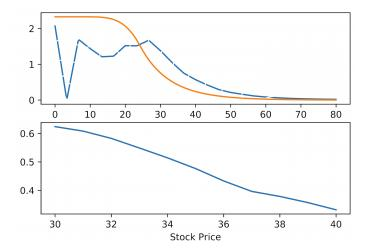


Figure 3.2: Branching with local polynomial approximation. Upper graph: Early exercise premium (plain line obtained by a pde solver, dashed line estimated). Lower graph: Error on the early exercise premium estimation.

3.2 Driver randomization

In this second approach, we enlarge the state space so as to introduce an independent integrable random variable ϵ with density f such that $z \mapsto (1+|z|)f'(z)$ is integrable. We assume that the interior of the support of f is of the form $(m_{\epsilon}, M_{\epsilon})$ with $-\infty \leq m_{\epsilon} < M_{\epsilon} \leq \infty$. Then, we define the sequence of random maps

$$\tilde{q}_n(x,y) := c(x) \mathbf{1}_{\{q(x) + \frac{\epsilon}{n} > y\}}$$

as well as

$$q_n(x,y) := c(x)n \left\{ [g(x) + M_{\epsilon}/n - y]^+ f(M_{\epsilon}) - [g(x) + m_{\epsilon}/n - y]^+ f(m_{\epsilon}) \right\}$$
$$- c(x)n \int [g(x) + z/n - y]^+ f'(z) dz$$

so that

$$q_n(x,y) = \mathbb{E}[\tilde{q}_n(x,y)]$$

for $n \ge 1$. If c is non-negative, continuous and has polynomial growth, then the sequence $(q_n)_{n\ge 1}$ matches the requirements of Proposition 3.2.

We now let τ be an independent exponentially distributed random variable with density ρ and cumulative distribution $1 - \bar{F}$. Then, $Y^{t,x,n}$ defined as in Proposition 3.2 satisfies

$$Y_s^{t,x,n} = \mathbb{E}_s \left[e^{-rT} \frac{g(X_T^{t,x})}{\bar{F}(T-t)} \mathbf{1}_{\{T-t \leq \tau\}} + \mathbf{1}_{\{T-t > \tau\}} \frac{e^{-r\tau} \tilde{q}_n(X_{t+\tau}^{t,x}, e^{r\tau} Y_{t+\tau}^{t,x,n})}{\rho(\tau-t)} \right].$$

This can be viewed as a branching based representation in which particles die at an exponential time. When a particle die before T, we give it the (random) mark $\tilde{q}_n(X_{t+\tau}^{t,x}, e^{r\tau}Y_{t+\tau}^{t,x,n})$. In terms of the representation of Section 3.1, this corresponds to $j_0 = 1$, $l_0 = 0$, to replacing $a_{1,0}(x)\phi_1(y')$ by $\tilde{q}_n(x,y')$, and to not using a Picard iteration scheme.

On a finite time grid $\pi \subset [0,T]$ containing $\{0,T\}$, it can be approximated by the sequence v_n^{π} defined by $v_n^{\pi}(T,\cdot) = g$ and

$$v_{n}^{\pi}(t,x) = \mathbb{E}\left[e^{-rT}\frac{g(X_{T}^{t,x})}{\bar{F}(T-t)}\mathbf{1}_{\{T-t \leq \tau\}}\right] + \mathbb{E}\left[\mathbf{1}_{\{T-t > \tau\}}\frac{e^{-r\tau}\tilde{q}_{n}(X_{\phi_{t+\tau}^{\pi}}^{t,x}, e^{r\tau}v_{n}^{\pi}(\phi_{t+\tau}^{\pi}, X_{\phi_{t+\tau}^{\pi}}^{t,x}))}{\rho(\tau-t)}\right],$$
(11)

where $\phi_s^{\pi} := \inf\{s' \geq s : s' \in \pi\}$ for $s \leq T$. Showing that $v_n^{\pi}(\phi_t^{\pi}, x)$ converges pointwise to $Y_t^{t,x,n}$ as the modulus of π vanishes can be done by working along the lines of [1, Section 4.3] or [12]. In view of Proposition 3.2, v_n^{π} converges pointwise to V as $|\pi| \to 0$ and $n \to \infty$. A similar analysis could be performed when considering a grid in space, which will be necessary in practice.

Then, (11) provides a natural backward algorithm: given a space-time grid $\Pi := (t_i, x_j)_{i,j}$, (11) can be used to compute $v_n^{\pi}(t_i, x_j)$ given the already computed values of v_n^{π} at the later times in the grid, by replacing the expectation by a Monte-Carlo counterpart.

Let us now consider a put option pricing problem within the Black-Scholes model as in the previous section. The interest rate is 6%, the volatility is 20% and the strike is 25. The partition π of [0,T] is uniform with 100 time steps. However, we update v_n^{π} only every 10 time steps (and consider that it is constant in time in between). The fine grid π is therefore only used to approximate $X_{\tau}^{t,x}$ by $X_{\phi_{\tau}^{\pi}}^{t,x}$ accurately. We use a 40-points equi-distant spacegrid on the interval [5, 50]. The random variable ϵ is exponentially distributed, with mean equal to 10^{-100} , while τ has mean 0.6. In Figures 3.3, 3.4 and 3.5, we provide the estimated prices, the estimated early exercise premium as well as the corresponding relative errors. The statistics are based on 50 independent trials. The reference values are computed with an implicit scheme for the associated pde, with regular grids of 500 points in space and 1.000 points in time (we also provide the European option price in the top-left graph, for comparison). The relative errors are capped to 10% or 40% for ease of readability. These graphs show that the numerical method is very efficient. The relative error for a stock price higher that 30/35 are not significant since it corresponds to option prices very close to 0. For 10.000 simulated paths, it takes 12 secondes for one estimation of the whole price curve with a R code running on a Macbook 2014, 2.5 GHz Intel Core i7, with 4 physical cores.

We next consider a stangle with strikes 25 and 27, see Example 2.4. The results obtained with 50.000 sample paths are displaid in Figures 3.6.

Note that we do not use any variance reduction technique in these experiments.

References

- [1] Nicolas Baradel, Bruno Bouchard, and Ngoc Minh Dang. Optimal control under uncertainty and bayesian parameters adjustments. SIAM Journal on control and optimization, to appear.
- [2] Guy Barles. Solutions de viscosité des équations de hamilton-jacobi. 1994.
- [3] Alain Bensoussan and Jacques-Louis Lions. Applications of variational inequalities in stochastic control, volume 12. Elsevier, 2011.
- [4] Fred E Benth, Kenneth H Karlsen, and K Reikvam. A semilinear black and scholes partial differential equation for valuing american options: approximate solutions and convergence. *Interfaces and Free Boundaries*, 6(4):379–404, 2004.
- [5] Fred E Benth, Kenneth H Karlsen, and Kristin Reikvam. A semilinear black and scholes partial differential equation for valuing american options. *Finance and Stochastics*, 7(3):277–298, 2003.
- [6] Fischer Black and Myron Scholes. The pricing of options and corporate liabilities. *Journal of political economy*, 81(3):637–654, 1973.
- [7] Bruno Bouchard and Jean-François Chassagneux. Fundamentals and advanced techniques in derivatives hedging. Springer, 2016.
- [8] Bruno Bouchard, Xiaolu Tan, Xavier Warin, and Yiyi Zou. Numerical approximation of BSDEs using local polynomial drivers and branching processes. *Monte Carlo Methods and Applications*, to appear.
- [9] Bruno Bouchard and Nizar Touzi. Weak dynamic programming principle for viscosity solutions. SIAM Journal on Control and Optimization, 49(3):948–962, 2011.
- [10] Bruno Bouchard and Xavier Warin. Monte-carlo valuation of american options: facts and new algorithms to improve existing methods. In *Numerical methods in finance*, pages 215–255. Springer, 2012.
- [11] Michael G Crandall, Hitoshi Ishii, and Pierre-Louis Lions. User's guide to viscosity solutions of second order partial differential equations. *Bulletin of the American Mathematical Society*, 27(1):1–67, 1992.
- [12] Wendell H Fleming and Panagiotis E Souganidis. On the existence of value functions of two-player, zero-sum stochastic differential games. *Indiana University Mathematics Journal*, 38(2):293–314, 1989.

- [13] Pierre Henry-Labordère. Cutting CVA's complexity. Risk, 25(7):67, 2012.
- [14] Pierre Henry-Labordere, Nadia Oudjane, Xiaolu Tan, Nizar Touzi, and Xavier Warin. Branching diffusion representation of semilinear pdes and monte carlo approximation. arXiv preprint arXiv:1603.01727, 2016.
- [15] Henry McKean Jr. A free boundary problem for the heat equation arising from a problem in mathematical economics. *Industrial Management Review*, 6:32–39, 1965.
- [16] Étienne Pardoux. Backward stochastic differential equations and viscosity solutions of systems of semilinear parabolic and elliptic pdes of second order. *Progress in Probability*, pages 79–128, 1998.

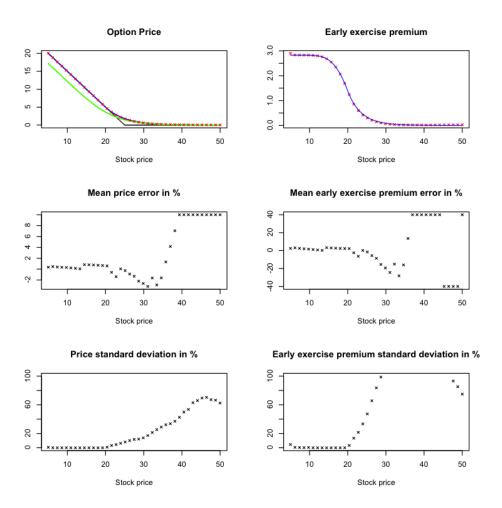


Figure 3.3: Branching with indicator driver. Put option, 1.000 sample paths. Plain lines=true values, crosses=estimations.

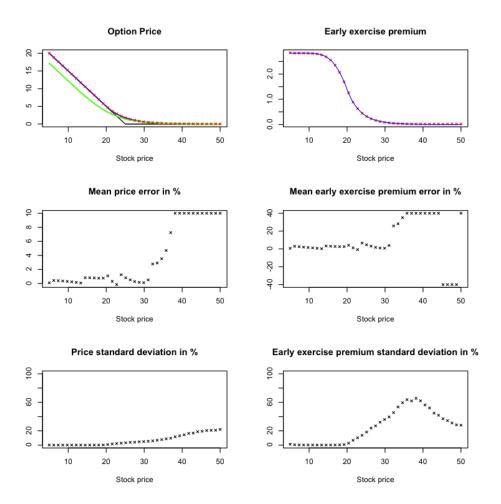


Figure 3.4: Branching with indicator driver. Put option, 10.000 sample paths. Plain lines=true values, crosses=estimations.

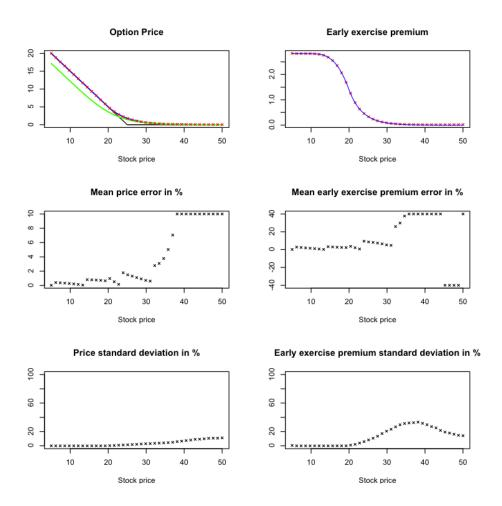


Figure 3.5: Branching with indicator driver. Put option, 50.000 sample paths. Plain lines=true values, crosses=estimations.

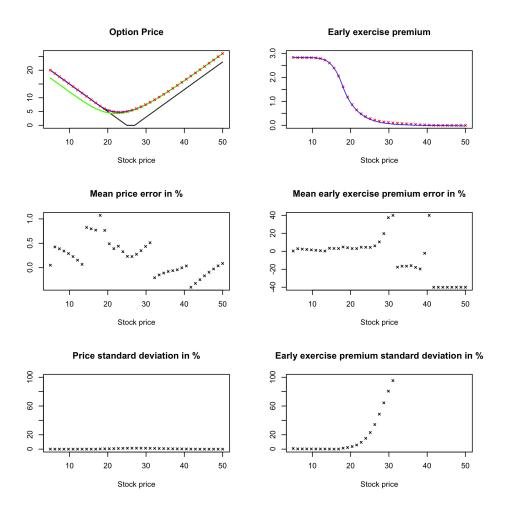


Figure 3.6: Branching with indicator driver. Strangle option, 50.000 sample paths. Plain lines=true values, crosses=estimations.