

# Nef–Perkow–Mumm Cascade towards Imido Phosphate Derivatives

Aurélie dos Santos, Marie Cordier, Laurent El Kaim

### ► To cite this version:

Aurélie dos Santos, Marie Cordier, Laurent El Kaim. Nef–Perkow–Mumm Cascade towards Imido Phosphate Derivatives. SYNLETT, 2017, 28 (19), pp.2637 - 2641. 10.1055/s-0036-1590856 . hal-01664663

## HAL Id: hal-01664663 https://hal.science/hal-01664663

Submitted on 18 Jan2024

**HAL** is a multi-disciplinary open access archive for the deposit and dissemination of scientific research documents, whether they are published or not. The documents may come from teaching and research institutions in France or abroad, or from public or private research centers. L'archive ouverte pluridisciplinaire **HAL**, est destinée au dépôt et à la diffusion de documents scientifiques de niveau recherche, publiés ou non, émanant des établissements d'enseignement et de recherche français ou étrangers, des laboratoires publics ou privés.

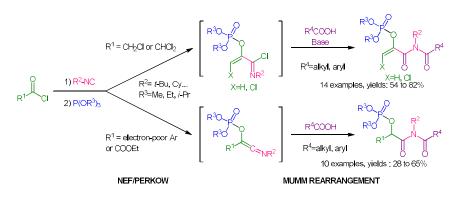
## Nef/Perkow/Mumm Cascade towards Imido Phosphate Derivatives.

Aurélie Dos Santos<sup>a</sup> Marie Cordier<sup>b</sup> Laurent El Kaïm \*<sup>a</sup>

<sup>a</sup> Laboratoire de Synthèse Organique, CNRS, Ecole Polytechnique, ENSTA ParisTech - UMR 7652, Université Paris-Saclay, 828 Bd des Maréchaux, 91128 Palaiseau, France.

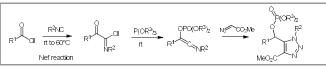
<sup>b</sup> Laboratoire de Chimie Moléculaire, CNRS, Ecole Polytechnique - UMR 9168, Université Paris-Saclay, Route de Saclay, 91128 Palaiseau, France.

Email: laurent.elkaim@ensta-paristech.fr; aurelie.dossantos@ensta-paristech.fr.



Abstract A one-pot four-component synthesis of imido phosphates has been achieved using a Nef /Perkow sequence followed by addition of carboxylic acid derivatives. The final imido moiety is formed via a Mumm rearrangement of an intermediate imidate.

Over the last decades, Ugi and Passerini reactions have been largely associated with the development of the multicomponent reaction field.<sup>1</sup> These reactions take advantage of the low nucleophilicity of isocyanides towards carbonyl derivatives requiring the electrophilic activation of an acidic derivative such as carboxylic acid. However the more electrophilic acyl chlorides are reactive enough to add directly with isocyanides leading to  $\alpha$ -ketoimidoyl chlorides without any assistance (Scheme 1). Discovered by Nef in 1892,<sup>2</sup> this reaction has been little studied in comparison with the more recent Ugi and Passerini reactions.<sup>3</sup> This is certainly associated with the lower diversity of the reaction together with an apparent reversibility of the Nef step when trying to trap the imidoyl chlorides with various nucleophiles.

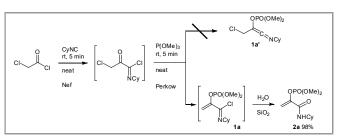


Scheme 1 Nef/Perkow sequence

In a effort to solve this problem and extend the diversity offered by the Nef isocyanide reaction, we reported a few years ago a Nef/Perkow sequence that afforded keteimine phosphates and trapped the latter in various cycloadditions with 1,3-dipoles (Scheme 1).<sup>4</sup> In this context, we now wish to report a threecomponent one-pot Nef/Perkow/Mumm cascade leading to imido phosphate derivatives.

At the onset of this study, we envisioned the use of  $\alpha$ -chloroacetyl chloride as a potential probe to evaluate the efficiency of the

Perkow reaction<sup>5</sup> of  $\alpha$ -ketoimidoyl chlorides. Indeed after Nef reaction of  $\alpha$ -chloroacetyl chloride, the following addition of trialkylphosphite might afford two regioisomeric Perkow adducts according to the leaving group abilities of the two chlorine atoms present in the intermediate imidoyl chloride (Scheme 2). Thus, after solvent-free cyclohexyl isocyanide addition to  $\alpha$ -chloroacetyl chloride, trimethyl phosphite was added to the resulting imidoyl chloride obtained in quantitative yield. After few minutes at room temperature, the Perkow step was over as monitored by <sup>1</sup>H NMR forming vinyl phosphate **1a** in almost quantitative yield without any trace of the regioisomeric ketenimine phosphate **1a'**. After purification by flash chromatography on silica gel, the amide **2a** derived from the hydrolysis of imidoyl chloride **1a** was obtained with an excellent 98% isolated yield (Scheme 2).



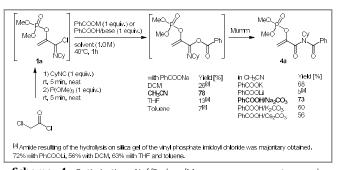
Scheme 2 Nef/Perkow sequence with chloroacetyl chloride

Besides the formation of a new vinyl phosphate derivative, the most interesting aspect of this transformation is associated with the remaining imidoyl chloride function whose potential as electrophile is not hampered by the competing  $\alpha$ -carbonyl present in the Nef adduct.<sup>6</sup> Thus simple water addition as observed in the conversion of **1a** to **2a** could be replaced by more complex nucleophilic additions as shown by the formation of the phosphorylated tetrazole **3a** obtained in 67% isolated yield under addition of trimethylsilyl azide to **1a** (Scheme 3).



 $\label{eq:scheme} \begin{array}{l} \text{Scheme 3} \\ \text{Nucleophilic attack on the vinyl phosphate imidoyl chloride} \\ \text{intermediate 1a to form the phosphorylated tetrazole 3a} \end{array}$ 

In the context of this study, we decided to focus on the addition of carboxylate salts to form imide derivatives through a Mumm rearrangement<sup>7</sup> as an intermediate imidate ester (Scheme 4). Indeed, this transformation had only been reported once on Nef adducts and the formation of imide derivatives could only be observed using silver carboxylate.8 When sodium benzoate was added to 1a in DCM and the mixture heated at 40°C for 1h we were delighted to observe the formation of the expected imide 4a but the major product was the amide 2a. The formation of the latter could be explained by remaining water in the benzoate salt or more probably by a competing anhydride formation through further attack of a second benzoate salt on the intermediate imidate before Mumm rearrangement. Rewardingly changing the solvent to acetonitrile allowed us to observe the exclusive formation of 4a which was obtained directly from  $\alpha$ -chloroacetyl chloride in an excellent 78% isolated yield (Scheme 4).



**Scheme 4** Optimisation Nef/Perkow/Mumm rearrangement cascade towards imido vinyl phosphate **4a** 

Different benzoate salts were also evaluated as well as benzoic acid/base combination to allow further extension to non commercially available carboxylates. These trials showed the superiority of the sodium salt over potassium or lithium salts whereas use of benzoic acid together with  $Na_2CO_3$  was less satisfying than the preformed carboxylate but with still a reasonable 73% isolated yield

A set of isocyanides, trialkyl phosphites and carboxylic acids were engaged with the chloroacetyl chloride in acetonitrile with sodium carbonate to test the scope of this new one-pot Nef/Perkow/Mumm cascade. The imido vinyl phosphates **4** were isolated in moderate to good yields as shown in Table 1.

The sequence is compatible with aliphatic (Table 1, entries 7-13) and aromatic acids (Table 1, entries 1-5 and 14). The nature of the trialkyl phosphites engaged seems to have little influence on yields as shown by the close behavior of the methyl, ethyl and isopropyl phosphites (Table 1, entries 1-3). In the Nef step, cyclohexyl isocyanide react with the chloroacetyl chloride in 5 min at room temperature to give the imidoyl chloride intermediate quantitatively. When *p*-methoxy benzyl and homoveratryl isocyanides were engaged, the reaction needs to be

heated at 60°C for 1h. Though *tert*-butyl isocyanide exhibits a good reactivity in the Nef step (close to cyclohexyl isocyanide), the Perkow addition is not efficient both at rt or higher temperature probably due to the steric hindrance of the tertbutyl group together with potential conversion to nitrile under forcing conditions. Rewardingly, this strategy could be extended to  $\alpha$ -dichloroacetyl chloride leading to chlorovinyl phosphate. The latter was obtained as a single stereoisomer but we couldn't determine its cis or trans nature (Table 1, entry 6).<sup>9</sup> The imide structure of these adducts could be further confirmed by a single crystal X-ray analysis of **4n**.<sup>10</sup>

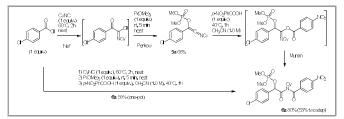
Table 1 Synthesis of imido vinyl phosphonate derivatives 4

Entry         R <sup>1</sup> R <sup>2</sup> R <sup>3</sup> R <sup>4</sup> Product         Yield [%] <sup>a</sup> 1         H         Cy         Me         Ph         4a         73 (78)           2         H         Cy         Et         Ph         4b         (82)           3         H         Cy         i.Pr         Ph         4c         (77)           4         H         hver <sup>b</sup> Me         Ph         4d         (79)           5         H         p-         Me         Ph         4e         (65)           OMePhCH2         0         6         Cl         Cy         Me         Ph         4f         (69)           7         H         Cy         Me         Me         4g         61 (75)           8         H         p-         Me         Me         4h         76           OMePhCH2         0         9         H         p-         Me         ClCH2         4i         56           OMePhCH2         10         H         Cy         Me         Allyl         4k         69           OMePhCH2         11         H         p-         Me         Allyl		a	1) R <sup>2</sup> -NC rt, 5 min or 60°C, 1h, neat 2) P(OR <sup>3</sup> ) <sub>3</sub> rt, 5 min, neat 3) R <sup>4</sup> COONa or R <sup>4</sup> COOH/Na <sub>2</sub> CC 40°C, 1h, CH <sub>3</sub> CI	R <sup>3</sup> C R <sup>2</sup> R <sup>2</sup> N	$\sqrt{\frac{P}{Q}} R^2$	24 4	
$\begin{array}{c ccccccccccccccccccccccccccccccccccc$	Entry	R1	R <sup>2</sup>	R <sup>3</sup>	R <sup>4</sup>	Product	
3         H         Cy <i>i</i> -Pr         Ph         4c         (77)           4         H <i>h</i> ver <sup>b</sup> Me         Ph         4d         (79)           5         H <i>p</i> -         Me         Ph         4d         (79)           5         H <i>p</i> -         Me         Ph         4e         (65)           OMePhCH2             (67)            6         Cl         Cy         Me         Ph         4f         (69)           7         H         Cy         Me         Me         4g         61(75)           8         H <i>p</i> -         Me         Me         4h         76           OMePhCH2             56           56           10         H <i>p</i> -         Me         CH2C(Me)         4j         69           11         H <i>p</i> -         Me         Allyl         4k         69           12         H         Cy         Me         PhCHCH         4j         54	1	Н	Су	Me	Ph	4a	73 (78)
4         H         Aver b         Me         Ph         4d         (79)           5         H         p-         Me         Ph         4d         (65)           OMePhCH2         OMePhCH2         OMePhCH2         4f         (69)           7         H         Cy         Me         Me         4g         61(75)           8         H         p-         Me         Me         4h         76           0MePhCH2         OMePhCH2         OMePhCH2          56           10         H         Cy         Me         CH2C(Me)         4j         69           11         H         p-         Me         Allyl         4k         69           11         H         Cy         Me         PhCHCH         4j         54	2	н	Cy	Et	Ph	4b	(82)
5         H         p-         Me         Ph         4e         (65)           OMePhCH2         OMePhCH2         OMePhCH2         6         (65)         (65)           6         Cl         Cy         Me         Ph         4f         (69)           7         H         Cy         Me         Me         4g         61(75)           8         H         p-         Me         Me         4h         76           OMePhCH2         OMePhCH2           56          56           10         H         Cy         Me         CH2C(Me)         4j         69           11         H         p-         Me         Allyl         4k         69           112         H         Cy         Me         PhCHCH         4l         54	3	Н	Су	<i>i</i> -Pr	Ph	4c	(77)
OMePhCH2         OMePhCH2           6         Cl         Cy         Me         Ph <b>4f</b> (69)           7         H         Cy         Me         Me <b>4g</b> 61 (75)           8         H         p-         Me         Me <b>4h</b> 76           0MePhCH2          OMePhCH2           56           10         H         Cy         Me         CH2C(Me) <b>4j</b> 69           11         H         p-         Me         Allyl <b>4k</b> 69           OMePhCH2           12         H         Cy         Me         PhCHCH <b>4l</b> 54	4	Н	<i>h</i> ver <sup>b</sup>	Me	Ph	4d	(79)
6         Cl         Cy         Me         Ph         4f         (69)           7         H         Cy         Me         Me         4g         61(75)           8         H         p-         Me         Me         4h         76           0         OMePhCH2              56           0         OMePhCH2             56           10         H         Cy         Me         CH2C(Me)         4j         69           11         H         p-         Me         Allyl         4k         69           11         H         Cy         Me         PhCHCH         4j         54           12         H         Cy         Me         PhCHCH         4j         54	5	Н	p-	Me	Ph	4e	(65)
7         H         Cy         Me         Me         4g         61 (75)           8         H         p-         Me         Me         4h         76           0MePhCH2         OMePhCH2           56            9         H         p-         Me         ClCH2         4i         56           0MePhCH2            69           69           10         H         Cy         Me         CH2C(Me)         4j         69           11         H         p-         Me         Allyl         4k         69           0MePhCH2           10         4j         54           12         H         Cy         Me         PhCHCH         4j         54			$OMePhCH_2$				
8     H     p-     Me     Me     Me     4h     76       0MePhCH2     0MePhCH2     0MePhCH2     0MePhCH2     56       10     H     Cy     Me     CH2C(Me)     4j     69       11     H     p-     Me     Allyl     4k     69       OMePhCH2       12     H     Cy     Me     PhCHCH     4l     54	6	Cl	Су	Me	Ph	4f	(69)
OMePhCH2         Me         CICH2         4i         56           0         0MePhCH2         0MeP	7	Н	Су	Me	Me	4g	61 (75)
9         H         p-         Me         ClCH2         4i         56           OMePhCH2         0	8	Н	<i>p</i> -	Me	Me	4h	76
OMePhCH <sub>2</sub> 10 H Cy Me CH <sub>2</sub> C(Me) <b>4j</b> 69 11 H <i>p</i> - Me Allyl <b>4k</b> 69 OMePhCH <sub>2</sub> 12 H Cy Me PhCHCH <b>4l</b> 54			$OMePhCH_2$				
10         H         Cy         Me         CH2C(Me) <b>4j</b> 69           11         H         p-         Me         Allyl <b>4k</b> 69           OMePhCH2           12         H         Cy         Me         PhCHCH <b>4l</b> 54	9	Н	<i>p</i> -	Me	CICH <sub>2</sub>	<b>4</b> i	56
11 H <i>p</i> - Me Allyl <b>4k</b> 69 OMePhCH <sub>2</sub> 12 H Cy Me PhCHCH <b>4l</b> 54			$OMePhCH_2$				
OMePhCH <sub>2</sub> 12 H Cy Me PhCHCH <b>4</b> 54	10	Н	Су	Me	CH <sub>2</sub> C(Me)	4j	69
12 H Cy Me PhCHCH <b>4</b> 54	11	Н	<i>p</i> -	Me	Allyl	4k	69
			$OMePhCH_2$				
13 H Cv Me PhCHC(Me) <b>4m</b> 67	12	Н	Су	Me	PhCHCH	41	54
-,,,,	13	Н	Су	Me	PhCHC(Me)	4m	67
14 H Cy Me <i>o</i> -IPh <b>4n</b> 62	14	Н	Су	Me	<i>o</i> -IPh	4n	62

 $^a$  Yield determined for the reaction using  $R^4CO_2H$  together with  $Na_2CO_3.$  The value in parentheses for the reaction using preformed  $R^4CO_2Na.$ 

<sup>b</sup> For R<sup>2</sup>=hver, the starting amine used in the preparation of the isocyanide partner is homoveratrylamine.

We next envisioned the extension of this strategy to less focused families of acyl chlorides. When no  $\alpha$ -halogeno atoms are present, ketenimine phosphate derivatives are normally obtained (Scheme 1). The potential of these adducts has been mostly explored in various cycloaddition and electrocyclization processes towards triazoles and tetrazoles,<sup>4</sup> indolizines,<sup>11</sup> pyridines<sup>12</sup> or pyrroles.<sup>13</sup> Compared to the previous imidoyl chloride 1, the keteneimine nature of the adduct might allow a direct addition of the carboxylic acid without any added base. After letting cyclohexyl isocyanide react with *p*-chlorobenzoyl chloride under neat conditions at 60°C for 2 h, trimethyl phosphite was added at rt leading to keteneimine 5a isolated in 66% yield (by a fast chromatography on silica gel). When the latter was added to p-nitrobenzoic acid under the conditions optimized for 4a (CH<sub>3</sub>CN, 40°C, 1h) the new imido phosphate 6a was formed in a good 80% isolated yield. As keteneimines are rather sensitive to hydrolysis a one-pot procedure was preferred adding directly the carboxylic acid to the crude keteneimine leading to a slightly better 56% yield over the whole sequence (Scheme 5).



Scheme 5 Nef/Perkow/Mumm rearrangement cascade towards imido phosphate 6a

These one-pot conditions were adopted for the preparations of the various imides  $\mathbf{6}$  from acyl chlorides as displayed in Table 2.<sup>14</sup>

Table 2 Synthesis of imido phosphate derivatives 6

R <sup>1</sup> CI	1) R <sup>2</sup> -NC neat 2) P(OR <sup>3</sup> ) rt, 5 min 3) R <sup>4</sup> COC 40°C, 1	n, neat ►	R <sup>3</sup> 0_p/ R <sup>3</sup> 0_R <sup>3</sup> 0 R <sup>1</sup>	$ \begin{array}{c}     0 \\                               $	and a second	ej ej
Entry	$R^1$	R <sup>2</sup>	R <sup>3</sup>	R <sup>4</sup>	Product	Yield
						[%]
1	<i>p</i> -ClPh	Су	Me	<i>p</i> −NO₂Ph	6a	56
2	<i>p</i> -FPh	Су	Me	Ph	6b	60
3	<i>p</i> -FPh	Су	<i>i</i> -Pr	Ph	6c	57
4	EtO <sub>2</sub> C	<i>h</i> ver	<i>i</i> -Pr	Ph	6d	51
5	EtO <sub>2</sub> C	tBu	<i>i</i> -Pr	Ph	6e	44
6	<i>p</i> -FPh	Су	Me	<i>p</i> -ClPh	6f	65
7	p-	Су	Me	<i>p</i> -OMePh	6g	28
	NO <sub>2</sub> Ph				-	
8	p-	hver	Me	Allyl	6h	29
	, NO₂Ph			,		
9	p-CIPh	Cy	Me	CICH <sub>2</sub>	6i	30
10	р-	Cy	Me	CICH <sub>2</sub>	6j	52
	NO₂Ph			-		
11	p-	tBu	Me	CH₃	-	0
	NO₂Ph					
12	<i>p</i> -FPh	Су	Me	CH <sub>2</sub> CH <sub>2</sub> CH	-	0
13	EtO <sub>2</sub> C	hver	Me	CH <sub>2</sub> CH <sub>2</sub> CH	-	0

Compared to the previous Nef/Perkow/Mumm sequence, the scope of the carboxylic acids that may be successfully added in the last step is slightly more limited: if aromatic acids (Table 2, entries 1-6) give the desired imido phosphates (**6a-6f**) with the highest yields observed for aromatics substituted by electron withdrawing groups, the addition of aliphatic acids is more problematic as shown by the lack of product formation under addition of acetic acid or cyclopropanecarboxylic (Table 2, entries 11-13). However allyl and chloroacetic acids (Table 2, entries 8-10) gave imido phosphates (**6h-6j**) in moderate yields. The higher reactivity of  $\alpha$ -chloroacetic acid compared to acetic acid is consistent with the trend observed for aromatic derivatives. As observed previously the efficiency of the sequence does not show a strong dependence to the nature of the trialkyl phosphites added in the Perkow step (Table 2, entries 2-3).

In summary, we have further extended the synthetic applications of the Nef/Perkow sequence. According to the nature of the starting acyl chloride, the reaction may afford ketenimine as well as imidoyl chlorides. We have shown that both families of compounds may easily be engaged in a Mumm rearrangement leading to complex imide derivatives.<sup>15</sup> The use of the latter in further cyclizations is under study in our group.

#### Acknowledgment

We thank Paul Héry for his internship at ENSTA. We thank ENSTA ParisTech for financial support.

#### **Supporting Information**

YES (this text will be updated with links prior to publication)

#### **Primary Data**

NO (this text will be deleted prior to publication)

#### **References and Notes**

- For reviews see: (a) Dömling, A. Chem. Rev. 2006, 106, 17. (b) Dömling, A.; Wang, K.; Wang, W. Chem. Rev. 2012, 112, 3083. (c) Multicomponent Reactions in Organic Synthesis, Zhu, J.; Wang, Q.; Wang, M.-X. Eds., Wiley-VCH:Weinheim, Germany, 2014. (d) Boyarskiy, V. P. Bokach, N. A. Luzyanin, K. V. Kukushkin, V. Y. Chem. Rev., 2015, 115, 2698. (e) Varadi, A.; Palmer, T. C.; Dardashti, R. N.; Majumdar, S. Molecules, 2016, 21, 19. (f) Giustiniano, M.; Basso, A.; Mercalli, V.; Massarotti, A. Novellino, E.; Tron, G. C.; Zhu, J. Chem. Soc. Rev., 2017, 46, 1295.
- (2) Nef, J. U. Liebigs Ann. Chem. 1892, 270, 267.
- (3) For a selection of applications see (a) Ugi, I.; Fetzer, U. *Chem. Ber.* 1961, 94, 1116. (b) Chen, J. J.; Deshpande S. V. *Tetrahedron Lett.* 2003, 44, 8873. (c) Westling, M.; Smith, R.; Livinghouse, T. *J. Org. Chem.* 1986, 51, 1159. (d) Livinghouse, T. *Tetrahedron* 1999, 55, 9947. (e) Tian, W. S.; Livinghouse, T. *J. Chem. Soc., Chem. Commun.* 1989, 819.(f) El Kaim, L.; Grimaud, L.; Wagschal, S. *Synlett* 2009, 8, 1315. (g) Dos Santos, A.; El Kaim, L.; Grimaud, L.; Ronsseray, C. *Chem. Commun.* 2009, 3907. (h) Mossetti, R.; Pirali, T.; Tron, G. C.; Zhu, J. *Org. Lett.* 2010, 12, 820. (i) Shaabani, A.; Mahyari, M.; Aghaei, M.; Keshipour, S.; Ng, S. W. *Synlett* 2013, 24, 1968. For a review and the Nef isocyanide reaction: (j) La Spisa, F.; Tron, G. C.; El Kaim, L. *Synthesis* 2014, 46, 829.
- (4) Coffinier, D.; El Kaïm, L.; Grimaud, L. Org. Lett. 2009, 8, 1825.
- (5) (a) Perkow, W.; Ullerich, K.; Meyer, F. Naturwissenschaften 1952, 39, 353; Chem. Abstracts 1953, 47, 8248. (b) For a review on the Perkow reaction, see: Lichtenthaler, F. W. Chem. Rev. 1961, 61, 607. For some recent Perkow-type reactions, see: (c) Waszkuc, W.; Janecki, T. Org. Biomol. Chem. 2003, 1, 2966. (d) Tarasenko, K. V.; Gerus, I. I.; Kukhar, V. P. J. Fluorine Chem. 2007, 128, 1264. (e) Paleta, O.; Pomeisl, K.; Kafka, S.; Klasek, A.; Kubelka. V. Beilstein J. Org. Chem. 2005, 1, 17. (f) Pomeisl, K.; Kvicala, J.; Paleta, O.; Klasek, A.; Kafka, S.; Kubelka, V.; Havlicek, J.; Cejka, J. Tetrahedron 2007, 63, 10549.
- (6) Nucleophilic additions under neutral or basic conditions usually occurs on the carbonyl group leading to simple acide derivatives and recovery of the isocyanides: see for amines ref (1)
- (7) Mumm, O. Ber. Dtsch. Chem. Ges. **1910**, 43, 886.
- (8) La Spisa, F.; Tron, G. C. Tetrahedron Lett., 2014, 55, 7060.
- (9) The Perkow reaction of α-dichloroketones often gives mixture of isomeric cis and trans vinylphosphates: Borowitz, I. J.; Firstenberg, S.; Casper, E. W. R.; Crouch, R. K. J. Org. Chem. **1971**, 36, 3282.
- (10) The crystallographic data for compounds 4n can be obtained free of charge under the reference CCDC 1550094 from the Cambridge Crystallographic Data Centre at www.ccdc.cam.ac.uk/data request cif.
- (11) (a) Coffinier, D.; El Kaïm, L.; Grimaud, L. Synlett **2010**, 16, 2474. (b) Yavari, I.; Naeimabadi, M.; Hosseinpour, R.; Halvagar, M. R. Synlett **2016**, 27, 2601.
- (12) Coffinier, D.; El Kaïm, L.; Grimaud, L.; Ruijter, E.; Orru, R. V. A. Tetrahedron Lett. 2011, 52, 3023.

- (13) Yavari, I.; Ghanbari, E.; Hosseinpour, R. Helv. Chim. Acta 2014, 97, 1004.
- (14) The crystallographic data for compounds 6j can be obtained free of charge under the reference CCDC 1550095 from the Cambridge Crystallographic Data Centre at www.ccdc.cam.ac.uk/data request cif.
- (15) Nef/Perkow/Mumm Product 4a; Typical Procedure: Under argon atmosphere, a mixture of chloroacetyl chloride (80  $\mu$ L, 1.0 mmol) and cyclohexyl isocyanide (124  $\mu\text{L},$  1.0 mmol) was stirred at room temperature for 5 minutes. Then trimethyl phosphite (118  $\mu\text{L}\text{,}$  1.0 mmol) was added and the mixture was stirred at room temperature for 5 minutes to afford the imidoyl chloride intermediate. To a 1.0 M solution of benzoic acid (122 mg, 1.0 mmol) in CH<sub>3</sub>CN were added sodium carbonate (106 mg, 1.0 mmol) and the imidoyl chloride intermediate (formed in situ). The mixture was stirred at 40°C for 1 hour. The resulting mixture was dissolved in DCM and washed with water. The organic layer was extracted, dried over MgSO4, filtered and concentrated under reduced pressure. The crude product was purified by flash chromatography on silica gel (EtOAc/DCM, 10/90) to afford 4a as a yellow oil obtained in 73% yield (278 mg, 0.73 mmol). Rf: 0.59 (5/5 DCM/AcOEt). <sup>1</sup>H NMR (400 MHz, CDCl<sub>3</sub>) δ (ppm) 7.63 (d, J<sub>HH</sub> = 8.1 Hz, 2H), 7.52 (t, J<sub>HH</sub> = 7.3 Hz, 1H), 7.41 (dd, J<sub>HH</sub> = 8.1, 7.3 Hz, 2H), 5.43 (dd, J<sub>HH,HP</sub> = 3.0, 2.0 Hz, 1H), 5.22 (dd, J<sub>HH,HP</sub> = 3.0, 2.0 Hz, 1H), 4.42-4.34 (m, 1H), 3.70 (d,  $J_{HP}$  = 11.4 Hz, 6H), 2.11-2.02 (m, 2H), 1.84-1.81 (m, 4H), 1.66-1.63 (m, 1H), 1.39-1.18 (m, 3H). 13C NMR (100.6 MHz, CDCl<sub>3</sub>)  $\delta$  (ppm) 173.6, 166.8 (d,  $J_{CP}$  = 8.1 Hz), 147.7 (d, J<sub>CP</sub> = 8.1 Hz), 136.7, 132.7, 129.3, 128.7, 108.4 (d, J<sub>CP</sub> = 3.7

Hz), 58.8, 55.1 (d,  $J_{CP}$  = 6.6 Hz), 30.3, 26.2, 25.2. <sup>31</sup>P NMR (161.9 MHz, H<sub>3</sub>PO<sub>4</sub>) δ (ppm) -4.8. HRMS: calculated for C<sub>18</sub>H<sub>24</sub>NO<sub>6</sub>P 381.1341, found 381.1326. IR (neat) v (cm<sup>-1</sup>) 3033, 2960, 2936, 2859, 1707, 1659, 1631, 1450, 1329, 1280, 1187, 1044.

Nef/Perkow/Mumm Product 6a; Typical Procedure: Under argon atmosphere, a mixture of p-chlorobenzoyl chloride (128 µL, 1.0 mmol) and cyclohexyl isocyanide (124 µL, 1.0 mmol) was stirred at 60°C for 2 hours. Then trimethyl phosphite (118  $\mu L$ , 1.0 mmol) was added and the mixture was stirred at room temperature for 5 minutes to afford the keteneimine intermediate. To a 1.0 M solution of the keteneimine (formed in situ) in CH<sub>3</sub>CN was added *p*-nitrobenzoic acid (167 mg, 1.0 mmol) and the mixture was stirred at 40°C for 1 hour. The solvent was removed under reduced pressure and the crude product was purified by flash chromatography on silica gel (EtOAc/DCM, 5/95) to afford 6a as a yellow oil obtained in 56% yield (292 mg, 0.56 mmol). Rf: 0.71 (7/3 DCM/AcOEt). <sup>1</sup>H NMR (400 MHz, CDCl<sub>3</sub>) δ (ppm) 8.26 (d, J<sub>HH</sub> = 9.1 Hz, 2H), 7.67 (d, J<sub>HH</sub> = 9.1 Hz, 2H), 7.38-7.33 (m, 4H), 6.09 (d, *J*<sub>*HP*</sub> = 7.8 Hz, 1H), 3.80 (d, *J*<sub>*HP*</sub> = 11.4 Hz, 3H), 3.73-3.66 (m, 1H), 3.58 (d, J<sub>HP</sub> = 11.4 Hz, 3H), 2.15-2.06 (m, 1H), 2.01-1.92 (m, 1H), 1.77-1.72 (m, 3H), 1.55-1.44 (m, 2H), 1.09-1.04 (m, 3H). 13C NMR (100.6 MHz, CDCl<sub>3</sub>)  $\delta$  (ppm) 172.9, 171.6 (d,  $J_{CP}$  = 5.1 Hz), 150.0, 140.6, 135.7, 133.1 (d, J<sub>CP</sub> = 5.9 Hz), 129.3, 129.3, 129.1, 124.0, 77.2 (d, J<sub>CP</sub> = 4.4 Hz), 60.5, 54.9 (d,  $J_{CP}$  = 5.9 Hz), 54.5 (d,  $J_{CP}$  = 5.9 Hz), 30.4, 29.2, 26.2, 26.1, 24.8.  $^{31}\text{P}$  NMR (161.9 MHz, H\_3PO\_4)  $\delta$  (ppm) 0.3. IR (neat)  $\nu$  (cm<sup>-1</sup>) 2938, 2859, 1716, 1688, 1530, 1348, 1300, 1044, 909, 855.