

Phase-field modelling and computing for a large number of phases

Elie Bretin, Roland Denis, Jacques-Olivier Lachaud, Edouard Oudet

▶ To cite this version:

Elie Bretin, Roland Denis, Jacques-Olivier Lachaud, Edouard Oudet. Phase-field modelling and computing for a large number of phases. ESAIM: Mathematical Modelling and Numerical Analysis, 2019, 53(3), pp.805 - 832. 10.1051/m2an/2018075. hal-01628403

HAL Id: hal-01628403

https://hal.science/hal-01628403

Submitted on 3 Nov 2017

HAL is a multi-disciplinary open access archive for the deposit and dissemination of scientific research documents, whether they are published or not. The documents may come from teaching and research institutions in France or abroad, or from public or private research centers. L'archive ouverte pluridisciplinaire **HAL**, est destinée au dépôt et à la diffusion de documents scientifiques de niveau recherche, publiés ou non, émanant des établissements d'enseignement et de recherche français ou étrangers, des laboratoires publics ou privés.

Phase-field modelling and computing for a large number of phases

Élie Bretin Roland Denis Jacques-Olivier Lachaud Édouard Oudet November 3, 2017

Abstract

We propose a framework to represent a partition that evolves under mean curvature flows and volume constraints. Its principle follows a phase-field representation for each region of the partition, as well as classical Allen-Cahn equations for its evolution. We focus on the evolution and on the optimization of problems involving high resolution data with many regions in the partition.

In this context, standard phase-field approaches require a lot of memory (one image per region) and computation timings increase at least as fast as the number of regions. We propose a more efficient storage strategy with a dedicated multi-image representation that retains only significant phase field values at each discretization point. We show that this strategy alone is unfortunately inefficient with classical phase field models. This is due to non local terms and low convergence rate. We therefore introduce and analyze an improved phase field model that localizes each phase field around its associated region, and which fully benefits of our storage strategy.

To demonstrate the efficiency of the new multiphase field framework, we apply it to the famous 3D honeycomb problem and the conjecture of Weaire-Phelan's tiling.

1 Introduction

This paper is concerned by the numerical approximation of an evolving Q-partition $\Omega(\mathbf{t})$ following a normal velocity law given by a conserved multi-mean curvature flow. Recall that a Q-partition $\Omega = \{\Omega_1, \Omega_2, \dots, \Omega_N\}$ satisfies for $i \neq j$,

$$\cup_{i=1}^{N} \Omega_i = Q, \quad \text{ and } \quad |\Omega_i^{\circ} \cap \Omega_j^{\circ}| = 0, \quad \forall (i,j) \in \{1,2,\ldots,N\}^2.$$

The evolution of the partition Ω can be obtained as the L^2 -gradient flow (with additional volume constraint) of a multiphase perimeter

$$\mathbf{P}(\mathbf{\Omega}) = \sum_{i,j=1}^{N} \int_{\Gamma_{i,j}} 1 d\sigma = \sum_{i=1}^{N} \int_{\partial \Omega_{i}} 1 d\sigma,$$

where $\Gamma_{i,j} = \partial \Omega_i \cap \partial \Omega_j$. In particular, the classical physical theory [33, 40] states that this evolution must follow at least two rules:

(1) At every point $x \in \Gamma_{i,j}$ which is not a junction point between three of more interfaces, the normal velocity $V_{i,j}$ of the interface $\Gamma_{i,j}$ is proportional to its mean curvature $H_{i,j}$:

$$V_{i,j}(x) = \sigma_{i,j} H_{i,j}(x)$$
 a.e. $x \in \Gamma_{i,j}$,

where $\sigma_{i,j}$ correspond to the surface tension coefficients. We assume in this study that all $\sigma_{i,j}$ are equal to one.

(2) The Herring's angle condition holds at every triple junction, e.g. if x is a junction point between phases i, j and k then

$$\sigma_{i,j}n_{i,j} + \sigma_{j,k}n_{j,k} + \sigma_{k,i}n_{k,i} = 0,$$

where $n_{i,j}$ denotes the unit normal at x to $\Gamma_{i,j}$, pointing from Ω_i to Ω_j .

Additionally, we assume that the volume of each phase Ω_i is conserved during the evolution, i.e.

$$\frac{d}{dt}\operatorname{Vol}(\Omega_i) = \frac{d}{dt}\int_{\Omega_i} 1dx = 0, \text{ for all } i \in \{1, 2, \dots, N\}.$$

There is a vast literature on numerical methods for the approximation of mean curvature flows. The methods can be roughly classified into the following four categories (some of them are exhaustively reviewed and compared in [22]): parametric methods [23, 6], level set methods [43, 41, 42, 25, 19], convolution/thresholding BMO type algorithms [10, 34, 46, 24] and phase field approximations [38, 17].

The main goal of this work is to propose an efficient and accurate numerical phase field model [38, 17] of conserved multi-mean curvature flow in the case of a great number of phases N. More precisely, we will see that classical approaches lead to some instability issues which can be explained by using standard formal asymptotic expansion [14, 45, 8, 36, 29]. In particular, we will see that the classical phase field method has a precision of order 1 only. We will improve the accuracy of this numerical model by proposing a new version of order 2.

1.1 Classical phase field models

We first introduce the special case N=2. Let us consider an evolution set $\Omega(t)$ with a normal velocity law given by

$$V_n = H$$
.

As previously, H denotes the mean curvature of the interface and this evolution can also be obtained as the L^2 -gradient flow of the perimeter

$$P(\Omega) = \int_{\partial \Omega} 1 d\sigma.$$

The concept of the phase field method consists to approximate the perimeter by the Cahn Hilliard's energy [15], defined for all function $u \in H^1(Q, \mathbb{R})$, by

$$P_{\varepsilon}(u) = \int_{\mathcal{Q}} \left(\varepsilon \frac{|\nabla u|^2}{2} + \frac{1}{\varepsilon} W(u) \right) dx, \tag{1}$$

where ε is a small approximation parameter and W is a double well potential assumed to be $W(s) = \frac{1}{2}s^2(1-s)^2$ in this work. Notice that Modica and Mortola [38] proved that P_{ε} converges to $c_W \overline{P}$ in the sense of the Γ -convergence for the L^1 topology, where the constant $c_W = \int_0^1 \sqrt{2W(s)} ds$ and where

$$\overline{P}(u) = \begin{cases} |Du| & \text{if } u \in BV(Q, \{0, 1\}), \\ +\infty & \text{otherwise.} \end{cases}$$

Here, $|Du|(\Omega)$ denotes the total variation of a function $u \in BV(\Omega)$ (see [4]) and is defined by

$$|Du|(\Omega) = \int_{\Omega} |Du| = \sup \left\{ \int_{\Omega} u \operatorname{div} g dx; \quad g \in C_0^1(\Omega, \mathbb{R}^n), \quad |g| \le 1 \right\}.$$

In particular, when Ω is a set with finite perimeter [4, 37], the characteristic function 1_{Ω} of Ω satisfies $\overline{P}(1_{\Omega}) = P(\Omega)$. More precisely, Modica and Mortola show that 1_{Ω} can be approximated by the sequence $u^{\varepsilon}(x) = q\left(\frac{\operatorname{dist}(x,\Omega)}{\varepsilon}\right)$ which satisfies

$$\lim_{\varepsilon \to 0} P_{\varepsilon}(u^{\varepsilon}) = c_W P(\Omega).$$

Here, $\operatorname{dist}(x,\Omega)$ is the signed distance function to Ω and q is the profile function associated to the potential W which is defined by

$$q = \underset{p}{\operatorname{argmin}} \left\{ \int_{\mathbb{R}} \sqrt{W(p(s))} |p'(s)| ds; p(-\infty) = 1, p(0) = 1/2, p(+\infty) = 0 \right\},$$

where p ranges over all Lipschitz continuous functions $p:\mathbb{R}\to\mathbb{R}$. It is a well-known fact that

$$q'(s) = -\sqrt{2W(q(s))}$$
 and $q''(s) = W'(q(s))$, for all $s \in \mathbb{R}$,

which implies that $q(s) = (1 - \tanh(s))/2$ in the case of the standard double well potential $W(s) = \frac{1}{2}s^2(1-s)^2$.

The classical Allen Cahn equation [2], obtained as the L^2 -gradient flow of P_{ε} , reads

$$u_t = \Delta u - \frac{1}{\varepsilon^2} W'(u).$$

Note that existence, uniqueness, and a comparison principle have been established for this equation (see for example chapters 14 and 15 in [3]).

A smooth mean curvature flow $\Omega(t)$ can then be approximated by

$$\Omega^{\varepsilon}(t) = \left\{ x \in \mathbb{R}^d; u^{\varepsilon}(x, t) \ge \frac{1}{2} \right\}$$

where u^{ε} is the solution of the Allen Cahn equation with the following initial condition

$$u^{\varepsilon}(x,0) = q\left(\frac{\operatorname{dist}(x,\Omega(0))}{\varepsilon}\right).$$

Notice that standard formal asymptotic expansion [14, 45] of u^{ε} near the interfaces shows that u^{ε} is quadratically closed to the optimal profile, i.e

$$u^{\varepsilon}(x,t) = q\left(\frac{\operatorname{dist}(x,\Omega^{\varepsilon})}{\varepsilon}\right) + O(\varepsilon^{2}),$$

with associated normal velocity V^{ε} satisfying

$$V^{\varepsilon} = H + O(\varepsilon^2).$$

More rigorously, the convergence of $\partial\Omega^{\varepsilon}(t)$ to $\partial\Omega(t)$ has been proved for smooth motions by [17, 21, 9] with an optimal convergence rate about $O(\varepsilon^2 |\log \varepsilon|^2)$.

The case of multiphase system N > 2 is very similar. The multi-perimeter **P** can be approximated by the multi Cahn-Hilliard energy defined for all $\mathbf{u} = (u_1, u_2, \dots, u_N)$ by

$$\mathbf{P}_{\varepsilon}(\mathbf{u}) = \begin{cases} \frac{1}{2} \sum_{i=1}^{N} \int_{Q} \left(\varepsilon \frac{|\nabla u_{i}|^{2}}{2} + \frac{1}{\varepsilon} W(u_{i}) \right) dx, & \text{if } \sum_{i=1}^{N} u_{i} = 1, \\ +\infty & \text{otherwise.} \end{cases}$$

Notice that if \mathbf{u}^{ε} is a sequence satisfying $\liminf P_{\varepsilon}(\mathbf{u}^{\varepsilon}) < \infty$, then Modica-Mortola's result proves that $\mathbf{u}^{\varepsilon} \to \mathbf{u} = (1_{\Omega_1}, 1_{\Omega_2}, \dots, 1_{\Omega_N})$, and the constraint $\sum_{i=1}^N u_i = 1$ ensures that $\mathbf{\Omega} = \{\Omega_1, \Omega_2, \dots, \Omega_N\}$ is a partition of Q.

The Γ -convergence of \mathbf{P}_{ε} to $c_W \mathbf{P}$ is also established in [44]. More general Γ -convergence results in the case of non uniform surface tension $\sigma_{i,j}$ is obtained in [5, 13]. Note also that phase field models that handle the case of anisotropic surface tension are introduced and analyzed in [30, 29].

The L^2 -gradient flow of \mathbf{P}_{ε} translates into the following Allen Cahn system

$$\partial_t u_i(x,t) = \Delta u_i(x,t) - \frac{1}{\varepsilon^2} W'(u_i) + \lambda(x,t), \quad \forall i = 1,\dots, N,$$

where the Lagrange multiplier λ is defined by the partition constraints $\sum_{j=1}^{N} u_j = 1$ and is explicitly computed by the formula

$$\lambda = \frac{1}{N} \sum_{i=1}^{N} \frac{1}{\varepsilon} W'(u_i).$$

More precisely, sharp interface limit derived for instance in [29], shows that, at least formally, the solution \mathbf{u}^{ε} expands near the interface $\Gamma_{i,j}$ as

$$\begin{cases} u_i^\varepsilon &= q\left(\frac{\operatorname{dist}(x,\Omega_i^\varepsilon)}{\varepsilon}\right) + O(\varepsilon^2), \\ u_j^\varepsilon &= 1 - q\left(\frac{\operatorname{dist}(x,\Omega_i^\varepsilon)}{\varepsilon}\right) + O(\varepsilon^2), \\ u_k^\varepsilon &= O(\varepsilon^2), \text{ for k } \in \{1,2,\dots,N\} \setminus \{i,j\}, \end{cases}$$

with associated normal velocity law $V_{i,j}^{\varepsilon}$ satisfying

$$V_{i,j}^{\varepsilon} = H_{i,j} + O(\varepsilon^2).$$

Then we obtained that this phase model if formally of order two with respect to ε .

The case with additional volume constraints is similar. Having in mind the approximation $\operatorname{Vol}(\Omega_i) \simeq \int_O u_i dx$, the volume constraint on phase Ω_i can be approximated on phase field function u_i by

$$\frac{d}{dt}\left(\int_{Q}u_{i}dx\right)=0.$$

Then, the constrained- L^2 -gradient flow of P_{ε} reads as

$$\partial_t u_i(x,t) = \Delta u_i(x,t) - \frac{1}{\varepsilon^2} W'(u_i) + \lambda(x,t) + \mu_i(t) \sqrt{2W(u_i)}, \quad \text{for all } i \in \{1,2,\dots,N\},$$
 (2)

where $\mu_i \sqrt{2W(u_i)}$ is the Lagrange multiplier associated to the volume constraint $\frac{d}{dt} \int_Q u_i dx = 0$.

Remark 1.1. Although it is more natural to use a Lagrange multiplier on the form μ_i instead of $\mu_i \sqrt{2W(u_i)}$, our motivation follows the case of conserved mean curvature flow where it is proved [12, 1] that using a Lagrange multiplier on the form $\sqrt{2W(u)}\mu(t)$ instead of $\mu(t)$ leads to a conservation of the volume with an error of order $O(\varepsilon^2)$ instead of $O(\varepsilon)$.

Moreover, in the case of periodic or Neumann boundary conditions on ∂Q , all these Lagrange multipliers become explicit and can be identified as

$$\mu_i = \frac{1}{\int_Q \sqrt{2W(u_i)} dx} \left[\frac{1}{\varepsilon^2} \int_Q W'(u_i) dx - \Lambda \right],$$

and

$$\lambda = \frac{1}{N} \sum_{i=1}^{N} \frac{1}{\varepsilon^2} \left[W'(u_i) - \frac{\int_Q W'(u_i) dx}{\int_Q \sqrt{2W(u_i)} dx} \sqrt{2W(u_i)} \right] + \frac{1}{N} \sum_{i=1}^{N} \frac{\sqrt{2W(u_i)}}{\int_\Omega \sqrt{2W(u_i)} dx} \Lambda.$$

Here $\Lambda = \int_Q \lambda dx$ is a free parameter that is the consequence of the non independence of the constraints that regions do not mix and that regions have fixed volume. In practice, we do not observe any influence on the choice of Λ with respect to the stability and the efficiency in our numerical experiments. We then take $\Lambda = 0$.

1.2 Computational complexity and limitation of standard phase field models

Recall that we have in mind applications which involve hundreds of phases on a three-dimensional spatial domain discretized with 1024^3 points. In that case, storing one phase field function u_i (in double-precision floating-point format) in all the computation box requires 8 GiB of memory. Simulating the evolution of partition with more than a few phases becomes nearly impossible on an average computation server. We then need to use an adapted storage strategy. As pointed previously by many works (see e.g. [32], [49] and [48]), the phase-field function u_i is expected of the form

$$u_i(x) \simeq q\left(\frac{\operatorname{dist}(x,\Omega_i)}{\varepsilon}\right) \simeq 1_{\Omega_i}(x),$$
 (3)

and vanishes far away from its support set Ω_i . It appears then reasonable to save memory and computational time outside of this localized area.

Unfortunately, the previous classical phase field model leads to an insufficiently accurate approximation (3), which does not vanish enough far away from the interfaces. Therefore, a storage strategy based on storing non-null parts is not effective with this model. As an illustration, we plot on figure 1 a numerical experiment obtained on a two-dimensional domain with nine phases. We can then observe that the phase u_1 can be negative and that a non negligible part of its mass is located on every interface and every multiple junction. More precisely, the magnitude of this badly localized part is about 10^{-3} . It corresponds to the same order as ε , that is equals to 1/256 in this numerical experiment. In particular, it suggests a phase field model of order 1 only. Other phases show the same behavior.

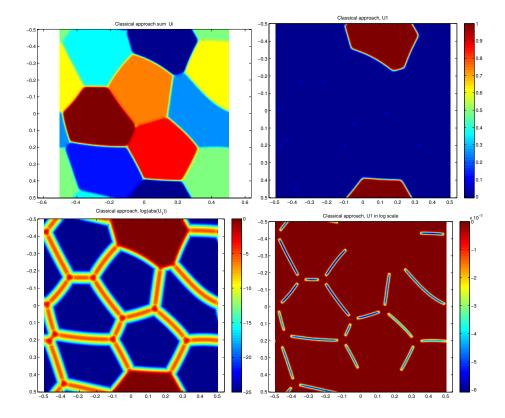


Figure 1: Example of numerical experiment using the classical phase field model with 9 phases and $\varepsilon = 1/256$; At a given time t, **up left**: the function $\sum_i iu_i$ where each color matches to a phase; **up right**: the first phase u_1 ; **down left**: the logarithm of the absolute value of u_1 , i.e $\log(|u_1|)$, where a contribution of magnitude $O(\varepsilon)$ is localized one every interface $\Gamma_{i,j}$; **down Right**: the negative part of u_1 , i.e $\min(u_1, 0)$, which appears of magnitude $O(\varepsilon)$.

In order to find the origin of this bad localization of the mass, we derive in section 2 an asymptotic expansion of the solution \mathbf{u}^{ε} . In particular, we observe that near an interface $\Gamma_{i,j}$, \mathbf{u}^{ε} is in fact expected of the form

$$\begin{cases} u_i^{\varepsilon} &= q\left(\frac{\operatorname{dist}(x,\Omega_i^{\varepsilon})}{\varepsilon}\right) + O(\varepsilon), \\ u_j^{\varepsilon} &= 1 - q\left(\frac{\operatorname{dist}(x,\Omega_i^{\varepsilon})}{\varepsilon}\right) + O(\varepsilon), \\ u_k^{\varepsilon} &= O(\varepsilon), \text{ for } k \in \{1,2,\dots,N\} \setminus \{i,j\}. \end{cases}$$

A direct consequence of this result is that a quantity of size $O(\varepsilon)$ of the mass of u_i may be localized outside of the set Ω_i , which raises some instability issues when the number of the phase becomes large.

1.3 A new and more accurate phase field model

We shall now improve the accuracy of the previous phase field model. The idea is to modify the form of the Lagrange multiplier λ in order to co-localize its effect with the interface of the current phase-field

function. Following the same idea as [12], we propose to replace λ by $\lambda \sqrt{2W(u_i)}$, which leads to this new slightly modified phase field model:

$$\partial_t u_i(x,t) = \Delta u_i(x,t) - \frac{1}{s^2} W'(u_i) + \lambda(x,t) \sqrt{2W(u_i)} + \mu_i(t) \sqrt{2W(u_i)}, \tag{4}$$

where λ and μ_i are defined accordingly to the following constraints:

$$\frac{d}{dt} \int_{Q} u_i dx = 0, \quad \sum_{j=1}^{N} u_j = 1.$$

As previously, straightforward computations show that λ and μ_i can be obtained as

$$\mu_i = \frac{\frac{1}{\varepsilon^2} \int_Q W'(u_i) dx}{\int_Q \sqrt{2W(u_i)} dx} - \frac{\overline{\lambda}_i}{\int_Q \sqrt{2W(u_i)} dx}$$
 (5)

and

$$\lambda = \frac{\sum_{j=1}^{N} \left[\frac{1}{\varepsilon^2} W'(u_j) - \mu_j \sqrt{2W(u_j)} \right]}{\sum_{j=1}^{N} \sqrt{2W(u_j)}}.$$
 (6)

Here $\overline{\lambda}_i = \int_Q \lambda(x,t) \sqrt{2W(u_i)} dx$ and the vector $\overline{\lambda} = (\overline{\lambda_1}, \overline{\lambda_2}, \dots, \overline{\lambda_N})$ can be computed as the solution of the linear system

$$(\mathrm{Id} - A)\overline{\lambda} = b,$$

where

$$A_{i,j} = \left[\int_Q \frac{\sqrt{2W(u_i)}\sqrt{2W(u_j)}/\int_Q \sqrt{2W(u_j)}dx}{\sum_{k=1}^N \sqrt{2W(u_k)}} dx \right]$$

and

$$b_{i} = \int_{Q} \left(\frac{\frac{1}{\varepsilon^{2}} \sum_{k=1}^{N} \left[W'(u_{k}) - \frac{\int_{Q} W'(u_{k}) dx}{\int_{Q} \sqrt{2W(u_{k})} dx} \sqrt{2W(u_{k})} \right]}{\sum_{k=1}^{N} \sqrt{2W(u_{k})}} \sqrt{2W(u_{i})} \right) dx.$$

Notice that a numerical experiment similar to figure 1 is plotted in figure 2 using this new slight variant of the classical phase field model. We now clearly observe that the mass of each phase u_i is well localized in the set Ω_i . Moreover, the magnitude of the negative part is now about 10^{-6} which corresponds to the size of ε^2 . Thus, this model presents better properties of localization which is of crucial interest from a practical point of view as it is detailed in the next sections. To estimate the order of precision of this phase field model, we also derive an asymptotic expansion of its solution. In particular, we will see, at least formally, that \mathbf{u}^{ε} is now expected near interface $\Gamma_{i,j}$ to be of the form

$$\begin{cases} u_i^\varepsilon &= q\left(\frac{\operatorname{dist}(x,\Omega_i^\varepsilon)}{\varepsilon}\right) + O(\varepsilon^2), \\ u_j^\varepsilon &= 1 - q\left(\frac{\operatorname{dist}(x,\Omega_i^\varepsilon)}{\varepsilon}\right) + O(\varepsilon^2), \\ u_k^\varepsilon &= O(\varepsilon^2), \text{ for } \mathbf{k} \ \in \{1,2,\dots,N\} \setminus \{i,j\}. \end{cases}$$

In particular, this experiment confirms the previous observations: this new model induces a quantity of size $O(\varepsilon^2)$ only of the mass of u_i that may lie outside of the set Ω_i . With this new model, the memory storage strategy allows us to perform numerical phase field experiment with more than hundred phases in 3D and with a resolution grid of size 1024^3 on an average calculation server as it is illustrated below.

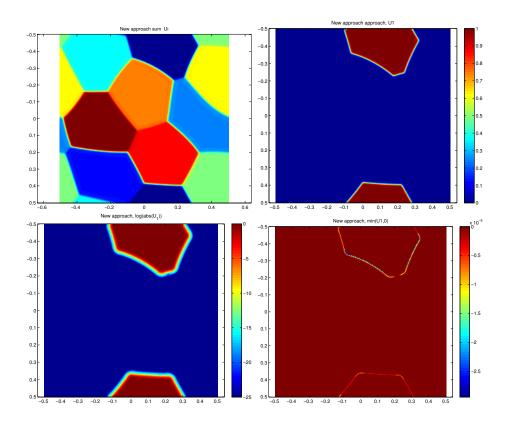


Figure 2: Example of numerical experiment using our new proposed variant of the multiphase field model (4) with 9 phases and $\varepsilon = 1/256$; At a given time t: **Up left**: the function $\sum_i i \ u_i$ where each color localizes each phase; **Up right**: the first phase u_1 . **Down left**: the logarithm of the absolute value of u_1 , i.e $log(abs(u_1))$. **Down Right**: the negative part of u_1 i.e $min(u_1, 0)$ which appears now of magnitude $O(\varepsilon^2)$

1.4 Outline of the paper

The section 2 is devoted to the formal asymptotic expansion of the two phase field models introduced above. Section 3 presents the numerical scheme while Section 4 details its implementation (compressed storage technique, algorithm details, interfaces extraction and refinement). Finally, the section 5 presents numerical experiments, where some examples in 2D and 3D involving more than a thousand of phases are computed. The classical 2D and 3D honeycomb problem is addressed numerically as a testbed for our multiphase model.

2 Formal asymptotic expansion of the two phase field model

This section concerns the asymptotic expansion of the solution of the two phase field models:

• The classical one

$$\partial_t u_i(x,t) = \Delta u_i(x,t) - \frac{1}{\varepsilon^2} W'(u_i) + \lambda(x,t) + \mu_i(t) \sqrt{2W(u_i)}.$$

• The modified approach

$$\partial_t u_i(x,t) = \Delta u_i(x,t) - \frac{1}{\varepsilon^2} W'(u_i) + \lambda(x,t) \sqrt{2W(u_i)} + \mu_i(t) \sqrt{2W(u_i)}.$$

We follow the method of matched asymptotic expansions proposed in [14, 45, 8, 36] around the interface $\Gamma_{i,j}$.

Outer expansion: we assume that the so-called outer expansion of u_i^{ε} , i.e. the expansion far from the front $\Gamma_{i,j}$, is of the form

$$u_i^{\varepsilon}(x,t) = u_i^0(x,t) + \varepsilon u_i^1(x,t) + O(\varepsilon^2)$$
, for all $i \in \{1, 2, \dots, N\}$.

In particular, analogously to [36], it is not difficult to see that

$$u_i^0(x,t) = \begin{cases} 1 & \text{if } x \in \Omega_i(t) \\ 0 & \text{otherwise} \end{cases}, \quad u_j^0(x,t) = \begin{cases} 0 & \text{if } x \in \Omega_i(t) \\ 1 & \text{otherwise} \end{cases}$$

and

$$u_i^1=u_j^1=u_k^0=u_k^1=0, \text{for all } k\in\{1,2,\dots,N\}\setminus\{i,j\}.$$

Inner expansion: in a small neighborhood of $\Gamma_{i,j}$, we define the stretched normal distance to the front,

$$z = \frac{d_i(x,t)}{\varepsilon},$$

were $d_i(x,t)$ denotes the signed distance to $\Omega_i(t) = \{x \in Q, u_i^{\varepsilon}(x,t) \geq \frac{1}{2}\}$ such that $d_i(x,t) < 0$ in $\Omega_i(t)$. We then focus on inner expansions of $u_i^{\varepsilon}(x,t)$, $\lambda^{\varepsilon}(x,t)$ i.e. expansions close to the front, of the form

$$u_i^\varepsilon(x,t) = U_i^\varepsilon(z,x,t) = U_i^0(z,x,t) + \varepsilon U_i^1(z,x,t) + O(\varepsilon^2), \text{ for all } i \in \{1,2,\dots,N\}.$$

Additionally, we consider inner expansion of λ^{ε}

$$\lambda^{\varepsilon}(x,t) = \Lambda^{\varepsilon}(z,x,t) = \varepsilon^{-2}\Lambda^{-2}(z,x,t) + \varepsilon^{-1}\Lambda^{-1}(z,x,t) + 0(1).$$

Moreover, we make the Ansatz that

$$\mu_i^{\varepsilon}(t) = \varepsilon^{-1} M_i^{-1}(t) + M_i^0 + \varepsilon M_i^1 + O(\varepsilon^2).$$

Let us also define a unit normal m_i to $\Gamma_{i,j}$ and the normal velocity $V_{i,j}^{\varepsilon}$ to the front as

$$V_{i,j}^{\varepsilon} = -\partial_t d_i(x,t) = V_{i,j}^0 + \varepsilon V_{i,j}^1 + O(\varepsilon^2), \quad m_i = \nabla d_i(x,t), \qquad x \in \Gamma_{i,j},$$

where ∇ refers to spatial derivation only (the same holds for further derivation operators used in the sequel). Following [45, 36] we assume that $U_i^{\varepsilon}(z, x, t)$ does not change when x varies in the normal direction of $\Gamma_{i,j}$ with z held fixed, or equivalently $\nabla_x U_i^{\varepsilon} \cdot m = 0$. This is equivalent to requiring that the

blow-up with respect to the parameter ε is coherent with the flow. Following [45, 36], it is easily seen that

$$\begin{cases} \nabla u_i^{\varepsilon} &= \nabla_x U_i^{\varepsilon} + \varepsilon^{-1} m_i \partial_z U_i^{\varepsilon}, \\ \Delta u_i^{\varepsilon} &= \Delta_x U_i^{\varepsilon} + \varepsilon^{-1} \Delta d_i \ \partial_z U_i^{\varepsilon} + \varepsilon^{-2} \partial_{zz}^2 U_i^{\varepsilon}, \\ \partial_t u_i^{\varepsilon} &= \partial_t U_i^{\varepsilon} - \varepsilon^{-1} V_{i,j}^{\varepsilon} \partial_z U_i^{\varepsilon}. \end{cases}$$

Also recall that in a sufficiently small neighborhood of $\Gamma_{i,j}$, according to Lemma 14.17 in [31], we have

$$\Delta d_i(x,t) = \sum_{k=1}^{n-1} \frac{\kappa_k(\pi(x))}{1 + \kappa_k(\pi(x))d_i(x,t)} = \sum_{k=1}^{n-1} \frac{\kappa_k(\pi(x))}{1 + \kappa_k(\pi(x))\varepsilon z}$$

where $\pi(x)$ is the projection of x on $\Gamma_{i,j}$, and κ_k are the principal curvatures on $\Gamma_{i,j}$. In particular this implies that

$$\Delta d_i(x,t) = H_{i,j} - \varepsilon z ||A_{i,j}||^2 + O(\varepsilon^2),$$

where $H_{i,j}$ and $||A_{i,j}||^2$ denote, respectively, the mean curvature and the squared 2-norm of the second fundamental form on $\Gamma_{i,j}$ at $\pi(x)$.

Matching conditions: the matching conditions which connect outer and inner expansion (see [36] for more details) imply in particular that

$$\lim_{z \to +\infty} U_i^0(z, x, t) = 0, \lim_{z \to -\infty} U_i^0(z, x, t) = 1, \quad \lim_{z \to \pm \infty} U_i^1(z, x, t) = 0,$$

$$\lim_{z \to +\infty} U_j^0(z, x, t) = 1, \lim_{z \to -\infty} U_j^0(z, x, t) = 0, \quad \lim_{z \to \pm \infty} U_j^1(z, x, t) = 0,$$

and

$$\lim_{z \to +\infty} U_k^0(z, x, t) = \lim_{z \to +\infty} U_k^1(z, x, t) = 0, \text{ for all } k \in \{1, 2, \dots, N\} \setminus \{i, j\}.$$

2.1 Classical model and inner expansion

We first consider the phase field model

$$\partial_t u_i(x,t) = \Delta u_i(x,t) - \frac{1}{c^2} W'(u_i) + \lambda(x,t) + \mu_i \sqrt{2W(u_i)}.$$

The first order in ε^{-2} reads for all $k \in \{1, 2, ..., N\}$ as

$$\partial_{zz}^{2} U_{k}^{0} - W'(U_{k}^{0}) + \Lambda^{-2} = 0.$$

Notice that by adding the boundary conditions obtained from the matching conditions, and using $U_i^0(0, x, t) = 1/2$, we have

$$U_i^0(z,x,t) = q(z), \quad U_i^0(z,x,t) = q(-z), \quad U_k^0(z,x,t) = 0 \text{ and } \Lambda^{-2} = 0.$$

Moreover, the second order in ε^{-1} shows that for all $k \in \{1, 2, \dots, N\}$,

$$V_{i,j}\partial_z U_k^0 = \left[\partial_{zz}^2 U_k^1 - W''(U_k^0) U_k^1 + H_{i,j}\partial_z U_k^0\right] + M_k^{-1} \sqrt{2W(U_k^0)} + \Lambda^{-1}.$$

In particular, the cases k = i and k = j read respectively

$$V_{i,j}^{0}q'(z) = \left(\partial_{zz}^{2}U_{i}^{1} - W''(q(z))U_{i}^{1}\right) + q'(z)H_{i,j} - M_{i}^{-1}q'(z) + \Lambda^{-1},$$

and

$$-V_{i,j}^0 q'(z) = \left(\partial_{zz}^2 U_j^1 - W''(q(z))U_j^1\right) - q'(z)H_{i,j} - M_j^{-1}q'(z) + \Lambda^{-1}.$$

It follows that

$$2V_{i,j}^0q'(z) = \left(\partial_{zz}^2U_i^1 - W''(q(z))U_i^1\right) - \left(\partial_{zz}^2U_j^1 - W''(q(z))U_j^1\right) + 2q'(z)H_{i,j} - (M_i^{-1} - M_j^{-1})q'(z).$$

Multiplying the last equation by q' and integrating over \mathbb{R} leads to

$$V_{i,j}^0 = H_{i,j} - \frac{1}{2}(M_i^{-1} - M_j^{-1}).$$

Indeed, remark that

$$\int_{\mathbb{R}} \left(\partial_{zz}^{2} U_{i}^{1} - W''(q(z)) U_{i}^{1} \right) q'(z) dz = 0,$$

as

$$\int_{\mathbb{R}} \left(W''(q(z))U_i^1 \right) q'(z)dz = \int_{\mathbb{R}} \left(W'(q(z))' U_i^1 dz = -\int_{\mathbb{R}} W'(q(z))\partial_z(U_i^1)dz, \right.$$
$$= -\int_{\mathbb{R}} q''(z)\partial_z(U_i^1)dz = \int_{\mathbb{R}} q'(z)\partial_{zz}^2(U_i^1)dz,$$

and where we use the matching conditions: $\lim_{z\to\pm\infty} U_i^1(z,x,t) = 0$.

Moreover, the Lagrange multiplier Λ^{-1} satisfies

$$\int_{\mathbb{R}} \Lambda^{-1}(z, x, t) q'(z) dz = c_W \frac{M_j^{-1} + M_i^{-1}}{2},$$

where $c_W = \int_{\mathbb{R}} (q'(s))^2 ds = \int_0^1 \sqrt{2W(s)} ds$. This shows that there exists a profile η such as Λ^{-1} equals to

$$\Lambda^{-1}(z,x,t) = \frac{1}{2}(M_j^{-1} + M_i^{-1}) \ \eta(z).$$

We then obtain that each U_k^1 can be defined as the solution of the system

$$\begin{cases} \left(\partial_{zz}^2 U_i^1 - W''(q(z)) U_i^1\right) = \frac{1}{2} (M_j^{-1} + M_i^{-1}) \left(q'(z) - \eta(z)\right), \\ \left(\partial_{zz}^2 U_j^1 - W''(q(z)) U_j^1\right) = \frac{1}{2} (M_j^{-1} + M_i^{-1}) \left(q'(z) - \eta(z)\right), \\ \left(\partial_{zz}^2 U_k^1 - W'(U_k^1)\right) = \frac{1}{2} (M_j^{-1} + M_i^{-1}) \eta(z), \text{ if } k \in \{1, 2, \dots, N\} \setminus \{i, j\}. \end{cases}$$

with additional Dirichlet boundary conditions at $z \to \pm \infty$. Notice also that we have the additional constraint $\sum_{k=1}^{N} U_k^1 = 0$, which shows that U_k^1 cannot vanished for all k as soon as $M_j^{-1} + M_i^{-1} \neq 0$. In particular, on the neighborhood of the interface $\Gamma_{i,j}$, the solution \mathbf{u} of the phase field model is expected of the form

$$\begin{cases} u_i^\varepsilon(x,t) = q\left(\frac{\operatorname{dist}(x,\Omega_i)}{\varepsilon}\right) + O(\varepsilon), \\ u_j^\varepsilon(x,t) = 1 - q\left(\frac{\operatorname{dist}(x,\Omega_i)}{\varepsilon}\right) + O(\varepsilon), \\ u_k^\varepsilon(x,t) = +O(\varepsilon), \text{for all } k \in \{1,2,\dots,N\} \setminus \{i,j\}, \end{cases}$$

if $M_i^{-1} + M_i^{-1} \neq 0$, and

$$\begin{cases} u_i^\varepsilon(x,t) = q\left(\frac{\operatorname{dist}(x,\Omega_i)}{\varepsilon}\right) + O(\varepsilon^2), \\ u_j^\varepsilon(x,t) = 1 - q\left(\frac{\operatorname{dist}(x,\Omega_i)}{\varepsilon}\right) + O(\varepsilon^2), \\ u_k^\varepsilon(x,t) = + O(\varepsilon^2), \text{for all } k \in \{1,2,\dots,N\} \setminus \{i,j\}, \end{cases}$$

if $M_j^{-1} + M_i^{-1} = 0$. Finally, the classical phase field model admits an order of convergence about $O(\varepsilon)$ only.

2.2 Modified model and inner expansion

We now consider the phase field model

$$\partial_t u_i(x,t) = \Delta u_i(x,t) - \frac{1}{\varepsilon^2} W'(u_i) + \lambda(x,t) \sqrt{2W(u_i)} + \mu_i(t) \sqrt{2W(u_i)}.$$

As previously, the first order in ε^{-2} reads for all $k \in \{1, 2, \dots, N\}$ as

$$\partial_{zz}^{2} U_{k}^{0} - W'(U_{k}^{0}) + \Lambda^{-2} = 0,$$

which leads to (with additional boundary conditions)

$$U_i^0(z,x,t) = q(z), \quad U_j^0(z,x,t) = q(-z), \quad U_k^0(z,x,t) = 0 \quad \text{and} \quad \Lambda^{-2} = 0.$$

Moreover, the second order in ε^{-1} shows that for all $k \in \{1, 2, \dots, N\}$,

$$V_{i,j}\partial_z U_k^0 = \left[\partial_{zz}^2 U_k^1 - W''(U_k^0) U_k^1 + H_{i,j} \partial_z U_k^0 \right] + M_k^{-1} \sqrt{2W(U_k^0)} + \Lambda^{-1} \sqrt{2W(U_k^0)}.$$

In particular, using

$$V_{i,j}^0 q'(z) = \left(\partial_{zz}^2 U_i^1 - W''(q(z)) U_i^1 \right) + q'(z) H_{i,j} - M_i^{-1} q'(z) - \Lambda^{-1} q'(z)$$

and

$$-V_{i,j}^0 q'(z) = \left(\partial_{zz}^2 U_j^1 - W''(q(z))U_j^1\right) - q'(z)H_{i,j} - M_j^{-1}q'(z) - \Lambda^{-1}q'(z)$$

implies the following equation:

$$2V_{i,j}^0q'(z) = \left(\partial_{zz}^2U_i^1 - W''(q(z))U_i^1\right) - \left(\partial_{zz}^2U_j^1 - W''(q(z))U_j^1\right) + 2q'(z)H_{i,j} - (M_i^{-1} - M_j^{-1})q'(z).$$

Multiplying the last equation by q' and integrating over \mathbb{R} shows that

$$V_{i,j}^0 = H_{i,j} - \frac{1}{2}(M_i^{-1} - M_j^{-1}).$$

The Lagrange multiplier Λ^{-1} satisfies

$$\int_{\mathbb{R}} \Lambda^{-1}(z, x, t) q'(z) dz = c_W(M_j^{-1} + M_i^{-1})/2,$$

and is still expected on the form

$$\Lambda^{-1}(z,x,t) = \frac{1}{2}(M_j^{-1} + M_i^{-1}) \ \eta(z).$$

The functions U_k^1 are then defined as solutions of the system

$$\begin{cases} \left(\partial_{zz}^2 U_i^1 - W''(q(z)) U_i^1\right) = \frac{1}{2} (M_j^{-1} + M_i^{-1}) \left(q'(z) - \eta(z)\right), \\ \left(\partial_{zz}^2 U_j^1 - W''(q(z)) U_j^1\right) = \frac{1}{2} (M_j^{-1} + M_i^{-1}) \left(q'(z) - \eta(z)\right), \\ \left(\partial_{zz}^2 U_k^1 - W'(U_k^1)\right) = 0, \text{ if } k \in \{1, 2, \dots, N\} \setminus \{i, j\}. \end{cases}$$

We can now see that

$$U_k^1 = 0 \text{ for all } k \in \{1, 2, \dots, N\} \setminus \{i, j\},\$$

and this equality holds even if $M_i^{-1} + M_i^{-1} \neq 0$. Moreover, as $\sum_{k=1}^N U_k^1 = 0$, we can also deduce that

$$\eta(z) = q'(z), U_i^1 = 0 \text{ and } U_i^1 = 0.$$

Finally, the Lagrange multiplier is identified to

$$\Lambda^{-1} = \frac{1}{2}(M_j^{-1} + M_i^{-1}) \ q'(z)$$

and, on the neighborhood of the interface $\Gamma_{i,j}$, the solution \mathbf{u}^{ε} of the new proposed phase field model is now expected on the form

$$\begin{cases} u_i^\varepsilon(x,t) = q\left(\frac{\operatorname{dist}(x,\Omega_i)}{\varepsilon}\right) + O(\varepsilon^2), \\ u_j^\varepsilon(x,t) = 1 - q\left(\frac{\operatorname{dist}(x,\Omega_i)}{\varepsilon}\right) + O(\varepsilon^2), \\ u_k^\varepsilon(x,t) = O(\varepsilon^2), \text{ for all } k \in \{1,2,\dots,N\} \setminus \{i,j\}. \end{cases}$$

In conclusion, the new proposed phase field model is formally proved to have an order of convergence in $O(\varepsilon^2)$.

3 Numerical modeling and storage

This section is devoted to the numerical scheme used to compute the solution of the modified phase field model:

$$\partial_t u_i(x,t) = \Delta u_i(x,t) - \frac{1}{\varepsilon^2} W'(u_i) + \lambda(x,t) \sqrt{2W(u_i)} + \mu_i(t) \sqrt{2W(u_i)}, \text{ for all } i \in \{1,2,\ldots,N\}.$$

We consider its solution for times $t \in [0, T]$, in a computation box Q with periodic boundary condition and with the associated initial condition $\mathbf{u}(x,0) = \mathbf{u}^0$. We also assume that \mathbf{u}^0 satisfies the partition constraint $\sum_{i=1}^N u_i^0 = 1$ and we introduce the mass of u_i defined by $m_i(t) = \int_Q u_i(x,t) dx$. Recall that λ and μ_i are free Lagrange multipliers that impose the constraints:

$$\sum_{i=1}^{N} u_i(x,t) = 1, \quad \text{and } m_i(t) = m_i(0) = m_i^0.$$

Various numerical methods have been used to solve phase field model, for instance, the finite difference method [18, 35, 7] and the finite element method [28, 27, 52]. In this work, having in mind the periodic boundary condition, we focus on a semi-implicit splitting Fourier spectral method [16, 13] in order to get high accuracy approximation in space. More precisely, our numerical approach consists in using a

splitting scheme between the L^2 -gradient flow of the Cahn Hilliard system and the projection of the current solution to the partition and volume constraints. Notice that this exact discrete projection is slightly different from using a direct discretization of the explicit Lagrange multipliers (6) and (5). Indeed, the naive discretization of the Lagrange multipliers conduces to cumulative errors, because of the truncation errors induced by our compact and sparse storage strategy.

More precisely, we introduce an approximation sequence \mathbf{u}^n of \mathbf{u} at time $n\delta_t$ defined recursively as follows:

Step 1: L^2 -gradient flow of the Cahn Hilliard energy without constraint: Let $\mathbf{u}^{n+1/2}$ be an approximation of $\mathbf{v}(\delta_t)$ where $\mathbf{v} = (v_1, v_2, \dots, v_N)$ is the solution of

$$\begin{cases} \partial_t \mathbf{v}(x,t) &= \Delta \mathbf{v}(x,t) - \frac{1}{\varepsilon^2} W'(\mathbf{v}(x,t)), \quad \forall (x,t) \in Q \times [0,\delta_t], \\ \mathbf{v}(x,0) &= \mathbf{u}^n(x), \quad \forall x \in Q \text{ with periodic boundary conditions.} \end{cases}$$

Here $(W'(\mathbf{v}(x,t)))_i = W'(v_i(x,t)).$

Step 2: Projection on the partition and volume constraints: Define $\mathbf{u}^{\mathbf{n+1}}$ by

$$u_i^{n+1} = u_i^{n+1/2} + \lambda^{n+1} \sqrt{2W(u_i^{n+1/2})} + \mu_i^{n+1} \sqrt{2W(u_i^{n+1/2})}, \text{ for all } i \in \{1, 2, \dots, N\}.$$

Here λ^{n+1} and μ_i^{n+1} are defined by satisfying the discrete constraints

$$\sum_{i=1}^{N} u_i^{n+1} = 1 \text{ and } \int_Q u_i^{n+1} = m_i^0.$$

3.1 Step one with an semi-implicit Fourier spectral scheme

We use a semi-implicit scheme to compute the solution $\mathbf{u}^{n+1/2}$. More precisely, we consider the equation

$$(\operatorname{Id} - \delta_t (\Delta - \alpha/\varepsilon^2 \operatorname{Id})) \mathbf{u}^{n+1/2} = \mathbf{u}^n - \frac{\delta_t}{\varepsilon^2} (W'(\mathbf{u}^n) - \alpha \mathbf{u}^n),$$

where α is a positive stabilization parameter.

Notice that the Cahn Hilliard energy decreases unconditionally [26, 47] as soon as the explicit part $s \mapsto W'(s) - \alpha s$ is the derivative of a concave function. This is true for a sufficiently large coefficient α and for the case of $W(s) = \frac{1}{2}s^2(1-s)^2$, and the limit is reached at $\alpha = 2$.

Notice also that without the stabilization parameter (i.e. $\alpha=0$), the semi-implicit scheme is also stable under the classical condition $\delta_t \leq \frac{C}{\varepsilon^2}$, where $C=\sum_{s\in[0,1]}|W''(s)|$. Finally, recall that the equation is computed in Q with periodic boundary conditions. Consequently, the inverse of the operator $(\mathrm{Id} - \delta_t (\Delta - \alpha/\varepsilon^2 \mathrm{Id}))$ is easily computed in Fourier space [16] using the Fast Fourier Transform.

3.2 Step two using an exact discrete constraints

We now explain how we can find a solution λ^{n+1} and μ_i^{n+1} so that

$$\sum_{i=1}^{N} u_i^{n+1} = 1 \text{ and } \int_Q u_i^{n+1} = m_i^0.$$

and where

$$u_i^{n+1} = u_i^{n+1/2} + \lambda^{n+1} \sqrt{2W(u_i^{n+1/2})} + \mu_i^{n+1} \sqrt{2W(u_i^{n+1/2})}, \text{ for all } i \in \{1, 2, \dots, N\}.$$

Let us first introduce $\overline{\lambda}_i^{n+1} = \int_Q \sqrt{2W(u_i^{n+1/2})} \lambda^{n+1} dx$, and remark that integrating the last equation over Q leads to

$$\mu_i^{n+1} = \frac{\left[m_i^0 - \int_Q u_i^{n+1/2} dx \right] - \overline{\lambda}_i^{n+1}}{\int_Q \sqrt{2W(u_i^{n+1/2})} dx}$$

and

$$\lambda^{n+1} = \frac{\left[1 - \sum_k u_k^{n+1/2}\right] - \sum_k \mu_k^{n+1} \sqrt{2W(u_k^{n+1/2})}}{\sum_k \sqrt{2W(u_k^{n+1/2})}}.$$

Moreover, the coefficients $\overline{\lambda}_i^{n+1}$ satisfy

$$\begin{split} \overline{\lambda}_i^{n+1} &= \int_Q \lambda^{n+1} \sqrt{2W(u_i^{n+1/2})} dx, \\ &= \int_Q \frac{\sqrt{2W(u_i^{n+1/2})} \left[1 - \sum_k u_k^{n+1/2}\right]}{\sum_k \sqrt{2W(u_k^{n+1/2})}} dx - \int_Q \frac{\sum_k \mu_k^{n+1} \sqrt{2W(u_k^{n+1/2})} \sqrt{2W(u_k^{n+1/2})}}{\sum_k \sqrt{2W(u_k^{n+1/2})}} dx, \\ &= \sum_k \left[\int_Q \frac{\sqrt{2W(u_k^{n+1/2})} \sqrt{2W(u_k^{n+1/2})} / \int_Q \sqrt{2W(u_k)}}{\sum_j \sqrt{2W(u_j^{n+1/2})}} dx \right] \overline{\lambda}_k^{n+1} \\ &+ \int_Q \left(\left[1 - \sum_k u_k^{n+1/2}\right] - \sum_k \frac{\left(m_k^0 - \int_Q u_k^{n+1/2} dx\right) \sqrt{2W(u_k^{n+1/2})}}{\int_Q \sqrt{2W(u_k^{n+1/2})} dx} \right] \frac{\sqrt{2W(u_i^{n+1/2})}}{\sum_{k=1}^N \sqrt{2W(u_k^{n+1/2})}} dx. \end{split}$$

In particular, it implies that $\overline{\lambda} = (\overline{\lambda}_1, \overline{\lambda}_2, \dots, \overline{\lambda}_N)$ is solution of the linear system

$$(\mathrm{Id} - A)\overline{\lambda} = b,$$

where

$$A_{i,k} = \left\lceil \int_{Q} \frac{\sqrt{2W(u_{i}^{n+1/2})}\sqrt{2W(u_{k}^{n+1/2})}/\int_{Q} \sqrt{2W(u_{k}^{n+1/2})}dx}}{\sum_{j=1}^{N} \sqrt{2W(u_{j}^{n+1/2})}}dx \right\rceil$$

and

$$b_i = \int_Q \left(\left[\left[1 - \sum_k u_k^{n+1/2} \right] - \sum_k \frac{\left(m_k^0 - \int_Q u_k^{n+1/2} dx \right) \sqrt{2W(u_k^{n+1/2})}}{\int_Q \sqrt{2W(u_k^{n+1/2})} dx} \right] \frac{\sqrt{2W(u_i^{n+1/2})}}{\sum_{k=1}^N \sqrt{2W(u_k^{n+1/2})}} dx.$$

Notice that $\sum_i A_{k,i} = 1$ and the matrix $(\operatorname{Id} - A)$ is not invertible. Otherwise, it is not difficult to see that $\sum b_i = 0$ as $\sum m_i^0 = |Q|$. This means that the linear system $(\operatorname{Id} - A)\overline{\lambda} = b$ admits an infinity of solutions, and, in practice, we choose the solution which satisfy the following constraint $\sum_i \overline{\lambda}_i = 0$.

3.3 Spatial discretization and discrete Fourier transform

We recall that the P Fourier approximation of a 3D function u in a box $Q = [0, L_1] \times [0, L_2] \times [0, L_3]$ is given by

$$u^{P}(x) = \sum_{p_1, p_2, p_3 = -P/2+1}^{P/2} c_{\mathbf{p}} e^{2i\pi \xi_{\mathbf{p}} \cdot x}$$

where $\mathbf{p}=(p_1,p_2,p_3)$ and $\xi_{\mathbf{p}}=(p_1/L_1,p_2/L_2,p_3/L_3)$. Here $c_{\mathbf{p}}$ represents the P^3 first discrete Fourier coefficients of u. Moreover, the inverse discrete Fourier transform of $c_{\mathbf{p}}$ leads to $u_{\mathbf{p}}^P=\mathrm{IFFT}[c_{\mathbf{p}}]$ where $u_{\mathbf{p}}^P$ is the value of u at the points $x_{\mathbf{p}}=(p_1h_1,p_2h_2,p_3h_3)$ where $h_{\alpha}=L_{\alpha}/P$ for $\alpha\in\{1,2,3\}$. Conversely, $c_{\mathbf{p}}$ can be computed by applying the discrete Fourier transform to $u_{\mathbf{p}}^P$:

$$c_{\mathbf{p}} = \text{FFT}[u_{\mathbf{p}}^P].$$

We present some useful discretization operators using Fourier discretization:

Homogeneous differential operator: the operator $(\mathrm{Id} - \delta_t (\Delta - \alpha/\varepsilon^2 \mathrm{Id}))^{-1}$ can be computed in Fourier space by using

$$\left(\operatorname{Id} - \delta_t \left(\Delta - \alpha/\varepsilon^2 \operatorname{Id}\right)\right)^{-1} u^P(x) = \sum_{p_1, p_2, p_3 = -P/2+1}^{P/2} \frac{c_{\mathbf{p}}}{1 + \delta_t \left(4\pi^2 \|\xi_{\mathbf{p}}\|^2 + \alpha/\varepsilon^2\right)} e^{2i\pi\xi_{\mathbf{p}} \cdot x}.$$

In practice, it follows that

$$\left(\operatorname{Id} - \delta_t \left(\Delta - \alpha/\varepsilon^2 \operatorname{Id}\right)\right)^{-1} u^P(x_{\mathbf{p}}) = \operatorname{IFFT} \left[\frac{\operatorname{FFT}[U_{\mathbf{n}}^N]}{1 + \delta_t \left(4\pi^2 \|\xi_{\mathbf{p}}\|^2 + \alpha/\varepsilon^2\right)} \right].$$

Computation of integrals: remark also that

$$\int_{Q} u^{P} dx = L_{1} L_{2} L_{3} c_{0} = h_{1} h_{2} h_{3} \sum_{\mathbf{p}} u_{\mathbf{p}}^{P}.$$

More generally, for all continuous function $F:\mathbb{R}\to\mathbb{R}$, we use the following approximation

$$\int_{Q} F(u^{P}) dx \simeq h_{1} h_{2} h_{3} \sum_{\mathbf{p}} F(u_{\mathbf{n}}^{P}).$$

Notice that due to periodicity, this simple quadrature formula is expected to have an order of convergence higher than any integer power of the grid step.

Optimization of the size of the box Q: using a given discrete function $u_{\mathbf{p}}^{P}$, we also propose to optimize the size of the box Q which minimizes the Cahn Hilliard energy

$$J_{\varepsilon}(u_{\mathbf{p}}^{P}) = \int_{O} \varepsilon \frac{|\nabla u_{\mathbf{n}}^{P}|^{2}}{2} + \frac{1}{\varepsilon} W'(u_{\mathbf{p}}^{P}) dx$$

under the volume constraint $L_1L_2L_3=1$. As $\int_Q W'(u_{\mathbf{p}}^P)dx$ depends only on the product $L_1L_2L_3$, this optimization can done by minimizing the functional

$$\tilde{J}(L_1, L_2, L_3) = \sum_{\mathbf{p}} |\partial_1 u_{\mathbf{p}}^P|^2 + |\partial_2 u_{\mathbf{p}}^P|^2 + |\partial_3 u_{\mathbf{p}}^P|^2,$$

where

$$\partial_l u_{\mathbf{p}}^P = \mathrm{IFFT}[2i\pi \frac{p_l}{L_l} \, \mathrm{FFT}[u_{\mathbf{p}}^P]], \text{ for } l \in \{1,2,3\}.$$

Then, we have

$$\tilde{J}(L_1, L_2, L_3) = \frac{A_1}{L_1^2} + \frac{A_2}{L_2^2} + \frac{A_3}{L_3^2},$$

where $A_l = \sum_{\mathbf{p}} |\text{IFFT}[2i\pi p_l \, \text{FFT}[u_{\mathbf{p}}^P]]|^2$ does not depend on the length L_1, L_2 and L_3 . Finally, it follows that optimal values can be explicitly computed by the formula:

$$L_1 = \frac{\sqrt{A_1}}{(A_1 A_2 A_3)^{1/6}}, L_2 = \frac{\sqrt{A_2}}{(A_1 A_2 A_3)^{1/6}} \text{ and } L_3 = \frac{\sqrt{A_3}}{(A_1 A_2 A_3)^{1/6}}.$$

Notice that in the new box, $u_{\mathbf{p}}^{P}$ corresponds now to the value of U^{P} at the point $x_{\mathbf{p}} = (p_{1}L_{1}/P, p_{2}L_{2}/P, p_{3}L_{3}/P)$.

3.4 Zero approximation and efficient storage of phase field functions

Let $\tau \geq 0$ be a positive tolerance, and let us introduce the approximation function ξ_{τ} as:

$$\xi_{\tau}(v) = \begin{cases} 0 & \text{if } v < \tau, \\ v & \text{otherwise.} \end{cases}$$
 (7)

We propose to use this approximation function to cut-off u_i^{ε} to 0 when his value is considered insignificant, that is when it is below τ . More precisely, we propose to apply this approximation function on each of the two solving steps described in section 3, that is:

Step 1: L^2 -gradient flow of the Cahn Hilliard energy without constraint: Let $\tilde{\mathbf{u}}^{n+1/2}$ be an approximation of $\mathbf{v}(\delta_t)$ where $\mathbf{v} = (v_1, v_2, \dots, v_N)$ is the solution of

$$\begin{cases} \partial_t \mathbf{v}(x,t) &= \Delta \mathbf{v}(x,t) - \frac{1}{\varepsilon^2} W'(\mathbf{v}(x,t)), & \forall (x,t) \in Q \times [0,\delta_t], \\ \mathbf{v}(x,0) &= \mathbf{u}^n(x), & \forall x \in Q \text{ with periodic boundary conditions.} \end{cases}$$

Here $(W'(\mathbf{v}(x,t)))_i = W'(v_i(x,t)).$

Let $\mathbf{u}^{n+1/2}$ be the zero-approximation of $\tilde{\mathbf{u}}^{n+1/2}$, such that:

$$\mathbf{u}_i^{n+1/2}(x) = \xi_\tau \left(\tilde{\mathbf{u}}_i^{n+1/2}(x) \right), \text{ for all } x \in Q.$$

Step 2: Projection on the partition and volume constraints: Define \tilde{u}^{n+1} by

$$\tilde{u}_i^{n+1} = \mathbf{u}_i^{n+1/2} + \lambda^{n+1} \sqrt{2W(\mathbf{u}_i^{n+1/2})} + \mu_i^{n+1} \sqrt{2W(\mathbf{u}_i^{n+1/2})}, \text{ for all } i \in \{1, 2, \dots, N\}.$$

Here λ^{n+1} and μ_i^{n+1} are defined by satisfying the discrete constraints

$$\sum_{i=1}^{N} \tilde{u}_{i}^{n+1} = 1 \text{ and } \int_{Q} \tilde{u}_{i}^{n+1} = m_{i}^{0}.$$

Let u^{n+1} be the zero-approximation of \tilde{u}^{n+1} , such that:

$$u_i^{n+1}(x) = \xi_{\tau} \left(\tilde{u}_i^{n+1}(x) \right), \text{ for all } x \in Q.$$

Now that we have reduced the amount of significant values, we focus on an adapted storage. Since, for a given discrete space point x, only a subset of the phase field functions is significant (*i.e.* non-zero), we have then to store an index list I(x) of significant phase-field functions:

$$I(x) := \{i \in 1, \dots, N ; u_i(x) \neq 0\},\$$

and the associated values $U_i(x)$ for $i \in I(x)$ such that

$$u_i(x) = \begin{cases} U_i(x) & \text{if } i \in I(x), \\ 0 & \text{otherwise.} \end{cases}$$

Thus, storing for each discrete point x only the corresponding index list I(x) and associated phase field values $\{U_i(x) : i \in I(x)\}$ leads to a significant reduction of the memory needed to store the N phase-field functions.

The next section describes some implementation details of this strategy and section 5 illustrates their behavior on a test case.

4 Implementation

While some tests and the validation of the new model have been made using a Matlab implementation, the main code used on large discretization domain with many phases, along with an efficient storage strategy, has been written in modern C++.

We describe below some of the implementation choices we have made for the simulation part and for the data extraction and analysis.

Efficient storage of the phase-field functions. From a computational point of view, storing in a row the index and values for each discrete point leads to low performances. This is due to the unpredictable memory address corresponding to each discrete point and to the need of regular memory re-allocation when the size of I(x) changes.

Observing that, on average, the size of I(x) is very low (less that 3 on a typical problem of threedimensional space tiling, depending on the ratio between the total number of phases and the mesh resolution), we propose to use a fixed size initial storage for each discrete space point, which can be dynamically extended (similarly to a singly-linked list) if more phase field functions must be stored.

Consequently, we can use a contiguous block of memory for the initial value storage for all discretization points with easy predictable memory addresses. This leads to a better use of the processor caching system but also allows the C++ compiler to exploit at best vector processor instructions. Our own experiments have shown that extra storage is only rarely needed and the induced performance penalty at these few places and moments is more than counterbalanced by the global performance gain.

A first implementation of this strategy stores I(x) as a bit field where the i-th bit b_i is set if and only if $i \in I(x)$. The $U_i(x)$ are then stored in the same order as the elements i of I(x) (contiguously if possible, sometimes linked by a pointer if I(x) contains more than 4 elements). The bit field is finally used to test if a given phase is actually stored and to recover its storage rank. A C++ implementation of this storage strategy is the LabelledMap class of the open-source library DGtal¹.

Another implementation that avoids to have a large bit field (e.g. when N is greather than 64 or 128), is simply to store an unordered list of $(i, U_i(x))$ for each $i \in I(x)$. The choice between these two implementations depends on the available memory, the maximum and average number of phases of the studied problem, and the read/write cost.

Discrete Fourier transform. The discrete Fourier transform is done using the FFTW library applied on a full copy of each phase-field, extracted from the sparse storage. The storage is then updated with the result of the first step on the current phase, before considering the next phase, thus leading to one temporary memory allocation for a full phase field function.

Projection step. During the second step, the $\bar{\lambda}_i$, $A_{i,k}$ and b_i coefficients are calculated so that no extra memory allocation is needed, even if some calculations are duplicated and may be cached otherwise.

Convergence criteria. When needed (e.g. for the experiments on Kelvin's problem), deciding when the evolution is considered at convergence is based on the evolution of the cost used by F. Morgan in [39] for a partition of \mathbb{R}^n into countable measurable sets of unit volume.

As noted in [44], for a finite partition $\Omega := (\Omega_i)_{i=1,...,N}$ of the computation box Q with periodic boundary condition, the Morgan's cost can be easily computed as

$$F(\mathbf{\Omega}) = \frac{\frac{1}{2} \sum_{i=1}^{N} P(\Omega_i)}{N^{\frac{1}{n}}},\tag{8}$$

where the perimeter $P(\Omega_i)$ of each phase is approximated by the Cahn Hilliard's energy (1) scaled by the constant $c_W := \int_0^1 \sqrt{2W(s)} ds$.

Exported data. When exporting results, in the same way as during the computation, we avoid to store all the phase field function's values. To do so, we choose to export only two useful value fields:

- the label $l(x) := \arg\max_{i}(u_i(x))$ of the leading phase at the discrete point x,
- a coarse distance function d(x) to the partition's frontier $\bigcup_i \partial \Omega_i$, reconstructed from the (u_i) as $d(x) := 2\varepsilon \operatorname{arctanh}(u_a u_b)$ where $u_a = u_{l(x)}(x)$ and $u_b = \max_{i \neq l(x)}(u_i(x))$.

Surface extraction. To obtain a finer surface representation and a better Morgan's cost evaluation of the obtained tilings, we use the very efficient local optimization sofware Evolver (see [11]) developed by K. Brakke. To exploit it, we need to extract a mesh of the partition's frontiers and to recover the phase connectivity. This non-trivial process is done through the following steps:

• The subset $\{d(x) \leq \delta\}$ of the computation grid is extracted so that it is everywhere thick and it contains the partition's frontiers, typically by choosing δ a few times greater than the space discretization step.

¹http://www.dgtal.org/

- This subset is transformed into a cubical complex (i.e. a set of cubes corresponding to the subset above, as well as all their lower dimensional cells); this complex is then collapsed homotopically into a thin 2-dimensional complex, that is a union of digital surfaces.²
- Digital surfaces are then converted into meshes connected with each other and their connectivity is recovered by tracking the internal surface of each cell of the partition.

These algorithms (cubical complex construction, collapsing process and surface tracking) are parts of the DGtal library.

Accurate evaluation of the Morgan's cost. The extracted mesh and connectivity informations are finally given to the Evolver software, which will then optimize the surface mesh. After many optimization steps, Evolver extracts a more reliable estimation of the Morgan's cost of our partition.

Dimension agnostic. Following the DGtal framework, the same code works for any space dimension and practical tests have been made in 2D, 3D and 4D.

5 Numerical experiments

5.1 Comparison of the two phase field models

The first experiment concerns a numerical comparison of the two phase field models: the classical one

$$\partial_t u_i(x,t) = \Delta u_i(x,t) - \frac{1}{\varepsilon^2} W'(u_i) + \lambda(x,t) + \mu_i(t) \sqrt{2W(u_i)},$$

and the slightly modified version

$$\partial_t u_i(x,t) = \Delta u_i(x,t) - \frac{1}{\varepsilon^2} W'(u_i) + \lambda(x,t) \sqrt{2W(u_i)} + \mu_i(t) \sqrt{2W(u_i)}.$$

In each case, we consider an approximation of a conserved multiphase mean curvature flow associated to the same initial partition $\Omega(0)$, a Q partition with N=9 phases. Moreover, all numerical experiments have been performed using the following numerical parameters: $\mathbf{L} = [1, 1, 1], P = 2^8, \varepsilon = 1/P$ and $\delta_t = 1/\varepsilon^2$.

We plot on figure (3) the evolution of the phase field function \mathbf{u} at different time t. The first row and the second row correspond respectively to the classical and the new phase field model. In particular, we can clearly see that the evolution of the partition seems to be very similar using the two different approaches even if the phase field vector functions \mathbf{u} are not identically the same.

To be more precise, we plot in figure (4) the functions $\sum_i iu_i$, u_1 , $\log(|u_1|)$ and $\min(u_1,0)$ at the end of the computation. Notice that the first row and the second row still correspond respectively to the classical and the new phase field models. Similarly to our introductory example, we observe that in the case of the classical phase field model, the phase u_1 has a contribution of magnitude $O(\varepsilon)$ on each interface $\Gamma_{i,j}$. Concerning the new phase field model, we now observe only a negative part of magnitude 10^{-6} (which is about 10^{-3} for the classical phase field model) which corresponds to the size of ε^2 .

²The homotopic collapse is made through elementary collapse operations, which were introduced by Whitehead [51]. It consists in finding couples of cells (c, d), such that c has dimension one less than d, c lies in the boundary of d but not in the boundary of any other cell, d lies not in the boundary of any cell, and in removing them in sequences.

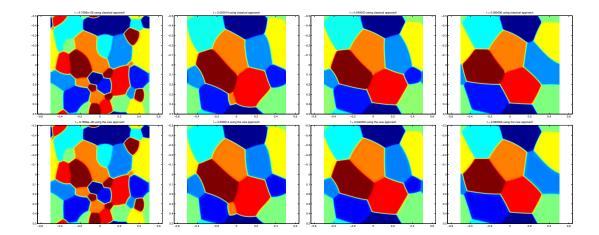


Figure 3: Approximation of a conserved multiphase mean curvature flow: a numerical comparison using the classical phase field model (first row) and our slightly modified variant (second row). The initial partition contains 9 phases. Each picture represents the function $\sum_i iu_i$ at different times t.

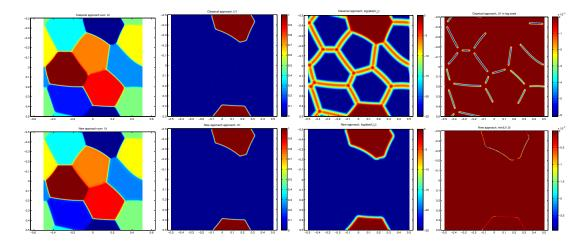


Figure 4: Approximation of a conserved multiphase mean curvature flow: a numerical comparison using the classical phase field model (first row) and our slightly modified variant (second row). The pictures represent respectively the functions $\sum_i iu_i$, u_1 , $\log(|u_1|)$, $\min(u_1, 0)$ at the end of the computation.

5.2 Numerical analysis of memory storing using the new phase field model

The second experiment is obtained using the new phase field model and where the initial partition $\Omega(\mathbf{0})$ is build as a random distribution of the N=16 phases. Our motivation is to illustrate the quantity of memory required to obtain the numerical solutions \mathbf{u} during the computation. As previously, we use the following numerical parameters $\mathbf{L} = [1, 1, 1]$, $P = 2^8$, $\varepsilon = 1.5/P$ and $\delta_t = 1/\varepsilon^2$. Here, we additionally apply the zero approximation strategy (with $\tau = 10^{-2}$), presented in the previous subsection, to reduce the amount of required memory. We recall that the idea is to use a sparse representation of data u_i such

as only non-zero data are stored.

The figure (5) represents the phase field partition \mathbf{u} at iterations 1, 10, 50 and 1000. The first row corresponds to the function $\sum_i i u_i$ and we plot on the second row the number of non-zero phases u_i at each pixels. In particular, starting from the moment where the set Ω_i are sufficiently large with respect to the size of ε , we can see that the number of non-zero phases u_i is about

- 3 on each triple point junctions,
- 2 on diffuse interface $\Gamma_{i,j}$,
- 1 on the interior of set Ω_i .

More precisely, we plot on figure (6) the evolution of the number of non-zero phases per discrete point along the computation. It shows that on average, only 1.5 phases remains on each pixel. A full storage of the phase-field functions would here use 8 MiB of memory. Storing only non-zero phases leads to a memory usage at iterations 1, 10, 50 and 1000 of about, respectively:

- 8.5 MiB, 3.1 MiB, 2.2 MiB and 1.6 MiB for the first implementation based on a bit field, with a first block of 2 values and extra blocks of 2 values,
- 8.9 MiB, 2.8 MiB, 1.9 MiB and 1.3 MiB for the second implementation that stores the (i, u_i) couples, with a first block of 2 values and extra blocks of 2 values.




Figure 5: Numerical approximation of a conserved mean curvature flow initialised with a random initial partition. At iterations 1, 10, 50 and 1000: **first row**: $\arg\max_i(u_i)$ with the $\{d(x) = 0.05\}$ contour lines (in black) of the reconstructed distance function to each domain Ω_i ; **second row**: the number of non-zero phases u_i on each pixel, superposed with the same contour lines as previously. Note that the color scale is different on each image of the second row.

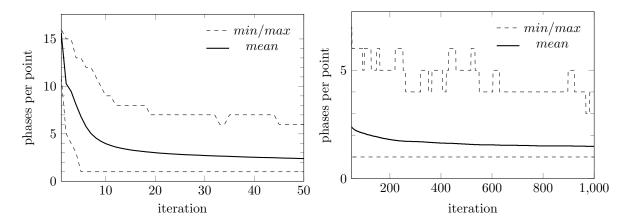


Figure 6: Numerical approximation of a conserved mean curvature flow starting from a random initial partition. Evolution of the number (minimum, maximum and mean values) of non-zero phases per point : from iteration 1 to 50 on the left, from iteration 50 to 1000 on the right.

5.3 The Kelvin's problem

Recall that one of our first motivation in this work concerns the Kelvin's problem. The Kelvin's problem is about filling the space with cells of equal volume such that the total surface area is minimal. In the three-dimensional case, there is no proof of what is this minimal structure. The famous Kelvin structure (second picture on figure (7)) is not the best partition for this problem since Weaire and Phelan found a better candidate (see [50] and first picture on figure (7)). Notice that the Weaire and Phelan structure is composed of eight cells that compose a filling of the periodic space $[0,1]^3$. As in [44], we try to find this structure using our volumetric formulation and to understand if there exists or not better structures.

Our strategy consists then in launching a battery of tests (1655 of them are resumed on figure 8) with different numbers N of phases. To overcome the convergence issues that arise from previous cases, we start from a random initial density on a low-resolution grid (of 64^3) to avoid an excessive memory usage and a high ε to have a fast convergence rate. When the system is considered to be at equilibrium, we alternate decreases of ε and increases of the resolution up to 512^3 when needed. To improve our chances to find a better structure, we also apply an optimization of the size of the box Q during the computation as detailed previously.

Finally, the interface between each phase is extracted as a mesh (see section 4) and handed to the Evolver software both for a final optimization step and for evaluating more reliably the Morgan's cost of the partition.

The figure (8) gives a summary of our different results. Each point of this picture represents the result of one numerical experiment and for which, the abscissa and ordinate correspond respectively to the number N of phases used and the Morgan's cost of the final structure. Recall that the Morgan's cost gives a natural criteria of the optimality of a structure which is approximately equal to 2.64417 for Weaire and Phelan structure, and 2.653160 for the Kelvin structure. Unfortunately, in spite of all our numerical experiments, we did not succeed to find a better structure than the one of Weaire and Phelan. However we observed that:

- the Weaire and Phelan structure has been found with N = 8, N = 14 and N = 64 phases (see left of Figure 9),
- the Kelvin structure has often been found, as for instance with N=128 phases (see right of Figure 9),
- intermediate structures between Kelvin and Weaire and Phelan structures have been found (see subfigures of Figure 10),
- uncommon structures with a small but non-optimal Morgan's cost have been found as for instance the ones in Figure 11.

For interested reader, all our results are available on the following web page http://math.univ-lyon1.fr/~denis/honeycomb/.

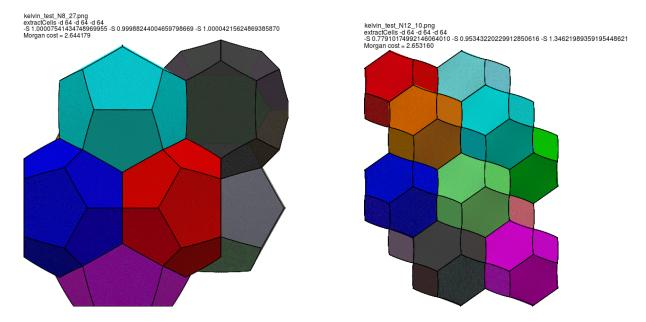


Figure 7: Examples of Weaire and Phelan structure (left) and Kelvin structure (right) obtained with our numerical phase field method with respectively N=8 and N=12, starting from a random initial state. The box size optimizer leads to a non-square calculation domain for the Kelvin structure with a stack direction that is not aligned with the box orientation.

5.4 Gout drop experiments with a great number of phases in 2D and in 3D

Finally, we present in figures 12, 13 and 14 three numerical experiments in 2D and in 3D. The novelty is to grow up the number of phases N along the iterations and then to treat a great number of phases.

First, figure 12 shows a 2D experiment where a new phase is inserted each time the evolution is considered at equilibrium. Inserting a new phase is done by adding random amounts of mass at the

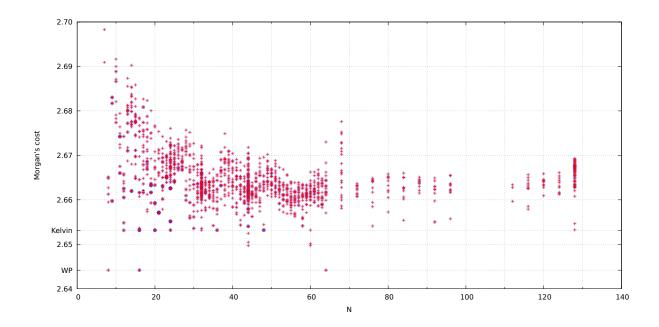


Figure 8: Summary of 1655 numerical experiments run to find optimal structures. Each cross corresponds to one numerical optimization: the number of phases N in abscissa, and the Morgan's cost of the final structure in ordinate. Each cross is surrounded by a blue dot whose opacity is linked to the number of experiments with a similar Morgan's cost.

exterior boundary of the cluster, proportionately to $\sqrt{|u(1-u)|}$ where u is the phase field associated to the cluster's exterior.

We do not expect to obtain the best configuration for each N because of the iterative process (each image is the evolution result of the previous image) and because of the described adding process. However, for N = 1, 2, 3, 4, 5, 7 and 10, we recover proved or conjectured best configurations depicted in [20].

Figure 13 shows another 2D experiment with growing number of phases from N=1 to N=512 (of equal volume $\frac{1}{512}$), with 512 discrete points along each dimension. However, in this simulation, new phases are added at a regular rhythm, after a fixed number of iterations, thus leading to non-equilibrium states when the adding process occurs.

The last figure 14 is a 3D experiment with growing number of phases from N=1 to N=64 with equal volume of $\frac{1}{64}$. Like the first experiment, each phase is added when the evolution is considered at equilibrium.

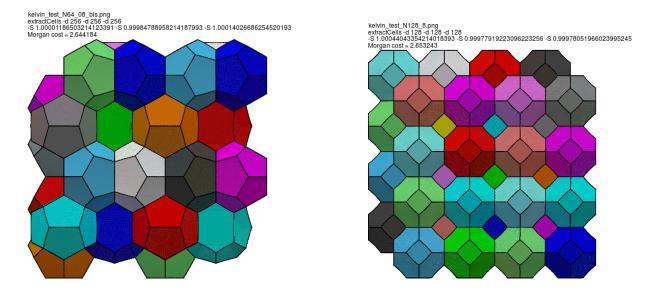


Figure 9: Examples of Weaire and Phelan structure (left) and Kelvin structure (right) obtained with our numerical phase field method and with a great number of phases, N=64 and N=128, starting from a random initial state. The box size optimization leads here to a near square domain, up to the third digit.

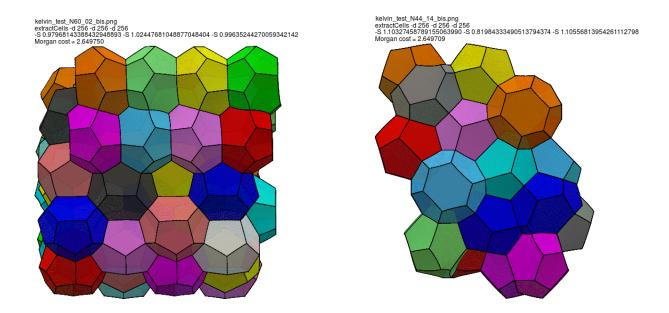


Figure 10: Examples of optimal structures with a Morgan cost better than Kelvin one obtained with N=60 (left) and N=44 (right) phases.

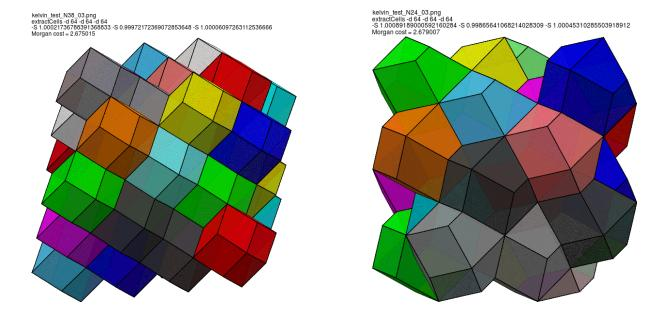


Figure 11: Examples of uncommon structures obtained with N=38 (left) and N=24 (right) phases.

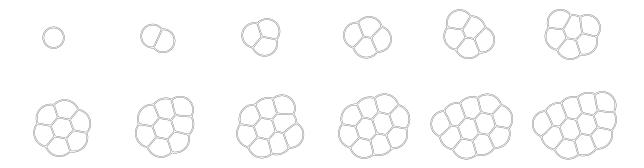


Figure 12: Example of a numerical experiment in 2D where a new phase of fixed volume is added each time the evolution is at equilibrium. Each picture represents the equilibrium state before adding the next phase.

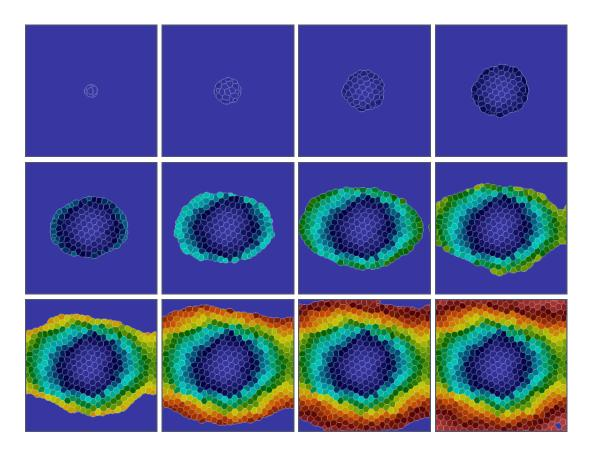


Figure 13: Example of a numerical experiment in 2D (512 discrete points along each dimension) where the number of phases is growing up along the iterations at a regular rhythm, up to N=512 phases of volume $\frac{1}{512}$. Each picture represents the partition at a given time t.

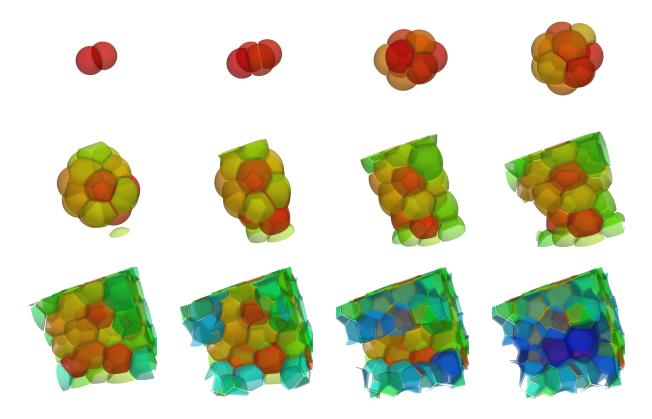


Figure 14: Example of a numerical experiment in 3D (128 discrete points along each dimension) where the number of phases is growing up along the iterations, up to N=64 phases of volume $\frac{1}{64}$. New phases are added each time the evolution is considered to be at equilibrium. Each picture represents the partition at a given time t.

6 Conclusion

We have presented in this work a large scale numerical strategy to compute solutions of multiphase field model in the context of a great number of phases. In view of memory storage issues, we have noticed that the solutions to the classical phase field model are not sufficiently well localized to apply the required sparse storage strategy. We have then introduced a new phase field model which presents some better localization properties than the classical one. More precisely, a formal asymptotic analysis is also derived which shows the consistency in $O(\varepsilon^2)$ of our model (instead of $O(\varepsilon)$ for the classical one). Using this new model, we have then explained how to store the data such as the quantity of memory does not depend on the number of phases N. Finally, we applied successfully our strategy and presented some numerical experiments with more than N=100 phases in 3D and N=1000 in 2D, which highlight the advantages of our approach.

Acknowledgments The authors acknowledge the support of the French National Research Agency (ANR) under grant ANR-11-BS02-0009 (project digitalSnow) and grant ANR-15-CE40-0006 (project Comedic). This work was also supported by the LABEX MILYON (ANR-10-LABX-0070) of Université de Lyon, within the program "Investissements d'Avenir" (ANR-11-IDEX-0007) operated by the French National Research Agency (ANR).

References

- [1] M. Alfaro and P. Alifrangis. Convergence of a mass conserving allen-cahn equation whose lagrange multiplier is nonlocal and local. *Interfaces and Free Boundaries*, 16, 2013. In Press.
- [2] S. M. Allen and J. W. Cahn. A microscopic theory for antiphase boundary motion and its application to antiphase domain coarsening. *Acta Metall.*, 27:1085–1095, 1979.
- [3] L. Ambrosio. Geometric evolution problems, distance function and viscosity solutions. In *Calculus of variations and partial differential equations (Pisa, 1996)*, pages 5–93. Springer, Berlin, 2000.
- [4] L. Ambrosio, N. Fusco, and D. Pallara. Functions of Bounded Variation and Free Discontinuity Problems. Oxford University Press, 2000.
- [5] S. Baldo. Minimal interface criterion for phase transitions in mixtures of cahn-hilliard fluids. Annales de l'institut Henri Poincaré (C) Analyse non linèaire, 7(2):67–90, 1990.
- [6] J. W. Barrett, H. Garcke, and R. Nürnberg. On the parametric finite element approximation of evolving hypersurfaces in ℝ³. J. Comput. Phys., 227:4281–4307, April 2008.
- [7] P. Bates, S. Brown, and J. Han. Numerical analysis for a nonlocal allen-cahn equation. *Int. J. Numer. Anal. Model.*, 6:33–49, 2009.
- [8] G. Bellettini and M. Paolini. Quasi-optimal error estimates for the mean curvature flow with a forcing term. *Differential Integral Equations*, 8(4):735–752, 1995.
- [9] G. Bellettini and M. Paolini. Quasi-optimal error estimates for the mean curvature flow with a forcing term. *Differential Integral Equations*, 8(4):735–752, 1995.
- [10] J. Bence, B. Merriman, and S. Osher. Diffusion generated motion by mean curvature. *Computational Crystal Growers Workshop, J. Taylor ed. Selected Lectures in Math.*, Amer. Math. Soc., pages 73–83, 1992.

- [11] K. A. Brakke. The surface evolver. Experimental mathematics, 1(2):141–165, 1992.
- [12] M. Brassel and E. Bretin. A modified phase field approximation for mean curvature flow with conservation of the volume. *Mathematical Methods in the Applied Sciences*, 34(10):1157–1180, 2011.
- [13] E. Bretin and S. Masnou. A new phase field model for inhomogeneous minimal partitions, and applications to droplets dynamics,. *Interfaces and Free Boundaries*, 2016.
- [14] G. Caginalp and P. C. Fife. Dynamics of layered interfaces arising from phase boundaries. SIAM J. Appl. Math., 48(3):506–518, 1988.
- [15] J. W. Cahn and J. E. Hilliard. Free energy of a nonuniform system. I. Interfacial free energy. *The Journal of Chemical Physics*, 28(2):258–267, 1958.
- [16] L. Chen and J. Shen. Applications of semi-implicit Fourier-spectral method to phase field equations. Computer Physics Communications, 108:147–158, 1998.
- [17] X. Chen. Generation and propagation of interfaces for reaction-diffusion equations. *J. Differential Equations*, 96(1):116–141, 1992.
- [18] X. Chen, C. Elliott, A. Gardiner, and J. Zhao. Convergence of numerical solutions to the allen-cahn equation. *Appl. Anal.*, 69:47–56, 1998.
- [19] Y. G. Chen, Y. Giga, and S. Goto. Uniqueness and existence of viscosity solutions of generalized mean curvature flow equations. *Proc. Japan Acad. Ser. A Math. Sci.*, 65(7):207–210, 1989.
- [20] S. Cox, F. Graner, F. Vaz, C. Monnereau-Pittet, and N. Pittet. Minimal perimeter for n identical bubbles in two dimensions: calculations and simulations. *Philosophical Magazine*, 83(11):1393–1406, 2003.
- [21] P. de Mottoni and M. Schatzman. Geometrical evolution of developed interfaces. *Trans. Amer. Math. Soc.*, 347:1533–1589, 1995.
- [22] K. Deckelnick, G. Dziuk, and C. M. Elliott. Computation of geometric partial differential equations and mean curvature flow. *Acta Numer.*, 14:139–232, 2005.
- [23] K. Deckelnick, G. Dziuk, and C. M. Elliott. Computation of geometric partial differential equations and mean curvature flow. Acta Numer., 14:139–232, 2005.
- [24] S. Esedoglu and F. Otto. Threshold dynamics for networks with arbitrary surface tensions. *Communications on pure and applied mathematics*, 2014.
- [25] L. C. Evans and J. Spruck. Motion of level sets by mean curvature. I. *J. Differential Geom.*, 33(3):635–681, 1991.
- [26] D. Eyre. Computational and mathematical models of microstructural evolution. Warrendale: The Material Research Society, 1998.
- [27] X. Feng and A. Prohl. Analysis of a fully discrete finite element method for the phase field model and approximation of its sharp interface limits. *Math. Comput*, pages 541–567, 2004.
- [28] X. Feng and H.-J. Wu. A posteriori error estimates and an adaptive finite element method for the allen–cahn equation and the mean curvature flow. *J. Sci. Comput.*, 24:121–146, August 2005.

- [29] H. Garcke, B. Nestler, and B. Stoth. On anisotropic order parameter models for multi-phase systems and their sharp interface limits. *Physica D: Nonlinear Phenomena*, 115(1-2):87 108, 1998.
- [30] H. Garcke, B. Nestler, and B. Stoth. A multi phase field concept: Numerical simulations of moving phase boundaries and multiple junctions. SIAM J. Appl. Math, 60:295–315, 1999.
- [31] D. Gilbarg and N. Trudinger. Elliptic Partial Differential Equations of Second Order. Springer, 1998
- [32] J. Gruber, N. Ma, Y. Wang, A. D. Rollett, and G. S. Rohrer. Sparse data structure and algorithm for the phase field method. *Modelling and Simulation in Materials Science and Engineering*, 14(7):1189, 2006.
- [33] C. Herring. Surface Tension as a Motivation for Sintering, pages 33–69. Springer Berlin Heidelberg, Berlin, Heidelberg, 1999.
- [34] H. Ishii, G. E. Pires, and P. E. Souganidis. Threshold dynamics type approximation schemes for propagating fronts. J. Math. Soc. Japan, 51(2):267–308, 1999.
- [35] Y. Li, H. G. Lee, D. Jeong, and J. Kim. An unconditionally stable hybrid numerical method for solving the allen–cahn equation. *Computers Mathematics with Applications*, 60(6):1591–1606, 2010.
- [36] P. Loreti and R. March. Propagation of fronts in a nonlinear fourth order equation. *European Journal of Applied Mathematics*, 11:203–213, 3 2000.
- [37] F. Maggi. Sets of finite perimeter and geometric variational problems: an introduction to geometric measure theory, 2012.
- [38] L. Modica and S. Mortola. Un esempio di Γ —convergenza. Boll. Un. Mat. Ital. B (5), 14(1):285–299, 1977.
- [39] F. Morgan. The hexagonal honeycomb conjecture. Transactions of the American Mathematical Society, 351(5):1753–1763, 1999.
- [40] W. W. Mullins. Two-Dimensional Motion of Idealized Grain Boundaries, pages 70–74. Springer Berlin Heidelberg, Berlin, Heidelberg, 1999.
- [41] S. Osher and R. Fedkiw. Level Set Methods and Dynamic Implicit Surfaces. Springer-Verlag New York, Applied Mathematical Sciences, 2002.
- [42] S. Osher and N. Paragios. Geometric Level Set Methods in Imaging, Vision and Graphics. Springer-Verlag, New York, 2003.
- [43] S. Osher and J. A. Sethian. Fronts propagating with curvature-dependent speed: algorithms based on hamilton-jacobi formulations. *J. Comput. Phys.*, 79:12–49, 1988.
- [44] E. Oudet. Approximation of partitions of least perimeter by Gamma-convergence: around Kelvin's conjecture. *Experimental Mathematics*, 20(3):260–270, 2011.
- [45] R. L. Pego. Front migration in the nonlinear Cahn-Hilliard equation. *Proc. Roy. Soc. London Ser.* A, 422(1863):261–278, 1989.
- [46] S. J. Ruuth. Efficient algorithms for diffusion-generated motion by mean curvature. *J. Comput. Phys.*, 144(2):603–625, 1998.

- [47] J. Shen, C. Wang, X. Wang, and S. M. Wise. Second-order convex splitting schemes for gradient flows with ehrlich-schwoebel type energy: Application to thin film epitaxy. SIAM J. Numerical Analysis, 50(1):105–125, 2012.
- [48] L. Vanherpe, N. Moelans, B. Blanpain, and S. Vandewalle. Bounding box algorithm for three-dimensional phase-field simulations of microstructural evolution in polycrystalline materials. *Physical Review E*, 76(5):056702, 2007.
- [49] S. Vedantam and B. S. V. Patnaik. Efficient numerical algorithm for multiphase field simulations. *Physical Review E*, 73(1):016703, 2006.
- [50] D. Weaire and R. Phelan. A counter-example to kelvin's conjecture on minimal surfaces. *Philosophical Magazine Letters*, 69(2):107–110, 1994.
- [51] J. H. C. Whitehead. Simplicial spaces, nuclei and m-groups. *Proceedings of the London mathematical society*, 2(1):243–327, 1939.
- [52] J. Zhang and Q. Du. Numerical studies of discrete approximations to the allen-cahn equation in the sharp interface limit. SIAM J. Sci. Comput., 31:3042–3063, July 2009.