

Effects of climate change on forage quality of grasslands and their use by grazing animals

Bertrand Dumont, Donato Andueza, Vincent Niderkorn, Andreas Lüscher, Claudio Porqueddu, Catherine Picon-Cochard

▶ To cite this version:

Bertrand Dumont, Donato Andueza, Vincent Niderkorn, Andreas Lüscher, Claudio Porqueddu, et al.. Effects of climate change on forage quality of grasslands and their use by grazing animals. [Contract] 7.2, /. 2014, 17 p. hal-01611403

HAL Id: hal-01611403

https://hal.science/hal-01611403

Submitted on 5 Oct 2017

HAL is a multi-disciplinary open access archive for the deposit and dissemination of scientific research documents, whether they are published or not. The documents may come from teaching and research institutions in France or abroad, or from public or private research centers.

L'archive ouverte pluridisciplinaire **HAL**, est destinée au dépôt et à la diffusion de documents scientifiques de niveau recherche, publiés ou non, émanant des établissements d'enseignement et de recherche français ou étrangers, des laboratoires publics ou privés.



ANIMALCHANGE

SEVENTH FRAMEWORK PROGRAMME

THEME 2: FOOD, AGRICULTURE AND FISHERIES, AND BIOTECHNOLOGIES



Grant agreement number: FP7- 266018

DELIVERABLE 7.2

Deliverable title: Effects of climate change on forage quality of grasslands and their use by grazing animals

Abstract: Atmospheric CO₂, global mean temperature and inter-annual variability in temperature and rainfall are expected to be significantly higher by the end of the 21st century. In order to review the effects of these factors on forage quality, we carried out a meta-analysis based on climate manipulation experiments. The outputs are reported in this deliverable.

Due date of deliverable: M36 (Feb. 2013) Actual submission date: M36

Start date of the project: March 1st, 2011 Duration: 48 months

Organisation name of lead contractor: INRA

Authors: B. Dumont (INRA), D. Andueza (INRA), V. Niderkorn (INRA), A. Lüscher (WBF Agroscope), C. Porqueddu (CNR-ISPAAM), C. Picon-Cochard (INRA)

Revision: V1

Dissemination level: PU

Table of Contents

Introduction	2
I - Impact of climate change on plant ecophysiology and livestock	3
u.goc.o	0
II - A meta-analysis based on climate manipulation experiments	4
III - General trends	6
1. Elevated CO ₂ effect	6
2. Warming effect	8
3. Drought effect	9
IV - Specificities of mountain and Mediterranean areas - further resea	rch
needs	10
1. Mountain areas	10
2. Mediterranean areas	12
V - Conclusion	13
References	14

A meta-analysis of climate change effects on forage quality in grasslands: perspectives for mountain and Mediterranean areas

Abstract. Atmospheric carbon dioxide (CO2), global mean temperature and inter-annual variability in temperature and rainfall are expected to be significantly higher by the end of the 21st century. In order to review the effects of these factors on forage quality, we carried out a meta-analysis based on climate manipulation experiments. A first original output is the absence of effect of elevated CO2 on structural carbohydrates (NDF, ADF, lignin), and digestibility. Elevated CO2 decreased by an average of 9% forage nitrogen (N) content, but the concentration of N in the harvested biomass could be maintained as the result of increased legume abundance. There were no consistent effects of warming on N, water-soluble carbohydrates, NDF, ADF and digestibility. We highlighted the continuum in the effect of water availability from drought to irrigation, with a curvilinear increase of forage N response as water availability decreased. Digestibility increased on average by 10% with drought, but with strong experimental variations. Special emphasis is placed on the discussion of the specificities of mountain and Mediterranean grasslands. Forage N content increased by an average of 9% as a response to warming in mountain areas compared with a 2% decrease in temperate plains. In Mediterranean areas, forage N content was only reduced by 1% as the result of elevated CO2. In conclusion, we did not observe any dramatic change in forage quality induced by each climate change factor, but further experiments should test for the effects of combined factors including extreme climatic events.

Keywords. Elevated CO₂ – Warming – Precipitation change – Nitrogen – Non-structural carbohydrates – Fibres – Digestibility

Introduction

Global atmospheric change consists of i) an increase of the main greenhouse gases: CO₂, methane and nitrous oxide and ii) transient changes in temperature, precipitation and other climatic elements over the next decades to centuries. For the preparation of the Fifth Assessment Report of the Intergovernmental Panel on Climate Change (IPCC, 2013a) global projections of the earth's climate have been developed using general circulation models for a set of new emission scenarios, the so called Representative Concentration Pathways (RCPs). The latter are referred to as concentration pathways in order to emphasize that they are not definitive socioeconomic scenarios, but rather internally consistent sets of time-dependent projections of climate forcing that could potentially be realized with more than one underlying socioeconomic scenario (Collins *et al.*, 2013).

The increase in atmospheric CO2 concentration is the most reliable aspect of global atmospheric change. The increase of atmospheric CO2 concentration has been from 338 ppm to 398 ppm between 1980 and 2014. According to the four widely varying RCPs, atmospheric CO₂ concentration by 2100 could reach 421 ppm (RCP2.6, low), 538 (RCP4.5, medium-low), 670 ppm (RCP6.0, medium-high) or 936 (RCP8.5, high) (IPCC, 2013b). With respect to RCP4.5 and taking the scenario uncertainty into account, the earth's annual mean surface air temperature is expected to increase relative to 1986-2005 by +1.1 to +2.6°C (Collins et al., 2013). Maximum warming is expected to occur in the high latitudes of the northern hemisphere. In Europe, warming is projected to be strongest in the Northwest (NW), where it may reach +3 to +7°C in winter, while the hotspot for warming in summer is projected in the Iberian Peninsula with +3 to +4°C (IPCC, 2013c). Leliévre et al. (2010) reported that in southern France the boundaries of Mediterranean climate moved to the North and NW at the rate of 30-40 km per decade since 1980. In winter, however, temperature increase in the Mediterranean region is projected to be relatively mild (+1 to +2°C) by the majority of models. Increased inter-annual variability may be another significant aspect of climate change, and this is of high ecological relevance. Using a regional climate model, Schär et al. (2004) predict for central Europe that year-to-year temperature variability will increase by up to 100% by 2071-2100. This would lead to more frequent heat waves and droughts during the growing season. All climate models suggest that average precipitation will increase although reductions are likely in some regions. For 2100 and the RCP4.5 an increase in precipitation by +10 to +20% both in winter and summer is projected for Northern Europe (IPCC, 2013c). For the Mediterranean region a slight reduction of precipitation of 0 to -10% in winter and -10 to -20% in summer is projected. The magnitude of regional precipitation change varies considerably amongst models, and in many areas is less than the standard deviation of model-estimated natural variability.

The objective of this paper is to review the current knowledge on the effects of the impact of atmospheric change – elevated CO₂, increased temperature, and drought – on a wide range of forage quality parameters. The basis of this review is a meta-analysis based on climate manipulation experiments covering a wide range of climatic conditions and all types of grasslands (permanent grasslands, temporary grasslands, mixtures). Special emphasis is placed on the discussion of the specificities of mountain and Mediterranean grasslands.

I - Impact of climate change on plant ecophysiology and livestock digestion

Forage quality depends on nutrient concentration, which determines digestibility, partitioning of metabolized products in the digestive tract and forage intake; it thus strongly affects animal performance. Forage quality is estimated by chemical or biological analyses. Chemical analyses include ash and nitrogen (N) content, total non-structural carbohydrate content (water soluble carbohydrates: WSC and starch), and structural fibres (neutral detergent fibre: NDF, acid detergent fibre: ADF, lignin: ADL). Biological analyses are mainly based on the estimation of the dry matter digestibility either using ruminal fluid *in vitro* (Telly and Terry, 1963) or enzymes (Aufrère and Demarquilly, 1989).

Climate change impacts livestock digestion in two ways, i) its effects on the physical and chemical characteristics of forages, and ii) its direct effects on digestive processes. Ecophysiological changes in plants in response to a heat stress depend on warming level and drought intensity. Extreme climatic events lead to tissue senescence that strongly decrease forage quality. Under moderate heat stress, plant maturation is faster, water content of plant tissues decreases while WSC increase. Maturation of plants increases stem-to-leaf ratio and cell wall content, including lignin which interferes with the digestion of cell wall polysaccharides by acting as a physical barrier to microbial enzymes (Moore and Jung, 2001). High temperatures amplify the lignification process by increasing cell lignification rather than the proportion of cells becoming lignified (Wilson *et al.*, 1991). Consequently, heat stress usually decreases DM digestibility (Lu, 1989). However, under elevated CO₂, an increase of WSC content and a corresponding decline in cell wall content can increase DM digestibility (Picon-Cochard *et al.*, 2004), which reveals complex interactions between climatic factors.

It has been well documented that high temperatures decrease voluntary intake by ruminants due to thermoregulation since most of heat production is due to rumen fermentations (Beatty *et al.*, 2008). O'Brien *et al.* (2010) showed that heat stress consequently reduced the performance of growing cattle. Animals can adapt their foraging behaviour, e.g. reduce feeding bout duration, and increase night feeding. In addition, increasing nutrient density (because dietary protein degradability may become critical), and limiting high-fibre diets (to decrease heat production) can help maintaining normal rumen function (West, 2003). Some direct impacts of heat stress on digestion have also been reported such as a slower passage rate and a longer retention time of digesta in the gastrointestinal tract (Silanikove, 1992). Slower passage rates may partly result from changes in reticular motility (Miaron and Christopherson, 1992). Reduced daily intake, associated with a decrease in volatile fatty acid concentration in the rumen and prolonged retention of feed in the gastrointestinal tract, could increase forage digestibility (Schneider *et al.*, 1988; Miaron and Christopherson, 1992). Bernabucci *et al.* (2009) recently revealed that variations of diet digestibility in ewes chronically exposed to heat stress could also result from adaptation of rumen function to hot environments with less cellulolytic and amylolytic bacteria.

II - A meta-analysis based on climate manipulation experiments

For conducting the meta-analysis, we created a database (references in Table 1) of climate change effect (elevated atmospheric CO2 concentration, warming, drought or irrigation, and their interactions) on forage quality variables using the Web of Science in November 2013. Search terms were 'climate change' and 'forage quality' or 'nitrogen' or 'carbohydrate' or 'fibre' or 'phosphorus' or 'nutrients' or 'lignin' or 'digestibility' or 'NDF' or 'ADF' or 'ADL'. A total of 81 papers were selected, but only 50 were used after excluding reviews and original papers with unavailable data (e.g. ANOVA results were given rather than mean values) or infrequent quality variable (e.g. tannins, macro-nutrients that were analyzed in less than six papers). Additional 21 papers were used to complete the database, based on a second round of search with terms 'warming' or 'drought' or 'water deficit' or 'water stress' and 'forage' or 'grassland' and 'nutritive value' or 'chemical composition' or 'digestibility'. A total of 71 papers were thus finally analyzed. Short-term climate manipulation experiments apply single or combined climate change factors in a controlled way and thus allow testing scenarios. Outdoor experiments with natural ecosystem were preferred, but some experiments performed in semi-controlled conditions were also selected. We included some data on shrubs and tree foliage since they are occasionally browsed especially in Mediterranean areas, and an altitudinal gradient experiment (Xu et al., 2002). Atmospheric CO₂ concentration was increased on average by 283 ± 102 ppm (mean ± SD, n = 340 observations from 41 experiments in the database) compared with ambient CO₂ 366 \pm 20 ppm; air or canopy temperature was increased by an average of 3.7 \pm 4.6 °C (n = 205 observations, 25 experiments) during the growing season compared with ambient temperature 12.3 ± 5.4 °C, which broadly corresponds to the medium-high RCP scenario (IPCC, 2013b). Precipitation were reduced by 49 ± 34 % in drought experiments (n = 83 observations, 14 experiments) and water supply was increased by 78 ± 68 % in irrigation trials (n = 111 observations, 9 experiments). Few experiments combined several factors (n = 113 observations, 12 experiments). The effect of climate change was sometimes analyzed according to season, N fertilization, and grazing or defoliation regimes. Forage quality was measured on organs (leaf lamina, sheaths and stems), plant species, mixtures or plant communities. Species were therefore grouped according to functional group: C₃ grasses (GC₃), C₄ grasses (GC₄), Legumes (L), Forbs: non N-fixing dicots (F), Cyperaceae (C), or woody (shrubs).

Table 1. Main characteristics of climate manipulation experiments used in the meta-analysis.

Ecosystem †	Vegetation type	Quality variables	Treatments	Ref.
Semi-arid plains				
Native rangeland	GC ₃ , GC ₄ , F	N	CO_2	[1]
Mixed-grass prairie	GC_3 , GC_4	N	CO ₂ , T	[2]
Mixed-grass prairie	GC_3 , GC_4	N/P	CO ₂ , T	[3]
Shortgrass steppe	G, F, Sedges	N	D	[4]
Subtropical plains				
Tallgrass prairie	GC ₃ , GC ₄ , F	N, C/N	Т	[5]
Phalaris aquatic, Trifolium	GC₃, L	N, Dig, TNC	CO ₂ , T	[6]
subterraneum ↑				
Arachis glabrata ∤	L	NDF, ADF, ADL, Dig	CO ₂ , T	[7]
Holcus lanatus, Pennisetum	GC_3 , GC_4	N, C/N, ADL	CO_2	[8]
clandestinum				
Tallgrass prairie	GC₃, F	N	Т	[9]
Temperate plains				
Deschampsia flexuosa	GC_3	C/N	CO ₂ , T, D	[10]
Temperate grassland	GC ₃ , GC ₄ , F, L	N, NDF, ADF, WSC, Dig	CO ₂	[11]
Phleum pratense [GC₃	N, P, WSC, starch, TNC,	Т	[12]
•		NDF, ADF, ADL, Dig		
Lolium arundinaceum	GC_3	N, C/N, NDF, ADL	CO ₂ , D, T	[13]
Cichorium intybus,	F, L	N	D	[14]

M sative T mustames				
M. sativa, T. pratense Grassland species	GC ₃ , F	N	CO_2	[15]
Lolium perenne	GC ₃	N	CO_2	[16]
Lolium perenne	GC₃	N	CO ₂	[17]
Medicago sativa	L	TNC, NDF, ADF, ADL,	D	[18]
Latium namena	00	Dig	00	[40]
Lolium perenne Trifolium repens	GC₃ L	WSC N, Dig	CO₂ CO₂	[19] [20]
Medicago sativa	L	N, NDF, ADL, Dig	D, W	[20]
Lolium perenne	GC ₃	Starch, TNC	CO ₂	[22]
Grassland species	GC ₃ , GC ₄ , F, L	N, ADL	CO ₂	[23]
Semi-natural heathland	GC ₃ , F	C/N	CO ₂ , T, D, and all	[24]
			interactions	
Festuca arundinacea	GC₃	N, ADL	CO ₂	[25]
Temperate grassland	GC_3 , GC_4 , F , L GC_3	N WSC, starch	CO₂	[26]
Phleum pratense [Pascopyrum smithii,	GC₃, GC₄	N, TNC	CO ₂ , T CO ₂ , T, CO ₂ xT	[27] [28]
Bouteloua gracilis ł	003, 004	N, TNO	002, 1, 002x1	[20]
Plantago lanceolata,	GC ₃ , F	N, C/N	Т	[29]
T. officinale, E. repens ∤				
Trifolium ambiguum,	L	N, NDF, ADL, Dig	W	[30]
M. sativa, T. pretense	00	N NDE ABI	147	[0.4]
Perennial grass species	GC₃	N, NDF, ADL	W	[31]
Legume species	L GC₃, L, F	N, NDF, ADF	W D	[32]
Grass and legume species Grass species ↑	GC ₃ , L, F GC ₃	N, NDF, Dig N	CO ₂	[33] [34]
Alopecurus pratensis	GC ₃	N, C/N	D D	[35]
Holcus lanatus	GC ₃	N, C/N, WSC	D	[36]
Lolium perenne	GC_3°	Ň	CO_2	[37]
Sub-arctic/arctic climate				
Bog species	GC₃, F	N, P	Т	[38]
Semiarid steppe	GC₃	N	W	[39]
Deciduous dwarf shrubs	Woody	N	T	[40]
T. pratense, T. repens	L	N, NDF, ADL, Dig	CO_2	[41]
Tundra	Сур	N	T, W	[42]
Tundra	Сур	N, C/N	Т	[43]
Mountain climate	GC₃	N, P	CO_2	[44]
Agrostis capillaris, Festuca				
viviparia, Poa alpine	GC_3	WSC, starch, TNC	CO_2	[45]
A.capillaris, F.vivi., P.alpina Festuca paniculata	GC₃	N, WSC	TxD	[46]
Perennial grassland	GC₃, F, L	N	T, TxD, TxDxCO ₂	[47]
Mixed grass prairie	GC₃, GC₄ GC₃, F	N N, C/N, WSC	CO ₂ , T CO ₂	[48] [49]
Glacier forefield species	GC₃, 1	N, NDF, Dig	W	[50]
D. glomerata, L. perenne	GC ₃	N, NDF, Dig	W	[51]
Perennial grassland species	GC₃, ĞC₄	N	CO_2	[52]
Shortgrass steppe	F, Sedges	N	T	[53]
Meadow and shrubland Perennial grassland species	F, L, Cyp	N, WSC	CO_2	[54]
Mixed-grass prairie [GC ₃ , GC ₄ , F	N N	CO_2	[55]
Shortgrass steppe	GC_4	N, Dig	D	[56]
Shortgrass steppe	GC_3 , GC_4 GC_3 , GC_4	N, WSC, NDF, ADL, Dig N	CO_2 CO_2	[57] [58]
Shortgrass steppe	GC ₄	N, C/N	CO ₂	[59]
Perennial grasses	GC ₃ , F, L	N, NDF, TNC, Dig	CO ₂	[60]
Perennial grassland	F	P	T	[61]
Gentiana straminea,				
Potentilla anserine Meadow	GC ₃ , Cyp	ADF, ADL, Dig	Т	[62]
Mediterranean climate	GC_3	N, TNC	CO_2	[63]
Dactylis glomerata, Bromus erectus ∤				
Orootus I				

Semiarid grassland species { Annual grassland Annual grassland species Annual grassland Grassland and forest trees Forest and shrubland Cynodon dactylon	$\begin{array}{c} GC_3,F,L\\ GC_3,F\\ GC_3,F\\ GC_3,F\\ F,L,Woody\\ Woody\\ GC_4 \end{array}$	N, C/N, WSC N, ADL N N N, TNC N, C/N N, P	$\begin{array}{c} \text{CO}_2\\ \text{CO}_2, \text{T, W}\\ \text{CO}_2\\ \text{CO}_2\\ \text{CO}_2\\ \text{D}\\ \text{W} \end{array}$	[64] [65] [66] [67] [68] [69] [70]
Various climates US grasslands	GC ₃ , GC ₄	N, Dig	T, D	[71]

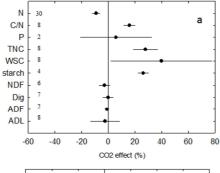
† based on information provided by the authors and on Holdridge classification of biomes; ↑ experiment in tunnels; † greenhouse; ∫ growth chambers; G: grasses (C₃ or C₄ photosynthetic types); F: non-N fixing dicots; L: N-fixing dicots; Cyp: Cyperaceae; ADF: acid detergent fibre; ADL: acid detergent lignin; NDF: neutral detergent fibre; Dig: digestibility; WSC: water soluble carbohydrates; TNC: total non-structural carbohydrates; CO₂: atmospheric CO₂ enrichment; T: warming; D: rainfall/irrigation reduction; W: irrigation

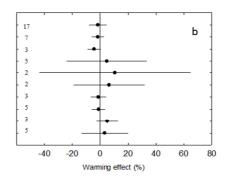
[1] Dijkstra et al. (2008), [2] Dijkstra et al. (2010), [3] Dijkstra et al. (2012), [4] Evans and Burke (2013), [5] An et al. (2005), [6] Lilley et al. (2001), [7] Newman et al. (2005), [8] Ross et al. (2002), [9] Verburg et al. (2009), [10] Albert et al. (2011), [11] Allard et al. (2003), [12] Bertrand et al. (2008), [13] Brosi et al. (2011), [14] Brown et al. (2005), [15] Crous et al. (2010), [16] Daepp et al. (2000), [17] Daepp et al. (2001), [18] Deetz et al. (1996), [19] Fischer et al. (1997), [20] Frehner et al. (1997), [21] Halim et al. (1989), [22] Hunt et al. (2005), [23] Knops et al. (2007), [24] Larsen et al. (2011), [25] Newman et al. (2003), [26] Newton et al. (2010), [27] Piva et al. (2013), [28] Read and Morgan (1996), [29] Rodgers et al. (2012), [30] Seguin et al. (2002), [31] Sheaffer et al. (1992), [32] Sheaffer and Seguin (2009), [33] Skinner et al. (2004), [34] Soussana et al. (2005), [35] Walter et al. (2012a), [36] Walter et al. (2012b), [37] Zanetti et al. (1997), [38] Aerts et al. (2009), [39] Gong et al. (2011), [40] Hansen et al. (2006), [41] Muntifering et al. (2006), [42] Sharp et al. (2013), [43] Welker et al. (2005), [44] Baxter et al. (1994), [45] Baxter et al. (1995), [46] Benot et al. (2013), [47] Cantarel et al. (2013), [48] Carrillo et al. (2012), [49] Inauen et al. (2012), [50] Jensen et al. (2003), [51] Jensen et al. (2010), [52] King et al. (2004), [53] Klein et al. 2007, [54] Körner et al. (1997), [55] LeCain et al. (2012), [56] Milchunas et al. (2004), [57] Milchunas et al. (2005), [58] Morgan et al. (2001), [59] Newingham et al. (2013), [60] Picon-Cochard et al. (2004), [61] Rui et al. (2012), [62] Xu et al. (2002), [63] Castells et al. (2002), [64] Grunzweig and Körner (2001), [65] Henry et al. (2005), [66] Hungate et al. (1996), [67] Hungate et al. (1997), [68] Körner and Miglietta (1994), [69] Sardans et al. (2013), [70] Utrillas et al. (1995), [71] Craine et al. (2010). The full list of references is available from the authors.

III - General trends

1. Elevated CO₂ effect

Elevated CO₂ decreased by an average of 9% forage nitrogen content and increased by about 30% the non-structural carbohydrates (total, soluble, starch) of forage tissues (Fig. 1a). Also water soluble carbohydrates (WSC) increased, but with very high variability that could result from the instability of soluble carbohydrates within plant tissues (source/sink relationships are affected by elevated CO₂), but also from time of harvest, organs or analytical method. These responses confirm the conclusions of several meta-analyses or reviews (Soussana *et al.*, 2002; Lüscher *et al.*, 2004; Hopkins and Del Prado, 2007; Soussana and Lüscher, 2007; Wang *et al.*, 2012; Xu *et al.*, 2013), but an original output from our meta-analysis is the absence of effect of elevated CO₂ on structural carbohydrates (NDF, ADF, lignin), and digestibility.





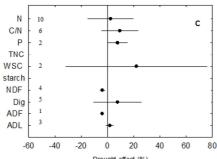
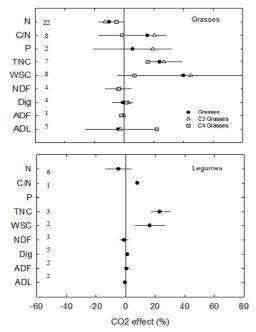


Fig. 1. The mean effect sizes of a) elevated CO_2 , b) warming and c) drought on the main forage quality variables. N. nitrogen. C/N. Carbon/N ratio, P. phosphorus; TNC: total non-structural carbohydrates; WSC: water soluble carbohydrates; NDF: neutral detergent fibre; Dig: digestibility; ADF: acid detergent fibre; ADL: acid detergent lignin. Error bars represent 95% of confidence intervals. The sample size for each variable is shown next to the Y-axis.

Effects of elevated CO_2 on digestibility were measured in seven experiments (Table 1; Fig. 1a) but only three (Allard *et al.*, 2003; Picon-Cochard *et al.*, 2004; Milchunas *et al.*, 2005) simultaneously measured nitrogen, and structural and non-structural carbohydrates (average ratios of elevated CO_2 / ambient CO_2 were: non-structural carbohydrates = 1.271; N = 0.929; NDF = 0.985; ADF = 0.984; digestibility = 0.999). The results are thus close to the general trend (Fig.1a). In a shortgrass steppe, Milchunas *et al.* (2005) however reported a decline of digestibility, which is consistent with the slight decrease of non-structural carbohydrate and nitrogen contents while fibre content increased. Differences between experiments could result from variations in species composition (Allard *et al.*, 2003), proportion of tissues with contrasting digestibility, and environmental factors (e.g. soil nutrients). As a consequence of the increase in atmospheric CO_2 concentration, we can hypothesize changes in forage protein-energy balance that are likely to modify microbial synthesis in the rumen and affect digestibility (Soussana *et al.*, 2002). Increase in the non-structural carbohydrate content of forages could be an advantage for fast acidification of forages while making silage, so that no or less additive would be necessary.



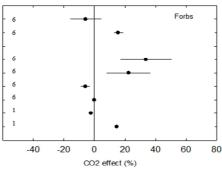


Fig. 2. The mean effect sizes of elevated CO₂ on the main forage quality variables in grasses, forbs and legumes. Error bars represent 95% of confidence intervals. The sample size for each variable is shown next to the Y-axis; in case of grasses, it corresponds to sum of all grasses.

For all quality variables, we observed the same response between functional groups (Fig. 2). Within grasses, only N and C/N ratio responded slightly differently between C_3 and C_4 grasses, with a lower N ratio for C_3 (-13%) than for C_4 (-5%), and thus a higher C/N ratio for C_3 grasses. This is consistent with the conclusions of Wang *et al.* (2012) who compared C_3 and C_4 species response, including woody species and crops, to elevated CO_2 . This more neutral effect of elevated CO_2 on the N content of C_4 grasses, results from the photosynthesis and biomass accumulation of C_4 species being less affected by elevated CO_2 than those of C_3 species.

Shifts in species composition in response to elevated CO2 could however strongly impact overall forage digestibility in grazed pastures (Morgan et al., 2004; Milchunas et al., 2005). The considerably lower concentration of N under elevated CO₂, observed for Lolium perenne leaves in pure stands of the Swiss FACE experiment, was found to a much lesser extent for L. perenne grown in mixture with Trifolium repens (Zanetti et al., 1997; Hartwig et al., 2000). Highly important, in the mixture the proportion of N-rich T. repens increased at the expense of the Npoorer L. perenne from 21% at ambient CO₂ to 33% at elevated CO₂ (Hebeisen et al., 1997; Daepp, 2000). In more complex mixtures containing other grasses, legumes and nonleguminous dicot species, the proportion of legumes in the community also increased significantly under elevated CO₂ (Lüscher et al., 1996; Campbell et al., 2000), especially when the community was frequently cut (Teyssonneyre et al., 2002). As a result, the concentration of N in the harvested biomass of the mixture showed no significant reduction under elevated CO₂ (Lüscher et al., 2004). These results demonstrate that the response of plant communities cannot be predicted from the response of individual species grown in pure swards, and that CO2 induced changes in the proportion of species with differing forage quality may be more important than CO₂ induced changes in the quality of individual species.

2. Warming effect

The meta-analysis did not reveal any significant effects of warming on N, NDF, ADF, WSC and digestibility (Fig.1b). Similar patterns were found for grasses, forbs and legumes although few data were available for forbs, legumes (Fig.3) and C₄ grasses. This contrasts with results from two meta-analyses (Dieleman *et al.*, 2012; Bai *et al.*, 2013) and a survey on *Medicago sativa* (Walgenbach *et al.*, 1981) concluding that warming slightly increased plant N content. Higher

mineralization in warmer soils can indeed increase soil N availability and consequently plant N uptake. However, reduced soil moisture can also cause highly stressful conditions that are likely to mitigate the effects of an increase in soil N availability on plant uptake; this could explain contrasting trends in the effect of warming on forage N content.

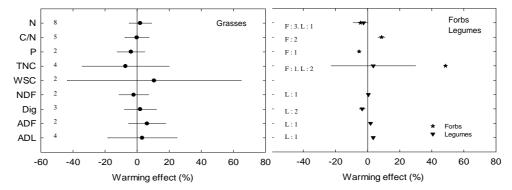


Fig. 3. The mean effect sizes of warming on the main forage quality variables in grasses, forbs and legumes. Error bars represent 95% of confidence interval. Sample size for each variable is shown next to the Y-axis.

According to Buxton and Fales (1994) temperature is the main factor that influences the nutritive value of forages. In general, a rise in temperature increases plant growth, reduces leaf:stem ratios and increases NDF, ADF and lignin contents. Consequently, digestibility is usually reduced. When changes in temperature occurred over the growing season, the effects of temperature, ontogeny and maturity are confounded. In our meta-analysis, we compared the chemical composition of the same organs or plants under ambient or elevated temperature. The effect of warming has been shown to modify fibres and digestibility differently in leaves and stems (Wilson *et al.*, 1991). Here, the absence of clear effects of warming on plant chemical composition and digestibility could result from the fact that measurements carried out on different organs were mixed in the meta-analysis. It also suggests that the effects of warming on forage quality could mostly be driven by the evolution of plant phenology.

Indirect effects of warming could also arise from shifts in sward botanical composition. The amplitude of these indirect effects is assumed to vary according to climatic conditions and plant communities (Izaurralde *et al.*, 2011; Rodgers *et al.*, 2012). Simulations in the Aubrac area of Central France predicted a shift towards exploitative grasses of higher digestibility as the result of a 1.2°C warming (Picon-Cochard *et al.*, 2013). Cantarel *et al.* (2013) observed that an average 3.5°C warming during 4 years decreased grass proportion by 10% at the expense of legumes (mainly *Vicia* sp.), increasing forage N content in this upland permanent grassland.

3. Drought effect

Overall, experiments investigating the effect of drought on forage quality are rarer than those manipulating atmospheric CO₂ or temperature. In the meta-analysis, ten studies analyzed the effects of drought on forage nitrogen concentration (six for C/N) with never more than five experiments for other parameters (Fig. 1c). Drought led to an average 5% decrease in plant cell-wall (NDF) content. Digestibility increased on average by 10%, with strong variations between experiments (Halim *et al.*, 1989; Deetz *et al.*, 1996; Skinner *et al.*, 2004; Milchunas *et al.*, 2004; Craine *et al.*, 2010). The lack of clear drought effect could be the consequence of the small amplitude of NDF variations, a small increase in lignin content sometimes counteracting the decrease of NDF. We highlighted a continuum in the effect of variations in precipitation from reduction (drought) to irrigation on plant N response, i.e. the ratio of N content between drought (or irrigation) and control values, with a curvilinear increase of forage N response as water

availability decreased (Fig. 4). Variability of N and C/N forage contents was greater compared with experiments in which atmospheric CO₂ or temperature were manipulated (Fig. 1). Yet data from the literature on the effect of periods of low precipitation on plant N concentration are conflicting, with some authors reporting a reduction (Hayes, 1985; Craine *et al.*, 2010) and others an increase (Murphy *et al.*, 2002). A reason for this could be the shifts in community structure that were observed as a response of grassland ecosystems to drought. Increases in dominant perennial forbs and decreases in dominant grasses have for instance been reported with warming and summer drought in the UK (Sternberg *et al.*, 1999). Legumes, such as white clover, decreased under drought conditions while other species such as the deep-rooted chicory tended to yield well (Skinner *et al.*, 2004). Variations in forage N content can thus be expected since legumes are richer in N than other functional groups. Some legumes such as sainfoin or alfalfa are known to be drought tolerant and their persistence could maintain or even increase forage N content. Finally, it is noteworthy that legume quality can increase under drought conditions due to a higher leaf-to-stem ratio, delayed maturity, and higher quality of both the leaf and stem fractions (Peterson *et al.*, 1992).

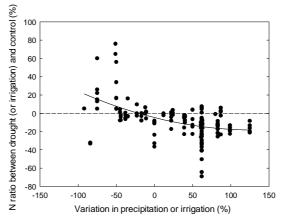


Fig. 4. Effect of variations in precipitation from reduction (drought, i.e. negative values on the X-axis) to irrigation (positive values) on plant N response, i.e. the ratio of N forage content between drought (or irrigation) and control. Values at 0 on the X-axis are drought experiments in which average precipitation was kept constant but increased in variability (Walter *et al.*, 2012a,b).

IV - Specificities of mountain and Mediterranean areas - further research needs

1. Mountain areas

The meta-analysis allowed us comparing the outputs from 19 climate manipulation experiments under mountain climate conditions, with those from 28 papers from temperate plains (Table 1). Mountain was defined based on the altitude that was above 800 meters. Within temperate plains, we considered lowland sites under either oceanic or continental influence, with mean annual temperature above 6°C separating the latter from sub-arctic climate in Holdridge classification. Applying some particular climate change factors in a controlled way and analyzing their direct effects on forage quality did not allow identifying specific trends for the effects of elevated atmospheric CO₂ in mountain areas (Fig. 5). Overall, N concentration was reduced by 10% (± 5%) vs 11% (± 4%) in temperate plains. Water soluble carbohydrates were increased by 54% in mountain areas (vs 27% for temperate plain) but with huge experimental variations that

prevent concluding on any significant difference. Only Picon-Cochard *et al.* (2004) and Milchunas *et al.* (2005) analyzed the effect of elevated CO₂ on the NDF content of upland swards; it was on average similar to that in current CO₂ conditions (Fig. 5b). A recent experiment revealed a slight but significant 3% decrease in NDF herbage content as the result of elevated CO₂ (+ 140 ppm), while N forage content decreased by 13%; consistently digestibility remained unchanged (Niderkorn *et al.*, 2014). Perhaps more significant are the theorized shifts in vegetation composition predicted in future CO₂-enriched environments, with some evidence in mountain areas (Teyssonneyre *et al.*, 2002; Stampfli and Zeiter, 2004). Rising atmospheric CO₂ concentration has the potential to cause significant alterations in grassland structure and function, with some outcomes leading to grasslands that are more productive but of lower forage quality for domestic livestock (Campbell *et al.*, 2000).

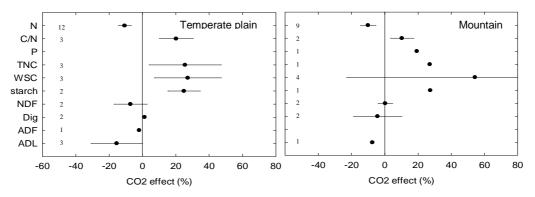


Fig. 5. The mean effect sizes of elevated CO_2 on the main forage quality variables in mountains (> 800m a.s.l.) and temperate plains (oceanic or continental with annual temperature > 6°C). Error bars represent 95% of confidence intervals. The sample size for each variable is shown next to the Y-axis.

The effects of increasing average air temperature (six experiments) or reducing precipitations (three experiments) were even less analyzed in mountain areas. We identified some contrasting trends on the direct effects of increasing air temperature since forage N content increased by an average of 9% (± 7%) under mountain climate conditions compared with a 2% decrease (± 9%) in temperate plains. This increase in forage N concentration in mountain areas is consistent with the results from two meta-analyses (Dieleman et al., 2012; Bai et al., 2013). According to what we discussed in section 3, it suggests non-limiting soil water conditions in most mountains areas (at least in those where climate manipulation experiments have been conducted so far). Consistently, productivity in subalpine grasslands in the Pyrenees was reported to be more temperature-limited than water-limited (Sebastià, 2007). Shifts in plant community structure as the result of warming could have further positive effects on forage quality, e.g. the increase of legume abundance in perennial grasslands in the French Massif-Central (Cantarel et al., 2013), or of exploitative grasses in the Aubrac region (Picon-Cochard et al., 2013). Effects of an extreme summer event (i.e. a 2-week heat wave at +6°C combined with a 3-month summer drought) differed from those of moderate warming (+2°C). Niderkorn et al. (2014) found that both sward biomass and quality dropped during the extreme event, but in the autumn the N content of re-growing tissues increased by 35% while NDF decreased by 7%; this led to a significant 8% increase of forage in vitro digestibility, which contrasts with what is reported in Figure 5b.

Only three experiments investigated the effect of reducing water availability on forage quality in mountain grasslands. Consistent with the general trend reported in Figure 4, the N content of forages increased with water shortage whether it was applied alone or in combination with other factors (Milchunas *et al.*, 2004; Benot *et al.*, 2013; Cantarel *et al.*, 2013). Water soluble carbohydrates increased in subalpine grasslands as the consequence of an increase in air

temperature and of summer drought (Benot *et al.*, 2013). In vitro digestibility of forages also increased in a shortgrass steppe as the result of water shortage (Milchunas *et al.*, 2004).

More generally, warming and changes in water availability can modify the boundaries of productivity defined seasons and seasonal herbage surplus or shortage. A positive effect of warming in mountain areas would be the decrease in the length of the winter period. Shorter winters reduce animal feed stock needs and allow an earlier start of sward growth which may allow a more intensive exploitation (additional cuts or mowing at higher altitude) of resources when spring and summer droughts are not too severe (Nettier et al., 2010). A high year-to-year variability in temperature and rainfall could however threaten the capability of high-altitude grasslands to provide high quality forages during summer. In the Pyrenees, shifts in botanical composition could have negative effects on forage quality since some highly palatable grasses, such as Festuca nigrescens, were negatively affected by climate change, while less palatable forbs (e.g. Potentilla neumanniana, Euphorbia cyparissias) became abundant (Sebastià, 2007). Interactions between climate and management could be relevant in this context. Both grazing and changes in cutting regimes (e.g. early cuts) could buffer the negative effects of climate change on forage quality, so that it is likely that pasture management offers promising options for adapting livestock systems to climate change.

2. Mediterranean areas

The meta-analysis led us to analyze the data from only eight experiments, the effect of elevated CO_2 being the most frequently tested (Table 1). Nitrogen concentration was recorded in all the experiments. On average, forage N content was only reduced by 1% (\pm 9%) vs-11% (\pm 4%) for temperate plains. This could either result from shifts in vegetation communities or from a concentration of N in plant tissues under drought conditions (Fig. 4). Both WSC and TNC increased as the result of elevated CO_2 , which is consistent with overall trends reported in Figure 1a. No measurement of digestibility was made in any of these climate manipulation experiments. In Mediterranean areas, the increment of plant biological activity can be slowed down by soil water scarcity, but due to the lack of data we mainly base our discussion on measurements of the quality of forages adapted to Mediterranean areas.

Mediterranean grasslands quality is often limited by the lack of legumes. P-fertilization and liming on native pastures are effective methods to increase legumes in grasslands thus promoting N fixation (Cocks and Gintzburger, 1993). Annual self-reseeding legumes (e.g., subclover and medics) have been extensively used for pasture improvement in the Mediterranean basin for over forty years; in resources-poor drylands, they represent a valuable source of protein that mitigates the negative effects of drought and warming of forage production (Porqueddu, 2001). Possibilities to exploit the genetic resources of perennial legumes that are able to escape summer drought and regrow at the season break e.g. *Sulla coronaria*, *Onobrychis viciifolia* (Sulas, 2005; Re *et al.*, 2014) offer opportunities to stabilize both production and forage quality. Several breeding program, especially in Australia and New-Zealand, focused on the production of deep-rooted and drought tolerant perennial legumes (e.g., Caucasian clover, stoloniferous red clover, tallish clover, etc.), which have a high feeding value that declines slowly with maturity. Recent research indicates that *Psoralea bituminosa* L. Stirton also has potential as a highly-nutritive forage legume for Mediterranean disadvantaged areas (Reaside *et al.*, 2013).

In perennial grasses, some Mediterranean varieties of tall fescue, cocksfoot and phalaris are adapted for climate with annual rainfall >500 mm and accumulated summer water deficit <700 mm (Leliévre *et al.*, 2008). Summer dormancy and dehydration tolerance are considered as the main drought tolerance traits (Norton and Volaire, 2012). Porqueddu and Carneiro (unpubl. data) conducted a multi-site comparison that revealed the higher digestibility of seven cocksfoot cultivars (except for subsp. hispanica Kasbah) compared with six tall fescue cultivars. Wide intra-specific variability was observed for N, NDF, ADF and ADL content, and digestibility. This experiment showed that most perennial grass varieties that are able to persist over long summer drought combine early autumn regrowth with high crude protein content (e.g., 23.5%

for the Sardinian ecotype Ottava). In winter and spring, crude protein content is halved and fibre content generally decreases, which tends to buffer digestibility. Little work has been done on the selection of reed canarygrass and perennial ryegrass. According to Gutman *et al.* (2001), more information on the effects of defoliation and grazing on biomass partitioning in perennial grasses is needed to improve the forage quality and production efficiency in Mediterranean grasslands.

Pasture mixtures available in southern Europe consist in a small number of annual legumes (subclover, medics, etc.) sometimes including low proportions of annual grasses (e.g. annual ryegrass, Italian ryegrass). In areas with higher rainfall, perennial grasses, such as cocksfoot and reed canarygrass, are used in mixtures. It is also frequent to find complex mixtures including up to 15-20 species (Porqueddu and Gonzales, 2006). Compared with pure stands, grass-legume mixtures provide higher yields with better seasonal distribution and limit the spreading of unsown species. The feeding value of the different grass-legume mixtures has been discussed by Maltoni et al. (2007). Mixtures have less seasonal variations in quality compared with pure stands. According to Norton and Volaire (2012), it may thus be possible to develop a stable pasture mixture comprising summer dormant and summer active species/varieties so that any moisture available throughout the year can be utilized by one of the mixture component. Our meta-analysis did not reveal any variations in the response of grasses, forbs and legumes to elevated CO2, warming and drought. Climate change is thus not expected to directly affect the chemical composition of grasses and legumes, but could shift their relative abundance in mixtures according to the previously discussed adaptations of functional types.

V - Conclusion

In this review, we analyzed the single effects of elevated CO₂, warming or precipitation change on the main forage characteristics. While many studies have investigated changes in nitrogen content, less information is available for non-structural carbohydrates. Fibres and in vitro digestibility were recorded in a very limited number of studies, and were on average similar to those in current climatic conditions. Overall, we thus did not observe any dramatic change in forage quality induced by climate change factors, apart from those that may result from shifts in grassland botanical composition. The combined effects of climate change factors and the effect of extreme events were seldom investigated. Our meta-analysis outputs (e.g. contrasting response of N to each factor in Figure 1), literature reviews (Dieleman et al., 2012) and some pioneer experiments testing combinations of climatic factors (Read and Morgan, 1996; Larsen et al., 2011; Cantarel et al., 2013) suggest that their combined effects on forage quality cannot be easily predicted from single factor responses. Further experiments should thus be carried out focusing on these combined effects. In addition, response to extreme events can differ from those obtained under moderate warming and drought (Benot et al., 2013; Niderkorn et al., 2014), and should thus be further tested. Very few data are also available for Mediterranean areas, which prevented any comparison apart from the response of N forage content to elevated CO₂. The field manipulation experiments we used in the meta-analysis have a strong predictive power, and allow a precise monitoring of all system variables. However, they may exacerbate the effects of natural climatic changes on plant ecosystem processes (Leuzinger et al., 2011), which might in turn affect forage quality. Management options could buffer the effects of climate change on forage quality. However, they were only investigated in a limited number of studies with mown grasslands (e.g. Zanetti et al., 1997; Daepp et al. 2000; Picon-Cochard et al., 2004). Long-term experiments that follow vegetation dynamics as a response to climate variability (LTER in the US, SOERE in France, etc.) are closer to natural pedoclimatic conditions, take account of climate variability (gradual natural trends, extreme events), and allow testing for the effects of grazing management. It is thus likely that predicting forage quality from grasslands in a changing climate will require both approaches to be pursued in a coordinated way.

References

- Allard V., Newton P.C.D., Lieffering M., Clark H., Matthew C., Soussana J.F., Gray Y.S. 2003. Nitrogen cycling in grazed pastures at elevated CO₂: N returns by ruminants. Global Change Biology 9, 1731-1742.
- Aufrère J., Demarquilly C. 1989. Predicting Organic Matter Digestibility of Forage by Two Pepsin-cellulase Methods: In: Jarrige, R. (ed.), XVI International Grasslands Congress, Nice, Vol. 2, pp. 877–878.
- Bai E., Li S., Xu W., Li W., Dai W., Jiang P., 2013. A meta-analysis of experimental warming effects on terrestrial nitrogen pools and dynamics. New Phytologist 199, 441-451.
- Beatty D., Barnes A., Taylor E., Maloney S. 2008. Do changes in feed intake or ambient temperature cause changes in cattle rumen temperature relative to core temperature? Journal of Thermal Biology 33, 12-19.
- Benot M.L., Saccone P., Vincente R., Pautrat E., Morvan-Bertrand A., Decau M.L., Grigulis K., Prud'homme M.P., Lavorel S. 2013. How extreme summer weather may limit control of *Festuca paniculata* by mowing in subalpine grasslands. Plant Ecology & Diversity 6, 393-404.
- Bernabucci U., Lacetera N., Danieli P.P., Bani P., Nardone A., Ronchi B. 2009. Influence of different periods of exposure to hot environment on rumen function and diet digestibility in sheep. International Journal of Biometeorology 53, 387-395.
- Buxton D.R., Fales S.L. 1994. Plant environment and quality. In: Fahey, G.C., Collins, M., Mertens, D.R., Moser, L.E. (eds.): Quality, Evaluation and Utilization. Madison, pp. 155-199.
- Campbell B.D., Stafford Smith D.M., Ash A.J., Fuhrer J., Gifford R.M., Hiernaux P., Howden S.M., Jones M.B., Ludwig J.A., Manderscheid R., Morgan J.A., Newton P.C.D., Nösberger J., Owensby C.E., Soussana J.F., Tuba Z., ZuoZhong C. 2000. A synthesis of recent global change research on pasture and rangeland production: Reduced uncertainties and their management implications. Agriculture, Ecosystems and Environment 82, 39-55.
- Cantarel A.A.M., Bloor J.M.G., Soussana J.F. 2013. Four years of simulated climate change reduces above-ground productivity and alters functional diversity in a grassland ecosystem. Journal of Vegetation Science 24, 113-126.
- Cocks P.S., Gintzburger G. 1993. Long-term sustainability of livestock-producting farming systems in contrasting regions with Mediterranean-type climates. In: Proceedings of the XVII International Grassland Congress, 8-21 February, Palmerston North, New Zealand, pp. 247-252.
- Collins M., Knutti R., Arblaster J., Dufresne J.L., Fichefet T., Friedlingstein P., Gao X., Gutowski W.J., Johns T., Krinner G., Shongwe M., Tebaldi C., Weaver A.J., Wehner M. 2013. Long-term Climate Change: Projections, Commitments and Irreversibility. In: Climate Change 2013: The Physical Science Basis. Contribution of Working Group I to the Fifth Assessment Report of the Intergovernmental Panel on Climate Change (Stocker T.F. et al., eds.). Cambridge University Press, Cambridge, New-York.
- Craine J.M., Elmore A.J., Olson K.C., Tolleson D. 2010. Climate change and cattle nutritional stress. Global Change Biology 16, 2901-2911.
- Daepp M., Suter D., Almeida J.P.F., Isopp H., Hartwig U.A., Frehner M., Blum H., Nösberger J., Lüscher A. 2000. Yield response of *Lolium perenne* swards to free air CO₂ enrichment increased over six years in a high-N-input system on fertile soil. Global Change Biology 6, 805-816.
- Deetz D.A., Jung H.G., Buxton D.R. 1996. Water-deficit effects on cell-wall composition and in vitro degradability of structural polysaccharides from alfalfa stems. Crop Science 36, 383-388.
- Dieleman W.I.J., Vicca S., Dijkstra F.A., Hagedorn F., Hovenden M.J., Larsen K.S., Morgan J.A., Volder A., Beier C., Dukes J.S., King J., Leuzinger S., Linder S., Luo Y., Oren R., De Angelis P., Tingey D., Hoosbeek M.R., Janssens I.A. 2012. Simple additive effects are rare: a quantitative review of plant biomass and soil process responses to combined manipulations of CO2 and temperature. Global Change Biology 18, 2681–2693.
- Gutman M., Noy-Meir I., Pluda D., Seligman N.A., Rothman S., Sternberg M. 2001. Biomass partitioning following defoliation of annual and perennial Mediterranean grasses. Conservation Ecology 5, 1-12
- Halim R.A., Buxton D.R., Hattendorf M.J., Carlson R.E. 1989. Water-stress effects on alfalfa forage quality after adjustment for maturity differences. Agronomy Journal 81, 189-194.
- Hartwig U.A., Lüscher A., Daepp M., Blum H., Soussana J.F., Nösberger J. 2000. Due to symbiotic N₂ fixation, five years of elevated atmospheric pCO₂ had no effect on litter N concentration in a fertile grassland ecosystem. Plant and Soil 224, 43-50.
- Hayes D.C. 1985. Seasonal nitrogen translocation in big bluestem during drought conditions. Journal of Range Management 38, 406–410.

- Hebeisen T., Lüscher A., Zanetti S., Fischer B.U., Hartwig U.A., Frehner M., Hendrey G.R., Blum H., Nösberger J. 1997. Growth response of *Trifolium repens* L. and *Lolium perenne* L. as monocultures and bi-species mixture to free air CO₂ enrichment and management. Global Change Biology 3, 149-160.
- **Hopkins A., Del Prado A. 2007.** Implications of climate change for grasslands in Europe: impacts, adaptations and mitigation options: a review. Grass and Forage Science 62, 118-126.
- IPCC 2013a. Climate Change 2013: The Physical Science Basis. Contribution of Working Group I to the Fifth Assessment Report of the Intergovernmental Panel on Climate Change (Stocker T.F. et al. eds.). Cambridge University Press, Cambridge, New-York, 1535 pp.
- IPCC 2013b. Annex I: Atlas of Global and Regional Climate Projections. In: van Oldenborgh G.J. et al. (eds.) Climate Change 2013: The Physical Science Basis. Contribution of Working Group I to the Fifth Assessment Report of the Intergovernmental Panel on Climate Change (Stocker T.F. et al. eds.). Cambridge University Press, Cambridge, New-York.
- IPCC 2013c. Annex II: Climate System Scenario Tables. In: Prather M. et al. (eds.) Climate Change 2013: The Physical Science Basis. Contribution of Working Group I to the Fifth Assessment Report of the Intergovernmental Panel on Climate Change (Stocker T.F. et al. eds.). Cambridge University Press, Cambridge, New-York.
- Izaurralde R.C., Thomson A.M., Morgan J.A., Fay P.A., Polley H.W., Hatfield J.L. 2011. Climate impacts on agriculture: Implications for forage and rangeland production. Agronomy Journal 103, 371-381.
- Larsen K.S., Andresen L.C., Beier C., Jonasson S., Albert K.R., Ambus P., Arndal M.F., Carter M.S., Christensen S., Holmstrup M., Ibrom A., Kongstad J., van der Linden L., Maraldo K., Michelsen A., Mikkelsen T.N., Pilegaard K., Priemé A., Ro-Poulsen H., Schmidt I.K., Selsted M.B., Stevnbak K. 2011. Reduced N cycling I response to elevated CO₂, warming, and drought in a Danish heathland: Synthesizing results of the CLIMAITE project after two years of treatments. Global Change Biology 17, 1884-1899
- Global Change Biology 17, 1884-1899. **Leliévre F., Norton M.R., Volaire F. 2008**. Perennial grasses in rainfed Mediterranean farming systems Current and potential role. Options Méditerranéennes 79, 137-144.
- **Leliévre F., Sala A., Volaire F. 2010.** Climate change at the temperate-Mediterranean interface in southern France and impacts on grassland production. Options Méditerranéennes A-9, 187-192.
- Leuzinger S., Luo Y., Beier C., Dieleman W., Vicca S., Körner C. 2011. Do global change experiments overestimate impacts on terrestrial ecosystems? Trends in Ecology & Evolution 26, 236-241.
- Lu C. 1989. Effects of heat stress on goat production. Small Ruminant Research 2, 151-162.
- Lüscher A., Daepp M., Blum H., Hartwig U.A., Nösberger J. 2004. Fertile temperate grassland under elevated atmospheric CO₂ role of feed-back mechanisms and availability of growth resources. European Journal of Agronomy 21, 379-398.
- Lüscher A., Hebeisen T., Zanetti S., Hartwig U.A., Blum H., Hendrey G.R., Nösberger J. 1996.

 Differences between legumes and non-legumes of permanent grassland in their responses to free-air carbon dioxide enrichment: Its effect on competition in a multispecies mixture. In: Körner C., Bazzaz F. (Eds.), Carbon dioxide, populations, and communities. Academic Press, San Diego, CA, pp 287-300.
- Maltoni S., Molle G., Porqueddu C., Connolly J., Brophy C., Decandia M. 2007. The potential feeding value of grass-legume mixtures in dry Mediterranean conditions. In: A. Helgadottir and E. Pötsch (eds.). Final Meeting of COST Action 852, Raumberg-Gumpenstein (Austria) 30 August 3 September 2006, pp. 149-152.
- Miaron J.O., Christopherson R. 1992. Effect of prolonged thermal exposure on heat production, reticular motility, rumen-fluid and-particulate passage-rate constants, and apparent digestibility in steers. Canadian Journal of Animal Science 72, 809-819.
- Milchunas D.G., King J.Y., Mosier A.R., Moore J.C., Morgan J.A., Quirk M.H., Slusser J.R. 2004. UV radiation effects on plant growth and forage quality in a shortgrass steppe ecosystem. Photochemistry and Photobiology 79, 404-410.
- Milchunas D.G., Mosier A.R., Morgan J.A., LeCain D.R., King J.Y., Nelson J.A. 2005. Elevated CO₂ and defoliation effects on a shortgrass steppe: Forage quality versus quantity for ruminants. Agriculture, Ecosystems and Environment 111, 166-184.
- Moore K.J., Jung H.J.G. 2001. Lignin and fiber digestion. Journal of Range Management 54, 420-430.
- Morgan J.A., Mosier A.R., Milchunas D.G., LeCain D.R., Nelson J.A. 2004. CO2 enhances productivity, alters species composition, and reduces digestibility of shortgrass steppe vegetation. Ecological Applications 14, 208–219.
- **Murphy K.L., Burke I.C., Vinton M.A. et al. 2002.** Regional analysis of litter quality in the central grassland region of North America. Journal of Vegetation Science 13, 395–402.
- Nettier B., Dobremez L., Coussy J.L., Romagny T. 2010. Attitudes of livestock farmers and sensitivity of livestock farming systems to drought conditions in the French Alps. Journal of Alpine Research 08-4

- Niderkorn V., Ginane C., Dumont B., Andueza D., Le Morvan A., Morvan-Bertrand A., Picon-Cochard C. 2014. Changes in grassland forage quality under climate change including an extreme summer event. Options Méditerranéennes (this issue).
- **Norton M.R., Volaire F. 2012.** Selection of pasture and forage species adapted to changing environmental conditions in Mediterranean climates. Options Méditerranéennes, A-102, 119-127.
- O'Brien M., Rhoads R., Sanders S., Duff G., Baumgard L. 2010. Metabolic adaptations to heat stress in growing cattle. Domestic Animal Endocrinology 38, 86-94.
- Peterson P.R., Sheaffer C.C., Hall M.H. 1992. Drought effects on perennial forage legume yield and quality. Agronomy Journal 84, 774-779.
- **Picon-Cochard C., Teyssonneyre F., Besle J.M., Soussana J.F. 2004.** Effects of elevated CO₂ and cutting frequency on the productivity and herbage quality of a semi-natural grassland. European Journal of Agronomy 20, 363-377.
- Picon-Cochard C., Bloor J., Zwicke M., Duru M. 2013. Impacts du changement climatique sur les prairies permanentes. Fourrages 214, 127-134.
- Porqueddu C. 2001. Screening germplasm and varieties for forage quality: Constraints and potentials in annual medics. In: Proceedings of the XIV Eucarpia Medicago spp. Group Meeting on "Quality in lucerne and medics for animal production". Zaragoza, Lleida (Spain), 12-15 Sept. 2001, pp. 89-98.
- Porqueddu C., Gonzales F. 2006. Role and potential of annual pasture legumes in Mediterranean farming systems. Grassland Science in Europe 11, 221-231.
- Re G.A., Piluzza G., Sulas L., Franca A., Porqueddu C., Sanna F., Bullitta S. 2014. Condensed tannins accumulation and nitrogen fixation potential of *Onobrychis viciifolia* Scop. grown in a Mediterranean environment. Journal of the Science of Food and Agriculture 94, 639-645.
- **Read J.J., Morgan J.A. 1996.** Growth and partitioning in *Pascopyrum smithii* (C₃) and *Bouteloua gracilis* (C₄) as influenced by carbon dioxide and temperature. Annals of Botany 77, 487-496.
- Reaside M.C., Nie Z.N., Clark S.G., Partington D.L., Behrendt R., Real D. 2013. Evaluation of tedera [(Bituminaria bituminosa (L.) C.H. Stirton var. albomarginata)] as a forage alternative for sheep in temperate southern Australia. Crop and Pasture Science 63, 1135-1144.
- Rodgers V.L., Hoeppner S.S., Daley M.J., Dukes J.S. 2012. Leaf-level gas exchange and foliar chemistry of common old-field species responding to warming and precipitation treatments. International Journal of Plant Sciences 173, 957-970.
- Schär C., Vidale P.L., Lüthi D., Frei C., Häberli C., Liniger M., Appenzeller C. 2004. The role of increasing temperature variability for European summer heat waves. Nature 427, 332-336.
- Schneider P., Beede D., Wilcox C. 1988. Nycterohemeral patterns of acid-base status, mineral concentrations and digestive function of lactating cows in natural or chamber heat stress environments. Journal of Animal Science 66, 112-125.
- **Sebastià M.T. 2007**. Plant guilds drive biomass response to global warming and water availability in subalpine grassland. Journal of Applied Ecology 44, 158-167.
- Silanikove N. 1992. Effects of water scarcity and hot environment on appetite and digestion in ruminants: a review. Livestock Production Science 30, 175-194.
- Skinner R.H., Gustine D.L., Sanderson M.A. 2004. Growth, water relations, and nutritive value of pasture species mixtures under moisture stress. Crop Science 44, 1361-1369.
- Soussana J.F., Lüscher A. 2007. Temperate grasslands and global atmospheric change: a review. Grass and Forage Science 62, 127-134.
- Soussana J.F., Teyssonneyre F., Picon-Cochard C., Casella E., Besle J.M., Lherm M., Loiseau P. 2002. Impacts des changements climatiques et atmosphériques sur la prairie et sa production. Fourrages 169, 3-24.
- Stampfli A., Zeiter M. 2004. Plant regeneration directs changes in grassland composition after extreme drought: a 13-year study in southern Switzerland. Journal of Ecology 92, 568-576.
- Sternberg M., Brown V.K., Masters G.J., Clarke I.P. 1999. Plant community dynamics in a calcareous grassland under climate change manipulations. Plant Ecology 143, 29-37.
- Sulas L. 2005. The future role of forage legumes in Mediterranean-climate areas. In: Reynolds S. and Frame J. (eds) Grasslands: Developments Opportunities Perspectives. FAO Science Publishers, Inc Plymouth UK, pp. 29-54.
- **Teyssonneyre F., Picon-Cochard C., Falcimagne R., Soussana J.F. 2002.** Effects of elevated CO₂ and cutting frequency on plant community structure in a temperate grassland. Global Change Biology 8, 1034-1046.
- **Tilley J.M., Terry R.A. 1963**. A two-stage technique for the in vitro digestion of forage crops. Journal of British Grassland Society 18, 104–111.
- Walgenbach R.P., Marten G.C., Blake G.R. 1981. Release of soluble protein and nitrogen in alfalfa. I. Influence of growth temperature and soil moisture. Crop Science 21, 843-849.
- Walter J., Grant K., Beierkuhnlein C., Kreyling J., Weber M., Jentsch A. 2012a. Increased rainfall variability reduces biomass and forage quality of temperate grassland largely independent of mowing frequency. Agriculture Ecosystems & Environment 148, 1-10.

- Walter J., Hein R., Auge H., Beierkuhnlein C., Loffler S., Reifenrath K., Schadler M., Weber M., Jentsch A. 2012b. How do extreme drought and plant community composition affect host plant metabolites and herbivore performance? Arthropod-Plant Interactions 6, 15-25.
- Wang D., Heckathorn S., Wang X., Philpott S. 2012. A meta-analysis of plant physiological and growth responses to temperature and elevated CO₂. Oecologia 169, 1-13.
- West J.W. 2003. Effects of heat-stress on production in dairy cows. Journal of Dairy Science 86, 2131-2144.
- Wilson J., Deinum B., Engels F. 1991. Temperature effects on anatomy and digestibility of leaf and stem of tropical and temperate forage species. Netherlands Journal of Agricultural Science 39, 31-48.
- Xu S.X., Zhao X.Q., Sun P., Zhao T.B., Zhao W., Xue B. 2002. A simulative study on effects of climate warming on nutrient contents and in vitro digestibility of herbage grown in Qinghai-Xizang Plateau. Acta Botanica Sinica 44, 1357-1364.
- Xu X., Sherry R.A., Niu S.L., Li D.J., Luo Y.Q. 2013. Net primary productivity and rain-use efficiency as affected by warming, altered precipitation, and clipping in a mixed-grass prairie. Global Change Biology 19, 2753-2764.
- Zanetti S., Hartwig U.A., Van Kessel C., Lüscher A., Hebeisen T., Frehner M., Fischer B.U., Hendrey G.R., Blum H., Nösberger J. 1997. Does nitrogen nutrition restrict the CO₂ response of fertile grassland lacking legumes? Oecologia 112, 17-25.