

# Heritability of boldness and hypoxia avoidance in European seabass, Dicentrarchus labrax

Sebastien Ferrari, Khaled Horri, François Allal, Alain Vergnet, David Benhaim, Marc Vandeputte, Béatrice Chatain, Marie-Laure Bégout

# ▶ To cite this version:

Sebastien Ferrari, Khaled Horri, François Allal, Alain Vergnet, David Benhaim, et al.. Heritability of boldness and hypoxia avoidance in European seabass, Dicentrarchus labrax. PLoS ONE, 2016, 11 (12), pp.1-16. 10.1371/journal.pone.0168506 . hal-01602254

# HAL Id: hal-01602254 https://hal.science/hal-01602254

Submitted on 27 May 2020  $\,$ 

**HAL** is a multi-disciplinary open access archive for the deposit and dissemination of scientific research documents, whether they are published or not. The documents may come from teaching and research institutions in France or abroad, or from public or private research centers. L'archive ouverte pluridisciplinaire **HAL**, est destinée au dépôt et à la diffusion de documents scientifiques de niveau recherche, publiés ou non, émanant des établissements d'enseignement et de recherche français ou étrangers, des laboratoires publics ou privés.



Distributed under a Creative Commons Attribution 4.0 International License



# 

**Citation:** Ferrari S, Horri K, Allal F, Vergnet A, Benhaim D, Vandeputte M, et al. (2016) Heritability of Boldness and Hypoxia Avoidance in European Seabass, *Dicentrarchus labrax*. PLoS ONE 11(12): e0168506. doi:10.1371/journal.pone.0168506

Editor: Peng Xu, Xiamen University, CHINA

Received: August 22, 2016

Accepted: December 1, 2016

Published: December 19, 2016

**Copyright:** © 2016 Ferrari et al. This is an open access article distributed under the terms of the Creative Commons Attribution License, which permits unrestricted use, distribution, and reproduction in any medium, provided the original author and source are credited.

Data Availability Statement: The dataset underlying our findings is available in the institutional public data repository (SEANOE: <u>http://</u> www.seanoe.org/).

Funding: This research project was supported by the European Commission under the 7th Framework Program FP7-KBBE-2010-4 Contract No. 265957 COPEWELL. The PhD work of Sébastien Ferrari was supported by the Conseil Général de la Charente-Maritime.

**Competing Interests:** The authors have declared that no competing interests exist.

**RESEARCH ARTICLE** 

# Heritability of Boldness and Hypoxia Avoidance in European Seabass, *Dicentrarchus labrax*

# Sébastien Ferrari<sup>1®</sup>\*, Khaled Horri<sup>2®</sup>, François Allal<sup>2</sup>, Alain Vergnet<sup>2</sup>, David Benhaim<sup>3,4</sup>, Marc Vandeputte<sup>5,6</sup>, Béatrice Chatain<sup>2</sup>, Marie-Laure Bégout<sup>1</sup>\*

1 Ifremer, Fisheries laboratory, Place Gaby Coll, L'Houmeau, France, 2 Ifremer, MARBEC UMR9190, Chemin de Maguelone, Palavas-les-Flots, France, 3 Laboratoire universitaire des sciences appliquées de Cherbourg, Normandie Univ, UNICAEN, LUSAC, Cherbourg, France, 4 Conservatoire National des Arts et Métiers. Intechmer, Cherbourg, France, 5 GABI, INRA, AgroParisTech, Université Paris-Saclay Jouy-en-Josas, France, 6 Ifremer, L3AS, Chemin de Maguelone, Palavas-les-Flots, France

• These authors contributed equally to this work.

\* sebferrari@hotmail.fr (SF); Marie.Laure.Begout@ifremer.fr (MLB)

# Abstract

To understand the genetic basis of coping style in European seabass, fish from a full factorial mating (10 females x 50 males) were reared in common garden and individually tagged. Individuals coping style was characterized through behavior tests at four different ages, categorizing fish into proactive or reactive: a hypoxia avoidance test (at 255 days post hatching, dph) and 3 risk-taking tests (at 276, 286 and 304 dph). We observed significant heritability of the coping style, higher for the average of risk-taking scores ( $h^2 = 0.45 \pm 0.14$ ) than for the hypoxia avoidance test ( $h^2 = 0.19 \pm 0.10$ ). The genetic correlations between the three risktaking scores were very high (r<sub>A</sub> = 0.96–0.99) showing that although their repeatability was moderately high ( $r_P = 0.64-0.72$ ), successive risk-taking tests evaluated the same genetic variation. A mild genetic correlation between the results of the hypoxia avoidance test and the average of risk-taking scores  $(0.45 \pm 0.27)$  suggested that hypoxia avoidance and risktaking tests do not address exactly the same behavioral and physiological responses. Genetic correlations between weight and risk taking traits showed negative values whatever the test used in our population *i.e.* reactive individual weights were larger. The results of this quantitative genetic analysis suggest a potential for the development of selection programs based on coping styles that could increase seabass welfare without altering growth performances. Overall, it also contributes to a better understanding of the origin and the significance of individual behavioral differences.

## Introduction

Recent years have seen a growth of interest towards the causes and consequences of consistent differences in individual behavior over time or contexts constituting so-called "coping styles" or "personality" [1–4]. It has been clearly identified that, within species, individuals may react

differently to the same situation. This inter-individual variability is generated by a collection of correlated physiological and behavioral responses, resulting in only a limited number of behavioral phenotypes. Coping style covers numerous traits such as boldness and shyness, avoidance of novelty, exploration, activity, aggressiveness and sociability [5]. Various behavioral models reflecting coping strategies exist for mammals, birds and teleosts such as cichlids, salmonids, sticklebacks and a large number of tropical fish (reviewed in [6] and [7]). This inter-individual variability in behavioral and physiological responses is conserved between taxa, suggesting it is genetically determined. A better understanding of this inter-individual variation is essential to improve our knowledge of the adaptive value of behavior [1, 8].

Individuals from a fish population can be clustered into two main categories, based on their predisposition to take risks: bold and shy [9]. Usually, boldness is associated with a proactive strategy whereas shyness is associated with a reactive strategy. Proactive individuals tend to engage in active avoidance or cope with stressful stimuli [10, 11] through a "fight or flight" response. Their behaviors differ from that of reactive individuals: 1) they are more aggressive/ dominant [3, 12], 2) they show greater motivation to feed after transfer to a novel environment [6], 3) they rapidly approach new objects [3], 4) they take more risks (i.e. they are bolder) and are more likely to explore when exposed to novelty [13–16] and 5) they tend to develop behavioral routines [17, 18]. Physiologically, a proactive strategy is associated with a lower hypothal-amus-pituitary-inter-renal (HPI) activity [6, 19–21] and a higher sympathetic reactivity [6] than the reactive strategy.

Usually, behavioral studies aiming at characterizing coping style are carried out on small samples, using time consuming individual tests. These tests do not make the characterization of a large number of individuals possible, while this is a prerequisite for quantitative genetics studies [22]. However, recent work developed tests characterizing fish coping style in small to medium size groups: hypoxia avoidance test (N = 24 in [3, 16, 23]) and risk taking test (N = 24 in [3], N = 30 in [16], N = 60 in [24], N = 500 in [25]). The first test, hypoxia avoidance test, was based on previous studies showing that fish with divergent stress coping styles react differently to hypoxic conditions [26, 27]. This suggests that measuring how fish escape hypoxic conditions can qualify individuals within a population with respect to stress coping style, taking activity, boldness and hypoxia tolerance into account [3, 7, 16, 23]. The second one, risk taking test, has been successfully used to characterize fish boldness and activity in numerous experiments [3, 16, 24–26, 28].

Genetic variability of behavioral variation in teleosts has been studied only by a few authors [29-31]. To go further in the understanding of the origin and the significance of individual behavioral differences, it is important to improve our knowledge on the genetic basis of coping style and of its interactions with environmental conditions. Heritability, the proportion of phenotypic variance that can be attributed to additive genetic variance is estimated by measuring the similarity between relatives [32, 33]. Genetics of fish personality traits and coping style is still in its infancy, but some studies have shown Quantitative Trait Loci (QTL, in zebrafish, Danio rerio [34]) or genetic variance or heritability of boldness [30, 35]. Heritability of stress response, particularly post-stress plasmatic cortisol has been mainly studied in salmonids [36– 42] and recently in European seabass, *Dicentrarchus labrax* [43, 44]. Divergent strains on poststress plasmatic cortisol level have been developed in rainbow trout [41, 42]. This divergent selection led to strains also divergent for numerous traits of interest related to behavior, physiology and neurophysiology, making rainbow trout a model species for behavioral selection in teleosts [6, 20, 45-50]. It has also been shown that farmed trout populations selected for growth display proactive behavior [51]. All these studies suggest a potential for selection of individuals based on their coping styles. Understanding the genetic basis of these traits is key to understand the evolution of populations in changing environmental contexts [52].

Especially, quantitative genetics approaches could be of great value, as genetic variance is the major factor underlying the capacity of a trait to evolve in a population [32]. Moreover, evaluating different component traits under a quantitative genetics framework may help understand which part of the observed covariation between traits is of genetic or environmental origin [53]. As it is acknowledged that coping style might be composed by multi-dimensional independent components [54] efficient methods to assess the quantitative genetic components of coping styles are needed.

European seabass is a major species for Mediterranean aquaculture, but also a model species for genetic studies in marine fish. Genetic variability of growth performance and sex ratio in this species has been well established [55–61], but no study exists concerning the genetic variability of behavioral traits linked to coping style, and the genetic correlations between coping style and production traits such as growth.

In this study, we coupled genetic analyses of growth with that of boldness and hypoxia avoidance, using microsatellites to perform parental assignment and identify families, a widely applied method in fish, which enables rearing numerous families in common garden and thus controlling environmental effects, which then cannot confound family effects [61]. The aims of this study were therefore 1) to estimate the heritability of coping style traits (herein boldness and hypoxia avoidance which encompasses the individual measure of both risk taking and hypoxia sensitivity) and 2) to estimate the genetic and phenotypic correlations between growth and these traits.

### **Material and Methods**

#### Ethical approval

All procedures performed in studies involving animals were in accordance with the ethical standards of the institution and followed the European Directive 2010/63 UE; this study was conducted under the official national license of M.L. Bégout (17-010). All fish handling procedures (except just before behavioral tests) were conducted under anesthesia to minimize animal stress and suffering. Fish behavior was monitored daily, and humane endpoints (euthanasia by an excess of anesthetic dose) were planned in case fish would exhibit abnormal behavior (isolation from the group with slow and erratic swimming during two consecutive days). The sample size was determined according to simulations performed for heritability estimation protocols, where protocols with 50 sires and 30 offspring per sire were devised appropriate to estimate both genetic parameters for binary traits such as hypoxia avoidance [62] and genetic parameters for continuous traits [63]. The expected mortality rate, unavoidable in experiments with that many fish and lasting 218 days, was between 2 and 3%, and this is why 1536 individuals were tagged to obtain the expected sample size of 1500. However, the total observed mortality (6.9%) was in excess of this expectation, due to a short term disease outbreak (Tenacibaculum maritimum) just after tagging at 179 dph which was promptly cured by our veterinarian.

#### Broodstock selection, mating and rearing conditions

Fish were produced according to a full factorial mating design from first generation domesticated West Mediterranean broodstock, combining 10 dams and 50 sires by *in vitro* fertilization, giving a theoretical number of 500 full-sib families. The number of parents and offspring sample size was optimized in order to have reliable heritability estimates, based on simulations performed earlier for binary traits [62] and continuous traits [22, 63]. Mating was carried out using the procedures described in [64]. After fertilization, eggs were pooled and reared in common garden following seabass rearing standards [65]. A random sample of offspring  $(13.2 \pm 4.3 \text{ g mean body weight; N = 1536})$  were individually tagged at 179 days post hatching (dph) using PIT tags for longitudinal follow up (growth and behavioral analyses). At the time of tagging, they were fin-clipped (0.5 cm<sup>2</sup> caudal fin sample) using scissors for DNA extraction, microsatellite genotyping and parental assignment. Tagged fish were stocked in a single 5 m<sup>3</sup> tank within a recirculating bio-filtered system, with water at  $21.9 \pm 1.7$ °C, salinity of 37.9 and under a photophase of 12 hours. Fish were fed *ad libitum* by self-feeder using a standard aquaculture diet (Neo-grower, Le Gouessant, France) all along the experiment duration.

#### Growth performances

The variable chosen to evaluate biological performances over time was the body weight (BW) and growth of all fish was followed from 179 dph to 397dph.

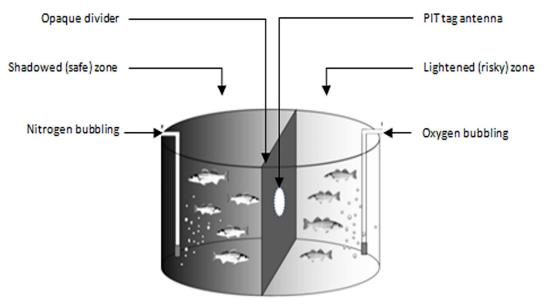
Biometric measurements were performed under anesthesia (Benzocaine, 200 ppm, after tranquilization in the rearing tank with 70 ppm Benzocaine) at 179, 200, 228, 256, 305, 325 and 397 dph. Two days before each biometric measurement, fish were fasted. At each biometric measurement, they were individually identified using a PIT tag reader and weighed to the nearest 0.1 g. At 397 dph, all fish were sacrificed by anesthetic overdose using 400 ppm of Benzocaine, weighed and dissected for identification of sex by visual inspection of the gonads following Menu et al., [66].

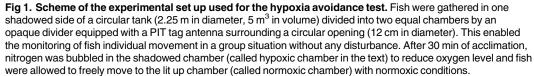
### Parental assignment

DNA extraction and the genotyping of twelve microsatellite markers were performed by LABOGENA-DNA, the French laboratory for livestock genotyping (ISO 17025 accredited, Jouy-en-Josas, France) for every sire, dam and offspring. Using these multilocus genotypes, fish parentage assignment was performed with VITASSIGN [67] following authors recommendations, with two allelic mismatches tolerated.

#### Characterization of coping styles

Hypoxia avoidance test. The hypoxia avoidance test was carried out at 255 dph on 1442 individuals held in a circular tank (5 m<sup>3</sup>, h: 144 cm, diameter: 210 cm, water height: 140 cm, Fig 1), which was strictly identical in size to the rearing tank. This tank was divided in two equal zones by an opaque divider with a circular opening ( $\emptyset$  12cm) placed at 96 cm from the bottom, and equipped with a PIT tag antenna connected to a computer for data acquisition (Dorset, The Netherlands, adapted from Laursen et al., [23]). Each resulting chamber was considered to be a separate environment, individually equipped with an oxygen supply. All fish were placed in one chamber which was shadowed and subsequently considered as "safe" for the fish. The opening was closed for 30 minutes before the start of the test to allow fish acclimation. The test started with the switch from air and oxygen supply to nitrogen bubbling in the dark chamber containing the fish, progressively inducing hypoxic conditions during the experiment and further referred to as the "hypoxic" chamber. The second chamber of the tank, was maintained in normoxic conditions by oxygen supply (104.1% of saturation), and this hereafter called "normoxic" chamber was lit up to represent a "risky" area. Oxygen was monitored continuously using 3 oxymeters (Odeon<sup>®</sup>), two of them placed in the hypoxic chamber (one at the bottom and the other one under the water surface), and the third one placed in the middle of the water column of the normoxic chamber. The variables of interest were: individual time lapse to emerge from the hypoxia chamber to the normoxic chamber (emerg\_hypo, in min); the individual fish escape order; the oxygen level in the hypoxic area at the first passage of each fish from the hypoxic to the normoxic chamber (O2mean, in percentage of saturation, calculated as the mean oxygen concentration between the two oxymeters); and the number of

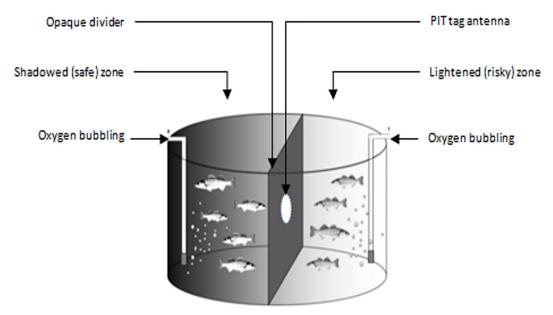


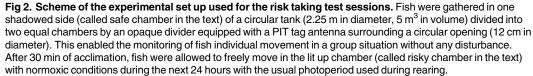


doi:10.1371/journal.pone.0168506.g001

passages from the hypoxic to the normoxic chamber (NBhypo). The hypoxia test was stopped after two hours, when 10.3% oxygen saturation was reached in the hypoxic chamber (water temperature 21.9°C, salinity 37.9). A binary variable was also computed defining hypoxia-tolerant (HT) fish (Hypo\_status = 0, when NBhypo = 0), also considered as reactive fish, and hypoxia avoider (HA) fish (Hypo\_status = 1, when NBhypo  $\geq$  1), also considered as proactive fish (23).

**Risk taking test.** Risk-taking behavior was assessed using the same experimental tank as for the hypoxia avoidance test, but maintaining optimal oxygen conditions in both chambers (Fig 2). Fish were transferred from their rearing tank into the shadowed chamber (hereafter called 'safe chamber' as opposed to the 'risky chamber'). The opening was blocked for 30 minutes before the start of the test to allow fish acclimation. Individual fish passages from the safe chamber to the risky chamber through the opaque divider were monitored during 24h, with the usual photoperiod used during rearing (12D/12N) maintained in the risky chamber. This test was carried out three times (hereafter called sessions) at 276, 286 and 304 dph (RT1, RT2 and RT3 respectively) on the 1430 remaining individuals in order to assess consistency of the behavioral responses observed. The same procedure was used and environmental conditions were kept constant for all three sessions. The variables of interest were: the individual timelapse to the first passage into the risky chamber (emerg\_RT1, emerg\_RT2, emerg\_RT3, in min) used to assess risk taking level; the total number of passages through the opaque divider for each individual (NBRT1, NBRT2, NBRT3) used as a proxy of individual activity level; and the binary variables RT1\_status, RT2\_status and RT3\_status defining risk takers (RT\_status = 1, when NBRT > 1) also referred as proactive, and risk avoiders (RT status = 0 when NBRT = 0) further considered as reactive (23). Finally, new consolidated variables were calculated as means of each variable (NBRTmean, RT\_status\_mean) over the three sessions in order to assess the genetic variability of these variables.





doi:10.1371/journal.pone.0168506.g002

**Statistical analyses.** Of the 1442 fish tested for Hypoxia Avoidance and consecutively the 1430 fish tested for Risk Taking, only 1243 could be unambiguously assigned to their parents, and among those 1155 were correctly sexed and were used for the statistical analyses. BW data were further analyzed as ln(BW) and back-transformed to original scale following [61].

Multi-trait sire models were applied to all traits, including BW at final biometric measurement, emerg\_hypo, O2mean, NBhypo, Hypo\_status, emerg\_RT1, emerg\_RT2, and emerg\_RT3, NBRT1, NBRT2, NBRT3, RT1\_status, RT2\_status and RT3\_status, to estimate (co) variance components:

$$Y_{ijk} = \mu + Sex_i + sire_j + \varepsilon_{ijk}$$

Where  $Y_{ijk}$  is the performance of the k<sup>th</sup> individual,  $\mu$  is the population mean, Sex<sub>i</sub> is the fixed effect of sex (i = 1 for males, 2 for females), sire<sub>j</sub> is the random additive genetic effect of sire j (j = 1 to 50) and  $\varepsilon_{iik}$  is the random residual.

For all traits, the heritability, phenotypic correlations  $(r_P)$  and genetic correlations  $(r_A)$  amongst traits were estimated from the variance components using ASReml version 4.1 [68]. As the sire variance component accounts for <sup>1</sup>/<sub>4</sub> of the additive genetic variance, heritability was estimated as follows:

$$h_t^2 = 4\sigma_{ts}^2/\sigma_{tp}^2$$

Where  $h_t^2$  is the heritability for the t<sup>th</sup> trait,  $\sigma_{ts}^2$  is the sire variance component for the t<sup>th</sup> trait and  $\sigma_{tp}^2$  the total phenotypic variance for the same trait [69].

For discrete binary traits, a generalized linear mixed effects model with binomial error structure and probit link function was used to estimate the sire variance component. In this

case, the heritability on the underlying (probit) scale was estimated as follow:

$$h_t^2 = 4\sigma_{ts}^2/(\sigma_{ts}^2 + \sigma_{\varepsilon}^2)$$

where  $\sigma_{\varepsilon}^2$  the residual variance on the underlying scale corresponding to the variance of the probit link which has a value of 1 [70].

For each trait, the significance of the random (sire) and fixed (sex) effects at a 5% alpha risk threshold was tested by likelihood ratio test (LRT) between nested models respecting marginality of the effects that are supposed to follow a  $\chi^2$  distribution under the null hypothesis (type II tests; [71]). Diagnostics based on residuals were performed to assess the adequacy of the model and compliance to the underlying assumptions.

Finally, factorial ANOVAs were used to compare mean body weight of fish according to their sex and coping style. Chi-square tests were used to compare proportions of fish characterized as proactive or reactive in each test as well as sex ratio.

#### Results

The dataset underlying our findings is available in the institutional public data repository (SEANOE: http://doi.org/10.17882/47080).

#### Parentage assignment

DNA quality was unexpectedly poor in many individuals, and only 1267 individuals out of the 1442 fish tested for hypoxia tolerance showed DNA amplification, with only 1144 having a complete genotype for all 12 markers (90.2%). Parentage assignment revealed 329 full sib families out of the 500 possible ones, with 1 to 28 fish per full-sib family, and 1243 individuals (86.2% of the total, but 98.1% of the fish with DNA amplification) were correctly assigned to their parents when tolerance for a maximum of 2 allelic mismatches between parents and offspring genotypes was allowed. Only 24 individuals (1.9%) were assigned to more than 2 parents and were therefore disqualified for further analyses. All dams gave progeny, although in highly variable numbers (124 on average, SD = 102, min = 7, max = 283). Out of 50 sires, only one displayed no contribution to the progeny, probably due to a bad sperm quality, and the contribution of the 49 sires with progeny was much more balanced than that of dams (25.4 offspring per sire on average, SD = 10.9, min = 7, max = 52). The dataset was thus appropriate to be analyzed with a sire model as proposed. The observed parental assignment rate is in the usual range for seabass, if we exclude the individuals not genotyped because of poor DNA quality [72].

#### Survival and basic growth survey

Mortality was moderate during the experiment (106 individuals, 6.9% in 218 days). At tagging at 179 dph, the mean body weight of fish was  $BW_{179_{dph}} = 13.2 \text{ g} (SD = 4.3)$  and reached  $BW_{397_{dph}} = 104.6 \text{ g} (SD = 39.0)$  at the end of the experiment.

#### Coping style

Number, proportions and mean body weight (at day of coping style) as well as the sex ratio of fish characterized as proactive and reactive during hypoxia avoidance test and the three sessions of risk taking test are reported in Table 1. Taking all tests and sessions together, we observed that 82.5% of the fish could be classified as reactive and 17.5% as proactive.

Using the hypoxia avoidance test, 83.5% of fish were characterized as reactive (at 256 dph, 572 males, BW = 31.9 g; 386 females, 45.6 g, Table 1) and 16.5% as proactive (134 males,



Table 1. Numbers, proportions, mean body weight and sex ratios of fish characterized by the hypoxia avoidance test, the three sessions of the risk taking test and the mean of the three sessions for all fish correctly assigned and with correct sex data (N = 1155 for hypoxia avoidance test, N = 1154 for RT1 RT2, RT3 and RT\_mean).

		voidance st	Risktaking test								
	Hypo_status		RT1_status		RT2_status		RT3_status		RT_status_mean		
Sex	М	F	М	F	М	F	м	F	м	F	
Reactive (number)	572	386	584	380	578	373	556	365	573	373	
BW (g)	31.9	45.6	47.1	66.1	47.0	65.8	47.2	65.6	47.1	65.8	
Proactive (number)	134	63	122	68	128	75	150	83	133	75	
BW (g)	29.5	46.9	41.2	63.6	42.1	65.1	41.9	66.0	41.7	64.9	
Reactive (in %)	81.02	85.97	82.72	84.82	81.87	83.26	78.75	81.47	81.16	83.26	
Proactive (in %)	18.98	14.03	17.28	15.18	18.13	16.74	21.25	18.53	18.84	16.74	

doi:10.1371/journal.pone.0168506.t001

BW = 29.5 g; 63 females, BW = 46.9 g, Table 1). Females had higher mean body weight than males ( $F_{(1, 1151)} = 240.1$ , p<0.001) but no effect of coping style and no interaction between sex and coping style were observed on body weight ( $F_{(1, 1151)} = 0.3$ , p = 0.64 and  $F_{(1, 1151)} = 3.4$ , p = 0.06 respectively).

Combining the three risk-taking test sessions, 82.2% of fish were characterized as reactive (after the third risk taking test, at 305 dph, 573 males, BW = 47.1 g; 373 females, 65.8 g, Table 1) and 17.8% as proactive (133 males, BW = 41.7 g; 75 females, BW = 64.9 g, Table 1). Mean body weights were different according to sex ( $F_{(1, 1150)} = 235.7$ , p<0.001) and to coping style as characterized by the risk taking test: reactive individuals had a higher mean body weight than proactive ones ( $55.0 \pm 0.7$  g and  $50.0 \pm 1.3$  g respectively,  $F_{(1, 1150)} = 7.3$ , p<0.01). No interaction between sex and coping style was observed ( $F_{(1, 1150)} = 1.09$ , p = 0.30).

Proportions of individuals in each category (*i.e.* reactive *vs.* proactive) remained stable between tests ( $D_f = 3$ ,  $\chi^2 = 6.38$ , p = 0.09) and were different according to the sex for the hypoxia avoidance test (Hypo\_Status:  $D_f = 1$ ,  $\chi^2 = 4.75$ , p = 0.03) but not for risk taking tests (RT1\_Status:  $D_f = 1$ ,  $\chi^2 = 0.88$ , p = 0.35; RT2\_Status:  $D_f = 1$ ,  $\chi^2 = 0.36$ , p = 0.55; RT3\_Status:  $D_f = 1$ ,  $\chi^2 = 1.26$ , p = 0.26; RT\_status\_mean:  $D_f = 1$ ,  $\chi^2 = 0.82$ , p = 0.37).

#### Heritability and traits correlations

Only fish correctly assigned with valid performances and identified sex were used (N = 1155) for analyses of genetic parameters. BW at the different measurements showed high heritability estimates (h<sup>2</sup> = 0.47–0.59), accompanied with extremely high genetic correlations (0.87  $\pm$  0.05 <  $r_{\rm A}(\rm BW)$  < 1.00 $\pm$ 0.00) as well as phenotypic correlations (0.70 $\pm$ 0.02 <  $r_{\rm P}(\rm BW)$  < 0.99 $\pm$ 0.00) between successive BW values.

Heritability estimates for variables of interest in hypoxia avoidance test are reported in Table 2. These values are relatively low (0.08–0.11), except for the variable Hypo\_Status (representing the hypoxia avoidance behavior) that showed a moderate heritability estimate (0.19 ± 0.10, Table 2). Hypo\_Status showed very high genetic correlation  $r_A > 0.92 \pm 0.44$  with the other variables measured in the same test, and especially a genetic correlation of  $0.98\pm 0.14$  was estimated between Hypo\_status and NBhypo. Another noticeable genetic correlation was observed between emerg\_hypo and O2mean ( $r_A = 1.00\pm 0.10$ , Table 2).

Heritability estimates, phenotypic and genetic correlations between the three successive risk taking test sessions are presented in Table 3. Risk-taking, measured by the binary trait RT\_Status, was shown to be highly heritable ( $h^2 = 0.36-0.55$ , Table 3). In addition, phenotypic correlations between successive risk-taking test sessions were relatively high (0.64–0.72,



Table 2. Heritabilities ( $h^2$ ), genetic correlations and phenotypic correlations estimated for the variables of hypoxia avoidance test using a sire **models.** Genetic correlations ± SE are presented above the diagonal, heritabilities  $h^2 \pm SE$  on the diagonal and phenotypic correlations under the diagonal. NE represents non estimable value due to bad model convergence.

Variables of interest	emerg_hypo	NBhypo	Hypo_status	O2mean	
emerg_hypo	0.11 (0.05)	0.80 (0.20)	NE	0.99 (0.04)	
NBhypo	0.55 (0.02)	0.08 (0.05)	0.98 (0.14)	0.84 (0.24)	
Hypo_status	NE	0.61 (0.01)	0.19 (0.10)	1.00 (0.10)	
O2mean	0.46 (0.01)	0.47 (0.02)	0.71 (0.01)	0.08 (0.05)	

doi:10.1371/journal.pone.0168506.t002

Table 3) showing that behavioral response was consistent over time. Finally, very high genetic correlations between sessions were observed (0.96–0.99). The variables emerg\_RT1, -2 and -3 showed moderate but significant heritabilities (0.20–0.21; Table 3). The variables NBRT1, -2 and -3 (representing activity levels) showed a low heritability (0.16 ± 0.06, for NBRT1, 0.04 ± 0.03 for NBRT2 and 0.09 ± 0.05 and NBRT3, Table 3). A weak phenotypic correlation was observed between NBRT1 and NBRT2 (0.24 ± 0.03) whereas the genetic correlation was high (0.87 ± 0.58). The phenotypic correlation between NBRT2 and NBRT3 was 0.43± 0.02 whereas the genetic correlation was 0.41 ± 0.45.

We then created new consolidated variables as means of each variable over the three sessions in order to assess the genetic variability of these variables (Table 4). Analyses showed important genetic correlations between the mean variables from the risk taking tests. Among them, RT\_Status\_mean (i.e. proactive-reactive category) showed the highest heritability (0.45  $\pm$  0.14). The phenotypic correlation between Hypo\_Status and RT\_status\_mean was weak ( $r_P = 0.10 \pm 0.03$ ), and the genetic correlation was moderate ( $r_G = 0.45 \pm 0.27$ , Table 4).

Genetic correlations between weight and variables from the hypoxia avoidance test (Hypo\_Status) were negative and stable over time ( $-0.62 \pm 0.24$  with BW at 179 dph to  $-0.53 \pm 0.28$  with BW at 397 dph). Genetic correlations between body weight and RT\_Status\_mean were also negative and stable ( $-0.28 \pm 0.20$  with BW at 179 dph to  $-0.32 \pm 0.19$  with BW at 325 dph).

#### Discussion

In the present study, we assessed the genetic variability of body weight and coping style in European seabass, as well as phenotypic and genetic correlations between these traits. Two tests were used for measuring five traits in different contexts. An hypoxia avoidance test

Table 3. Heritabilities ( $h^2$ ), genetic correlations and phenotypic correlations estimated for variables of the three risk taking test sessions using a sire models. Genetic correlations ± SE are presented above the diagonal, heritabilities  $h^2$  ±SE on the diagonal and phenotypic correlations under the diagonal.

Variables of interest	Risk taking test (sessions 1 to 3)									
	RT1_status	RT2_status	RT3_status	emerg_RT1	emerg_RT2	emerg_RT3	NBRT1	NBRT2	NBRT3	
RT1_status	0.55 (0.16)	0.96 (0.06)	0.99 (0.06)	-	-	-	-	-	-	
RT2_status	0.64 (0.01)	0.41 (0.14)	0.99 (0.05)	-	-	-	-	-	-	
RT3_status	0.66 (0.01)	0.72 (0.01)	0.36 (0.12)	-	-	-	-	-	-	
emerg_RT1	-	-	-	0.21 (0.07)	0.95 (0.06)	0.98 (0.06)	-	-	-	
emerg_RT2	-	-	-	0.67 (0.02)	0.21 (0.07)	0.97 (0.04)	-	-	-	
emerg_RT3	-	-	-	0.69 (0.01)	0.79 (0.01)	0.20 (0.07)	-	-	-	
NBRT1	-	-	-	-	-	-	0.16 (0.06)	0.87 (0.58)	0.77 (0.29)	
NBRT2	-	-	-	-	-	-	0.24 (0.03)	0.04 (0.03)	0.41 (0.45)	
NBRT3	-	-	-	-	-	-	0.18 (0.03)	0.43 (0.02)	0.09 (0.05)	

doi:10.1371/journal.pone.0168506.t003



Table 4. Heritabilities ( $h^2$ ), genetic correlations and phenotypic correlations estimated between the variables of hypoxia avoidance test and risk taking test using a sire models. Genetic correlations ± SE are presented above the diagonal, heritabilities  $h^2 \pm SE$  on the diagonal and phenotypic correlations under the diagonal.

Variables of interest	RT_status_mean	NBRTmean	NBhypo	Hypo_status	
RT_status_mean	0.45 (0.14)	0.81 (0.26)	0.46 (0.27)	0.45 (0.27)	
NBRTmean	0.19 (0.03)	0.09 (0.05)	-0.26 (0.40)	-0.26 (0.39)	
NBhypo	0.10 (0.03)	-0.00 (0.03)	0.08 (0.05)	0.98 (0.14)	
Hypo_status	0.10 (0.03)	0.01 (0.03)	0.61 (0.01)	0.19 (0.10)	

doi:10.1371/journal.pone.0168506.t004

allowed to characterize the coping style (proactive/reactive) taking individual activity, boldness and hypoxia tolerance into account [3, 7, 16, 23] while the risk taking tests were used to address individual boldness and activity [16, 24]. We showed significant heritability of coping style measured both in the hypoxia avoidance test and during three sessions of risk taking test, and demonstrated links between growth and coping style. To our knowledge, our study is the first to assess coping style in a teleost on a very high number of individuals (N > 1000) reared in common garden, and combining parental links between individuals to assess the genetic components of behavioral traits.

### Hypoxia avoidance

The high genetic correlations between hypoxia status (tolerance vs. avoidance) and other variables derived from the hypoxia avoidance test (Number of passages between the hypoxic and the normoxic zones and the oxygen level when the fish first escapes from the hypoxic zone) make this variable (Hypo\_status) the most synthetic to describe the genetic basis of an individual's coping style [3, 7, 16, 23]. In addition, the high genetic correlation observed between activity and the oxygen threshold triggering the hypoxia avoidance suggests a common underlying genetic basis for these two traits that should probably be linked to metabolism. Indeed, this link between individual needs in oxygen and activity level is consistent with other studies on seabass [73] and on gilthead sea bream, *Sparus aurata* [74]. However, relatively weak heritability estimates were observed for these variables, suggesting a limited genetic basis.

## **Risk taking**

High phenotypic correlations were observed between risk-taking status and emergence time in the three sessions of the risk taking test, showing consistency over time of the behavioral responses, further reinforced by the very strong genetic correlations estimated between the risk taking test sessions. The families were therefore ranked similarly in the three sessions, i.e. risk-taking behavior is governed by the same genetic basis in the different test sessions. In addition, the observed heritability of emergence times suggests that the latency to pass from the safe to the risky chamber (i.e. decision making) was at least partially genetically determined. These results confirm the validity of the risk taking test to characterize coping style in this species.

## Link between hypoxia and risk taking

The low phenotypic correlation and the weak genetic correlations between hypoxia avoidance and risk taking tests depict that they do not assess exactly the same behavioral traits, or that they are composed at least partially of different component traits. This result confirms those of Ferrari et al., [16] showing no cross context consistency between behavioral responses of seabass using the same tests. Indeed, the hypoxia avoidance test encompasses the willingness to take risk and individual hypoxia sensibility hereby linking with an additional component through the respiratory metabolism. These results evidence complex links between boldness and hypoxia tolerance as demonstrated by Killen et al., [73] and McKenzie et al., [75], confirming that some behaviors are context specific [9]. Further, this absence of cross context consistency may be explained by the fact that correlations between behavioral responses in different contexts are generated by selection pressures partially alleviated in rearing environment and in domesticated species when compared to the wild environment [76].

Proportions of proactive and reactive fish weakly differed between sexes when characterized by the hypoxia avoidance test, but did not when characterized by the risk taking test. Contrary to what was observed in zebrafish [30] or a Poeciliid, *Brachyraphis episcopi* [77], seabass males are not bolder than females.

Coping style heritability was studied in a few teleost fish models, such as zebrafish [30], brown trout, *Salmo trutta* [31], or the cichlids *Neolamprologus pulcher* [29] and *Amatitlania siquia* [78] but our study is the first one dedicated to an economically major marine species. In European seabass, coping style traits were found to be heritable. The heritability observed in the hypoxia test (avoidance vs tolerance) was moderate while the heritability measured in the risk-taking test (risk taker vs risk avoider) was twice higher. Since variability in risk taking behavior has already been observed in many taxa, this confirms its higher importance in terms of fitness [1, 77, 79, 80]. The heritability estimated for risk taking was lower than that estimated for zebrafish ( $h^2 = 0.76$ ; [30]) but slightly higher than that estimated in the Honduran red point cichlid, *Amatitlania siquia* ( $h^2 = 0.37$ ; [78]) suggesting this trait has been selected differently according to species and environmental pressures. Heritability of hypoxia tolerance in fish was never estimated before, so that we cannot compare our results with other species.

#### Growth and coping styles

Genetic correlations between weight and risk taking traits showed negative values whatever the test used. This showed that proactive fish were smaller and had a lower growth than reactive ones in this population. We observed a large proportion of reactive individuals which is in accordance with a previous study [16]. This may be due to the genetic origin of our population, which is in the first stages of its domestication history. The population studied comes from individuals born in captivity but without any selection pressure and with high genetic variability, close to that observed in a wild population. A study comparing seabass from one generation of domestication *versus* a wild population showed equal growth performance [81]. However, when the coping style dimension was added, differences between phenotypes and risk taking appeared, as demonstrated by Millot et al. [82]. Indeed, Millot et al. [24] showed that in an unselected seabass population, reactive individuals had a higher mean body weight than proactive ones, whereas the opposite was observed in a population selected for fast growth. These results are confirmed by our study: reactive seabass from our unselected population had a higher mean body weight than proactive individuals. In addition, another study already demonstrated that wild reactive trout had a higher growth rate in a natural habitat [83] and by contrast numerous studies have shown that selection for growth co-selects bold and proactive individuals [51, 84, 85]. Our results are thus in accordance with the literature.

This could have numerous applications in aquaculture industry including welfare issues [12], health and disease susceptibility [10, 86] and feed efficiency [87] (reviewed in Castanheira et al. [7] and Huntingford and Adams [85]). For example, Fevolden et al. [86] suggested that selecting salmon for their coping style rather than for their specific response to pathogen (difficult to select) could enhance immune defense mechanisms on a larger spectrum, enabling a global enhancement of disease resistance. These findings all together open new perspectives

for further breeding programs in teleosts. For example, the coping style approach could be used to improve fish adaptation to rearing conditions. Further studies are however needed to determine if and how selection for growth and other traits of interest may interact with behavioral traits.

## Conclusions

For the first time, we evidenced that coping style measured using hypoxia avoidance and risk taking tests was heritable in European seabass and correlated with a production trait such as growth. Importantly, heritability measured in the risk taking test shows that significant genetic gains for this trait could be achieved by selective breeding, opening a new research era for selective breeding programs aiming at enhancing the domestication process while taking suggests its importance in terms of fitness. Overall, this study also allows a better understanding of the origin of interindividual variation in behavior.

# **Author Contributions**

Conceptualization: SF MV MLB FA BC. Data curation: SF KH FA MV. Formal analysis: SF KH MV FA. Funding acquisition: MLB MV. Investigation: SF KH AV MLB DB FA BC MV. Methodology: SF FA AV MV BC MLB. Project administration: SF FA AV MV MLB. Resources: AV BC MLB MV FA. Software: MV KH FA. Supervision: MV BC MLB. Validation: SF KH FA AV DB MV BC MLB. Visualization: SF KH FA AV DB MV BC MLB. Writing – original draft: SF KH FA DB MV MLB.

#### References

- 1. Wilson DS, Clark AB, Coleman K, Dearstyne T. Shyness and boldness in humans and other animals. Trends in Ecology & Evolution. 1994; 9(11):442–6.
- Réale D, Garant D, Humphries MM, Bergeron P, Careau V, Montiglio P-O. Personality and the emergence of the pace-of-life syndrome concept at the population level. Philosophical Transactions of the Royal Society B: Biological Sciences. 2010; 365(1560):4051–63.
- Castanheira MF, Herrera M, Costas B, Conceicao LEC, Martins CIM. Can We Predict Personality in Fish? Searching for Consistency over Time and across Contexts. PLoS ONE. 2013; 8(4):e62037. doi: 10.1371/journal.pone.0062037 PMID: 23614007
- 4. van Oers K, de Jong G, van Noordwijk AJ, Kempenaers B, Drent PJ. Contribution of genetics to the study of animal personalities: a review of case studies. Behaviour 2005; 142:1191–212.

- Réale D, Reader SM, Sol D, McDougall PT, Dingemanse NJ. Integrating animal temperament within ecology and evolution. Biological Reviews. 2007; 82(2):291–318. doi: 10.1111/j.1469-185X.2007. 00010.x PMID: 17437562
- Øverli Ø, Sørensen C, Pulman KGT, Pottinger TG, Korzan W, Summers CH, et al. Evolutionary background for stress-coping styles: Relationships between physiological, behavioral, and cognitive traits in non-mammalian vertebrates. Neuroscience & Biobehavioral Reviews. 2007; 31(3):396–412.
- Castanheira MF, Conceição LEC, Millot S, Rey S, Bégout M-L, Damsgård B, et al. Coping styles in farmed fish: consequences for aquaculture. Reviews in Aquaculture. 2015; 7:1–19.
- 8. Rexroad C, Vallejo R, Liu S, Palti Y, Weber G. QTL affecting stress response to crowding in a rainbow trout broodstock population. BMC Genetics. 2012; 13(1):97.
- Coleman K, Wilson DS. Shyness and boldness in pumpkinseed sunfish: individual differences are context-specific. Animal Behaviour. 1998; 56:927–36. doi: 10.1006/anbe.1998.0852 PMID: 9790704
- Koolhaas JM. Coping style and immunity in animals: Making sense of individual variation. Brain, Behavior, and Immunity. 2008; 22(5):662–7. doi: 10.1016/j.bbi.2007.11.006 PMID: 18395410
- Koolhaas JM, Korte SM, De Boer SF, Van Der Vegt BJ, Van Reenen CG, Hopster H, et al. Coping styles in animals: current status in behavior and stress-physiology. Neuroscience & Biobehavioral Reviews. 1999; 23(7):925–35.
- Øverli Ø, Korzan WJ, Höglund E, Winberg S, Bollig H, Watt M, et al. Stress coping style predicts aggression and social dominance in rainbow trout. Hormones and Behavior. 2004; 45:235–41. doi: 10.1016/j. yhbeh.2003.12.002 PMID: 15053939
- Øverli Ø, Sørensen C, Nilsson GE. Behavioral indicators of stress-coping style in rainbow trout: Do males and females react differently to novelty? Physiology & Behavior. 2006; 87(3):506–12.
- MacKenzie S, Ribas L, Pilarczyk M, Capdevila DM, Kadri S, Huntingford FA. Screening for Coping Style Increases the Power of Gene Expression Studies. PLoS ONE. 2009; 4(4):e5314. doi: <u>10.1371/</u> journal.pone.0005314 PMID: 19390591
- Martins CIM, Silva PIM, Conceição LEC, Costas B, Höglund E, Overli O, et al. Linking fearfulness and coping styles in fish. PLoS ONE. 2011; 6(11):e28084. doi: <u>10.1371/journal.pone.0028084</u> PMID: 22140511
- 16. Ferrari S, Millot S, Leguay D, Chatain B, Bégout M-L. Consistency in European seabass coping styles: A life-history approach. Applied Animal Behaviour Science. 2015; 167(0):74–88.
- Bolhuis JE, Schouten WGP, Leeuw JAd, Schrama JW, Wiegant VM. Individual coping characteristics, rearing conditions and behavioural flexibility in pigs. Behavioural Brain Research. 2004; 152(2):351–60. doi: 10.1016/j.bbr.2003.10.024 PMID: 15196803
- Ruiz-Gomez MdL, Huntingford FA, Øverli Ø, Thörnqvist P-O, Höglund E. Response to environmental change in rainbow trout selected for divergent stress coping styles. Physiology & behavior. 2011; 102 (3–4):317–22.
- de Boer SF, de Beun R, Slangen JL, van der Gugten J. Dynamics of plasma catecholamine and corticosterone concentrations during reinforced and extinguished operant behavior in rats. Physiology & Behavior. 1990; 47(4):691–8.
- Øverli Ø, Winberg S, Pottinger TG. Behavioral and Neuroendocrine Correlates of Selection for Stress Responsiveness in Rainbow Trout—a Review. Integrative and Comparative Biology. 2005; 45(3):463– 74. doi: 10.1093/icb/45.3.463 PMID: 21676791
- Silva PIM, Martins CIM, Engrola S, Marino G, Øverli Ø, Conceição LEC. Individual differences in cortisol levels and behaviour of Senegalese sole (*Solea senegalensis*) juveniles: Evidence for coping styles. Applied Animal Behaviour Science. 2010; 124(1–2):75–81.
- Vandeputte M, Dupont-Nivet M, Chatain B, Chevassus B. Setting up a strain-testing design for the seabass, *Dicentrarchus labrax*: a simulation study. Aquaculture. 2001; 202(3–4):329–42.
- 23. Laursen DC, Olsén HL, Ruiz-Gomez MdL, Winberg S, Höglund E. Behavioural responses to hypoxia provide a non-invasive method for distinguishing between stress coping styles in fish. Applied Animal Behaviour Science. 2011; 132(3–4):211–6.
- Millot S, Bégout ML, Chatain B. Risk-taking behaviour variation over time in sea bass *Dicentrarchus labrax*: effects of day–night alternation, fish phenotypic characteristics and selection for growth. Journal of Fish Biology. 2009; 75(7):1733–49. doi: 10.1111/j.1095-8649.2009.02425.x PMID: 20738645
- Millot S, Péan S, Labbé L, Kerneis T, Quillet E, Dupont-Nivet M, et al. Assessment of Genetic Variability of Fish Personality Traits using Rainbow Trout Isogenic Lines. Behavior Genetics. 2014:1–11.
- **26.** Van Raaij MTM, Pit DSS, Balm PHM, Steffens AB, Van den Thillart G. Behavioral strategy and the physiological stress response in rainbow trout exposed to severe hypoxia. Hormone and Behaviour. 1996; 30:85–92.

- Brelin D, Petersson E, Winberg S. Divergent Stress Coping Styles in Juvenile Brown Trout (Salmo trutta). Annals of the New York Academy of Sciences. 2005; 1040(1):239–45.
- Huntingford FA, Andrew G, Mackenzie S, Morera D, Coyle SM, Pilarczyk M, et al. Coping strategies in a strongly schooling fish, the common carp *Cyprinus carpio*. Journal of Fish Biology. 2010; 76(7):1576– 91. doi: 10.1111/j.1095-8649.2010.02582.x PMID: 20557617
- Chervet N, Zöttl M, Schürch R, Taborsky M, Heg D. Repeatability and Heritability of Behavioural Types in a Social Cichlid. International Journal of Evolutionary Biology. 2011; 2011:15.
- Ariyomo TO, Carter M, Watt PJ. Heritability of Boldness and Aggressiveness in the Zebrafish. Behavior Genetics. 2013; 43(2):161–7. doi: 10.1007/s10519-013-9585-y PMID: 23354973
- Kortet R, Vainikka A, Janhunen M, Piironen J, Hyvärinen P. Behavioral variation shows heritability in juvenile brown trout Salmo trutta. Behavioral Ecology and Sociobiology. 2014; 68(6):927–34.
- 32. Falconer DS, Mackey TFC. Introduction to quantitative genetics. 1996; (Longmans Green).
- Wilson AM, Whattam E, Bennett R, Visanuvimol L, Lauzon C, Bertram S. Behavioral correlations across activity, mating, exploration, aggression, and antipredator contexts in the European house cricket, *Acheta domesticus*. Behavioral Ecology and Sociobiology. 2010; 64(5):703–15.
- Wright D, Nakamichi R, Krause J, Butlin R. QTL Analysis of Behavioral and Morphological Differentiation Between Wild and Laboratory Zebrafish (*Danio rerio*). Behavior Genetics. 2006; 36(2):271–84. doi: 10.1007/s10519-005-9029-4 PMID: 16408248
- Dingemanse NJ, Barber I, Wright J, Brommer JE. Quantitative genetics of behavioural reaction norms: genetic correlations between personality and behavioural plasticity vary across stickleback populations. Journal of Evolutionary Biology. 2012; 25(3):485–96. doi: 10.1111/j.1420-9101.2011.02439.x PMID: 22236352
- Fevolden SE, Refstie T, Gjerde B. Genetic and phenotypic parameters for cortisol and glucose stress response in Atlantic salmon and rainbow trout. Aquaculture. 1993; 118(3–4):205–16.
- Fevolden SE, Refstie T, Røed K. Selection for enhanced stress resistance in salmonid fish. Aquaculture. 1993; 111(1–4):293–.
- Fevolden SE, Refstie T, Røed KH. Selection for high and low cortisol stress response in Atlantic salmon (*Salmo salar*) and rainbow trout (*Oncorhynchus mykiss*). Aquaculture. 1991; 95(1–2):53–65.
- **39.** Fevolden S-E, Roed K, Fjalestad K. Selection response of cortisol and lysozyme in rainbow trout and correlation to growth. Aquaculture. 2002; 205(1–2):61–75.
- Pottinger TG. The selection of trout for high and low responsiveness to stress: progress and prospects Trout News, CEFAS 2003; 36:14–6.
- Pottinger TG, Carrick TR. Modification of plasma cortisol response to stress in rainbow trout by selective breeding. General and Comparative Endocrinology. 1999; 116:122–32. doi: 10.1006/gcen.1999.7355 PMID: 10525368
- 42. Pottinger TG, Pickering AD. Genetic Basis to the Stress Response: Selective Breeding for Stress-tolerant Fish, In: Iwama G.K., Pickering A.D., Sumpter J.P., Schreck C.B. (Eds.). Fish Stress and Health in Aquaculture, Cambridge University Press, Cambridge. 1997:171–93.
- Volckaert F, Hellemans B, Batargias C, Louro B, Massault C, Van Houdt J, et al. Heritability of cortisol response to confinement stress in European sea bass *Dicentrarchus labrax*. Genetics Selection Evolution. 2012; 44(1):15.
- 44. Vandeputte M, Porte JD, Auperin B, Dupont-Nivet M, Vergnet A, Valotaire C, et al. Quantitative genetic variation for post-stress cortisol and swimming performance in growth-selected and control populations of European sea bass (*Dicentrarchus labrax*). Aquaculture. 2016; 455:1–7.
- Pottinger T, Carrick T. Stress responsiveness affects dominant-subordinate relationships in rainbow trout. Hormones and Behavior. 2001; 40(3):419–27. doi: 10.1006/hbeh.2001.1707 PMID: 11673915
- 46. Øverli Ø, Korzan WJ, Larson ET, Winberg S, Lepage O, Pottinger TG, et al. Behavioral and neuroendocrine correlates of displaced aggression in trout. Hormones and Behavior. 2004; 45(5):324–9. doi: 10. 1016/j.yhbeh.2004.01.001 PMID: 15109906
- Øverli Ø, Pottinger TG, Carrick TR, Øverli E, Winberg S. Differences in behaviour between rainbow trout selected for high- and low-stress responsiveness. Journal of Experimental Biology. 2002; 205 (3):391–5.
- Øverli Ø, Sørensen C, Kiessling A, Pottinger TG, Gjøen HM. Selection for improved stress tolerance in rainbow trout (*Oncorhynchus mykiss*) leads to reduced feed waste. Aquaculture. 2006; 261:776–81.
- Schjolden J, Pulman KGT, Pottinger TG, Metcalfe NB, Winberg S. Divergence in locomotor activity between two strains of rainbow trout *Oncorhynchus mykiss* with contrasting stress responsiveness. Journal of Fish Biology. 2006; 68(3):920–4.

- Ruiz-Gomez MdL, Kittilsen S, Höglund E, Huntingford FA, Sørensen C, Pottinger TG, et al. Behavioral plasticity in rainbow trout (*Oncorhynchus mykiss*) with divergent coping styles: When doves become hawks. Hormones and Behavior. 2008; 54(4):534–8. doi: 10.1016/j.yhbeh.2008.05.005 PMID: 18632100
- Sundström LF, Petersson E, Höjesjö J, Johnsson JI, Järvi T. Hatchery selection promotes boldness in newly hatched brown trout (*Salmo trutta*): implications for dominance. Behavioral Ecology. 2004; 15 (2):192–8.
- Sih A, Cote J, Evans M, Fogarty S, Pruitt J. Ecological implications of behavioural syndromes. Ecology Letters. 2012; 15(3):278–89. doi: 10.1111/j.1461-0248.2011.01731.x PMID: 22239107
- Careau V, Garland T. Performance, personality, and energetics: correlation, causation, and mechanism. Physiological and Biochemical Zoology. 2012; 85(6):543. doi: <u>10.1086/666970</u> PMID: <u>23099454</u>
- Koolhaas JM, de Boer SF, Buwalda B, van Reenen K. Individual Variation in Coping with Stress: A Multidimensional Approach of Ultimate and Proximate Mechanisms. Brain, Behavior and Evolution. 2007; 70(4):218–26. doi: 10.1159/000105485 PMID: 17914253
- Saillant E, Dupont-Nivet M, Haffray P, Chatain B. Estimates of heritability and genotype environment interactions for body weight in seabass (*Dicentrarchus labrax* L.) raised under communal rearing conditions. Aquaculture. 2006; 254 139–47.
- Saillant E, Fostier A, Haffray P, Menu B, Laureau S, Thimonier J, et al. Effects of rearing density, size grading and parental factors on sex ratios of the sea bass (*Dicentrarchus labrax* L.) in intensive aquaculture. Aquaculture. 2003; 221:183–206.
- Vandeputte M, Dupont-Nivet M, Merdy O, Haffray P, Chavanne H, Chatain B. Quantitative genetic determinism of sex-ratio in the European sea bass (*Dicentrarchus labrax* L.). Aquaculture. 2007; 272 (Supplement 1):S315–S.
- Dupont-Nivet M, Vandeputte M, Vergnet A, Merdy O, Haffray P, Chavanne H, et al. Heritabilities and GxE interactions for growth in the European sea bass (*Dicentrarchus labrax* L.) using a marker-based pedigree. Aquaculture. 2008; 275(1–4):81–7.
- Daulé S, Vandeputte M, Vergnet A, Guinand B, Grima L, Chatain B. Effect of selection for fasting tolerance on feed intake, growth and feed efficiency in the European sea bass *Dicentrarchus labrax*. Aquaculture. 2014; 420–421, Supplement 1(0):S42–S9.
- Vandeputte M, Garouste R, Dupont-Nivet M, Haffray P, Vergnet A, Chavanne H, et al. Multi-site evaluation of the rearing performances of 5 wild populations of European sea bass (*Dicentrarchus labrax*). Aquaculture. 2014; 424–425(0):239–48.
- **61.** Vandeputte M, Haffray P. Parentage assignment with genomic markers: a major advance for understanding and exploiting genetic variation of quantitative traits in farmed aquatic animals. Frontiers in Genetics. 2014; 5(432).
- 62. Chapuis H, Vandeputte M, Dupont-Nivet M, Haffray P, Quillet E. Selection for an improved disease resistance using factorial mating designs and molecular based pedigrees in fish: a simulation study. Proceedings of the 9th World Congress on Genetics Applied to Livestock Production Leipzig, Germany. 2010.
- **63.** Dupont-Nivet M, Vandeputte M, Chevassus B. Optimization of factorial mating designs for inference on heritability in fish species. Aquaculture. 2002; 204(3–4):361–70.
- 64. Grima L, Chatain B, Ruelle F, Vergnet A, Launay A, Mambrini M, et al. In search for indirect criteria to improve feed utilization efficiency in sea bass (*Dicentrarchus labrax*): Part II: Heritability of weight loss during feed deprivation and weight gain during re-feeding periods. Aquaculture. 2010; 302(3–4):169–74.
- Chatain B. Estimation et amélioration des performances zootechniques de l'élevage larvaire de Dicentrarchus labrax et de Sparus auratus. 1994.
- 66. Menu B, Peruzzi S, Vergnet A, Vidal M-O, Chatain B. A shortcut method for sexing juvenile European sea bass, *Dicentrarchus labrax* L. Aquaculture Research. 2005; 36(1):41–4.
- Vandeputte M, Mauger S, Dupont-Nivet M. An evaluation of allowing for mismatches as a way to manage genotyping errors in parentage assignment by exclusion. Molecular Ecology Notes 2006; 6(1):265– 7.
- Gilmour AR, Gogel BJ, Cullis BR, Welham SJ, Thompson R. ASReml User Guide Release 4.1 Structured Specification. VSN International Ltd, Hemel Hempstead, HP1 1ES, UK www.snicouk 2015.
- Lynch M, Walsh B. Genetics and Analysis of Quantitative Traits. 1 ed: Sunderland, MA: Sinauer Associates Inc; 1997.
- 70. Nakagawa S, Schielzeth H. Repeatability for Gaussian and non-Gaussian data: a practical guide for biologists. Biological Reviews. 2010; 85:935–56. doi: 10.1111/j.1469-185X.2010.00141.x PMID: 20569253

- 71. Fox J, Weisberg S. An R Companion to Applied Regression. second ed SAGE Publications, Los Angeles, USA. 2011.
- Vandeputte M, Rossignol MN, Pincent C. From theory to practice: empirical evaluation of the assignment power of marker sets for pedigree analysis in fish breeding. Aquaculture. 2011; 314:80–6.
- 73. Killen SS, Marras S, Ryan MR, Domenici P, McKenzie DJ. A relationship between metabolic rate and risk-taking behaviour is revealed during hypoxia in juvenile European sea bass. Functional Ecology. 2011; 26(1):134–43.
- Herrera M, Castanheira MF, Conceição LEC, Martins CI. Linking risk taking and the behavioral and metabolic responses to confinement stress in gilthead seabream *Sparus aurata*. Applied Animal Behaviour Science. 2014; 155(0):101–8.
- **75.** McKenzie DJ, Belão TC, Killen SS, Rantin FT. To boldly gulp: standard metabolic rate and boldness have context-dependent influences on risk-taking to breathe air in a catfish. Journal of Experimental Biology. 2015; 218(23):3762–70.
- 76. Ferrari S. Caractérisation, variabilité et héritabilité des traits de personnalité chez le bar européen, Dicentrarchus labrax. Thèse de Doctorat. 2014:338p.
- Brown C, Burgess F, Braithwaite V. Heritable and experiential effects on boldness in a tropical poeciliid. Behavioral Ecology and Sociobiology. 2007; 62(2):237–43.
- Mazué GPF, Dechaume-Moncharmont F-X, Godin J-GJ. Boldness–exploration behavioral syndrome: interfamily variability and repeatability of personality traits in the young of the convict cichlid (*Amatitlania* siquia). Behavioral Ecology. 2015; 26(3):900–8.
- 79. White JR, Meekan MG, McCormick MI, Ferrari MCO. A Comparison of Measures of Boldness and Their Relationships to Survival in Young Fish. PLoS ONE. 2013; 8(7):e68900. doi: <u>10.1371/journal.pone.</u> 0068900 PMID: 23874804
- Brown C, Jones F, Braithwaite VA. Correlation between boldness and body mass in natural populations of the poeciliid *Brachyrhaphis episcopi*. Journal of Fish Biology. 2007; 71(6):1590–601.
- Vandeputte M, Dupont-Nivet M, Haffray P, Chavanne H, Cenadelli S, Parati K, et al. Response to domestication and selection for growth in the European sea bass (*Dicentrarchus labrax*) in separate and mixed tanks. Aquaculture. 2009; 286(1–2):20–7.
- 82. Millot S. DOMESTICATION, SELECTION ET COMPORTEMENT DU BAR. Variabilité des aptitudes comportementales et de la tolérance au stress de groupes génétiquement distincts de bar, Dicentrarchus labrax. Thèse doc, La Rochelle. 2008:188 pp.
- **83.** Adriaenssens B, Johnsson JI. Shy trout grow faster: exploring links between personality and fitnessrelated traits in the wild. Behavioral Ecology. 2011; 22(1):135–43.
- Huntingford FA. Implications of domestication and rearing conditions for the behaviour of cultivated fish. Journal of Fish Biology. 2004; 65((Suppl. A)):122–42.
- Huntingford FA, Adams CE. Behavioural syndromes in farmed fish: implications for production and welfare. Behaviour. 2005:1–15.
- Fevolden SE, Nordmo R, Refstie T, Røed KH. Disease resistance in Atlantic salmon (*Salmo salar*) selected for high or low responses to stress. Aquaculture. 1993; 109(3–4):215–24.
- Martins CIM, Schrama JW, Verreth JAJ. The consistency of individual differences in growth, feed efficiency and feeding behaviour African catfish *Clarias gariepinus* (Burchell 1822) housed individually. Aquaculture Research. 2005; 36:1509–16.