

Temperate and tropical conditions impact on production and thermoregulatory traits in growing pigs

Roseline Rose, Hélène Gilbert, David Renaudeau, Juliette Riquet, Mario Giorgi, Yvon Billon, Nathalie Mandonnet, Jean-Luc Gourdine

▶ To cite this version:

Roseline Rose, Hélène Gilbert, David Renaudeau, Juliette Riquet, Mario Giorgi, et al.. Temperate and tropical conditions impact on production and thermoregulatory traits in growing pigs. 66. Annual Meeting of the European Federation of Animal Science (EAAP), Aug 2015, Warsaw, Poland. Wageningen Academic Publishers, Annual Meeting of the European Association for Animal Production, 21, 2015, Annual Meeting of the European Association for Animal Production. hal-01595427

HAL Id: hal-01595427

https://hal.science/hal-01595427

Submitted on 26 Sep 2017

HAL is a multi-disciplinary open access archive for the deposit and dissemination of scientific research documents, whether they are published or not. The documents may come from teaching and research institutions in France or abroad, or from public or private research centers.

L'archive ouverte pluridisciplinaire **HAL**, est destinée au dépôt et à la diffusion de documents scientifiques de niveau recherche, publiés ou non, émanant des établissements d'enseignement et de recherche français ou étrangers, des laboratoires publics ou privés.



TEMPERATE AND TROPICAL CONDITIONS IMPACT ON PRODUCTION AND THERMOREGULATORY TRAITS IN GROWING PIGS





R. ROSÉ¹, H. GILBERT², D. RENAUDEAU³, J. RIQUET², M. GIORGI⁴, Y. BILLON⁵, N. MANDONNET¹, J.-L. GOURDINE^{1‡} ¹ INRA UR143, URZ F-97170 PETIT-BOURG, FRANCE ² INRA UMR1388, GENPHYSE F-31326 CASTANET TOLOSAN, FRANCE ³ INRA UMR1348, PEGASE, F-35590 ST GILLES, FRANCE ⁴ INRA UE503 PTEA F-97170 PETIT-BOURG, FRANCE ⁵ INRA UE1372 GENESI, F-17700 SURGÈRES, FRANCE

‡ CORRESPONDING AUTHOR: JEAN-LUC.GOURDINE@ANTILLES.INRA.FR

Introduction

Heat stress effects on livestock have been studied for years but little have been made on related reared in two different climatic conditions.

Objectives

- Evaluate the effects of climatic environmental conditions performance and pig thermoregulatory responses
- Test the effect of the family X environment on these responses

Materials and methods

Animals



1,253 half-sibs backcross issued from 10 boars (Creole x Large White (LW) breed) and 130 LW sows born and housed in temperate (n=601) and tropical (n=652) conditions.

Protocol design and measurements 23wk 11wk 13wk 17wk 19wk 21wk 15wk BT BT Stage, week (wk) RT

↓ : Body Weight (BW) BT : Backfat Thickness RT : Rectal Temperature

Statistical analysis

- ADG was calculated from live BW between 11 and 23 wk of age.
- Backfat thickness gain (BTG) BT was estimated with measurement at 19wk and at 23wk of age.
- Thermal Humidity Index (THI) was calculated with the records of the average daily ambient temperature (T) and the relative humidity (HR) from the 11wk of the first batch to the 23 wk of the last batch using the following equation:

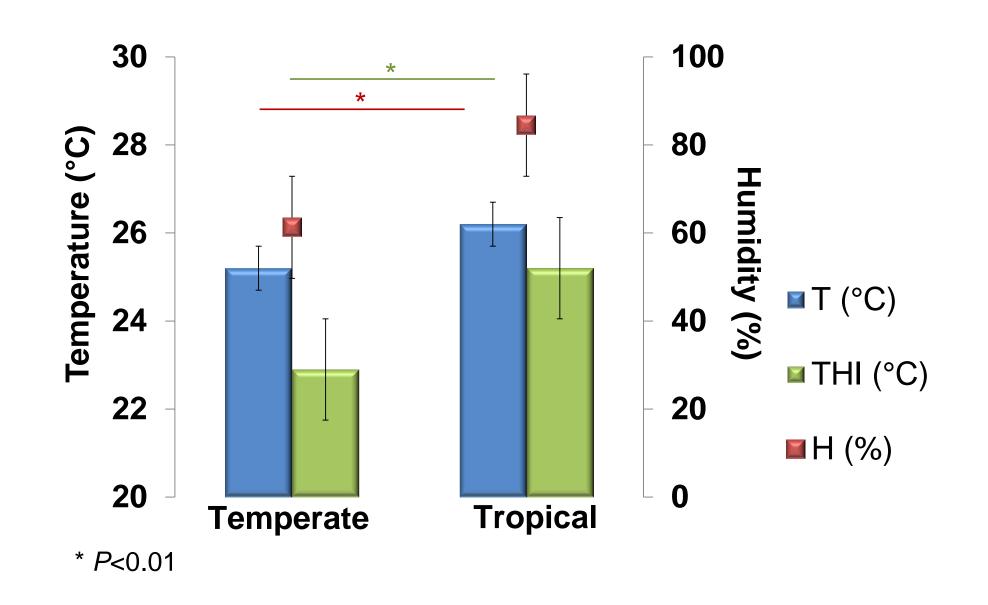
 $THI = T-[0.55-0.0055 \times HR] \times [T-14.5]$

Linear models (SAS®) were used

- ✓ Fixed effects: environment, batches (intra environment), sire family, sex, stage and their interactions
- ✓ Random effect : the animal (for MIXED models)
- ✓ Covariate: BW at weaning (for GLM models for ADG and BT)

Results

Figure 1. Temperate and tropical conditions



TWO DISTINCT CLIMATIC CONDITIONS

Table 1. Lsmeans and standard errors of the effect of the environment on production traits

Traits	Temperate	Tropical
BW at 11wk (kg)	29.0±0.3a	23.9±0.3b
BW at 23wk (kg)	101.1±0.3 ^a	87.1±0.3b
BT at 19wk (mm)	16.3±0.1 ^a	12.2±0.1b
BT at 23wk (mm)	20.4±0.1a	15.8±0.1 ^b

sire effect P<0.001 ;environment effect P<0.001 ; sire X environment interaction P<0.01; stage X environment P<0.001; a and b within rows means without a common superscript letter differ (P<0.05, Turkey-Kramer test)

ENVIRONMENT ON MAJOR EFFECTS OF PRODUCTION TRAITS

Table 2. Lsmeans and standard errors of the stage X environment interaction on RT

Stage, (wk)	Temperate	Tropical
19wk (°C)	39.5±0.01a	39.7±0.01 ^b
21wk (°C)	39.4±0.01 ^c	39.5±0.01a
23wk (°C)	39.3±0.01d	39.4±0.01ac

sire effect P<0.001 ;environment effect P<0.001 ; sire X environment interaction P<0.01; stage X environment P<0.001; a, b, c and d means without a common superscript letter differ (P<0.05, Turkey-Kramer test)

SIGNIFICANT ENVIRONMENT THERMOREGULATORY INTERACTIONS ON **TRAITS**

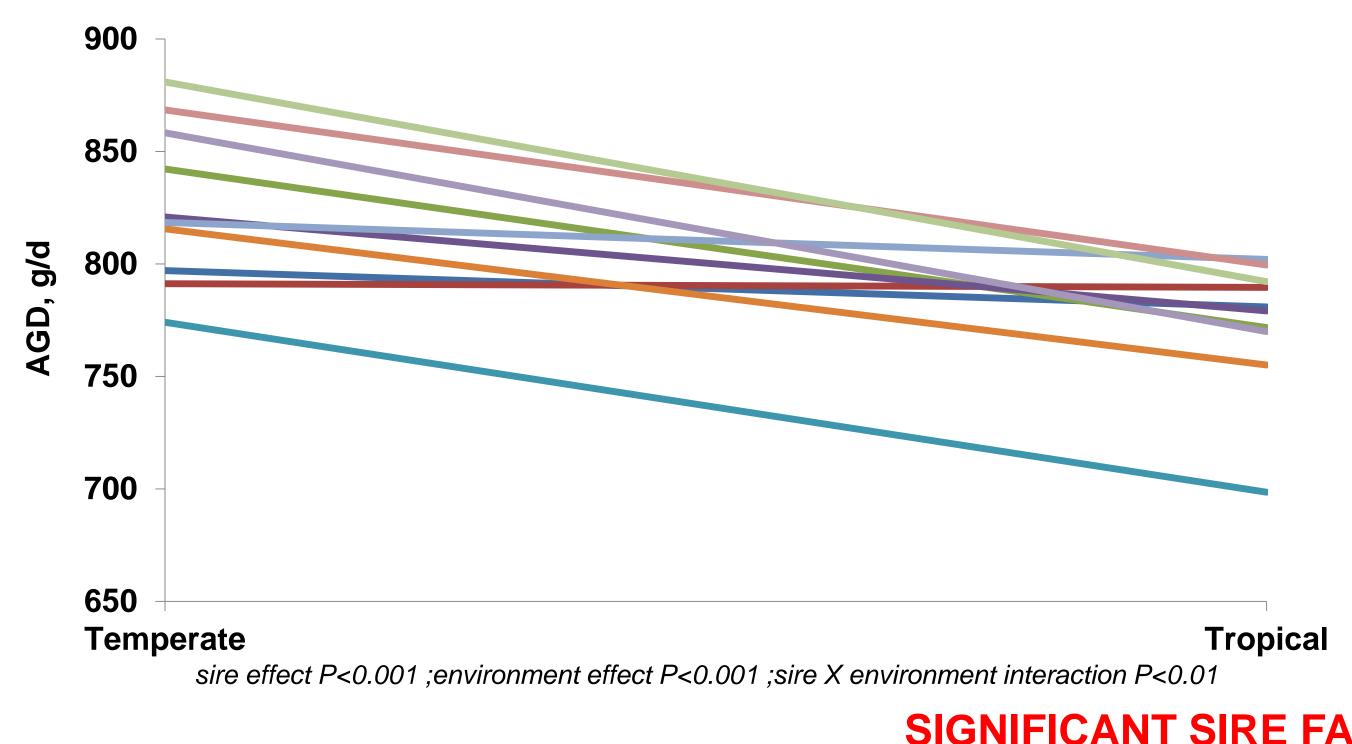
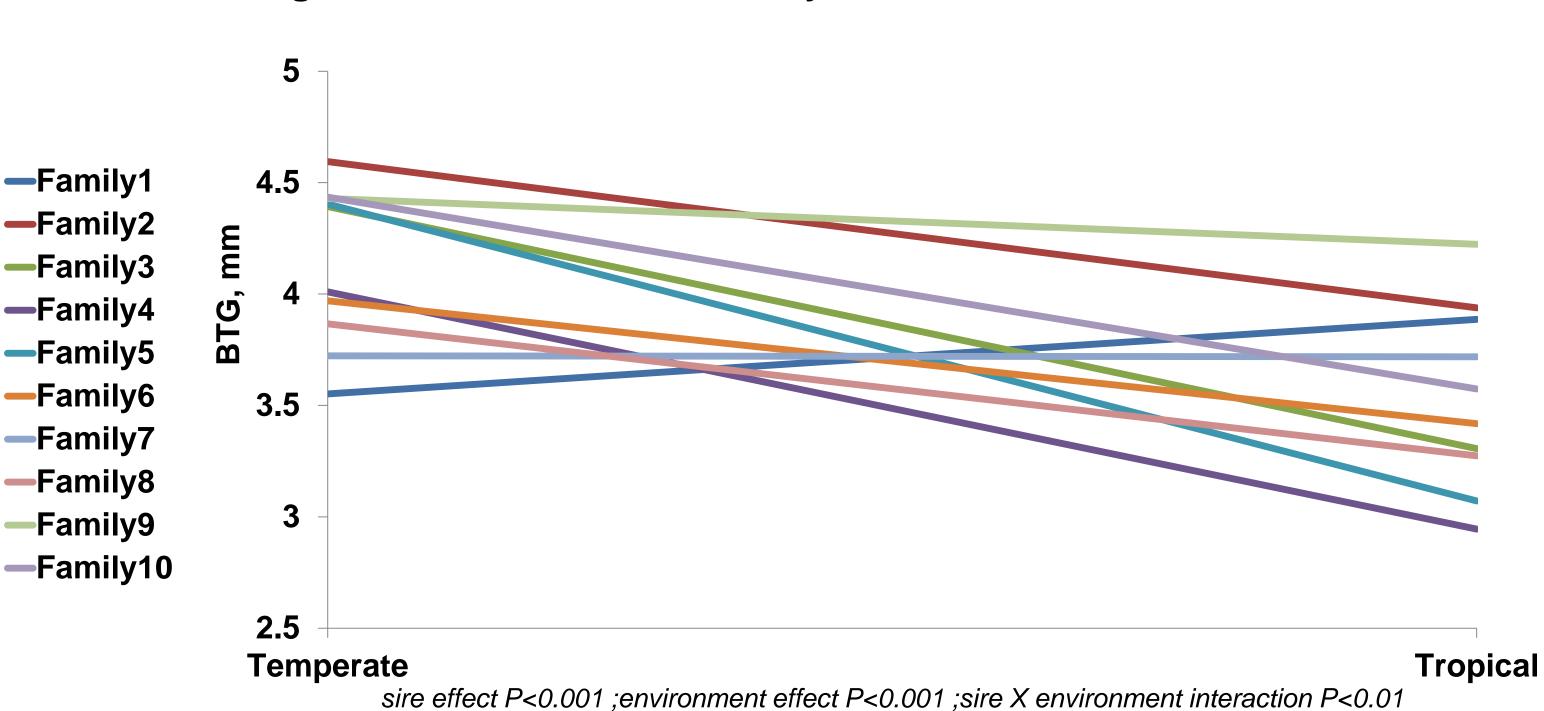


Figure 2. Lsmeans of sire family X environment interactions on ADG

Figure 3. Lsmeans of sire family X environment interactions on BTG



SIGNIFICANT SIRE FAMILY EFFECT FOR ALL STUDIED TRAITS STRONG G X E INTERACTIONS

Conclusion

- Decreased BW and backfat thickness in the tropical compared to temperate conditions.
 - Increased rectal temperature in the tropical compared to temperate conditions.
 - Strong sire family X environment interactions on the studied phenotypes.

Perspectives: Feed intake, feeding behaviour and the study of the genetic component are coming ...



