

# Semi-Lagrangian particle methods for high-dimensional Vlasov-Poisson systems

Georges-Henri Cottet

## ► To cite this version:

Georges-Henri Cottet. Semi-Lagrangian particle methods for high-dimensional Vlasov-Poisson systems. Journal of Computational Physics, 2018, 365, pp.362 - 375. 10.1016/j.jcp.2018.03.042 . hal-01584107v3

## HAL Id: hal-01584107 https://hal.science/hal-01584107v3

Submitted on 19 Apr 2018  $\,$ 

**HAL** is a multi-disciplinary open access archive for the deposit and dissemination of scientific research documents, whether they are published or not. The documents may come from teaching and research institutions in France or abroad, or from public or private research centers. L'archive ouverte pluridisciplinaire **HAL**, est destinée au dépôt et à la diffusion de documents scientifiques de niveau recherche, publiés ou non, émanant des établissements d'enseignement et de recherche français ou étrangers, des laboratoires publics ou privés.

### Semi-Lagrangian particle methods for high-dimensional Vlasov-Poisson systems

Georges-Henri Cottet<sup>a</sup>

<sup>a</sup>Univ. Grenoble Alpes and CNRS, Laboratoire Jean Kuntzmann, Grenoble, France

#### 5 Abstract

1

2

3

4

This paper deals with the implementation of high order semi-Lagrangian particle methods to han-6 dle high dimensional Vlasov-Poisson systems. It is based on recent developments in the numerical 7 analysis of particle methods and the paper focuses on specific algorithmic features to handle large 8 dimensions. The methods are tested with uniform particle distributions in particular against a re-9 cent multi-resolution wavelet based method on a 4D plasma instability case and a 6D gravitational 10 case. Conservation properties, accuracy and computational costs are monitored. The excellent ac-11 curacy/cost trade-off shown by the method opens new perspective for accurate simulations of high 12 dimensional kinetic equations by particle methods. 13

#### 14 1. Introduction

The Vlasov-Poisson system describes the dynamics of particles moving in a self-consistent electric field. The unknown is the distribution function  $f = f(\Xi, \Psi, t)$  which gives the probability for particles to occupy a given position  $\Xi$  with velocity  $\Psi$  at time t. In the most complex case, one thus has to deal with 6-dimensional phase-spaces. High resolution simulations may therefore require a tremendous computational effort.

Particle methods [12] have long been the method of choice to approximate this system, as they allow to restrain the computations in the support of f. Numerical particles mimic the dynamics of physical particles in the phase space. In the most popular implementation of particle methods, Particle-In-Cell methods assign values of f on a three-dimensional grid to obtain charge density which are used to compute the electric field on this grid. The electric field is in turn interpolated on particle locations to advance the particles in the phase-space. One drawback of particle methods is the inherent noise that affects their accuracy. This noise results from the chaotic behavior of particles and makes it in general necessary to average particle quantities on a large number of particles, which has a strong impact on their computational cost.

On the other hand, the event of large supercomputers and parallel algorithms has made possible the use of Eulerian methods to discretize the Vlasov-Poisson equation with a better accuracy. Two important developments in this field have in particular been made in the recent years : semi-Lagrangian and multi-resolution methods.

Semi-Lagrangian methods [19] are grid-based methods well adapted to the fact that the Vlasov equation are advection-driven. At each grid point, particle trajectories are traced back in the phase space and values on the solution are updated by interpolating the values of the distribution function at the foot of the trajectory. Recent developments include the derivation of high order [5] and conservative [6] methods. One drawback of the method still lies on its computational complexity, and its use, to our knowledge, has so far been limited to low dimensional or small time simulations.

Multi-resolution methods are a rather attractive approach to address the dimension issue of Vlasov-39 Poisson systems due to the ability of these methods to concentrate their effort on limited areas of the 40 computational domain. In [11] AMR techniques were devised and applied to two-dimensional problems. 41 Very recently, in [7] a wavelet-based approach was developed for the Vlasov-Poisson equations and 42 applied with success to 4 and 6 dimensional systems. The latter method gives rigorous and flexible 43 criteria to define the multi-resolution hierarchy grids. All these methods are however based on Eulerian 44 discretizations and they do not have the attractive robustness that Lagrangian or semi-Lagrangian 45 methods offer for the underlying transport equations. Note that multi-resolution semi-Lagrangian 46 methods have also been devised in the context of discontinuous Galerkin methods for the Vlasov 47 Poisson equations in [3] but their application has been so far restricted to 2D problems. 48

Going back to particle methods, recent development in the fields of transport equations and computational fluid dynamics have been made to overcome the accuracy limitations of these methods. Particle remeshing on a regular grid, in particular, has been found to be an efficient way to avoid numerical noise in flows submitted to high shear [13], while essentially preserving the localization properties of particle methods. Remeshing particles at each time-step yields a class of forward, conservative, semi-Lagrangian methods which can be analyzed as such [4]. The accuracy of these methods can be analyzed in terms of the moment and regularity properties of the remeshing kernel. The localization

properties of semi-Lagrangian particle methods can be reinforced by using Adaptive Mesh Refinement 56 [1] or wavelet-based multi-resolution [2, 17]. To our knowledge, remeshed particle methods have not 57 been applied to the Vlasov-Poisson equations, with the notable exception of [15]. In this reference 58 the method is applied with success to the two-dimensional Vlasov-Poisson system (one space and one 59 velocity dimensions). The influence of the remeshing kernel in the overall accuracy of the method for 60 the Landau damping is discussed. The purpose of the present work is to investigate the capabilities of 61 semi-Lagrangian particle methods, both in terms of accuracy and computational complexity, to handle 62 4D and 6D Vlasov systems. The challenge is to determine splitting and remeshing strategies which are 63 tractable in high dimensions. To investigate these strategies we will restrict ourselves to single core 64 implementations of the method using an underlying uniform grid to remesh particles and we will use 65 the same benchmarks as in [7]. 66

The outline of the paper is as follows. In section 2 we recall our previous work on semi-Lagrangian particle methods. In section 3 we define our splitting and remeshing strategy in the case of multidimensional Vlasov-Poisson system. In section 4 we discuss the application of the method on our benchmarks. Section 5 is devoted to concluding remarks and indication of future works.

#### 71 2. Semi-Lagrangian particle methods for transport equations

As we will see in the next sections, an efficient implementation of semi-Lagrangian particle methods rs is based on a directional splitting where particles are successively pushed and remeshed along the directions of the phase space. We can thus focus on the one-dimensional transport equation to describe the method and discuss its convergence properties.

Let us consider the following 1D model linear advection problem for the unknown function f:

$$f_t + (a f)_x = 0, x \in \mathbf{R}, t > 0,$$
 (1)

where a is a given smooth velocity field. A particle method where particles are remeshed at each time step can be recast as

$$f_i^{n+1} = \sum f_j^n \Gamma\left(\frac{x_j^{n+1} - x_i}{\Delta \mathbf{x}}\right), i \in \mathbf{Z}, n \ge 0.$$
<sup>(2)</sup>

In the above equation  $\Delta x$  is the grid size on which particles are remeshed (assuming a regular grid),  $x_j$  are the grid points and  $\Gamma$  is the remeshing interpolating kernel.  $x_j^{n+1}$  is the result of the advection at time  $t_{n+1}$  of the particle located at  $x_j$  at time  $t_n$ . To satisfy the conservation of successive moments of the distribution f, starting with the conservation of mass, the remeshing kernel  $\Gamma$  must satisfy moment properties that can be written as

$$\sum_{k \in \mathbf{Z}} (x-k)^{\alpha} \Gamma(x-k) = \begin{cases} 1 & \text{if } \alpha = 0\\ 0 & \text{if } 1 \le \alpha \le p \end{cases}, x \in \mathbf{R},$$
(3)

for a given value of  $p \ge 1$ . An additional requirement is that  $\Gamma$  is globally in  $W^{r+1,\infty}$  (which means that all his derivatives up to order r+1 are bounded), is infinitely differentiable in each integer interval (in practice  $\Gamma$  is a polynomial in these intervals), and satisfies the interpolation property :  $\Gamma(i-j) = \delta_{ij}$ . In the simple case of an Euler explicit scheme to advect particles,  $x_j^{n+1} = x_j + a(x_j, t_n)\Delta t$  and when the time step satisfies the condition

$$\Delta t < \left[ \sup_{x \in \mathbb{R}} |a'(x)| \right]^{-1},\tag{4}$$

<sup>79</sup> where a' denotes the spatial derivative of a, one can prove [4] that the consistency error of the semi-<sup>80</sup> Lagrangian method is bounded by  $O(\Delta t + \Delta x^{\beta})$  where  $\beta = \min(p, r)$ . Using higher order Runge-Kutta <sup>81</sup> schemes increase the time accuracy, as expected. Moreover, at least for kernels of order up to 4, under <sup>82</sup> appropriate decay properties for the kernel  $\Gamma$  one can prove the stability of the method under the sole <sup>83</sup> assumption (4).

A particular case, which will apply in the specific case of Vlasov-Poisson equations, where 'super convergence' can be observed, is when, after an advection stage, each cell of size  $\Delta x$  contains exactly 1 particle (in other words when particle distortion along the line is limited). In that case the regularity of the kernel 'across cells' is no longer necessary and the order of convergence  $\beta$  above is p instead of min (p, r).

Kernels corresponding to specific values of p and r as described above are denoted by  $\Lambda_{p,r}$ . The following formulas give the expression of the kernels  $\Lambda_{4,2}$  and  $\Lambda_{8,4}$  which will be used in the sequel:

$$\Lambda_{4,2}(x) = \begin{cases} 1 - \frac{5}{4}|x|^2 - \frac{35}{12}|x|^3 + \frac{21}{4}|x|^4 - \frac{25}{12}|x|^5 & 0 \le |x| < 1\\ -4 + \frac{75}{4}|x| - \frac{245}{8}|x|^2 + \frac{545}{24}|x|^3 - \frac{63}{8}|x|^4 + \frac{25}{24}|x|^5 & 1 \le |x| < 2\\ 18 - \frac{153}{4}|x| + \frac{255}{8}|x|^2 - \frac{313}{24}|x|^3 + \frac{21}{8}|x|^4 - \frac{5}{24}|x|^5 & 2 \le |x| < 3\\ 0 & 3 \le |x|, \end{cases}$$
(5)

$$\Lambda_{8,4}(x) = \begin{cases} 1 - \frac{205}{144}x^2 + \frac{91}{192}x^4 - \frac{6181}{320}x^5 + \frac{6337}{320}x^6 - \frac{2745}{32}x^7 + \frac{28909}{576}x^8 - \frac{3569}{320}x^9 & 0 \leqslant |x| < 1 \\ -154 + \frac{12757}{12}x - \frac{230123}{72}x^2 + \frac{264481}{48}x^3 - \frac{576499}{96}x^4 + \frac{686147}{160}x^5 & -\frac{96277}{48}x^6 + \frac{14221}{24}x^7 - \frac{28909}{288}x^8 + \frac{3569}{480}x^9 & 1 \leqslant |x| < 2 \\ \frac{68776}{7} - \frac{1038011}{28}x + \frac{31157515}{504}x^2 - \frac{956669}{16}x^3 + \frac{3548009}{96}x^4 - \frac{2422263}{160}x^5 & +\frac{197255}{48}x^6 - \frac{19959}{28}x^7 + \frac{144545}{2016}x^8 - \frac{3569}{1120}x^9 & 2 \leqslant |x| < 3 \\ -56375 + \frac{8314091}{56}x - \frac{49901303}{288}x^2 + \frac{3763529}{328}x^2 - \frac{19648027}{384}x^7 - \frac{28909}{1152}x^8 + \frac{3569}{4480}x^5 & -\frac{545977}{192}x^6 + \frac{156927}{448}x^7 - \frac{28909}{1152}x^8 + \frac{3569}{4480}x^9 & 3 \leqslant |x| < 4 \\ \frac{439375}{7} - \frac{64188125}{504}x + \frac{231125375}{2016}x^2 - \frac{17306975}{288}x^3 + \frac{7761805}{384}x^4 - \frac{2895587}{640}x^5 & +\frac{129391}{192}x^6 - \frac{259715}{289}x^7 + \frac{28909}{8064}x^8 - \frac{3569}{40320}x^9 & 4 \leqslant |x| < 5 \\ 0 & 5 \leqslant |x|. \end{cases}$$

The kernel  $\Lambda_{4,2}$  (resp  $\Lambda_{8,4}$ ) involves a stencil made of 6 grid points (resp 10 grid points). The benefit of using directional splitting is not only to reduce the analysis to the 1D case but also to minimize the cost when high order kernels, with large stencils, are used. For instance, if a first order splitting is used in 3 dimensions, the cost of the method for N particles with the  $\Lambda_{4,2}$  (resp  $\Lambda_{8,4}$ ) kernels will scale as O(18N) (resp O(30N)) instead of O(216N) (resp O(1000N)) if a tensor product formula was used.

#### <sup>94</sup> 3. Algorithm for the Vlasov-Poisson equations

As already mentioned, remeshed particle methods have already been applied to 1D/1D Vlasov Poisson system in [15]. In this reference, the gain offered by fourth order methods has been demonstrated on the analysis of the one-dimensional Landau damping. In this section and the following we present an implementation of semi-Lagrangian particle methods for the 6D Vlasov-Poisson system, where we in particular emphasize the role of directional splitting and link-list algorithms to reduce the computational complexity and we further investigate the influence of high order kernels to improve the accuracy of the methods. We denote by x, y, z and u, v, w the space and velocity axis, respectively.

Particle remeshing which is essential for accuracy control also results in the need to introduce grid arrays. On the one hand, using six dimensional arrays is not affordable, except for very coarse resolutions. On the other hand using directional splitting, as suggested in the previous section, would in principle only require one-dimensional arrays to carry particle quantities but each line would have to be labelled with a five-dimensional array, which is also intractable.

<sup>107</sup> A reasonable trade-off between splitting and array dimensions is to alternate motion/remeshing of <sup>108</sup> particles in three dimensional spaces. The natural choice is to move/remesh particles in x, y, z and u, v, w spaces alternately.

In the sequel, at the end of each remeshing step and for each (x, y, z) or (u, v, w) grid values, we 110 will call (x, y, z)-space (resp. (u, v, w)-space) a 3D array of particles with given x, y, z locations (resp. 111 (u, v, w) velocities) on the grid. To identify particles in such paces, a link-list algorithm is used. Link 112 list algorithms have long been used in grid-free particle methods, either to compute velocities in tree 113 codes or to compute diffusion through Particle Strength Exchange algorithms. In the present case, the 114 computation of densities can be made inside the link list algorithm used to label (x, y, z)-spaces by 115 accumulating values of f at a given (x, y, z)-location while sweeping over all particles. The results of 116 each of these link-list algorithms are (for the x, y, z linklist to fix ideas) : 117

118

119

• two three-dimensional arrays : a pointer which goes from the grid values to the index of the particle, and the number of particles in each (x, y, z)-space,

• two arrays with dimension the total number of particles to specify indices of particles of the planes in the original list of particles.

Once particles are assigned in given three-dimensional spaces, they can be advected along the corresponding directions.

Assuming a first order time-splitting, the algorithm thus goes along the following steps, for each timeiteration :

- 126 1. create link-list for (u, v, w)-spaces
- 127 2. in each (u, v, w)-space push particles in the x, y, z directions using the allocated u, v, w values
- 128 3. remesh particles and create fresh particles whenever the value of f exceeds a given threshold

4. create link-list for (x, y, z)-spaces and compute the density values

130 5. collect all densities and compute the electric field through a 3D Poisson solver

6. in each (x, y, z)-space push particles in the u, v, w directions using the electric field at the corresponding x, y, z location.

133 7. remesh particles and create fresh particles whenever the value of f exceeds a given threshold.

<sup>134</sup> In the sequel we use a second order time-splitting method, where the step 1 to 3 above are made over <sup>135</sup> half a time-step and repeated at the end of the iteration.

As mentioned in section 2, using high order remeshing kernels can lead to high computational cost 136 if a 3D tensor-product remeshing formula is used. For this reason, steps 2-3 and 6-7 above are in turn 137 split into one-dimensional advection-remeshing steps. To do so, one could again use link-list algorithms 138 inside each three dimensional space to assign particles to lines. An alternative, more direct, solution is 139 to successively advect the three-dimensional spaces by freezing 2 out of the 3 indices. Note that when 140 using this additional splitting in, say, a given (x, y, z)-space, the link-lists are used only in the first 141 direction. After advection-remeshing along the first direction, arrays of particles are created in the 142 given (x, y, z)-space and used, instead of the link-lists, in the subsequent stages of the splitting in that 143 specific space. As a result, advection/remeshing in the 2 subsequent directions of the (x, y, z)-space 144 are faster (typically by a factor 2 in our implementation). 145

A few remarks on the cost and accuracy of this algorithm are now in order.

From the computational point of view, at the end of the remeshing steps when new particle values are assigned from the grid values, in order to limit the cost of this step to the number of particles and not to 6-dimensional full grids, it is important to avoid sweeping over the whole three-dimensional spaces. To do so, nearest grid points assigned to particles after particle motion are identified in stages 2 and 6 above, and when one has to assign grid values to fresh particles, one only considers these grid points and neighboring grid points (the number of which depends on the size of the support of the remeshing kernel).

<sup>154</sup> From the accuracy point of view, one can make the following important observations :

1) In each (u, v, w)-space the velocity in the (x, y, z) directions is constant. Therefore pushing particles with a simple first-order Euler scheme gives exact solution of the particle advection (and similarly in the (x, y, z)-spaces). In other words, the time accuracy of the overall scheme is only dictated by the  $\Xi/\Psi$  splitting algorithm.

2) For the same reason, one-dimensional splitting within each 3D space does not introduce furthersplitting error.

3) In section 2 above we have indicated that the regularity of the kernels is a limiting factor in the overall accuracy of the method, except when the advection of particles maintains exactly one particle in each grid cell. We are precisely in this particular case, since, for each splitting sub-step, on each line particles are advected by a constant velocity. In other words advection-remeshing with the kernel  $\Lambda_{2,1}$  is second order, fourth order with  $\Lambda_{4,2}$ , and so on. 4) For the same reason, the Lagrangian CFL condition (4) does not give in the present implementationany limitation for the time-step.

<sup>168</sup> 5) Finally, we recall that remeshing kernels which provide second order approximations, or beyond, are <sup>169</sup> not positive. In the steps 3 and 7 above, one can apply the threshold either on the absolute value of f, <sup>170</sup> in which case negative values of f can appear, or to the value of f itself, which ensures the positivity <sup>171</sup> of f but may compromise the conservativity of the algorithm. We will comment on this specific aspect <sup>172</sup> in the sequel.

The stability property just mentioned in 4) is in principle desirable, since it ensures unconditional 173 stability of the method. However it has the drawback of not giving a clear criterion to choose the 174 time-step, in contrast with semi-Lagrangian particle methods for flow simulations where the time-step 175 is in general defined as a function of the maximum amount of shear in the flow. One way to determine 176 the time-step value would be to control the accuracy of the  $\Xi/\Psi$  splitting, which, as we have already 177 noticed, controls the overall time-accuracy of the method. One can easily check that the accuracy of 178 this splitting is given by the spatial derivatives of the velocity field in the phase space. In the particular 179 case of the Vlasov-Poisson equations, these derivatives reduce to 1, on the one hand, and the spatial 180 derivatives of the electric field on the other hand. Derivatives of the electric field are in turn bounded in 181 terms of the density. As a result, one quantity to monitor and that can be used to adapt the time-step 182 value is the maximum value of the density. In practice we have chosen fixed time-step values which 183 were a fraction of the maximum density. As we will see, for the grid-size used in our simulations these 184 values eventually correspond to large CFL numbers. 185

Let us finally comment on the memory foot-print and computational complexity of the method. The memory load is directly given by the number of particles. More precisely, for a six-dimensional phase space the algorithm outlined above requires in our implementation 16 arrays of size the number of particles:

190

• 7 main arrays, for the 3 axis and velocity directions and for the distribution function,

- 7 additional arrays which are used to temporary store particle locations and velocities during the push and remesh algorithms,
- 2 arrays to store particles addresses computed in the link list algorithms and used to push and remesh particles in the 3D spaces.

On top of these particles arrays, the algorithm requires several 3D arrays, but with a memory size which is a small fraction of that of the particle arrays. In most of our simulations the number of particles was of the order of 10<sup>8</sup> for a number of grid points in each 3D space of the order of 10<sup>6</sup>. In the next section we will show the computational time involved at each stage of the algorithm.

#### 199 4. Four and Six dimensional benchmarks

In this section we focus on two cases borrowed from [7] and which illustrates the capabilities and limits of the method in single core implementations : a 4D plasma instability and a 6D gravitational case. All our simulations were performed on an Intel Xeon E5-2640 core running at 2.5GHz.

#### 203 4.1. Four dimensional two-beams instability

In this section we consider the Fijalkow Two Beams instability [9]. Following [7] the initial condition is given by the following formula

$$f_0(x, y, u, v) = \frac{7}{4\pi} \exp\left(-\frac{u^2 + 4v^2}{8}\right) \sin^2\left(\frac{u}{3}\right) (1 + 0.05\cos(0.3x)),\tag{7}$$

and the computational box is the the rectangle

$$\Omega = \left[-\frac{10\pi}{3}, \frac{10\pi}{3}\right]^2 \times \left[-3\pi, 3\pi\right]^2.$$

For this case, we used the remeshing kernel  $\Lambda_{4,2}$  given by (5), which conserves the four first moments of the distribution function (and, as a result, is not positive) and which is twice differentiable. We recall that, although in principle this remeshing kernel leads to a second order transport scheme, in the particular case of the Vlasov Poisson equation with directional splitting it yields fourth order spatial accuracy.

The cut-off value to create particles at the end of the remeshing step was taken equal to  $10^{-5}$  and it was applied to the value of f and not its absolute values. In particular this has the effect of discarding any negative values which could result from the remeshing kernel.

In the first experiment we monitor the conservation properties of the method and we use two sets of resolutions : a coarse grid with  $N_c = 64^4$  grid points and a finer grid using  $N_f = 128^4$  grid points. We compare our results to the wavelet-based multi-resolution Eulerian solver in [7], with equivalent grid-sizes ranging from  $32^4$ , at the coarsest level, to  $256^4$  at the finest level, and which is based on a third order finite-difference scheme.

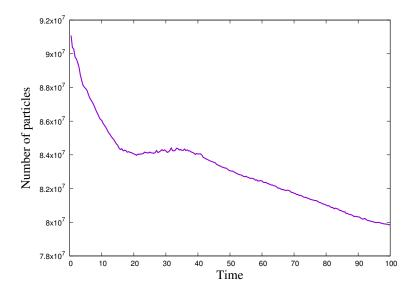


Figure 1: Number of particles for the 4D Vlasov-Poisson two-beams instability with initial condition (7) and 128<sup>4</sup> effective grid resolution.

As already mentioned, in the particular case of the Vlasov-Poisson equation, the semi-Lagrangian 217 particle method is unconditionally stable, and the time accuracy of the algorithm is only dictated by 218 the (x, y, z)/(u, v, w) splitting. This splitting error is governed by the derivatives of velocity in the 219 phase space, which are equal to 1 (for the three first components) and the spatial derivative of the 220 electric field. For periodic boundary conditions, in energy norms these derivatives are in turn bounded 221 by the density. In all our experiments the density value did not exceed 1 and we chose a constant 222 value of 0.4 for the time-step. This time-step value correspond to a CFL value, based on the maximum 223 particle velocity in the box, of 9 in the coarse grid case, and 18 in the finer grid case. Taking smaller 224 time steps did not change the results shown below. 225

Unlike in mesh-free particle methods, in semi-Lagrangian particle methods the support of the density function can increase as a result of remeshing. To measure this spreading effect we show in Figure 1 the particle numbers as a function of time for our run using the 128<sup>4</sup> grid. Surprisingly, the number of particles slightly decrease to settle to a value around  $810^7$ . For comparison, the multiresolution method of [7] with equivalent resolution between  $32^4$  and  $256^4$ , used, beyond time t = 10, between  $510^6$  and  $610^7$  active grid points.

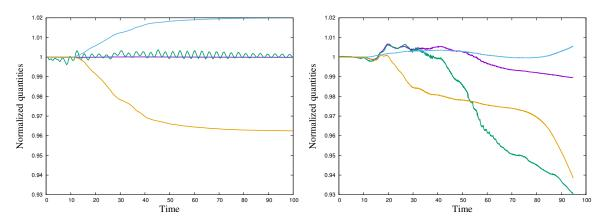


Figure 2: Conservation properties for the same case as in Fig 1. Left picture : present method; right picture : multiresolution method of [7]. Magenta curve : mass; green curve : total energy; yellow curve : norm  $L^2$  of f; bleu curve : entropy.

We now turn to the conservation properties of the method. Figure 2 shows total mass, energy, 232 entropy and  $L^2$  norm of the distribution function f, normalized by their initial value, compared to the 233 same quantities as obtained in [7]. Some observations can be made from these graphs, which highlight 234 the differences between semi-Lagrangian schemes and Eulerian schemes. The conservation of mass and 235 energy is almost perfect in the particle method, whereas in the calculations of [7] the energy tends 236 to dissipate. The conservation of mass indicates that negative values resulting from remeshing with a 237 fourth order kernel, and which in our implementation are discarded after remeshing, would only have 238 marginal contributions. This confirms a similar observation made in [15]. The  $L^2$  norm of f drops at 239 about 96% of its initial value then settles. The entropy increases by 2% then settles. 240

A further comparison of the solutions given by the two methods is given by Figure 3. This figure shows cuts of the distribution function in the (x, u) plane, at y = v = 0 at time t = 12, when the potential energy reaches its peak value (see Figure 6 for the time history of the potential energy). The two results are in perfect agreement.

We now show the results obtained with a coarser background grid using  $64^4$  points and the same time step value  $\Delta t = 0.4$ . Figure 4 shows the conservation properties for this coarse grid compared to the finer grid. One can see that even for the coarse grid the method conserves pretty well the invariants of the Vlasov-Poisson system. The good performance of the coarse grid simulation is confirmed by a

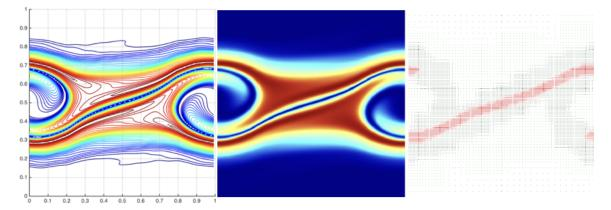


Figure 3: Same case as in Fig 1. Cut of the distribution function in the plane (x, u) at y = v = 0 and t = 12. Left picture : present method; middle picture : result of [7]; right picture : multi-resolution grid used in [7] (red zones correspond to an equivalent resolution of 256 grid points).

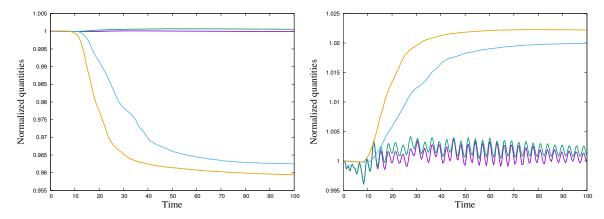


Figure 4: Vlasov-Poisson two-beams instability with initial condition (7). Conservation properties with the present method based on coarse grid (CG,  $64^4$ ) and fine grid (FG,  $128^4$ ) grids. Left picture : mass (magenta curve : FG, green curve : CG); norm  $L^2$  of f (blue curve : FG, yellow curve : CG). Right picture : energy (magenta curve : FG, green curve : CG); entropy (blue curve : FG, yellow curve : CG).

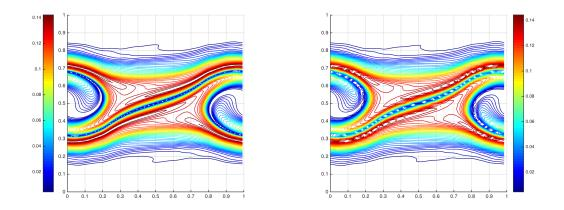


Figure 5: Vlasov-Poisson two-beams instability with initial condition (7). Cut in the plane (x, u) at y = v = 0 of the distribution function f with the present method based on coarse grid (CG, 64<sup>4</sup>) and fine grid (FG, 128<sup>4</sup>) grids. Left picture : FG; right picture : CG.

comparison of the cross section of f in the (x, u) plane at time t = 12 (figure 5). A more challenging 249 comparison between the two resolutions can be made by looking at the potential energy  $1/2 \int E^2$ 250 alone (Figure 6). One can see that the two resolutions give the same profile during the instability 251 growth and oscillate around the same level for later times. The results of [7] by contrast show that the 252 inherent dissipation in the underlying finite-difference scheme does not allow to maintain the potential 253 energy at its correct level. These comparisons allow to conclude that the semi-Lagrangian particle 254 method retains the desirable conservation properties of grid-free particle methods and gives rather well 255 converged results even at coarse resolutions. 256

The CPU time required to perform the computation up to time t = 100 for the 128<sup>4</sup> resolution, with a particle number around  $8 \, 10^7$  particles, was about 5.5 hours, for 250 iterations. The breakdown of the computational cost between the link-list operations on the one hand and the particle-grid interpolations and particle assignment involved in the remeshing stages on the other hand, is given in Figure 7. The other parts of the algorithms, including the FFT-based field evaluations, are responsible for less than 1% of the computational cost and are not shown on this graph. The memory size required for the higher resolution run was 7 GB.

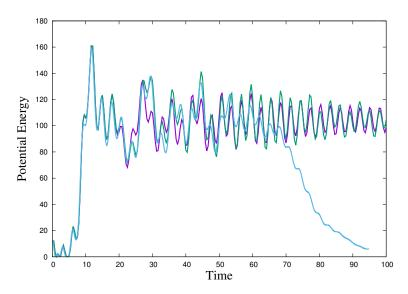


Figure 6: Vlasov-Poisson two-beams instability with initial condition (7). Potential energy obtained with the present method with a  $128^4$  grid (green curve) and with a  $64^4$  grid (magenta curve) compared to the method in [7] (blue curve).

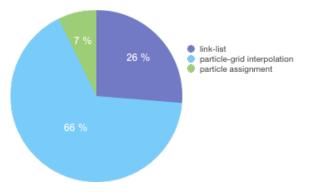


Figure 7: Breakdown of computational cost in the semi-Lagrangian particle method for the two-beams Vlasov-Poisson instability.

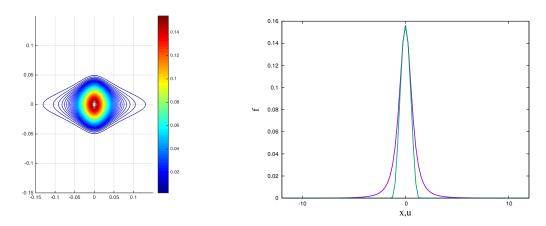


Figure 8: Cross section in the plane (x, u) (left picture) and 1D cuts (right picture) corresponding to the distribution function given by (8). Green (resp magenta) curve : cut in the u (resp x) direction.

#### 264 4.2. Six dimensional gravitational case

We now turn to a more challenging case which involves a six-dimensional Vlasov-Poisson system. We consider the case of two density blobs, each determined by a steady-state Plummer model [10], and interacting which each other. Again we will compare our results with the multi-resolution results of [7], using equivalent resolutions ranging between 32<sup>6</sup> and 512<sup>6</sup>, and also with results shown in this reference and provided by the GADGET grid-free particle software [20] (see Table 1 for the parameters of these simulations).

The distribution function of each blob is given by the following formula :

$$f_p(\mathbf{\Xi}, \mathbf{\Psi}) = \begin{cases} \frac{3}{7\pi^3} \left( 2(1+|\mathbf{\Xi}|^2)^{-1/2} - |\mathbf{\Psi}|^2 \right)^{7/2}, & \text{if } 2(1+|\mathbf{\Xi}|^2)^{-1/2} - |\mathbf{\Psi}|^2 \ge 0\\ 0 & \text{otherwise,} \end{cases}$$
(8)

where  $\Xi = (x, y, z)$  and  $\Psi = (u, v, w)$  (see Figure 8). This distribution function leads to a steady-state solution of the Vlasov Poisson system with unit density. Figure 8 shows 2D and 1D cuts of f in the (x, u) plane, with all other variables set to 0.

Following [7] we choose an initial condition given by

$$f_0(x, y, z, u, v, w) = f_p(x - a_0, y, z - b_0, u - c_0, v, w) + f_p(x, y - a_0, z + b_0, u, v - c_0, w),$$
(9)

with  $a_0 = -6$ ,  $b_0 = -2$ ,  $c_0 = 0.3$ , in the box  $\Omega = [-12, +12]^6$ . The Poisson equation to obtain the




Figure 9: Density rendering for the initial condition (9) at times (from left to right, top to bottom) 0.7, 15.4, 20 and 25.6. Isosurfaces correspond to one third of the maximum density which is respectively 0.22, 0.36, 0.11 and 0.35.

gravity field  $E = -\nabla \Phi$  from the density  $\rho(\mathbf{\Xi}) = \int f(\mathbf{\Xi}, \mathbf{\Psi}) d\mathbf{\Psi}$  is

$$\Delta \phi = 4\pi (\rho - \bar{\rho}),$$

where  $\bar{\rho} = 1/|\Omega| \int \rho \, d\Xi \, d\Psi$ , with periodic boundary conditions The interaction of the two blobs produce a complex dynamics as they collide then separate then collide again, as shown in Figure 9.

This case is more challenging than the previous one not only because of the dimension of the phase space but also because of the sharp profile of the distribution function. For high order finite-difference and semi-Lagrangian particle methods as well, this means that negative values and spurious oscillations are expected to arise.

As a matter of fact, and in strong contrast with the previous case, it turns out that discarding negative values in the remeshing stages of our algorithm as described in section 3 would severely damage the conservation of its invariants. A second observation is that, to obtain correct conservation

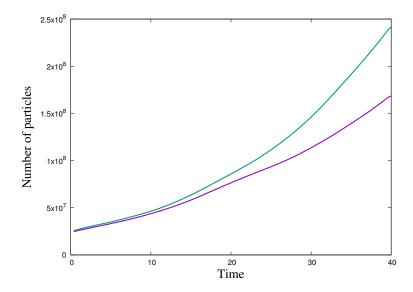


Figure 10: Number of particles for the initial condition (9) and an underlying grid of 96<sup>6</sup> points with 4th and 8th order methods. Magenta curve : kernel  $\Lambda_{4,2}$ ; green curve : kernel  $\Lambda_{8,4}$ .

properties, we found it necessary to decrease the threshold value to  $10^{-6}$ , and therefore increase the number of particles.

Like in the previous case, we set the time-step value to  $\Delta t = 0.4$  for all our simulations. Figure 10 285 shows the number of particles as time goes on with the semi-Lagrangian particle method using the 286 kernel  $\Lambda_{4,2}$  and an underlying grid of 96<sup>6</sup> points. In that case the CFL number corresponding to our 287 time-step and the maximum velocity value on particles is around 6. For comparison, the multilevel 288 method of [7] with equivalent resolutions between  $32^6$  and  $512^6$  used a maximum of about  $510^9$  grid 289 points in the same time interval and a time step varying between  $1.2 \, 10^{-2}$  and  $3 \, 10^{-2}$ . The increase in 290 the number of particles, which contrasts with what was observed in the previous section, results from 291 the need to resolve small scales produced by the dynamics but also spurious oscillations created by 292 particle remeshing. This simulation used about 24 GB of RAM memory. 293

In Figure 11 we check the conservation of mass, entropy and  $L^2$  norm of f compared to the multiresolution method of [7]. One can see that, except for the total mass, the invariants produced by the particle method rapidly show some discrepancy, in particular for the  $L^2$  norm of f. This is confirmed by the time history of the kinetic energy  $E_k = 1/2 \int f(\Xi, \Psi) |\Psi|^2 d\Xi d\Psi$ . Figure 12 shows how our

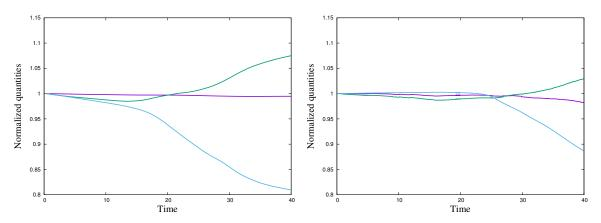
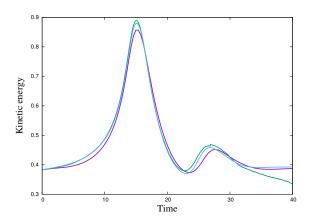


Figure 11: Conservation properties for the gravity test (9). Let picture : present method with kernel  $\Lambda_{4,2}$  and 96<sup>6</sup> grid. Right picture : multi-resolution method [7]. Magenta curves: total mass; green curves : entropy; blue curves : norm  $L^2$ . Quantities are normalized by their initial value.

method, with the 96<sup>6</sup> resolution and the kernel  $\Lambda_{4,2}$  compares with the multi-resolution method of [7] and also with the result of the GADGET software using 5 10<sup>8</sup> particles.

To investigate whether higher order particle methods could improve these diagnostics, we next 300 tested the  $\Lambda_{8,4}$  kernel given by formula (6). Figure 10 gives a comparison of the increase in number 301 of particles which results from this remeshing formula with that obtained with the previous kernel. 302 Figure 13 shows the selected invariants and the kinetic energy when this 8th order method is used. 303 With this higher order kernel, the loss in the  $L^2$  norm of f is significantly reduced, in particular in 304 the early stage of the simulation, and the method gives an excellent fit with GADGET for the kinetic 305 energy. Although with a much lower maximum resolution, it avoids at the late stage of the simulation 306 the numerical dissipation of the underlying finite-difference method in the MRA method of [7]. Note 307 that an implementation of the method of [7] with a finest level of refinement corresponding to a  $256^6$ 308 grid instead of  $512^6$  does not give the correct energy profile for the second collision around t = 25 [8]. 309 The improvement provided by the high order kernel is even clearer on lower resolution simulations. 310 Figure 14 shows the result obtained at a coarse resolution corresponding to a  $64^6$  grid. The high order 311 kernel already provides reasonable results at this low resolution, albeit with a delayed second collision 312 and at a lower level, whereas the 4th order kernel in particular totally fails to reproduce the second 313 collision in the kinetic energy. 314



,

Figure 12: Kinetic energy for the gravity test (9). Magenta curve : present method with kernel  $\Lambda_{4,2}$  and 96<sup>6</sup> grid; green curve : multi-resolution method [7] ; blue curve : GADGET simulation [7].

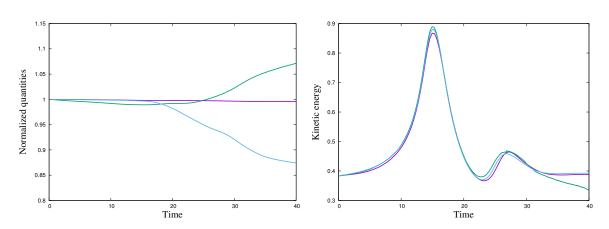


Figure 13: Left picture : same as Figure 11 with kernel  $\Lambda_{8,4}$ . Right picture : same as Figure 12 with kernel  $\Lambda_{8,4}$ .

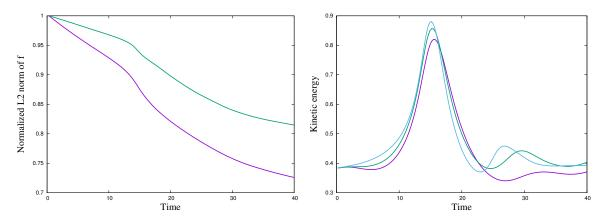


Figure 14: Comparaison of the methods using  $\Lambda_{4,2}$  (magenta curves) and  $\Lambda_{8,4}$  (green curves) kernels on a 64<sup>6</sup> grid. Left picture :  $L^2$  norm of f; right picture : kinetic energy (blue curve is the reference GADGET result).

The satisfactory behavior of semi-Lagrangian particle methods to reproduce energy profiles and 315 conserve invariants with affordable resolution should however not hide the fact that this resolution is not 316 sufficient if one desires to obtain accurate local values of the distribution function. The comparison with 317 the results obtained in multi-level method of [7] in Figure 15 shows that the  $96^6$  equivalent resolution 318 has difficulties to represent accurately the local values of the distribution function beyond time t = 16. 319 Another caveat concerning the present method is that, as already mentioned, it does not preserve the 320 positivity of the distribution function (note however that density values always remain positive). This 321 difficulty, also present in the multi-resolution calculations in [7], is inherently linked to the use of high 322 order (and thus non positive) interpolation kernel. It is possible to derive semi-Lagrangian methods 323 with TVD limiters [14], but in the present case these methods proved to be over dissipative. Deriving 324 along the same lines Weno type remeshing formulas is certainly possible but has not yet been tried. It 325 could be fruitful in the present applications. 326

We now come to the computational complexity of the method. Table 1 compares the computational cost of the present method, with the two kernels used in our simulations, to those of the multi-resolution and GADGET simulations reported in [7].

One can first observe that the ratio in CPU times between semi-Lagrangian particle methods based on the  $\Lambda_{4,2}$  and  $\Lambda_{8,4}$  kernels matches pretty well the ratio between the size of their stencils (6 points vs 10 points). This indirectly confirms that using 3D tensor product formulas instead of splitting based

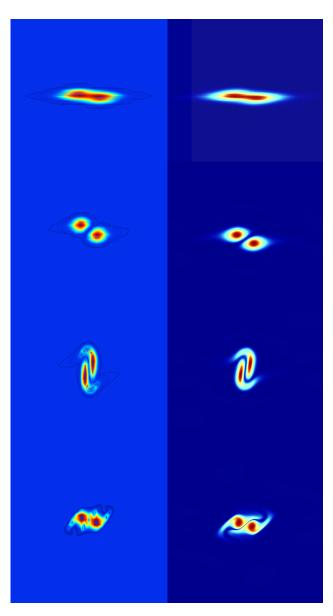


Figure 15: Cuts in the plane (z, w) for the gravity test. Left column : present method with 96<sup>6</sup> resolution and  $\Lambda_{8,4}$  kernel; right column : [7]. From top to bottom, times are 6, 12, 16 and 20.

	4th order SL PM	8th order SL PM	Wavelet MRA [7]	GADGET [7]
Effective grid resolution	96	96	32 to 512	N.A.
Maximum number of active grid-points / particles	$1.810^{8}$	$2.510^{8}$	$510^{9}$	$510^{8}$
Number of time-steps	100	100	1349	N.A.
Wall clock CPU time	3.5 hours	5.8 hours	120 days	1 week
Hardware	1 Intel Xeon E5-2640 2.5 GHz	1 Intel Xeon E5-2640 2.5 GHz	32 Intel Xeon X5650 2.66GHz	500 cores

Table 1: CPU times for the present method, the multi-resolution method [7] and the GADGET software.

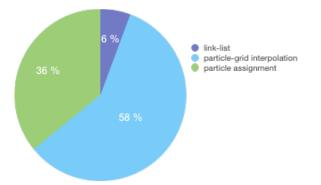


Figure 16: Computational cost of the various stages of the semi-Lagrangian method for the 6D gravitational test.

formulas would significantly increase the computational cost of these methods. As already noted, the 333 large CPU time required in the GADGET simulation results from the need to consider blobs containing 334 many particles in the field calculation. We believe that the significant speed-up provided by the particle 335 method compared to the multi-resolution method in [7] is not only due to a larger time step and a 336 smaller number of particles, but also to its algorithmic simplicity. It is actually interesting to note that, 337 assuming enough memory to run the particle method on an underlying uniform  $512^6$  grid, which is the 338 maximum resolution in [7], and a perfect scaling of the CPU time, since in the particle method the 339 time-step is independent of the spatial resolution the 4th order method would require about 3350 days 340 on a single core, which compares well with the 120 days on 32 cores in [7]. The main advantage of the 341 multi-resolution approach seems to be in the memory requirement (the high resolution simulation in [7] 342 only requires 512 GB while we already need 24 GB). One can conclude that the localization property 343 of semi-Lagrangian particle methods combined with their accuracy and algorithmic simplicity make 344 them suitable for large scale computations even when used with uniform grids. 345

The breakdown of the computational time in the main stages of the algorithm is given in Figure 16. It shows the same trends as in the previous 4D case, with however a reduced contribution of the link-list algorithm, due to the fact that this part of the method does not increase with the dimension of the problem, and an increased contribution of the assignment stages at the end of the remeshing steps.

#### 350 5. Conclusion and outlook

In this paper we have presented implementations of high order semi-Lagrangian particle methods 351 that could handle high dimensional Vlasov-Poisson systems on uniform grids with attractive trade-off 352 between CPU costs and accuracy. The method was tested against state-of-the-art multi-resolution and 353 grid-free particle methods in a 4D plasma instability case and in a 6D gravitational case. In both 354 cases, the possibility to use large time-steps without compromising neither stability nor accuracy was 355 verified. In the first test, the method gives excellent results, even at coarse resolution, both in terms 356 of global quantities and local values. The 6D case shows the benefit of using high order kernels and 357 accurate global quantities are satisfactorily recovered at reasonable computational cost. The need of 358 higher resolution is however apparent if accurate local values of the distribution function are sought in 359 long time simulations. 360

Particle-grid methods naturally lend themselves to parallel implementations, including on GPU processors [16, 4] or in hybrid GPU/CPU platforms [18]. The fact that more than 90% of the computational time reported here is devoted to particle-grid operations gives reasonable hope that the good scalability demonstrated in these prior works in fluid mechanics will carry on to the splitting strategy described here for the Vlasov-Poisson equations.

However it is important to note that, despite the localization properties demonstrated in the present work, memory requirements will clearly make parallel implementations of the present method not sufficient to reach level of resolutions comparable to the higher level of refinement in [7]. Future work will therefore be first and foremost to implement multi-resolution semi-Lagrangian particle methods, along the lines of [2] for sequential implementations, then [17] for multi-core implementations. One can expect from these further developments a valuable tool to address challenging multi-dimensional plasma or gravitational systems.

#### 373 Acknowledgements

The author is grateful to Erwan Deriaz for kindly sharing his data and for enlightening discussions during the preparation of this work.

#### 376 References

- M. Bergdorf, G.-H. Cottet and P. Koumoutsakos, Multilevel Adaptive Particle Methods for
   Convection-Diffusion Equations, SIAM Multiscale Modeling and Simulation 4 (2005) 328–357.
- M. Bergdorf and P. Koumoutsakos, A Lagrangian Particle-Wavelet Method, SIAM Multiscale
   Modeling and Simulation 5 (2006) 980–995.
- [3] N.Besse, E. Deriaz and E. Madaule, Adaptive multiresolution semi-Lagrangian discontinuous
   Galerkin methods for the Vlasov equations, J. Comput. Phys. 332 (2017) 376–417.
- [4] G.-H. Cottet, J.-M. Etancelin, F. Perignon and C. Picard, High order Semi-Lagrangian particles
   for transport equations: numerical analysis and implementation issues, ESAIM: Mathematical
   Modelling and Numerical Analysis 48 (2014) 1029–1060.
- [5] N. Crouseilles, T. Respaud and E. Sonnendrucker, A forward semi-Lagrangian method for the numerical solution of the Vlasov equation, Computer Physics Communications 180 (2009) 1730–1745.
- [6] N. Crouseilles, M. Mehrenberger and E. Sonnendrucker, Conservative semi-Lagrangian schemes
   for Vlasov equations, J. Comput. Phys., 229 (2010) 1927–1953.
- [7] E. Deriaz and S. Peirani, Six-dimensional adaptive simulation of the Vlasov equations using a
   hierarchical basis, submitted, https://hal.archives-ouvertes.fr/hal-01419750
- <sup>393</sup> [8] E. Deriaz, Personal communication.
- [9] E. Fijalkow, Behaviour of phase-space holes in 2D simulations, Journal of Plasma Physics 61
   (1999) 65–76.
- <sup>396</sup> [10] T. Fujiwara, Integration of the collisionless Boltzmann Equation for Spherical Stellar Systems,
   <sup>397</sup> Publ. Astron. Soc. Japan 35 (1983) 547–558.
- J.A.F. Hittinger and J.W. Banks, Block-structured adaptive mesh refinement algorithms for
   Vlasov simulation, J. Comput. Phys. 241 (2013) 118–140.

- 400 [12] R.W Hockney and J.W Eastwood, Computer Simulation Using Particles, CRC Press, 1988.
- [13] P. Koumoutsakos and A. Leonard, High resolution simulations of the flow around an impulsively
  started cylinder, J. Fluid Mech. 296 (1995) 1–38.
- [14] A. Magni and G.-H. Cottet, Accurate, non-oscillatory remeshing schemes for particle methods, J.
  Comput. Phys., 231 (2012) 152–172.
- [15] A. Myers, P. Colella and B. Van Straalen, A 4th-Order Particle-in-Cell Method with Phase-Space
   Remapping for the Vlasov-Poisson Equation, submitted, https://arxiv.org/abs/1602.00747
- [16] D. Rossinelli, M. Bergdorf, G.H. Cottet and P. Koumoutsakos, GPU accelerated simulations of
  bluff body flows using vortex particle methods, J. Comput. Phys. 229 (2010) 3316–3333.
- [17] D. Rossinelli, B. Hejazialhosseini, W. van Rees, M. Gazzola, M. Bergdorf and P. Koumoutsakos,
   MRAG–I2D: Multi-resolution adapted grids for remeshed vortex methods on multicore architec tures, J. Comp. Phys. 288 (2015) 1–18.
- [18] D. Rossinelli, C. Conti and P. Koumoutsakos, Mesh-particle interpolations on GPUs and multicore
  CPUs, Phil. Trans. R. Soc. A 369 (2011) 2164–2175.
- [19] E. Sonnendrucker, J. Roche, P. Bertrand, A. Ghizzo, The Semi-Lagrangian Method for the Numerical Resolution of the Vlasov Equation J. Comput. Phys. 149 (1999) 20–220.
- <sup>416</sup> [20] V. Springel, The cosmological simulation code GADGET-2, MNRAS 364 (2005) 1105–1134.