

We are not alone! (at least, most of us). Homonymy in large scale social groups

Arthur Charpentier, Baptiste Coulmont

▶ To cite this version:

Arthur Charpentier, Baptiste Coulmont. We are not alone! (at least, most of us). Homonymy in large scale social groups. 2017. hal-01568038v1

HAL Id: hal-01568038 https://hal.science/hal-01568038v1

Preprint submitted on 24 Jul 2017 (v1), last revised 6 Dec 2017 (v2)

HAL is a multi-disciplinary open access archive for the deposit and dissemination of scientific research documents, whether they are published or not. The documents may come from teaching and research institutions in France or abroad, or from public or private research centers.

L'archive ouverte pluridisciplinaire **HAL**, est destinée au dépôt et à la diffusion de documents scientifiques de niveau recherche, publiés ou non, émanant des établissements d'enseignement et de recherche français ou étrangers, des laboratoires publics ou privés.

We are not alone! (at least, most of us). Homonymy in large scale social groups

Arthur Charpentier*& Baptiste Coulmont[†]

July 24, 2017

1 First and Last Names Homonyms

The Western system of identification is based on a first and a last name: the first name is a personal name, the last name is a transmitted family name, often from the father to his children. According to Scott, Tehranian & Mathias (2002) this system is first of all a government device, to monitor individuals and to ensure the rights and duties of citizen: it surfaced with the emergence of state governments. Nowadays, the more stable the state, the stronger this system: it gives a legal civil identity to everyone under its scope.

The "first name + last name" couple is not, and never was, sufficient to identify someone without any ambiguity. Historians and anthropologists have often remarked that in small European villages, many individuals shared the same identity. In small setting where everyone was known to everyone, there was no "collective interest in the clear and unambiguous individuation of persons through their names" (De Piña-Cabral (2012)). In small villages nicknames (Big John), toponyms (John from the lake) and paraphrases (the son of Jake) could be much more efficient to distinguish someone from everyone else.

If this system worked for a long period of time, it was thanks to local agents of the state who could translate a local identity (Big John) into the civil identity needed by the state or the central authorities (John Martin) and reassure the state that John Martin the conscript or John Martin the suspected tax evader was indeed Big John. With additional elements such as the precise date of birth, the place of birth, the names and profession of the parents... the first and last names could be used to identify someone in a much larger regional or national setting (Noiriel (2001)).

And today in our "global village" the first and last names are still the basis for worldwide identification. But without intimate knowledge or local agents in charge of the disambiguation, the collision of identities becomes problematic and more frequent. Every day in a random airport, someone sharing the identity of a known terrorist will be interrogated by customs agents or banned from flying. Someone will receive a parking ticket or a fine because she bears the same first and last name of someone else. Every second, bibliographic databases will try to differentiate John Lee the mathematician from John Lee the biologist in order to compute their scientific outputs (Gomide, Kling & Figueiredo (2017)).

Yesterday's homonymy was the shared sign of belonging to the same locality. There may have been hundred of John Martins around 1700, but if they were not from the same place, they did not know they existed. Today's homonymy is shared between strangers in random places. In our interconnected societies, electronic social networks and multiple registrations enable us to "meet" or to "bump into" people with the same names as ours, often in circumstances when we have to assert a right (to vote, to travel, to buy...) based on our civil identity. From the point of view of the individual, then, homonymy is a random annoyance, a discomfort or a personal catastrophe, depending on the circumstances.

But from the point of view of the manager of any large scale register, today's homonymy seems to be a very common nuisance, if we consider the great numbers of personal identifiers that are meant to distinguish individuals without ambiguity. Personal identification numbers such as the Social Security Number in the United States, or the "numéro d'inscription au répertoire des personnes physiques" (NIR) in France were created to resolve this particular problem Lévy (2000).

These numbers are not used daily by people who still prefer to be known by their names, and who do not gain anything by using a number instead. In the academic field, the "ORCID" promises to be "a persistent digital identifier that distinguishes you from every other researcher". It is meant to be used widely and the incentive is another promise: it "ensur[es] that your work is recognized".

But we do not know how frequent these identity collisions are. We do not know if, in a large scale society, many people have homonyms, or if only a small percentage does.

This article¹ brings forward an estimation of the

^{*}Université de Rennes 1

 $^{^\}dagger \text{Universit\'e Paris 8}$ and INED

¹Additional material, including R codes used for computations and to produce graphs, is available on a GitHub reposi-

proportion of homonyms in large scale groups based on the distribution of first names and last names in a subset of these groups. The estimation is based on the generalization of the "birthday paradox problem".

The main results is that, in societies such as France or the United States, identity collisions (based on first + last names) are frequent. The large majority of the population has at least one homonym. But in smaller settings, it is much less frequent: even if small groups of a few thousand people have at least one couple of homonyms, only a few individuals have an homonym.

2 A Birthday Paradox Problem

Consider a list of k elements in $\mathcal{X} = \{x_1, \dots, x_k\}$, and let us draw n times, with replacement, so that X_1, \dots, X_n are i.id. random multinomial variables on \mathcal{X} with probabilities $\mathbf{p} = (p_1, \dots, p_k)$. In the birthday problem \mathcal{X} are dates, k = 365, and usually \mathbf{p} is the uniform distribution on \mathcal{X} . One classical problem is to compute the probably to have (all) distinct values,

$$\mathbb{P}[\forall j \neq i, X_i \neq X_j]$$

or the proportion of observation with an alter-ego

$$\frac{1}{n}\sum_{i=1}^{n}\mathbf{1}(\exists j\neq i, X_i=X_j).$$

For the first problem, the birthday paradox is that when n = 25 the first probability is close to 50%.

In this article, we will try to approximate the second one, interpreted as the proportion of people, within a group a size n, with an homonym. Let Z_i denote the number of people (out of n) that share the same name with individual i,

$$Z_i = \sum_{j \in \{1, \dots, n\} \setminus \{i\}} \mathbf{1}(X_j \neq X_i)$$

Hence, individual i has an homonym if $Z_i \geq 1$. Thus, the proportion of people with an homonym is

$$P_{n,k} = \frac{1}{n} \sum_{i=1}^{n} \mathbf{1}(Z_i \ge 0).$$

If p is the uniform distribution on \mathcal{X} , then

$$1 - P_{n,k} = \binom{k}{n} \frac{1}{k^n} \sim \exp\left[\binom{n+1}{2} \frac{1}{k}\right] \sim e^{-n^2/2k}$$

see Chatterjee et al. (2004) for approximations and Inoue & Aki (2008) and more recently Cortino Borja (2013) for surveys on computations of quantities related to the birthday problem.

Most properties derived analytically are based on the assumption that probabilities p are uniform. General properties are rather rare (see Munford (1977),

tory, https://github.com/freakonometrics/homonym

DasGupta (2005), Inoue & Aki (2008), or Nunnikhoven (1992) for some attempts). From a numerical perspective, most quantities can be approximated using Monte Carlo simulations. Consider the case where of a set \mathcal{X} (dates for the birthday problem, first or last names here) with size k, and consider a distribution \boldsymbol{p} on \mathcal{X} . On Figure 1 are computations of $P_{n,k}$ for various k (the different lines on one graph), various n (on the x-axis, with a log scale) and two specific distributions for \boldsymbol{p} : a uniform distribution on the left (as for the birthday problem) and a Pareto/Zipf law (closer to what can be observed on first names for instance, see Li (2012) and the next section), where $p_i \propto i^{-\alpha}$.

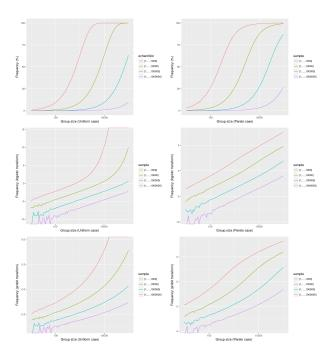


Figure 1: Evolution of $P_{n,k}$ as a function of the group size n (on a log scale) as a function of k, for different distributions p (uniform on the left and Pareto on the right).

On Figure 1, $P_{n,k}$ is plotted on top and then two alternative graphs are presented: the evolution of $\log \operatorname{id}(P_{n,k})$ in the middle (where $\log \operatorname{id}(u) = \log [u/(1-u)]$) and $\Phi^{-1}(P_{n,k})$ below (which is the standard probit transform, where Φ denotes the cumulative distribution of the standard Gaussian centered distribution). Observe that with Pareto/Zipf distribution, a linear approximation can be considered,

$$\Phi^{-1}(P_{n,k}) \sim a_{n,k} + b_{n,k} \log[n].$$

And as show on Figure 2, on French first and last names, the Pareto/Zipf assumption is quite realistic. So linear approximations can be considered for transforms of $P_{n,k}$.




Figure 2: Empirical distribution of first (on the left) and last (on the right) names in France, with the estimate Pareto/Zipf fit.

3 First and Last Names

In the case of homonyms, \mathcal{X} is a set $\mathcal{X}_1 \times \mathcal{X}_2$ since a person is characterized by a pair (first name, last name) with - potentially - k_1 first names and k_2 last names. With similar notations, let P_{n,k_1,k_2} denote the proportion of homonyms, and let use Monte Carlo simulations to estimate that probability.

Let $p = (p_{i_1,i_2})$ denote the empirical probability vector on \mathcal{X} . Note that on standard datasets, p contains a lot of zeros since many pairs have never been observed. For numerical simulation, let p^{\perp} denote the joint probability under the assumption that first and last names are independent,

$$p_{i_1,i_2}^{\perp} = \left(\frac{1}{n} \sum_{j=1}^{k_2} p_{i_1,j}\right) \cdot \left(\frac{1}{n} \sum_{j=1}^{k_1} p_{j,i_2}\right) = p_{i_1,\cdot} p_{\cdot,i_2}.$$

For Monte-Carlo simulation, we will draw $\boldsymbol{x} = (x_1, x_2)$'s according to either \boldsymbol{p} , or \boldsymbol{p}^{\perp} . As we can see on figure 3, drawing pairs according to \boldsymbol{p}^{\perp} is not realistic, since first and last names are clearly not independent.

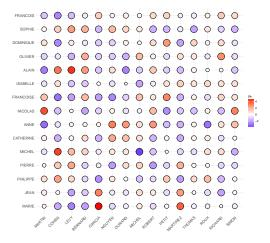


Figure 3: Pearson's residuals from a chi-square test of independence in the contingency table last vs. first names, in France..

On the one hand, as we will see on two datasets, when drawing according to p^{\perp} , the probit transforma-

tion of P_{n,k_1,k_2} is linear in n. On the other hand, when drawing from p, we underestimate the true probability when n is too large, if we use (for p) empirical frequencies on a too small dataset. Nevertheless, it is possible to fit a linear model when n is not too small, in the later case, and then extrapolate it.

4 Application on French Data

In order to compute the probability P_n in the context of French names, the electoral roll of Paris and Marseille (for the year 2015) has been used. In this dataset, we have the first name, last name and date of birth of registered electors in Paris (1,757,895 observations) Overall, we kept 1,542,528 observations, because of some typo in the original dataset. There where $k_1 = 74,085$ first names in that dataset, and $k_2 = 309,907$ last names (actually almost half of those appeared only once). Because of the variety of the first and last names, our sample size (n = 1.5 million) was too small to estimate the proportion of people with an homonym in the entire French population (65 million). Resampling from pairs (first and last names together) will over-estimate the proportion of homonyms on a very large group. Nevertheless, as mentioned in the previous section, drawing independently first and last names is not realistic, since both are clearly correlated. On Figure 4 we can visualize the proportion of homonyms when drawing from the French population in Paris, either drawing pairs or drawing first and last names independently.




Figure 4: Proportion of homonyms when drawing from the French population in Paris, either drawing pairs (first and last names) in blue, or drawing first and last names independently, in red. Empirical probabilities P_n are on the left, and the probit transform $\Phi^{-1}(P_n)$ is on the right.

When n is not two large, drawing pairs should yield a good approximation. On Figure 5 we use a linear approximation when n is between 5,000 and 50,000. Then we extrapolate that linear approximation for large n's. Hence,




Figure 5: Proportion of homonyms with a linear extrapolation when pairs were drawn (linear on the *probit* transform as a function of $\log n$).

5 Temporal evolution of that Proportion

On two larger datasets², we can observe the evolution of first and last names in France, see Tables 1 and 2 (those datasets contained statistics about first and last names, respectively, but not paired).

time period	size	top 10	top 100
1916-1940	95,000	25.17%	79.05%
1941-1965	105,000	20.50%	72.61%
1966-1990	$245,\!000$	12.59%	56.98%

Table 1: First names in France.

time period	size	top 10	top 100
1916-1940	638,000	1.83%	8.66%
1941-1965	669,000	1.76%	8.41%
1966-1990	814,000	1.57%	7.83%

Table 2: Last names in France.

It is then possible, assuming independence between first and last names, to visualize the evolution of the proportion of homonyms, approximated using Monte Carlo simulations, on Figure 6, for goupes of size 10,000 up to 200,0000 people (from bottom to top).

6 Application to Ohio Data

In order to see how general our technique is, consider the dataset of voters in Ohio, in the United-States. It is a dataset with 7.8 million individuals. Observe that in that group, 50% people have an homonym in that specific state. It might be interesting to extrapolate to a much higher n. As described in Figure 7, in a population of n=320 million people, we can estimate that 95.1% have an homonym.

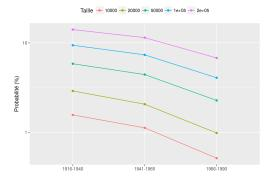


Figure 6: Evolution of the proportion of homonyms, P_n^{\perp} , assuming independence between first and last names, .




Figure 7: Proportion of people having an homonym is a group of size n, in Ohio.

7 Conclusion

As the interconnexion of our world increases and as the realm of interactions widens, we encounter a increasing number of homonyms. These collisions are annoying. But we continue to value the use of a basic identification system. Some contemporary changes reduce the chance of collisions: we increasingly choose rare names for our children, and, at least in Europe, the transmission of the father's last name is slowly replaced by the possibility to choose to transmit the mother name or to create a combination of both parents' names.

8 Datasets

- Ohio Voter Files available at https://www6.sos.state.oh.us/ords/f?p=111:1
- Paris and Marseille Voter Files
- Fichier des prénoms, édition 2016, INSEE, available at https://www.data.gouv.fr/fr/datasets/fichier-des-prenoms-edition-2016/
- Fichiers des noms de famille 1891-1990 Édition 1999, INSEE [producteur], ADISP-CMH [diffuseur]

²The first one is the *fichier des prénoms*, 2016 edition available from https://www.data.gouv.fr/fr/datasets/fichier-desprenoms-edition-2016/ produced by the National Institute of Statistics (INSEE) and the second one is the *fichiers des noms de famille - 1891-1990 - 1999 edition*, produced by INSEE, available from ADISP-CMH.

References

- Chatterjee, S., Diaconis, P. & Meckes, E. (2004). Exchangeable pairs and Poisson approximation. *Electronic Encyclopedia of Probability*.
- Cortino Borja, M. (2013). The strong birthday problem. Significance, **xx**, 18–20.
- DasGupta, A. (2005). The matching birthday and the strong birthday problem: a contemporary review. *Journal of Statistical Planning and Inference*, **130**, 377–389.
- Eshel, A. (2013). On the Frequency Distribution of First Names. *Names: A Journal of Onomastics*, **49**, 55–60.
- Gomide, Janaína, Hugo Kling, and Daniel Figueiredo (2017). Name Usage Pattern in the Synonym Ambiguity Problem in Bibliographic Data. *Scientometrics*: 1—20. doi:10.1007/s11192-017-2410-2
- Inoue, K. & Aki, S. (2008). Methods for studying generalized and coupon collection problem. *Communications in Statistics Simulation and Computation*, **37**, 844-862.
- Michel-Louis Lévy (2000), Le numéro INSEE: de la mobilisation clandestine (1940) au projet Safari (1974), *Dossiers & Recherche*, Paris (France): Ined, no 86, septembre 2000, 23–34
- Li, W. (2012). Analyses of baby name popularity distribution in U.S. for the last 131 years. *Complexity*, **18**:1, 44–50.
- Mase, S. (1992). Approximation to the birthday problem with unequal occurrence probabilities and application to the surname problem in Japan. Annals of the Institute of Statistical Mathematics, 44:3, 479–499.
- Munford, A.G. (1977). A note on the uniformity assumption in the birthday problem. *American Statistical*, **31**, 119.
- Noiriel, Gérard (2001). The Identification of the Citizen: The Birth of Republican Civil Status in France. In *Documenting Individual Identity: The Development of State Practices in the Modern World.* Jane Caplan and John Torpey, eds. Pp. 28–48. Princeton (New Jersey): Princeton University Press.
- Nunnikhoven, T.S. (1992). A birthday problem solution with non-uniform birth frequency. *American Statistical*, **46**, 270–274.
- De Piña-Cabral, João (2012). The Functional Fallacy: On the Supposed Dangers of Name Repetition. *History and Anthropology* **23**:1, 17–36.
- Scott, James C, John Tehranian, and Jeremy Mathias (2002). The Production of Legal Identities Proper to States: The Case of the Permanent Family Surname. Comparative Studies in Society and History, 44:1, 4--44.