

Residual Conv-Deconv Grid Network for Semantic Segmentation

Damien Fourure, Rémi Emonet, Elisa Fromont, Damien Muselet, Alain Tremeau, Christian Wolf

▶ To cite this version:

Damien Fourure, Rémi Emonet, Elisa Fromont, Damien Muselet, Alain Tremeau, et al.. Residual Conv-Deconv Grid Network for Semantic Segmentation. BMVC 2017, Sep 2017, Londre, United Kingdom. hal-01567725

HAL Id: hal-01567725

https://hal.science/hal-01567725

Submitted on 24 Jul 2017

HAL is a multi-disciplinary open access archive for the deposit and dissemination of scientific research documents, whether they are published or not. The documents may come from teaching and research institutions in France or abroad, or from public or private research centers.

L'archive ouverte pluridisciplinaire **HAL**, est destinée au dépôt et à la diffusion de documents scientifiques de niveau recherche, publiés ou non, émanant des établissements d'enseignement et de recherche français ou étrangers, des laboratoires publics ou privés.

Residual Conv-Deconv Grid Network for Semantic Segmentation

Damien Fourure¹
damien.fourure@univ-st-etienne.fr
Rémi Emonet¹
remi.emonet@univ-st-etienne.fr
Elisa Fromont¹
elisa.fromont@univ-st-etienne.fr
Damien Muselet¹
damien.muselet@univ-st-etienne.fr
Alain Tremeau¹
alain.tremeau@univ-st-etienne.fr
Christian Wolf²
christian.wolf@liris.cnrs.fr

¹ Univ Lyon, UJM Saint-Etienne, CNRS UMR 5516, Hubert Curien Lab, F-42023 Saint-Etienne, France ² INSA-Lyon, LIRIS UMR CNRS 5205, F-69621, France

Abstract

This paper presents GridNet, a new Convolutional Neural Network (CNN) architecture for semantic image segmentation (full scene labelling). Classical neural networks are implemented as one stream from the input to the output with subsampling operators applied in the stream in order to reduce the feature maps size and to increase the receptive field for the final prediction. However, for semantic image segmentation, where the task consists in providing a semantic class to each pixel of an image, feature maps reduction is harmful because it leads to a resolution loss in the output prediction. To tackle this problem, our GridNet follows a grid pattern allowing multiple interconnected streams to work at different resolutions. We show that our network generalizes many well known networks such as conv-decony, residual or U-Net networks. GridNet is trained from scratch and achieves competitive results on the Cityscapes dataset.

1 Introduction

Convolutional Neural Networks (CNN) have become tremendously popular for a huge number of applications [III], IIII] since the success of AlexNet [III] in 2012. AlexNet, VGG16 [IIII] and ResNet [IIII], are some of the famous architectures designed for image classification which have shown incredible results. While image classification aims at predicting a single class per image (presence or not of an object in an image) we tackle the problem of full scene labelling. Full scene labelling or semantic segmentation from RGB images aims at segmenting an image into semantically meaningful regions, i.e. at providing a class label for each pixel of an image. Based on the success of classical CNN, new networks designed especially for semantic segmentation, named fully convolutional networks have been developed. The

main advantage of these networks is that they produce 2D matrices as output, allowing the network to label an entire image directly. Because they are fully convolutional, they can be fed with images of various sizes.

In order to construct fully convolutional networks, two strategies have been developed: conv-deconv networks and dilated convolution-based networks (see Section 2 for more details). Conv-deconv networks are composed of two parts: the first one is a classical convolutional network with subsampling operations which decrease the feature maps sizes and the second part is a deconvolutional network with upsampling operations which increase the feature maps sizes back to the original input resolution. Dilated convolution-based networks [23] do not use subsampling operations but a "à trous" algorithm on dilated convolutions to increase the receptive field of the network.

If increasing the depth of the network has often gone hand in hand with increasing the performance on many data rich applications, it has also been observed that the deeper the network, the more difficult its training is, due to vanishing gradient problems during the back-propagation steps. Residual networks [E] (ResNet) solve this problem by using identity residual connections to allow the gradient to back-propagate more easily. As a consequence, they are often faster to train than classical neural networks. The residual connections are thus now commonly used in all new architectures.

Lots of pre-trained (usually on Imagenet [1]) ResNet are available for the community. They can be fine-tuned for a new task. However, the structure of a pre-trained network cannot be changed radically which is a problem when a new architecture, such as ours, comes out.

In this paper we present GridNet, a new architecture especially designed for full scene labelling. GridNet is composed of multiple paths from the input image to the output prediction, that we call streams, working at different image resolutions. High resolution streams allow the network to give an accurate prediction in combination with low resolution streams which carry more context thanks to bigger receptive fields. The streams are interconnected with convolutional and deconvolutional units to form the columns of our grid. With these connections, information from low and high resolutions can be shared.

In Section 2, we review the network architectures used for full scene labelling from which GridNet take inspiration and we show how our approach generalises existing methods. In Section 3, we present the core components of the proposed GridNet architecture. Finally, Section 4 shows results on the Cityscapes dataset.

2 Related Work

In traditional CNN, convolutional and non-linearity computational units are alternated with subsampling operations. The purpose of subsampling is to increase the network receptive field while decreasing the feature maps sizes. A big receptive field is necessary for the network to get bigger context for the final prediction while the feature maps size reduction is a beneficial side effect allowing to increase the number of feature maps without overloading the (GPU) memory. In the case of semantic segmentation where a full-resolution prediction is expected, the subsampling operators are detrimental as they decrease the final output resolution.

To get a prediction at the same resolution than the input image, Long, Shelhamer *et al.* proposed recently Fully Convolutional Networks (FCN) [12] by adding a deconvolution part after a classical convolutional neural network. The idea is that, after decreasing in the con-

volutional network, a deconvolution part, using upsampling operator and deconvolution (or fractionally-strided convolution) increases the feature maps size back to the input resolution. Noh *et al.* [13] extended this idea by using maximum unpooling upsampling operators in the deconvolution part. The deconvolution network is the symmetric of the convolution one and each maximum pooling operation in the convolution is linked to a maximum unpooling one in the deconvolution by sharing the pooling positions. Ronneberger *et al.* [13] are going even further with their U-Net by concatenating the feature maps obtained in the convolution part with feature maps of the deconvolution part to allow a better reconstruction of the segmented image. Finally, Lin *et al.* [13] used the same idea of U-Net but instead of concatenating the feature maps directly, they used a refineNet unit, containing residuals units, multi-resolutions fusions and chained residual pooling, allowing the network to learn a better semantic transformation.

All of these networks are based on the idea that subsampling is important to increase the receptive field and try to override the side effect of resolution loss with deconvolutionnal technics. In our GridNet, composed of multiple streams working at different feature map sizes, we use the subsampling and upsampling operators as connectors between streams allowing the network to take decisions at any resolution. The upsampling operators are not used to correct this side effect but to allow multi-scale decisions in the network. In a recent work, Newell *et al.* [123] stacked many U-Net showing that successive steps of subsampling and upsampling are important to improve the performance of the network. This idea is improved in our GridNet with the strong connections between streams.

Yu et al. [23] studied another approach to deal with the side effect of subsampling. They show that, for a semantic labelling task, the pooling operations are harmful. Therefore, they remove the subsampling operators to keep the feature maps at the same input resolution. Without subsampling, the receptive field is very small so they use dilated convolution to increase it. Contrarily to classical convolutions, where the convolution mask is applied onto neighbourhood pixels, dilated convolutions have a dilatation parameter to apply the mask to more and more apart pixels. In their work Wu et al. [22] adapt the popular ResNet [6] pre-trained on ImageNet [1] for semantic segmentation. ResNet [1] are very deep networks trained with residual connections allowing the gradient to propagate easily to the first layers of the network correcting the vanishing gradient problems. Wu et al. only keep the first layers of ResNet and change the classical convolutions into dilated ones. For memory problems, they also keep 3 subsampling operators so the final output prediction is at 1/8 of the input size, and then use linear interpolations to retrieve the input resolution. In [24], Zhao et al. replace the linear interpolation by a Pyramid Pooling module. The pyramid pooling module is composed of multiple pooling units of different factors, followed by convolutions and upsample operators to retrieve the original size. All the feature maps obtained with different pooling sizes are then concatenated before a final convolution operator that gives the prediction. When Zhao et al. add a module at the end of the network to increase the feature maps size and allow a multi-scale decision, we incorporate this multi-scale property directly into our network with the different streams.

In their work, He *et al.* [5] study the importance of residual units and give detailed results on the different strategies to use residual connections (whether batch normalisation should be used before the convolutions, whether linearity operator should be used after the additions, etc.). GridNet also benefits from these residuals units.

With their Full Resolution Residual Network (FRRN) [5], Pohlen *et al.* combine a convdeconv network with a residual one. They also use different streams but only two of them: one for the residual network linked with upsampling and subsampling operations, and one for

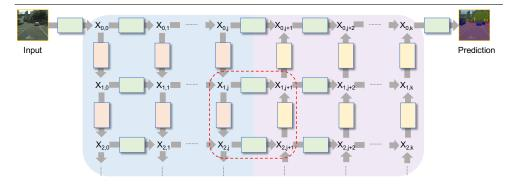


Figure 1: GridNet: each green unit is a residual bloc, which does not change the input map resolution nor the number of feature maps. Red blocks are convolutional units with resolution loss (subsampling) and twice the number of feature maps. Yellow units are deconvolutional blocks which increase the resolution (upsampling) and divide by two the number of feature maps. A zoom on the red square part with a detailed compositions of each blocks is shown in Figure 2

the conv-deconv network which does not have any residual connections. GridNet subsumes FRNN and can be seen as a generalisation of this network.

The idea of networks with multiple paths is not new [1, 1, 1, 1, 1]. Zhou *et al.* studied a face parsing task with interlinked convolutional neural networks [2]. An input image is used at different resolutions by multiple CNN whose feature maps are interconnected. Huand *et al.* [2] use the same architecture but make it dynamically adaptable to computational resource limits at test time. Recently, Saxena *et al.* have presented Convolutional Neural Fabrics [1] which structure forming a grid is very similar to ours and which also use the full multiscale grid to make predictions. However, to better scale to full resolution images and large size datasets, we make use of residual units and we introduce a new dropout technique to better train our grids. Besides, we constrain our network, similarly to conv-deconv ones, to have down-sampling layers, followed by upsampling blocks, where [1] use up and down sampling across all network layers.

3 GridNet

The computation graph of GridNet is organised into a two-dimensional grid pattern, as shown in Figure 1. Each feature map $X_{i,j}$ in the grid is indexed by line i and column j. Maps are connected through computation layers. Information enters the model as input to the first block of line 0 and leaves it as output from the last block of line 0. Between these two points, information can flow in several paths, either directly between these entry/exit points in a straight line or in longer paths which also involve lines with indexes $\neq 0$.

Information is processed in layers which connect blocks $X_{i,j}$. The main motivation of our model is the difference between layers connecting feature maps horizontally or vertically: We call horizontal connections "streams". Streams are fully convolutional and keep feature map sizes constant. They are also residual, i.e. they predict differences to their input [\blacksquare]. Stream blocks are green in Figure 1. Vertical computing layers are also convolutional, but they change the size of the feature maps: according to the position in the grid, spatial sizes are

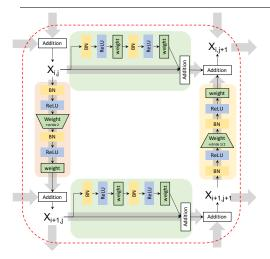


Figure 2: Detailed schema of a GridBlock. Green units are residual units keeping feature map dimensions constant between inputs and outputs. Red units are convolutional + subsampling and increase the feature dimensions. Yellow units are deconvolutional + upsampling and decrease the feature dimensions (back to the original one to allow the addition). Trapeziums illustrate the upsampling/subsampling operations obtained with strided convolutions. BN=Batch Normalization.

reduced by subsampling or increased by upsampling, respectively shown as red and yellow blocks in Figure 1. Vertical connections are *NOT* residual. The main idea behind this concept is an adaptive way to compute how information flows in the computation graph. Subsampling and upsampling are important operations in resolution preserving networks, which allow to increase the size of the receptive fields significantly without increasing filter sizes, which would require a higher number of parameters¹. On the other hand, the lost resolution needs to be generated again through learned upsampling layers. In our network, information can flow on several parallel paths, some of which preserve the original resolution (horizontal only paths) and some of which pass through down+up sampling operations. In the lines of the skip-connections in U-networks [III], we conjecture that the former are better suited for details, whereas high-level semantic information will require paths involving vertical connections.

Following the widespread practise, each subsampling unit reduces feature map size by a factor 2 and multiplies the number of feature maps by 2. More formally, if the stream X_i takes as input a tensor of dimension $(F_i \times W_i \times H_i)$ where F_i is the number of feature maps and W_i , H_i are respectively the width and height of the map, then the stream X_{i+1} is of dimension $(F_{i+1} \times W_{i+1} \times H_{i+1}) = (2F_i \times W_i/2 \times H_i/2)$.

Apart from border blocks, each feature map $X_{i,j}$ in the grid is the result of two different computations: one horizontal residual computation processing data from $X_{i,j-1}$ and one vertical computation processing data from $X_{i-1,j}$ or $X_{i+1,j}$ depending if the column is a subsampling or upsampling one. Several choices can be taken here, including concatenating features, summing, or learning a fusion. We opted for summing, a choice which keeps model capacity low and blends well with the residual nature of the grid streams. The details are given as follows: let $\Theta^{Res}(.)$, $\Theta^{Sub}(.)$ and $\Theta^{Up}(.)$ be respectively the mapping operation for the residual unit (green block in Figure 1), subsampling unit (red block) and upsampling unit (yellow block). Each mapping takes as input a feature tensor X and some trainable parameters θ .

If the column j is a subsampling column then:

$$X_{i,j} = X_{i,j-1} + \Theta^{Res}(X_{i,j-1}, \theta_{i,j}^{Res}) + \Theta^{Sub}(X_{i-1,j}, \theta_{i,j}^{Sub})$$

¹An alternative would be to use dilated convolutions with the \hat{a} trous algorithm [\square].

Otherwise, if the column j is an upsampling one then:

$$X_{i,j} = X_{i,j-1} + \Theta^{Res}(X_{i,j-1}, \theta_{i,j}^{Res}) + \frac{\Theta^{Up}(X_{i+1,j}, \theta_{i,j}^{Up})}{\Theta^{Up}(X_{i+1,j}, \theta_{i,j}^{Up})}$$

Border blocks are simplified in a natural way. An alternative to summing is feature map concatenation, which increases the capacity and expressive power of the network. Our experiments on this version showed that it is much more difficult to train, especially since it is trained from scratch.

The capacity of a GridNet is defined by three hyper parameters, N_S , N_{Cs} and N_{Cu} respectively the number of residual streams, the number of subsampling columns and the number of upsampling columns. Inspired by the symmetric conv-deconv networks [\square], we set $N_{Cs}=N_{Cu}$ in our experiments, but this constraint can be lifted.

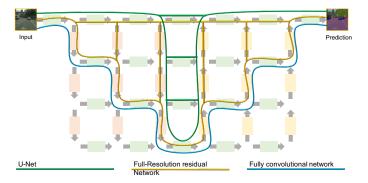


Figure 3: GridNets generalize several classical resolution preserving neural models such as conv-deconv networks [123] (blue connections), U-networks [124] (green connections) and Full Resolution Residual Networks (FRRN) [125] (yellow connections).

GridNet generalize several classical resolution preserving neural models, as shown in Figure 3. Standard models can be obtained by removing connections between feature maps in the grid. If we keep the connections shown in blue in Figure 3, we obtain conv-deconv networks [123] (a single direct path). U-networks [124] (shown by green connections) add skip-connections between down-sampling and corresponding up-sampling parts, and Full Resolution Residual Networks (FRRN) [125] (shown as yellow connections) add a more complex structure.

3.1 Blockwise dropout for GridNets

A side effect of our 2D grid topology with input and output both situated on line 0 is that the path from the input to the output is shorter across the high resolution stream (blue path in figure 4) than with the low resolution ones (e.g. the orange path in Figure 4). Longer paths in deep networks may fall into the well known problems of vanishing gradients. As a consequence, paths involving lower resolution streams take more time to converge and are generally more difficult to train. To force the network to use all of its available streams, we employed a technique inspired by dropout, which we call *total dropout*. It consists in randomly dropping residual streams and setting the corresponding residual mappings to zero.

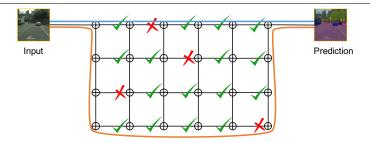


Figure 4: The blue path only using the high resolution stream is shorter than the orange path which also uses low resolution streams. To force the network to use all streams we randomly drop streams during training, indicated by red crosses.

More formally, let $r_{i,j} = Bernoulli(p)$ be a random variable taken from a Bernoulli distribution, which is equal to 1 with a probability p and 0 otherwise. Then, the feature map computation becomes: $X_{i,j} = X_{i,j-1} + r_{i,j}(\Theta^{Res}(X_{i,j-1}, \theta_{i,j}^{Res})) + \Theta^{\{Sub;Up\}}(X_{i\pm 1,j}, \theta_{i,j}^{\{Sub;Up\}})$

3.2 Parameter count and memory footprint for GridNets

In neural networks, the memory footprint depends on both the number of activations and the number of trainable parameters. In many architectures, these two numbers are highly correlated. While it is still the case in a GridNet, the grid structure provides a finer control over these numbers. Let us consider a GridNet built following the principles from Section 3: with N_S streams, N_{Cs} subsampling columns and N_{Cu} upsampling columns, with the first stream having F_0 feature maps at resolution $W_0 \times H_0$, and the others streams obtained by downsampling by 2×2 and increasing the feature maps by 2. From the exact computation of the number of parameters nb_{param} and the number of activation values nb_{act} , we can derive meaningful approximations:

$$nb_{param} \approx 18 \times 2^{2*(N_s-1)} F_0^2 (2.5N_{Cs} + N_{Cu} - 2)$$

This approximation illustrates that the number of parameters is most impacted by the number of streams N_S , followed by the number of feature maps (controlled by F_0), and only then, by the number of columns.

$$nb_{activ}\approx 6\,H_0\,W_0\,F_0\,\left(4N_{Cu}+3N_{Cs}-2\right)$$

This shows that the number of activations mainly depends on the first stream size (width, height and number of feature maps) and grows linearly with the number of columns. In practice, the total memory footprint of a network at training time depends not only on its number of parameters and on the number of activations, but also on both the choice of the optimizer and on the mini-batch size. The gradient computed by the optimizer requires the same memory space as the parameters themselves and the optimizer may also keep statistics on the parameters and the gradients (as does Adam). The mini-batch size mechanically increases the memory footprint as the activations of multiple inputs need to be computed and stored in parallel.

4 Experimental results

We evaluated the method on the Cityscapes dataset, which consists in high resolution (1024×2048 pixels) images taken from a car driving across 50 different cities in Germany. 2975 training images and 500 test images have been fully labelled with 30 semantic classes. However, only 19 classes are taken into account for the automatic evaluation on the Cityscapes website 2 , therefore we trained GridNet on these classes only. Semantic classes are also grouped into 8 semantic categories. The ground truth is not provided for the test set but an online evaluation is available on the Cityscapes website. The dataset contains also 19998 images with coarse (polygonal) annotations but, we chose not to use them for training because they increase the unbalance ratio of the label distribution which is harmful to our performance measures.

The Cityscapes performance are evaluated based on the Jaccard Index, commonly known as the Pascal VOC Intersection-over-Union (IoU) metric. The IoU is given by $\frac{TP}{TP+FP+FN}$ where TP, FP and FN are the number of True Positive, False Positive and False Negative classified pixels. IoU is biased toward object instances that cover a large image area so, an instance-level intersection-over-union metric iIoU is also used. The iIoU is computed by weighting the contribution of each pixel by the ratio of the class average instance size, to the size of the respective ground truth instance. Finally, they give results accuracy for two semantic granularities (class and category) with the weighted and not weighted IoU metric leading to 4 measurements.

We tested GridNet with 5 streams with the following feature map dimensions 16, 32, 64, 128 and 256. GridNet is composed of 3 subsampling columns (convolutional parts) followed by 3 upsampling columns (deconvolutional parts). This "5 streams / 6 columns" configuration provides a good tradeoff between memory consumption and number of parameters: the network is deep enough to have a good modelling capacity with few enough parameters to avoid overfitting phenomena. This configuration allows us to directly fit in our GPU memory a batch of $4\ 400 \times 400$ input images. As a consequence, the lowest resolution stream deals with feature maps of size $(256 \times 25 \times 25)$.

We crop patches of random sizes (between 400×400 and 1024×1024) at random locations in the high resolution input images (1024×2048). All the patches are resized to 400×400 and fed to the network. For data augmentation, we also apply random horizontal flipping. We do not apply any post-processing for the images but we added a batch normalization layer at the input of the grid. We use the classical cross-entropy loss function to train our network using the Adam optimizer with a learning rate of 0.01, a learning rate decay of 5×10^{-6} , $\beta_1 = 0.9$, $\beta_2 = 0.999$ and an $\varepsilon = 1 \times 10^{-8}$. After 800 epochs, the learning rate is decreased to 0.001. We stopped our experiments after 10 days leading to approximately 1900 training epochs. For testing we fed the network with images at resolutions $\frac{1}{1}$, $\frac{1}{1.5}$, $\frac{1}{2}$, $\frac{1}{2.5}$ and used a majority vote over the difference scale for the final prediction.

4.1 Discussion

We conducted a study to evaluate the effects of each of our architectural components and design choices. The results are presented in Table 1 and 2.

In Table 1, Sum† is the results given by the network presented in section 3 with total dropout operators (see section 3.1). Total dropout proved to be a key design choice, which

²https://www.cityscapes-dataset.com/

				Performance measures			
Fusion	h-residual	v-residual	Total dropout	IoU class	iIoU class	IoU categ.	iIoU categ.
Sum			✓	60.2	34.5	83.9	67.3
Sum	✓			57.2	35.6	83.1	68.4
Sum†	/		✓	65.0	43.2	85.6	70.1
Sum	/	/		57.6	36.8	86.0	72.6
Sum	/	/	✓	35.6	23.0	62.1	60.3
Concat	/			53.9	34.0	82.2	65.2

Table 1: Results of different GridNet variants on the Cityscapes validation set: "Fusion" indicates how feature maps are fused between horizontal and vertical blocks. The second and third columns indicate whether horizontal (resp. vertical) computations are residual. † stands for the final proposed method.

		Performance measures			
Nb columns	Nb Features maps per streams	IoU class	iIoU class	IoU categ.	iIoU categ.
	{8, 16, 32, 64, 128}	57.5	40.0	83.8	71.8
16	{8, 16, 32, 64, 128}	56.3	38.6	82.3	70.2
8	{8, 16, 32, 64, 128, 256, 512}	59.2	41.1	83.5	71.0
12	{8, 16, 32, 64, 128, 256, 512}	59.5	41.7	84.0	70.9

Table 2: Results of the impact of different number of columns and streams. No data augmentation (only one scale) was use in testing.

lead to significative improvement in accuracy. We also provide results of a fully residual version of GridNet, where identity connections are added in both horizontal and vertical computing connections (whereas the proposed method is residual in horizontal streams only). Full residuality did not prove to be an advantage. Total dropout did not solve learning difficulties and further impacted training stability negatively. Finally, concatenation of horizontal and vertical streams, instead of summing, did also not prove to be an optimal choice. We conjecture that the high capacity of the network did not prove to be an advantage.

Table 2 presents the impact of the number of columns and streams used in GridNet. We started with a GridNet composed of 8 columns (4 subsampling followed by 4 upsampling) and 5 streams (results using networks with other configurations of the subsampling/upsampling units are presented in Table 3). Instead of using 16 feature maps in the first stream, we used only 8 to reduce the memory consumption and allow us to increase the number of columns and/or streams while still coping with our hardware constraints. Networks are trained until convergence and the tests are performed without data augmentation (only one scale and no majority vote). From Table 2, we can see that increasing the number of streams increases the performance (from 57.5 to 59.2 for the IoU class accuracy), but increasing only the number of columns (from 8 to 16) do not improve the accuracy while increasing the training complexity. A low number of streams limits the abstraction power of the network. Increasing both the number of streams and of the columns (up to the hardware capacity), improves all the performance measures.

4.2 Qualitative and Quantitative Results

Figure 5 shows segmentation results of some sample images. In Table 3, we compare the results of our GridNet compared to state-of-the-art results taken from the official Cityscapes website. We restrict the comparison to methods that the same input information as us (no coarse annotations, no stereo inputs). Our network gives results comparable with the state-of-the-art networks, in particular, the FRNN network presented in Section 2.




Figure 5: Semantic segmentation results obtained with GridNet. On the left, he input image, in the middle the ground truth and on the right, our results.

All other results on the Cityscapes website have been obtained by networks pre-trained for classification using the Imagenet dataset. Nevertheless, among the 9 other reported results, only one of them (RefineNet) give slightly better results than our network.

Name	Trained	Performance measures				
Name	from scratch	IoU class	iIoU class	IoU categ.	iIoU categ.	
FRRN - [🔼]	✓	71.8	45.5	88.9	75.1	
GridNet	✓	69.45	44.06	87.85	71.11	
GridNet - Alternative	✓	66.8	38.24	86.55	68.98	
RefineNet - [1]	Х	73.6	47.2	87.9	70.6	
Lin <i>et al</i> [二]	X	71.6	51.7	87.3	74.1	
LRR - [1]	X	69.7	48	88.2	74.7	
Yu et al [🔼]	X	67.1	42	86.5	71.1	
DPN - [🗖]	X	66.8	39.1	86	69.1	
FCN - [🔼]	X	65.3	41.7	85.7	70.1	
Chen $et al [\square]$	X	63.1	34.5	81.2	58.7	
Szegedy et al [🔼]	X	63	38.6	85.8	69.8	
Zheng et al [43]	X	62.5	34.4	82.7	66	

Table 3: Results on the Cityscapes dataset benchmark. We only report published papers which use the same data as us (no coarse annotations, no stereo inputs). "GridNet - Alternative" is another structure closer to [] where up and down sampling columns are interleaved.

5 Conclusion

We have introduced a novel network architecture specifically designed for semantic segmentation. The model generalizes a wide range of existing neural models, like conv-deconv networks, U-networks and Full Resolution Residual Networks. A two-dimensional grid structure allows information to flow horizontally in a residual resolution-preserving way or vertically through down- and up-sampling layers. GridNet shows promising results even when trained from scratch (without any pre-training). We believe that our network could also benefit from better weight initialisation, for example by pre-training it on the ADE20K dataset.

Acknowledgment

Authors acknowledge the support from the ANR project SoLStiCe (ANR-13-BS02-0002-01). They also want to thank Nvidia for providing two Titan X GPU.

References

- [1] Xiang Bai, Baoguang Shi, Chengquan Zhang, Xuan Cai, and Li Qi. Text/non-text image classification in the wild with convolutional neural networks. *Pattern Recognition*, 66:437–446, 2017.
- [2] Liang-Chieh Chen, George Papandreou, Iasonas Kokkinos, Kevin Murphy, and Alan L. Yuille. Deeplab: Semantic image segmentation with deep convolutional nets, atrous convolution, and fully connected crfs. *CoRR*, abs/1606.00915, 2016. URL http://arxiv.org/abs/1606.00915.
- [3] J. Deng, W. Dong, R. Socher, L.-J. Li, K. Li, and L. Fei-Fei. ImageNet: A Large-Scale Hierarchical Image Database. In *CVPR09*, 2009.
- [4] Golnaz Ghiasi and Charless C. Fowlkes. Laplacian pyramid reconstruction and refinement for semantic segmentation. In *Computer Vision ECCV 2016 14th European Conference, Amsterdam, The Netherlands, October 11-14, 2016, Proceedings, Part III*, pages 519–534, 2016. doi: 10.1007/978-3-319-46487-9_32. URL http://dx.doi.org/10.1007/978-3-319-46487-9_32.
- [5] Kaiming He, Xiangyu Zhang, Shaoqing Ren, and Jian Sun. Identity mappings in deep residual networks. In *Computer Vision ECCV 2016 14th European Conference, Amsterdam, The Netherlands, October 11-14, 2016, Proceedings, Part IV*, pages 630–645, 2016.
- [6] Kaiming He, Xiangyu Zhang, Shaoqing Ren, and Jian Sun. Deep residual learning for image recognition. In *IEEE Conference on Computer Vision and Pattern Recognition (CVPR)*, pages 770–778, 2016.
- [7] Gao Huang, Danlu Chen, Tianhong Li, Felix Wu, Laurens van der Maaten, and Kilian Q. Weinberger. Multi-scale dense convolutional networks for efficient prediction. *CoRR*, abs/1703.09844, 2017.
- [8] Alex Krizhevsky, Ilya Sutskever, and Geoffrey E. Hinton. Imagenet classification with deep convolutional neural networks. In *26th Annual Conference on Neural Information Processing Systems (NIPS)*, pages 1106–1114, 2012.
- [9] Guosheng Lin, Anton Milan, Chunhua Shen, and Ian D. Reid. Refinenet: Multi-path refinement networks for high-resolution semantic segmentation. *CoRR*, abs/1611.06612, 2016.
- [10] Guosheng Lin, Chunhua Shen, Anton van den Hengel, and Ian D. Reid. Efficient piecewise training of deep structured models for semantic segmentation. In 2016 IEEE Conference on Computer Vision and Pattern Recognition, CVPR 2016, Las Vegas, NV, USA, June 27-30, 2016, pages 3194–3203, 2016. doi: 10.1109/CVPR.2016.348. URL http://dx.doi.org/10.1109/CVPR.2016.348.
- [11] Ziwei Liu, Xiaoxiao Li, Ping Luo, Chen Change Loy, and Xiaoou Tang. Semantic image segmentation via deep parsing network. In 2015 IEEE International Conference on Computer Vision, ICCV 2015, Santiago, Chile, December 7-13, 2015, pages 1377–1385, 2015. doi: 10.1109/ICCV.2015.162. URL http://dx.doi.org/10.1109/ICCV.2015.162.

- [12] Alejandro Newell, Kaiyu Yang, and Jia Deng. Stacked hourglass networks for human pose estimation. In *Computer Vision ECCV 2016 14th European Conference, Amsterdam, The Netherlands, October 11-14, 2016, Proceedings, Part VIII*, pages 483–499, 2016.
- [13] Hyeonwoo Noh, Seunghoon Hong, and Bohyung Han. Learning deconvolution network for semantic segmentation. In 2015 IEEE International Conference on Computer Vision, ICCV 2015, Santiago, Chile, December 7-13, 2015, pages 1520–1528, 2015.
- [14] Ngoc-Quan Pham, Germán Kruszewski, and Gemma Boleda. Convolutional neural network language models. In *EMNLP*, 2016.
- [15] Tobias Pohlen, Alexander Hermans, Markus Mathias, and Bastian Leibe. Full-resolution residual networks for semantic segmentation in street scenes. *CoRR*, abs/1611.08323, 2016.
- [16] Olaf Ronneberger, Philipp Fischer, and Thomas Brox. U-net: Convolutional networks for biomedical image segmentation. In *Medical Image Computing and Computer-Assisted Intervention MICCAI 2015 18th International Conference Munich, Germany, October 5 9, 2015, Proceedings, Part III,* pages 234–241, 2015.
- [17] Shreyas Saxena and Jakob Verbeek. Convolutional neural fabrics. In *Advances in Neural Information Processing Systems 29: Annual Conference on Neural Information Processing Systems 2016, December 5-10, 2016, Barcelona, Spain*, pages 4053–4061, 2016.
- [18] Amir Shahroudy, Tian-Tsong Ng, Qingxiong Yang, and Gang Wang. Multimodal multipart learning for action recognition in depth videos. *IEEE Trans. Pattern Anal. Mach. Intell.*, 38(10):2123–2129, 2016.
- [19] Evan Shelhamer, Jonathan Long, and Trevor Darrell. Fully convolutional networks for semantic segmentation. *IEEE Trans. Pattern Anal. Mach. Intell.*, 39(4):640–651, 2017.
- [20] Karen Simonyan and Andrew Zisserman. Very deep convolutional networks for large-scale image recognition. In *ICLR*, 2015.
- [21] Christian Szegedy, Wei Liu, Yangqing Jia, Pierre Sermanet, Scott E. Reed, Dragomir Anguelov, Dumitru Erhan, Vincent Vanhoucke, and Andrew Rabinovich. Going deeper with convolutions. In *IEEE Conference on Computer Vision and Pattern Recognition, CVPR 2015, Boston, MA, USA, June 7-12, 2015*, pages 1–9, 2015. doi: 10.1109/CVPR. 2015.7298594. URL http://dx.doi.org/10.1109/CVPR.2015.7298594.
- [22] Zifeng Wu, Chunhua Shen, and Anton van den Hengel. Wider or deeper: Revisiting the resnet model for visual recognition. *CoRR*, abs/1611.10080, 2016. URL http://arxiv.org/abs/1611.10080.
- [23] Fisher Yu and Vladlen Koltun. Multi-scale context aggregation by dilated convolutions. In *International Conference on Learning Representations (ICLR)*, 2016.
- [24] Hengshuang Zhao, Jianping Shi, Xiaojuan Qi, Xiaogang Wang, and Jiaya Jia. Pyramid scene parsing network. *CoRR*, abs/1612.01105, 2016.

- [25] Shuai Zheng, Sadeep Jayasumana, Bernardino Romera-Paredes, Vibhav Vineet, Zhizhong Su, Dalong Du, Chang Huang, and Philip H. S. Torr. Conditional random fields as recurrent neural networks. In 2015 IEEE International Conference on Computer Vision, ICCV 2015, Santiago, Chile, December 7-13, 2015, pages 1529–1537, 2015. doi: 10.1109/ICCV.2015.179. URL http://dx.doi.org/10.1109/ICCV.2015.179.
- [26] Yisu Zhou, Xiaolin Hu, and Bo Zhang. Interlinked convolutional neural networks for face parsing. In *Advances in Neural Networks ISNN 2015 12th International Symposium on Neural Networks, ISNN 2015, Jeju, South Korea, October 15-18, 2015, Proceedings*, pages 222–231, 2015.