

Rush-Larsen time-stepping methods of high order for stiff problems in cardiac electrophysiology

Yves Coudière, Charlie Douanla Lontsi, Charles Pierre

▶ To cite this version:

Yves Coudière, Charlie Douanla Lontsi, Charles Pierre. Rush-Larsen time-stepping methods of high order for stiff problems in cardiac electrophysiology. Electronic Transactions on Numerical Analysis, 2020, 55, pp.342-357. hal-01557856v3

HAL Id: hal-01557856 https://hal.science/hal-01557856v3

Submitted on 11 Jun 2019

HAL is a multi-disciplinary open access archive for the deposit and dissemination of scientific research documents, whether they are published or not. The documents may come from teaching and research institutions in France or abroad, or from public or private research centers. L'archive ouverte pluridisciplinaire **HAL**, est destinée au dépôt et à la diffusion de documents scientifiques de niveau recherche, publiés ou non, émanant des établissements d'enseignement et de recherche français ou étrangers, des laboratoires publics ou privés.

Rush-Larsen time-stepping methods of high order for stiff problems in cardiac electrophysiology

Yves Coudière *1,2 , Charlie Douanla-Lontsi $^{\dagger 1}$ and Charles Pierre $^{\ddagger 3}$

¹ INRIA Bordeaux Sud Ouest, Université de Bordeaux, France.

² Institut de Mathématiques de Bordeaux, UMR CNRS 5241.

³ Laboratoire de Mathématiques et de leurs Applications, UMR CNRS 5142, Université de Pau et des Pays de l'Adour, France.

15 October, 2018

Abstract

Stability and accuracy of numerical methods for reaction-diffusion equations still need improvements, which prompts for the development of high order and stable time-stepping methods. This is particularly true in the context of cardiac electrophysiology, where reaction-diffusion equations are coupled with stiff systems of ordinary differential equations. So as to address these issues, much research on implicit-explicit methods and exponential integrators has been carried out during the past 15 years. In 2009, Perego and Veneziani [25] proposed an innovative timestepping scheme of order 2. In this paper we present an extension of this scheme to the orders 3 and 4, that we call Rush-Larsen schemes of order k. These new schemes are explicit multistep methods, which belong to the classical class of exponential integrators. Their general formulation is simple and easy to implement. We prove that they are stable under perturbation and convergent of order k. We analyze their Dahlquist stability, and show that they have a very large stability domain, provided that the stabilizer associated with the method captures well enough the stiff modes of the problem. We study their application to a system of equations that models the action potential in cardiac electrophysiology.

Keywords: stiff equations, explicit high-order multistep methods, exponential integrators, stability and convergence, Dahlquist stability

Subject classification: 65L04, 65L06, 65L20, 65L99

Acknowledgments. This study received financial support from the French government as part of the "Investissement d'Avenir" program managed by the "Agence Nationale de la Recherche" (ANR), grant reference ANR-10-IAHU-04. It also received fundings of the ANR project HR-CEM, grant reference 13-MONU-0004-04.

^{*}yves.coudiere@inria.fr

 $^{^{\}dagger} charlie. douan la {-lontsi} @inria. fr$

[‡]charles.pierre@univ-pau.fr

Introduction

This article concerns the problem of time integration of stiff reaction-diffusion equations, in particular when they are coupled to a system of ordinary differential equations (ODE). As developed below, for such problems, the matters of stability and accuracy are of first importance. As a systemic example of these questions, we will consider the monodomain model in cardiac electrophysiology [3, 4, 5]. Given the heart domain Ω and the time interval [0, T], it has the general form

$$\frac{\partial v}{\partial t} = Av + f_1(v,\zeta) + s(x,t), \quad \frac{\mathrm{d}\zeta}{\mathrm{d}t} = f_2(v,\zeta), \tag{1}$$

where A is a diffusion operator. The unknown function $v : \Omega \times [0, T] \to \mathbb{R}$ is the transmembrane potential. The unknown function $\zeta : \Omega \times [0, T] \to \mathbb{R}^{p+q}$ gathers p + q variables describing the state of the cell membrane. It incorporates p gating variables and q ionic concentrations. The source term s(x,t) is an applied stimulation current. The reaction terms f_1 and f_2 model ionic currents across the cell membrane, and are called ionic models. Ionic models have originally been developed by Hodgkin and Huxley [19] in 1952. Highly detailed ionic models specific to cardiac cells have been designed since the 1960's, such as the Beeler and Reuter (BR) model [1] or the ten Tusscher, Noble, Noble and Panfilov (TNNP) model [29]. A comprehensive review is available in [28].

There are two major difficulties for numerical simulations in cardiac electrophysiology. First, the non-linear functions f_1 and f_2 in equation (1) induce expensive computations of the mappings $(v, \zeta) \rightarrow f_i(v, \zeta)$. For example, the TNNP model [29] involves the computation of 50 scalar exponentials, that have to be performed for each mesh node to approximate solutions of the partial differential equation (1). They represent the predominant computational load during numerical simulations, and their total amount needs to be maintained as low as possible. Fully implicit time-stepping methods, which require a non-linear solver, are therefore avoided. Second, the equations (1) are stiff, but since implicit methods are not affordable, numerical instabilities are challenging to manage. More precisely, the stiffness is caused by the presence of different space and time scales. The solutions of equation (1) display sharp wavefronts. Typically, the scaling factor between the fast and slow variables ranges from 100 to 1000. This is commonly coped with by resorting to very fine space and time discretization grids, associated with high computational costs.

In this context, our strategy for solving problem (1) is to use high order methods, so as to have accurate simulations with coarser space and time discretization grids. A high order time-stepping method that fulfills the two following conditions is required: it must have strong stability properties, and has to be explicit for the reaction terms. To this aim, we will focus on the time integration of stiff ODE systems of the form

$$\frac{\mathrm{d}y}{\mathrm{d}t} = f(t,y), \quad y(0) = y_0, \tag{2}$$

in which the nonlinear function $f : [0, +\infty[\times\mathbb{R}^N \to \mathbb{R}^N \text{ (e.g. } N = p + q \text{ for the ionic models presented above) may be split as <math>f(t, y) = a(t, y)y + b(t, y)$. This leads to a

formulation more suited to our needs,

$$\frac{dy}{dt} = a(t,y)y + b(t,y), \quad y(0) = y_0.$$
 (3)

It involves the non-linear term b(t, y) and the operator $y \in \mathbb{R}^N \mapsto a(t, y)y \in \mathbb{R}^N$, which can be easily linearized as e.g. $a(t, y_n)y$. This term a(t, y) will be inserted into the numerical scheme in order to stabilize the computations. It will be called *the stabilizer* in the sequel. In practice, the term a(t, y) may be related to the Jacobian of the system $\partial_y f(t, y)$. However, no a priori definition of the stabilizer is made (such as $a(t, y) = \partial_y f(t, y)$), because we plan to analyze the formulation in (3) in general. This will allow us for instance to define the stabilizer as an approximation of the Jacobian, for technical reasons detailed below. This approach is relevant in cardiac electrophysiology, where the fastest variables are gating variables that are given by the p first equations of the ODE system $d\zeta/dt = f_2(v, \zeta)$ in (1). They have the general form

$$\frac{\mathrm{d}\zeta_i}{\mathrm{d}t} = \frac{\zeta_{i,\infty}(v) - \zeta_i}{\tau_i(v)},$$

(see Section 4.1) that motivates the reformulation (3) with the diagonal stabilizer $a = \text{diag}(-1/\tau_i)$.

Exponential integrators are well suited in this framework, we refer to [23, 16, 12] for general reviews. They have been widely studied for the semilinear equation $\partial_t y = Ay + b(t, y)$, see *e.g.* [14, 7, 15, 18, 30, 21]. Exponential integrators commonly define a time iteration based on the exact solution of an equation of the form $\partial_t y = Ay + p(t)$ where p(t) is a polynomial. It is usually defined with the functions $(\varphi_k)_{k\geq 0}$

$$\varphi_0(z) = e^z, \quad \varphi_{j+1}(z) = \frac{\varphi_j(z) - 1/j!}{z}, \tag{4}$$

introduced by Nørsett [24]. In general, it requires to compute a matrix exponential applied to a vector, like $e^{tA} y$. This is the supplementary cost associated with exponential integrators. A gain in stability is expected when A is the predominant stiff part of the equation.

The target equation (3) incorporates a non-constant linear part a(t, y), exponential integrators have been less studied in that case. Exponential integrators of Adams type for a non-constant linear part have been first considered by Lee and Preiser [20] in 1978, and by Chu [2] in 1983. Recently, Ostermann et al., [17] developed and analyzed the linearized exponential Adams method. In general, the original equation (2) is formulated after each time step as $\frac{dy}{dt} = J_n y + c_n(t, y)$, involving the Jacobian matrix $J_n = \partial_y f(t_n, y_n)$, and the correction function $c_n(t, y) = f(t, y) - J_n y$. This has several drawbacks. It requires the computation of matrix exponential applied to a vector with a different matrix at each time step. Moreover, stabilization can be performed on the fast variables only, in case they are known in advance, e.g. because of modeling assumptions, or of our physical understanding of the problem. In this case, using the full Jacobian as the stabilizer will cause unnecessary computational efforts. As an alternative, the stabilizer can be set to a part or an approximation of the Jacobian. This had already been proposed by Nørsett [24] in 1969 and has been analyzed in [31], [26], and [6] for exponential Rosenbrock, exponential Runge-Kutta and exponential Adams methods, respectively. For exponential Adams methods, equation (3) is reformulated after each time step as $\frac{dy}{dt} = a_n y + c_n(t, y)$, with $a_n = a(t_n, y_n)$, and $c_n(t, y) = f(t, y) - a_n y$. The resulting scheme with a time-step h > 0 is (see the details in [17, 6])

$$y_{n+1} = y_n + h\left(\varphi_1(a_nh)\left(a_ny_n + \gamma_1\right) + \varphi_2(a_nh)\gamma_2 + \dots \varphi_k(a_nh)\gamma_k\right),\tag{5}$$

where the numbers γ_i are the coefficients of the Lagrange interpolation polynomial of $c_n(t, y)$ (in a classical k-step setting), and the functions φ_j are given by (4).

Independently, Perego and Veneziani [25] presented in 2009 an innovative exponential integrator of order 2, of a different nature. They proposed a scheme of the form

$$y_{n+1} = y_n + h\varphi_1(\alpha_n h) \left(\alpha_n y_n + \beta_n\right), \tag{6}$$

involving two coefficients α_n and β_n to be computed at each time step. The resulting scheme has a very simple definition, and is in particular simpler than the exponential Adams integrators (5). The essential difference with the previous approaches is that $\alpha_n \neq a(t_n, y_n)$, but instead is fixed for the scheme to be consistent of order 2. Specifically, the coefficients α_n and β_n are given by $\alpha_n = \frac{3}{2}a_n - \frac{1}{2}a_{n-1}$ and $\beta_n = \frac{3}{2}b_n - \frac{1}{2}b_{n-1}$ with $a_j = a(t_j, y_j)$ and $b_j = b(t_j, y_j)$. Perego and Veneziani presented their scheme as a "generalization of the Rush-Larsen method" in reference to the Rush-Larsen scheme [27] commonly used in electrophysiology.

This scheme resembles the Magnus integrator introduced by Hochbruck et al. in [13] for the time dependent Schrödinger equation iy' = H(t)y, and extended by Gonzàlez et al. in [9] to parabolic equations with time-dependent linear part y' = a(t)y+b(t). The secondorder Magnus integrator also formulates as (6), but with $\alpha_n = a(t_{n+1/2})$ and $b_n = b(t_{n+1/2})$. The scheme of Perego and Veneziani generalizes the second-order Magnus integrator to the case where a = a(t, y) and b = b(t, y): it presents an approximation of the unknown terms $a(t_{n+1/2}, y(t_{n+1/2}))$ and $b(t_{n+1/2}, y(t_{n+1/2}))$ using a two-points interpolation.

In this paper we will study schemes under the form (6). We will show that they also exist at the orders 3 and 4, and will exhibit explicit definitions of the two coefficients α_n and β_n . The schemes will be referred to as as Rush-Larsen schemes of order k (shortly denoted by RL_k), in the continuation of the denomination used in [25]. They will be shown to be stable under perturbation and convergent of order k. We also present the Dahlquist stability analysis for the RL_k schemes. It is a practical tool that allows one to scale the time step h with respect to the variations of the function f(t, y) in problem (2), see e.g. [11]. The splitting f(t, y) = a(t, y)y + b(t, y) may be arbitrary, but obviously the choice of the stabilizer term a(t, y) is critical for the stability of the method. When considering time-dependent stabilizers, the stability domain depends on this splitting. We compute stability domains numerically, and show that they are much larger if a(t, y) = a(t, y), than in absence of stabilization (i.e., when a(t, y) = 0). We finally evaluate the performances of the RL_k methods as applied to the membrane equation in cardiac electrophysiology. They are compared to the exponential Adams integrators (5). The two methods have a very similar robustness with respect to stiffness, allowing stable computations with large time steps. For the considered test case, the RL_3 and RL_4 schemes are more accurate for large time steps.

The paper is organized as follows. The RL_k schemes are derived in Section 1, and their numerical analysis is made in Sections 1 and 2. The Dahlquist stability analysis is completed in Section 3. The numerical results are presented in Section 4. The paper ends with a conclusion in Section 5.

In the sequel h denotes the time step, and $t_n = nh$ are the associated time instants, starting at $t_0 = 0$.

1 Definition of \mathbf{RL}_k schemes and consistency

Let us consider a solution y(t) of equation (3) on a time interval [0, T]. It is recalled that the scheme (6) is consistent of order k if, given a time step h, a time instant $kh \leq t_n \leq T - h$, and the numerical approximation y_{n+1} in (6) computed with $y_{n-j} = y(t_{n-j})$ for $j = 0, \ldots, k - 1$, we have $|y_{n+1} - y(t_n + h)| \leq Ch^{k+1}$, for a constant C only depending on the data a, b, y_0 and T of the problem (3).

Lemma 1. Assume that the functions a(t, y) and b(t, y) are C^k regular on $[0, T] \times \mathbb{R}^N$. Moreover, assume that a(t, y) is diagonal $(a(t, y) = \text{diag}(a_i(t, y)))$ or constant. Then the scheme in (6) is consistent of order k for k = 2, 3, 4 if

• for k = 2, we have

$$\alpha_n = a_n + \frac{1}{2}a'_n h + O(h^2), \text{ and } \beta_n = b_n + \frac{1}{2}b'_n h + O(h^2);$$

• for k = 3, we have

$$\alpha_n = a_n + \frac{1}{2}a'_nh + \frac{1}{6}a''_nh^2 + O(h^3),$$

and $\beta_n = b_n + \frac{1}{2}b'_nh + \frac{1}{12}(a'_nb_n - a_nb'_n)h^2 + O(h^3);$

• for k = 4, we have

$$\alpha_n = a_n + \frac{1}{2}a'_nh + \frac{1}{6}a''_nh^2 + \frac{1}{24}a'''_nh^3 + O(h^4),$$

and $\beta_n = b_n + \frac{1}{2}b'_nh + \frac{1}{12}(a'_nb_n - a_nb'_n)h^2 + \frac{1}{24}(b'''_n + a''_nb_n - a_nb''_n)h^3 + O(h^4);$

where a'_n, a''_n, a'''_n and b'_n, b''_n, b'''_n denote the successive derivatives at time t_n of the functions $t \mapsto a(t, y(t))$ and $t \mapsto b(t, y(t))$.

Remark 1. The assumption "a(t, y) is diagonal or constant" in Lemma 1 has the following origin. To analyze the consistency of the scheme, we will compute a Taylor expansion in h of the scheme in (6). This expansion is derived from Taylor expansions of α_n and β_n . For the sake of simplicity, assume the simple form $\alpha_n = \alpha_{n,0} + h\alpha_{n,1}$. We need to expand $\varphi_1(\alpha_n h)$ as a power series in h, where the function φ_1 is analytic on \mathbb{C} . However, in the matrix case, the equality, $\varphi_1(M+N) = \varphi_1(M) + \varphi'_1(M)N + \ldots + \varphi_1^{(i)}(M)N^i/i! + \ldots$ holds if M and N are commutative matrices. Therefore one cannot expand $\varphi_1(\alpha_n h)$ without the assumptions that $\alpha_{n,0}$ and $\alpha_{n,1}$ commute. This difficulty vanishes if a(t, y) is constant or a varying diagonal matrix.

Proof. Consider equation (3) on the closed time interval [0, T], and its solution, the function y. Since the functions a and b are \mathcal{C}^k regular on $[0, T] \times \mathbb{R}^N$, the solution y(t) is \mathcal{C}^{k+1} regular on [0, T]. Its derivatives up to order k + 1 are bounded by constants only depending on the data of problem (3), and on T. The Taylor expansion of y at time instant t_n is

$$y(t_n + h) = y(t_n) + \sum_{j=1}^k \frac{s_j}{j!} h^j + O(h^{k+1}),$$

with $s_j = y^{(j)}(t_n)$. Using that y' = ay + b we get that

$$s_{1} = a_{n}y_{n} + b_{n},$$

$$s_{2} = (a'_{n} + a^{2}_{n})y_{n} + a_{n}b_{n} + b'_{n},$$

$$s_{3} = (a''_{n} + 3a_{n}a'_{n} + a^{3}_{n})y_{n} + b''_{n} + a_{n}b'_{n} + 2a'_{n}b_{n} + a^{2}_{n}b_{n},$$

$$s_{4} = (a'''_{n} + 4a''_{n}a_{n} + 3a'^{2}_{n} + 6a'_{n}a^{2}_{n} + a^{4}_{n})y_{n} + b'''_{n} + b''_{n}a_{n} + 3a''_{n}b_{n} + 5a'_{n}a_{n}b_{n} + 3a'_{n}b'_{n} + a^{3}_{n}b_{n} + a^{2}_{n}b'_{n}.$$

Series expansions in h for α_n and for β_n are introduced as

$$\alpha_n = \alpha_{n,0} + \alpha_{n,1}h + \dots + \alpha_{n,k-1}h^{k-1} + O(h^k),$$

$$\beta_n = \beta_{n,0} + \beta_{n,1}h + \dots + \beta_{n,k-1}h^{k-1} + O(h^k).$$

If the matrix a(t, y) is diagonal or constant (see Remark 1), the Taylor expansion of the numerical solution y_{n+1} in (6) can be performed

$$y_{n+1} = y(t_n) + \sum_{j=1}^k \frac{r_j}{j!} h^j + O(h^{k+1}).$$

A direct computation of the r_j gives

$$\begin{aligned} r_1 &= \alpha_{n,0} y_n + \beta_{n,0}, \\ r_2 &= (2\alpha_{n,1} + \alpha_{n,0}^2) y_n + 2\beta_{n,1} + \alpha_{n,0} \beta_{n,0}, \\ r_3 &= (6\alpha_{n,2} + \alpha_{n,0}^3 + 6\alpha_{n,0} \alpha_{n,1}) y_n + 3\alpha_{n,1} \beta_{n,0} + 6\beta_{n,2} + \alpha_{n,0}^2 \beta_{n,0} + 3\alpha_{n,0} \beta_{n,1}, \\ r_4 &= (24\alpha_{n,0} \alpha_{n,2} + 24\alpha_{n,3} + 12\alpha_{n,1} \alpha_{n,0}^2 + 12\alpha_{n,1}^2 + \alpha_{n,0}^4) y_n \\ &+ 12\alpha_{n,2} \beta_{n,0} + 24\beta_{n,3} + 12\alpha_{n,0} \beta_{n,2} + 12\alpha_{n,1} \beta_{n,1} + 4\alpha_{n,0}^2 \beta_{n,1} + 8\alpha_{n,0} \alpha_{n,1} \beta_{n,0} + \alpha_{n,0}^3 \beta_{n,0}, \end{aligned}$$

where y_n denotes $y(t_n)$. The condition to be consistent of order k is: $r_i = s_i$ for $1 \le i \le k$. The consistency conditions in Lemma 1 are obtained by solving recursively these relations.

We then can state our main result, which includes the definition of the RL_k schemes.

Theorem 1. Assume (as in Lemma 1) that the functions a(t, y) and b(t, y) are \mathcal{C}^k regular on $[0, T] \times \mathbb{R}^N$, and that a(t, y) is diagonal or constant. Then, the three schemes defined for k = 2, 3, 4 by equation (6) and the coefficients,

- for k = 2, $\alpha_n = \frac{3}{2}a_n - \frac{1}{2}a_{n-1}, \beta_n = \frac{3}{2}b_n - \frac{1}{2}b_{n-1},$
- for k = 3,

$$\alpha_n = \frac{1}{12} (23a_n - 16a_{n-1} + 5a_{n-2}),$$

$$\beta_n = \frac{1}{12} (23b_n - 16b_{n-1} + 5b_{n-2}) + \frac{h}{12} (a_n b_{n-1} - a_{n-1} b_n),$$

• for k = 4,

$$\alpha_n = \frac{1}{24} (55a_n - 59a_{n-1} + 37a_{n-2} - 9a_{n-3}),$$

$$\beta_n = \frac{1}{24} (55b_n - 59b_{n-1} + 37b_{n-2} - 9b_{n-3}) + \frac{h}{12} (a_n (3b_{n-1} - b_{n-2}) - (3a_{n-1} - a_{n-2})b_n),$$

where $a_j = a(t_j, y_j)$ and $b_j = b(t_j, y_j)$, are consistent of order k. The three methods stated above are called Rush-Larsen methods of order k, and denoted by RL_k . They are explicit and k-step methods. **Remark 2.** If the matrix *a* is a constant, a(t, y) = A, then we have $\alpha_n = A$ for all three methods. In this case, the expressions of the coefficients β_n in Theorem 1 for k = 3, 4 simplify as follows:

RL₃ case :
$$\beta_n = \frac{1}{12}(23b_n - 16b_{n-1} + 5b_{n-2}) - \frac{h}{12}A(b_n - b_{n-1}).$$

RL₄ case : $\beta_n = \frac{1}{24}(55b_n - 59b_{n-1} + 37b_{n-2} - 9b_{n-3}) - \frac{h}{12}A(2b_n - 3b_{n-1} + b_{n-2}).$

Proof. It is a direct consequence of backwards differentiation formulas, that we first recall. The derivatives of a real function f at the time instant t_n can be approximated as follows (with common notations):

• first derivative,

$$f'_{n} = \frac{f_{n} - f_{n-1}}{h} + O(h)$$

= $\frac{1}{2h} (3f_{n} - 4f_{n-1} + f_{n-2}) + O(h^{2})$
= $\frac{1}{6h} (11f_{n} - 18f_{n-1} + 9f_{n-2} - 2f_{n-3}) + O(h^{3});$

• second derivative,

$$f_n'' = \frac{1}{h^2} \left(f_n - 2f_{n-1} + f_{n-2} \right) + O(h)$$

= $\frac{1}{h^2} \left(2f_n - 5f_{n-1} + 4f_{n-2} - f_{n-3} \right) + O(h^2);$

• third derivative,

$$f_n''' = \frac{1}{h^3} \left(f_n - 3f_{n-1} + 3f_{n-2} - f_{n-3} \right) + O(h).$$

With these formulas, the consistency condition at order 3 on the coefficient α_n becomes

$$\alpha_n = a_n + \frac{1}{2}a'_n h + \frac{1}{6}a''_n h^2 + O(h^3)$$

= $a_n + \frac{1}{4}(3a_n - 4a_{n-1} + a_{n-2}) + \frac{1}{6}(a_n - 2a_{n-1} + a_{n-2}) + O(h^3)$
= $\frac{1}{12}(23a_n - 16a_{n-1} + 5a_{n-2}) + O(h^3).$

We retrieve the definition of α_n for the RL₃ scheme. The same proof holds for β_n , and extends to order 4.

2 Stability under perturbation and convergence

We refer to [10, Ch. III-8] for the definitions of convergence and of stability under perturbation. For the analysis of time-stepping methods, it is commonly assumed that f in equation (2) is uniformly Lipschitz with respect to its second variable y. This hypothesis will be replaced by assumptions based on the formulation (3). Precisely it will be assumed that

a(t, y) is bounded, a(t, y), b(t, y) are uniformly Lipschitz in y. (7)

The Lipschitz constants of a and b are denoted by L_a and L_b , respectively. The upper bound on |a(t, y)| is denoted by M_a .

Proposition 1. If the assumption (7) holds, then, the RL_k schemes are stable under perturbation, for k = 2, 3, 4. In addition, also for k = 2, 3, 4, if the consistency assumptions of Theorem 1 are satisfied $(a(t, y) \text{ and } b(t, y) \text{ are } \mathcal{C}^k$ regular and a(t, y) is diagonal or constant), then the RL_k scheme is convergent of order k.

Stability under perturbation together with consistency implies (nonstiff) convergence, see e.g. [10], or [6], where the current setting has been detailed. Therefore the proof of the convergence statement in Proposition 1 is immediate, and will not be recalled here.

The following definitions are necessary to prove Proposition 1. Equation (2) is considered on $E = \mathbb{R}^N$ with the max norm $|\cdot|$. A final time T > 0 is considered. The space of $N \times N$ matrices is equipped with the operator norm $||\cdot||$ associated with $|\cdot|$. The space E^k is equipped with the max norm $|Y|_{\infty} = \max_{1 \le i \le k} |y_i|$ with $Y = (y_1, \ldots, y_k)$. The RL_k scheme is defined by the mapping

$$s_{t,h}: Y = (y_1, \dots, y_k) \in E^k \longrightarrow s_{t,h}(Y) \in E,$$

with

$$s_{t,h}(Y) = y_k + h\varphi_1(\alpha_{t,h}(Y)h) \left(\alpha_{t,h}(Y)y_k + \beta_{t,h}(Y)\right),$$

in such a way that the scheme in (6) reads $y_{n+1} = s_{t_n,h}(y_{n-k+1}, \ldots, y_n)$. The functions $\alpha_{t,h}$ and $\beta_{t,h}$ map the vector Y of the k previous values to the values α_n and β_n given in Theorem 1. For instance, the function $\alpha_{t,h}(Y)$ for k = 3 (the RL₃ scheme) reads

$$\alpha_{t,h}(Y) = \frac{1}{12}(23a(t,y_3) - 16a(t-h,y_2) + 5a(t-2h,y_1)).$$

A first technique to prove the stability under perturbation consists in showing that the function $s_{t,h}$ is globally Lipschitz in Y. To this aim, the derivative $\partial_Y s_{t,h}$ has to be analyzed. As developed in Remark 1, it implies restrictions on the function a(t, y): it has to be either diagonal or constant. A second technique consists in proving the following two stability conditions:

$$|s_{t,h}(Y) - s_{t,h}(Z)| \le |Y - Z|_{\infty} \left(1 + Ch(|Y|_{\infty} + 1)\right), \tag{8}$$

$$|s_{t,h}(Y)| \le |Y|_{\infty}(1+Ch) + Ch, \tag{9}$$

for all Y and Z in E^k , and where the constant C depends only on the data a, b, y_0 in equation (3), and on the final time T. These are sufficient conditions for the stability under perturbation, as proved in [6, Section 2]. We will use the conditions (8) and (9) here, because they are more general, and give rise to less computations. The core of the proof is the following property of the RL_k scheme. For $Y = (y_1, \ldots, y_k) \in E^k$, we have

$$s_{t,h}(Y) = z(t+h)$$
 for $z' = \alpha_{t,h}(Y)z + \beta_{t,h}(Y)$, $z(t) = y_k$. (10)

It will be used together with the following Gronwall inequality (see [8, Lemma 196, p.150]). Suppose that z(t) is a C^1 function, and that there exists $M_1 > 0$ and $M_2 > 0$ such that $|z'(t)| \leq M_1|z(t)| + M_2$ for all $t \in [t_0, t_0 + h]$. Then

$$\forall t \in [t_0, t_0 + h], \quad |z(t)| \le e^{M_1(t - t_0)} \left(|z(t_0)| + M_2(t - t_0) \right).$$
(11)

Proposition 1. In this proof, we always assume that $0 \leq h, t \leq T$, and denote by C_i a constant that depends only on the data a, b and T of problem (3). With the assumptions in (7), and the definitions of α_n (k = 2, 3, 4) in Theorem 1, the function $\alpha_{t,h}$ is uniformly Lipschitz with a Lipschitz constant equal to L_{α} . Moreover we have the uniform bound $\|\alpha_{t,h}\| \leq M_{\alpha}$. Since the function b(t, y) is uniformly Lipschitz with respect to y, and since $0 \leq t \leq T$, we have

$$|b(t,y)| \le |b(t,0)| + |b(t,y) - b(t,0)| \le K_b(1+|y|),$$
(12)

with $K_b = \max(L_b, \sup_{0 \le t \le T} |b(t, 0)|)$. For the RL₃ scheme, we have

$$|\beta_{t,h}(Y)|_{\infty} \le \frac{11}{3} K_b(1+|Y|_{\infty}) + \frac{h}{12} M_a 2K_b(1+|Y|_{\infty}) \le C_1(1+|Y|_{\infty}).$$

The same inequality holds for the RL_2 , and RL_4 schemes. Afterwards, we can apply these bounds to the differential equation in (10)

$$|z'| = |\alpha_{t,h}(Y)z + \beta_{t,h}(Y)| \le M_{\alpha}|z| + C_1(1+|Y|_{\infty}).$$

The initial state is $|z(t)| = |y_k| \le |Y|_{\infty}$. Finally, the Gronwall inequality (11) yields, for $t \le \tau \le t + h$,

$$|z(\tau)| \leq e^{M_{\alpha}h} \left(|Y|_{\infty} + hC_1(1+|Y|_{\infty}) \right) \leq e^{M_{\alpha}h} \left(|Y|_{\infty}(1+C_1h) + C_1h \right) \leq |Y|_{\infty}(1+C_2h) + C_2h,$$
(13)

by bounding the exponential with an affine function for $0 \le h \le T$. This gives the stability condition (9) for $\tau = t + h$.

For the RL₂ scheme, the function $\beta_{t,h}$ is uniformly Lipschitz. For the RL₃ scheme, for $Y = (y_1, y_2, y_3)$ and $Z = (z_1, z_2, z_3)$ in E^3 , we have

$$|\beta_{t,h}(Y) - \beta_{t,h}(Z)|_{\infty} \le \frac{11}{3}L_b|Y - Z|_{\infty} + \frac{h}{12} (|a(t, y_3)b(t - h, y_2) - a(t, z_3)b(t - h, z_2)| + |a(t - h, y_2)b(t, y_3) - a(t - h, z_2)b(t, z_3)|)$$

Let us bound the Lipschitz constant of a function of the type $F(Y) = a(\xi, y_2)b(\tau, y_3)$, for $0 \le \tau, \xi \le T$:

$$|F(Y) - F(Z)| = |a(\xi, y_3) (b(\tau, y_2) - b(\tau, z_2)) + (a(\xi, y_3) - a(\xi, z_3)) b(\tau, z_2)|$$

$$\leq M_a L_b |Y - Z|_{\infty} + L_a |Y - Z|_{\infty} |b(\tau, z_2)|.$$

With the inequality (12), this yields, for $0 \le \tau, \xi \le T$, and Y, Z in E^k , $|F(Y) - F(Z)| \le C_3|Y - Z|_{\infty}(1 + |Z|_{\infty})$. As a result, we have

$$|\beta_{t,h}(Y) - \beta_{t,h}(Z)|_{\infty} \le C_4 |Y - Z|_{\infty} (1 + |Z|_{\infty}).$$

The same inequality holds for the RL_4 scheme.

Finally we consider Y_1 and Y_2 in E^k , and the notation $\alpha_i = \alpha_{t,h}(Y_i)$, and $\beta_i = \beta_{t,h}(Y_i)$. The property (10) shows that $s_{t,h}(Y_1) - s_{t,h}(Y_2) = (z_1 - z_2)(t+h)$, where z_i is the solution to $z'_i = \alpha_i z_i + \beta_i$, with $z_i(t) = Y_{i,k}$. On the first hand, with the inequality (13), we have $|z_2(\tau)| \leq C_5(1+|Y_2|_{\infty})$ for $t \leq \tau \leq t+h$. On the second hand, on [t, t+h], we have

$$\begin{aligned} |(z_1 - z_2)'| &\leq |\alpha_1| |z_1 - z_2| + |\alpha_1 - \alpha_2| |z_2| + |\beta_1 - \beta_2| \\ &\leq M_\alpha |z_1 - z_2| + L_\alpha |Y_1 - Y_2|_\infty C_5(1 + |Y_2|_\infty) + C_4 |Y_1 - Y_2|_\infty (1 + |Y_2|_\infty) \\ &\leq M_\alpha |z_1 - z_2| + C_6 |Y_1 - Y_2|_\infty (1 + |Y_2|_\infty). \end{aligned}$$

The initial condition yields $|(z_1 - z_2)(t)| = |Y_{1,k} - Y_{2,k}| \le |Y_1 - Y_2|_{\infty}$. As a consequence, the Gronwall inequality (11) applied to these bounds shows that

$$|(z_1 - z_2)(t+h)| \le e^{M_{\alpha}h} (|Y_1 - Y_2|_{\infty} + hC_6|Y_1 - Y_2|_{\infty}(1+|Y_2|_{\infty}))$$

$$\le e^{M_{\alpha}h} |Y_1 - Y_2|_{\infty} (1+C_6h(1+|Y_2|_{\infty})).$$

This last inequality implies the stability condition (8), again by bounding the exponential with an affine function for $0 \le h \le T$.

3 Dahlquist stability

For the general ideas and definitions concerning the Dahlquist stability we refer to [11]. The background for the Dahlquist stability of exponential integrators with a general varying stabilizer a(t, y) has been developed in [6], following the ideas of Perego and Veneziani [25]. The equation (2) is considered with the Dahlquist test function $f(t, y) = \lambda y$, which is split into f(t, y) = a(t, y)y + b(t, y), in order to match the framework of equation (3), with

$$a(t, y) = \theta \lambda, \quad b(t, y) = \lambda (1 - \theta) y.$$

For $\theta = 1$, the methods are exact and thus A-stable. For $\theta \simeq 1$, the exact linear part of f(t, y) in equation (2) is well approximated by a(t, y). The stability domain depends on θ , it is denoted by D_{θ} . Given a value of θ , the region D_{θ} is defined by the modulus of a stability function, with the same definition as for multistep methods, see *e.g.* [11]. This stability function has been numerically computed, pointwise on a grid inside the complex plane \mathbb{C} , for each of the three RL_k schemes, k = 2, 3, 4.

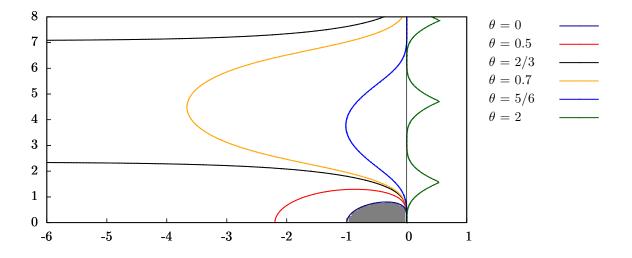


Figure 1: Stability domain D_{θ} for the RL₂ scheme for various values of θ . The stability domain for the particular case $\theta = 0$ (no stabilization) is in gray, corresponding to the Adams-Bashforth scheme of order 2.

Order 2 Rush-Larsen

The stability domain for the RL_2 scheme has been analyzed in [25]. The situation for this scheme is interesting, and we reproduced the results on Figure 1. We note the observations below.

- If $0 \le \theta < 2/3$, the stability domain D_{θ} is bounded. Its size increases with θ , starting from the stability domain without stabilization for $\theta = 0$, that corresponds to the Adams-Bashforth scheme of order 2.
- If $\theta = 2/3$, the method is A(0) stable: $\mathbb{R}^- \subset D_{\theta}$. The domain boundary is asymptotically parallel to the real axis, so that the method is not $A(\alpha)$ stable.
- If $\theta > 2/3$, the stability domain is located around the y-axis: the method is $A(\alpha)$ stable. The angle α increases with θ , it goes to $\pi/2$ as $\theta \to 1^-$.

Rush-Larsen methods of orders 3 and 4

The situation is different for the Rush-Larsen methods of orders 3 and 4. The stability domains D_{θ} are depicted on Figures 2 and 3, for various values of θ , and for the orders 3 and 4, respectively. Excepted for the case $\theta = 1$, the stability domain is always bounded: the scheme is not A(0)-stable. However, the stability domain for $\theta \simeq 1$ is much larger than without stabilization (corresponding to the Adams-Bashforth schemes of orders 3 or 4). For the RL₃ scheme, the stability domain when $\theta = 0.85$ is 25 times wider on the left than $D_{\theta|\theta=0}$, and when $\theta = 1.05$ it is 400 times wider. For the RL₄ case, $D_{\theta|\theta=1.05}$ is almost 300 times wider on the left than $D_{\theta|\theta=0}$.

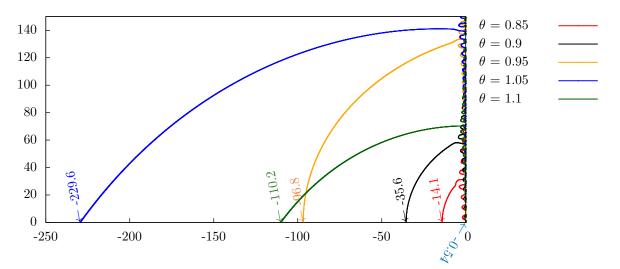


Figure 2: Stability domain D_{θ} for the RL₃ scheme. In the particular case $\theta = 0$ (no stabilization, corresponding to the Adams-Bashforth scheme of order 3), the stability domain crosses the x-axis at $x \simeq -0.54$ (dark blue arrow).

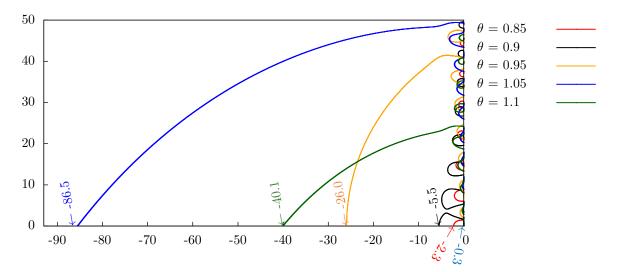


Figure 3: Stability domain D_{θ} for the RL₄ scheme. In the particular case $\theta = 0$ (no stabilization, corresponding to the Adams-Bashforth scheme of order 3), the stability domain crosses the *x*-axis at $x \simeq -0.3$ (dark blue arrow).

4 Numerical results

In this section we present numerical experiments that illustrate the performances of the RL_k methods. They will be compared to the exponential integrators of Adams type of order k defined by equation (5), shortly denoted by EAB_k . The EAB_k schemes have been numerically studied in [6], for the resolution of the membrane equation in electrophysiology, as compared to several classical methods. In that context, they have been shown to be as stable as implicit methods with a much smaller cost. We present the same numerical tests here, so as to extend the comparison to the schemes benchmarked in [6].

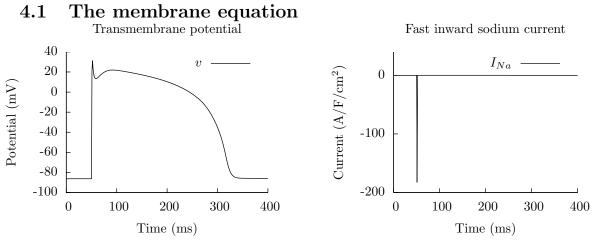


Figure 4: TNNP model illustration. Left, cellular action potential: starting from a (negative) rest value, the transmembrane potential v(t) has a stiff depolarization followed by a plateau and a repolarization to the rest value. Right, depolarization is induced by an ionic sodium current I_{Na} , with obvious large stiffness.

The cellular action potential for cardiac cells is described on Figure 4. This phenomenon displays a stiff behavior characterized by the presence of heterogeneous time scales. The electrical activity of cardiac cells is modeled with an ODE system called membrane equation. It has the form

$$\frac{\mathrm{d}v}{\mathrm{d}t} = -I_{ion}(v, w, c) + I_{st}(t), \quad \frac{\mathrm{d}w_i}{\mathrm{d}t} = \frac{w_{\infty,i}(v) - w_i}{\tau_i(v)}, \qquad \frac{\mathrm{d}c}{\mathrm{d}t} = g(v, w, c), \tag{14}$$

where $w = (w_1, \ldots, w_p) \in \mathbb{R}^p$ is a vector of gating variables, $c \in \mathbb{R}^q$ is a vector of ionic concentrations, and $v \in \mathbb{R}$ is the transmembrane potential, we refer to [19, 1, 22, 29] for details. The gating variables describe the opening state (between 0 and 1) of various protein structures on the cell membrane, which control ionic transfers between the intra and extra-cellular media. Each gating variable w_i evolves towards the state $w_{\infty,i}(v)$ at rate $\tau_i(v)$. Specific ionic currents (sodium, potassium, ...) across the cellular membrane are computed with the help of the variables v, w and c. The sum of these currents defines the total ionic current $I_{ion}(v, w, c)$ across the membrane. The function $I_{st}(t)$ is a source term, it represents a stimulation current. The membrane equation corresponds to the ODE system in the monodomain model (1) with $\zeta = (w, c)$.

We will consider two such models: the BR model [1] and the TNNP model [29]. The BR model [1] describes the membrane action potential of mammalian ventricular myocardial cells. It involves 6 gating variables (p = 6, they are denoted by m, h, j, d, f, x_i) and one ionic concentration (q = 1): the intra-cellular calcium [Ca_i]. The Nernst potential E_{Ca} for the calcium ions then is time-dependent and a (slow inward) calcium current I_s is modeled as $I_s = g_s df(v - E_{Ca})$ depending on the gating variables d, f, the transmembrane potential v and a constant g_s . A fast inward sodium current I_{Na} (depicted on Figure 4) that depends on the three gating variables m, h, j and on v is similarly described. Two outward currents are modeled: I_{x_1} that depends on x_1 and v and I_{K_1} that only depends on v. The total ionic current in (14) is the sum of these four currents $I_{Na} + I_s + I_{K_1} + I_{x_1} = -I_{ion}(w, c, v)$.

The TNNP model is specifically designed for human ventricular myocytes. It is more sophisticated than the BR model but conserves the same general structure. It involves 12 gating variables and 4 ionic concentrations (p = 12 and q = 4). The total ionic current I_{ion} is the sum of 15 specific ionic currents.

The membrane equation (14) can be reformulated in the form of (3) with

$$a(t,y) = \begin{pmatrix} -1/\tau(v) & 0 & 0\\ 0 & 0 & 0\\ 0 & 0 & 0 \end{pmatrix}, \quad b(t,y) = \begin{pmatrix} w_{\infty}(v)/\tau(v)\\ g(y)\\ -I_{ion}(y) + I_{st}(t) \end{pmatrix},$$
(15)

for $y = (w, c, v) \in \mathbb{R}^N$ (N = p + q + 1) and where $-1/\tau(v)$ is the $p \times p$ diagonal matrix with diagonal entries $(-1/\tau_i(v))_{i=1,\dots,p}$. The resulting matrix a(t, y) is diagonal.

4.2 Convergence

No analytical solution is available for the chosen application. A reference solution y_{ref} for a reference time step h_{ref} is computed with the Runge-Kutta scheme of order 4 to analyze the convergence properties of the RL_k schemes. Numerical solutions y are compared to y_{ref} for coarsest time steps $h = 2^m h_{\text{ref}}$.

A numerical solution y consists in successive values y_n at the time instants $t_n = nh$. On every interval (t_{3n}, t_{3n+3}) the polynomial \overline{y} of degree at most 3 so that $\overline{y}(t_{3n+i}) = y_{3n+i}$, $i = 0, \ldots, 3$ is constructed. On (0, T) \overline{y} is continuous and piecewise polynomial of degree 3 its values at the reference time instants nh_{ref} are computed. This provides a projection P(y) of the numerical solution y onto the reference grid. Then P(y) can be compared with the reference solution y_{ref} . The numerical error is defined by

$$e(h) = \frac{\max |v_{\rm ref} - P(v)|}{\max |v_{\rm ref}|},$$
(16)

where the potential v is the last and stiffest component of y in equation (14). The convergence graphs for the BR model are plotted on Figure 5. Each scheme displays the expected asymptotic behavior of Proposition 1: $e(h) = O(h^k)$ as $h \to 0$.

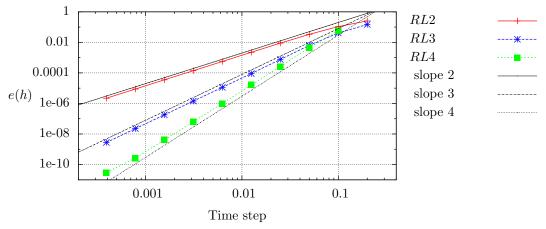


Figure 5: Relative error e(h) (definition (16)) as a function of the time step h for the RL_k schemes, for k = 2 to 4 and in Log/Log scale.

4.3 Stability

Spiteri et al. in [28] have evaluated the stiffness of the BR and TNNP models along one cellular action potential (as depicted on Figure 4). The largest negative real part of the eigenvalues of the Jacobian matrix during the action potential is of -1170 and -82 for the TNNP and BR models, respectively. The TNNP model thus is 15 times stiffer than the BR model ($15 \simeq 1170/82$).

Robustness to stiffness for the RL_k schemes is evaluated by comparing the critical time steps for these two models. The critical time step Δt_0 is defined as the largest time step such that the numerical simulations run without overflow for $h < \Delta t_0$. The results are presented in Table 1.

10010 10 0100000 0000 0000 000 000 0000 0000 000000								
	method	RL_2	RL_3	RL_4	EAB_2	EAB_3	EAB_4	
							0.123	
	TNNP	0.120	0.148	0.111	0.233	0.108	$7.56 \ 10^{-2}$	

Table 1: Critical time steps Δt_0 for the RL_k and EAB_k schemes

An excellent robustness to stiffness can be observed. the RL_k schemes are not $A(\alpha)$ stable, and the critical time step is expected to be divided by 15 in case of an increase of stiffness of magnitude 15. It is here divided by 2.7, 2.0 and 1.3 for k = 2, 3 and 4, respectively. A comparison with the EAB_k schemes shows that the two schemes have similar robustness to stiffness. Loss of stability is induced by the non-stabilized part, whose eigenvalues are less modified by the change of model.

4.4 Accuracy

The RL_k schemes are compared to the EAB_k schemes in terms of accuracy. This is done using the relative error e(h) in equation (16), for the BR and TNNP models (we recall than the TNNP model is stiffer by a factor of 15). The results are collected in Tables 2 and 3.

Table 2. Relative effor $e(n)$ (eq. (10)) for the Bit model.							
h	RL_2	RL_3	RL_4	EAB_2	EAB_3	EAB_4	
0.2		0.147	-	0.284	0.516	-	
0.1			$5.86 \ 10^{-2}$				
			$4.58 \ 10^{-3}$				
0.025	$8.88 \ 10^{-3}$	$7.57 \ 10^{-4}$	$2.61 \ 10^{-4}$	$5.39 \ 10^{-3}$	$1.17 \ 10^{-3}$	$4.33 \ 10^{-4}$	

Table 2: Relative error e(h) (eq. (16)) for the BR model.

Table 3: Relative error e(h) (eq. (16)) for the TNNP model.

h	RL_2	RL ₃	RL_4	EAB ₂	EAB_3	EAB_4
0.1	0.177	0.305	0.421		0.530	-
0.05			$4.61 \ 10^{-2}$			
0.025	$2.21 \ 10^{-2}$	$6.53 \ 10^{-3}$	$5.96 \ 10^{-3}$	$2.14 \ 10^{-2}$	$7.34 \ 10^{-3}$	$8.34 \ 10^{-3}$
0.012	5 5.75 10^{-3}	$8.05 \ 10^{-4}$	$3.21 \ 10^{-4}$	$5.11 \ 10^{-3}$	$7.62 \ 10^{-4}$	$3.70 \ 10^{-4}$

For the RL_2 and the EAB_2 schemes, the accuracies are very close, the EAB_2 scheme being slightly more accurate for the BR model. For the orders 3 and 4, the RL_k schemes are more accurate at large time steps. For smaller time steps, accuracies are almost the same. The RL_k and EAB_k have the same accuracy in the asymptotic convergence region.

5 Conclusion

In this paper, we have introduced two new ODE solvers, that we have called Rush-Larsen schemes of orders 3 and 4. They are explicit multistep exponential integrators. Their definition is simple inducing an easy implementation. We exposed the analysis of convergence and of stability under perturbation for these two schemes. We also analyzed their Dahlquist stability: they are not A(0) stable, but exhibit very large stability domains for sufficiently accurate stabilization. The numerical behavior of the schemes is analyzed for a complex and realistic stiff application. The RL_k schemes are as stable as exponential integrators of Adams type, allowing simulations at large time step. On the presented example, the RL_k schemes are more accurate for k = 3 and 4 than the exponential integrators of Adams type, when considering larger time steps. They are also shown to be robust to stiffness in terms of both stability and accuracy.

References

- [1] G. Beeler and H. Reuter. Reconstruction of the action potential of ventricular myocardial fibres. J. Physiol., 268(1):177–210, 1977.
- [2] M. Chu. An automatic multistep method for solving stiff initial value problems. J. Comput. Appl. Math., 9(3):229–238, 1983.
- [3] J. Clements, J. Nenonen, P. Li, and B. Horacek. Activation dynamics in anisotropic cardiac tissue via decoupling. *Ann. Biomed. Eng.*, 32(7):984–990, 2004.
- [4] P. Colli-Franzone, L. Pavarino, and B. Taccardi. Monodomain simulations of excitation and recovery in cardiac blocks with intramural heterogeneity. In *Functional Imaging and Modeling of the Heart*, volume 3504 of *Theoretical Computer Science and General Issues*, pages 267–277, 2005.
- [5] P. Colli-Franzone, L. Pavarino, and B. Taccardi. Simulating patterns of excitation, repolarization and action potential duration with cardiac bidomain and monodomain models. *Mathematical Biosciences*, 197(1):35 – 66, 2005.
- [6] Y. Coudiére, C. Douanla-Lontsi, and C. Pierre. Exponential Adams Bashforth integrators for stiff ODEs, application to cardiac electrophysiology. *Math. Comput. Simulation*, 153:15–34, 2018.
- [7] S. Cox and P. Matthews. Exponential time differencing for stiff systems. J. Comput. Phys., 176(2):430-455, 2002.
- [8] S. Dragomir. Some Gronwall type inequalities and applications. Nova Science Publishers, Inc., Hauppauge, New York, 2003.
- [9] C. González, A. Ostermann, and M. Thalhammer. A second-order Magnus-type integrator for nonautonomous parabolic problems. J. Comput. Appl. Math., 189(1-2):142–156, 2006.
- [10] E. Hairer, S. Nørsett, and G. Wanner. Solving Ordinary Differential Equations I, volume 8 of Springer Series in Computational Mathematics. Springer-Verlag, Berlin, 1993.
- [11] E. Hairer and G. Wanner. Solving Ordinary Differential Equations II, volume 14 of Springer Series in Computational Mathematics. Springer, Berlin, Heidelberg, 1996.
- [12] M. Hochbruck. A short course on exponential integrators. In Z. Bai, W. Gao, and Y. Su, editors, *Matrix Functions and Matrix Equations*, volume 19 of *Contemp. Appl. Math.*, pages 28–49. Higher Ed. Press, Beijing, 2015.
- [13] M. Hochbruck and C. Lubich. On Magnus integrators for time-dependent Schrödinger equations. SIAM J. Numer. Anal., 41(3):945–963, 2003.

- [14] M. Hochbruck, C. Lubich, and H. Selhofer. Exponential integrators for large systems of differential equations. SIAM J. Sci. Comput., 19(5):1552–1574, 1998.
- [15] M. Hochbruck and A. Ostermann. Explicit exponential Runge-Kutta methods for semilinear parabolic problems. SIAM J. Numer. Anal., 43(3):1069–1090, 2005.
- [16] M. Hochbruck and A. Ostermann. Exponential integrators. Acta Numer., 19:209– 286, 2010.
- [17] M. Hochbruck and A. Ostermann. Exponential multistep methods of Adams-type. BIT, 51(4):889–908, 2011.
- [18] M. Hochbruck, A. Ostermann, and J. Schweitzer. Exponential Rosenbrock-type methods. SIAM J. Numer. Anal., 47(1):786–803, 2009.
- [19] A. Hodgkin and A. Huxley. A quantitative description of membrane current and its application to conduction and excitation in nerve. J. Physiol., 117:500–544, 1952.
- [20] D. Lee and S. Preiser. A class of non linear multistep A-stable numerical methods for solving stiff differential equations. *Comput. & Math with Appl.*, 4:43–51, 1978.
- [21] V. Luan and A. Ostermann. Explicit exponential Runge-Kutta methods of high order for parabolic problems. J. Comput. Appl. Math., 256:168–179, 2014.
- [22] C. H. Luo and Y. Rudy. A dynamic model of the cardiac ventricular action potential. *Circ. Res.*, 74(6):1071–1096, 1994.
- [23] B. Minchev and W. Wright. A review of exponential integrators for first order semilinear problems. Preprint Numerics 2/2005, Norges Teknisk-Naturvitenskapelige Universitet, 2005.
- [24] S. Norsett. An A-stable modification of the Adams-Bashforth methods. In J. L. Morris, editor, Conference on the Numerical Solution of Differential Equations: Held in Dundee/Scotland, June 23–27, 1969, pages 214–219. Springer, Berlin, Heidelberg, 1969.
- [25] M. Perego and A. Veneziani. An efficient generalization of the Rush-Larsen method for solving electro-physiology membrane equations. *ETNA*, 35:234–256, 2009.
- [26] G. Rainwater and M. Tokman. A new class of split exponential propagation iterative methods of Runge-Kutta type (sEPIRK) for semilinear systems of ODEs. J. Comput. Phys., 269:40–60, 2014.
- [27] S. Rush and H. Larsen. A practical algorithm for solving dynamic membrane equations. *IEEE Trans Biomed Eng*, 25(4):389–92, July 1978.
- [28] R. J. Spiteri and R. C. Dean. Stiffness analysis of cardiac electrophysiological models. Ann. Biomed. Eng., 38:3592–3604, 2010.

- [29] K. ten Tusscher, D. Noble, P. Noble, and A. Panfilov. A model for human ventricular tissue. Am. J. Physiol. Heart Circ. Physiol., 286(4):H1573-H1589, 2004.
- [30] M. Tokman, J. Loffeld, and P. Tranquilli. New adaptive exponential propagation iterative methods of Runge-Kutta type. SIAM J. Sci. Comput., 34(5):A2650–A2669, 2012.
- [31] P. Tranquilli and A. Sandu. Rosenbrock-Krylov methods for large systems of differential equations. SIAM J. Sci. Comput., 36(3):A1313–A1338, 2014.