

Random cascades on wavelet dyadic trees

Alain Arneodo, Emmanuel Bacry, Jean-François Muzy

▶ To cite this version:

Alain Arneodo, Emmanuel Bacry, Jean-François Muzy. Random cascades on wavelet dyadic trees. Journal of Mathematical Physics, 1998, 39 (8), pp.4142-4164. 10.1063/1.532489 . hal-01557121

HAL Id: hal-01557121 https://hal.science/hal-01557121

Submitted on 5 Jul 2017

HAL is a multi-disciplinary open access archive for the deposit and dissemination of scientific research documents, whether they are published or not. The documents may come from teaching and research institutions in France or abroad, or from public or private research centers. L'archive ouverte pluridisciplinaire **HAL**, est destinée au dépôt et à la diffusion de documents scientifiques de niveau recherche, publiés ou non, émanant des établissements d'enseignement et de recherche français ou étrangers, des laboratoires publics ou privés.



Distributed under a Creative Commons Attribution 4.0 International License

Random cascades on wavelet dyadic trees

A. Arneodo

Centre de Recherche Paul Pascal, Avenue Schweitzer, 33600 Pessac, France

E. Bacry Centre de Mathématiques Appliquées, Ecole Polytechnique, 91128 Palaiseau, France

J. F. Muzy

Centre de Recherches Mathématiques, Université de Montréal, C.P.6128 S. Centre Ville Montréal, Canada

We introduce a new class of random fractal functions using the orthogonal wavelet transform. These functions are built recursively in the space-scale half-plane of the orthogonal wavelet transform, "cascading" from an arbitrary given large scale towards small scales. To each random fractal function corresponds a random cascading process (referred to as a \mathcal{W} -cascade) on the dyadic tree of its orthogonal wavelet coefficients. We discuss the convergence of these cascades and the regularity of the so-obtained random functions by studying the support of their singularity spectra. Then, we show that very different statistical quantities such as correlation functions can be used to characterize very precisely the underlying cascading process. We illustrate all our results on various numerical examples.

I. INTRODUCTION

Fractal and multifractal concepts¹⁻³ are now widely used to characterize multiscale phenomena that occur in various situations in physics, chemistry, geology and biology.⁴⁻¹³ The multifractal formalism has been originally established to account for the statistical scaling properties of singular measures.^{2,3,14–21} This formalism lies upon the determination of the so-called $f(\alpha)$ singularity spectrum² which quantifies the relative contribution of each singularity of the measure: Let S_{α} be the subset of points x where the measure of an ϵ -box $B_x(\epsilon)$, centered at x, scales like $\mu(B_x(\epsilon)) \sim \epsilon^{\alpha}$ in the limit $\epsilon \to 0^+$, then by definition, $f(\alpha) = \dim_H(S_{\alpha})$ is the Hausdorffdimension of S_{α} . Actually, there exists a deep analogy that links the multifractal formalism with that of statistical thermodynamics.^{22–24} This analogy provides a natural connection between the $f(\alpha)$ spectrum and a directly observable spectrum $\tau(q)$ defined from the power-law behavior, in the limit $\epsilon \to 0^+$, of the partition function^{2,25} $Z_a(\epsilon) = \sum_i \mu(B_i(\epsilon))^q \sim \epsilon^{\tau(q)}$, where the sum is taken over a partition of the support of the singular measure into boxes of size ϵ . The variables q and $\tau(q)$ play the same role as the inverse of temperature and the free energy in thermodynamics, while the Legendre transform $f(\alpha) = \min_{\alpha}(q\alpha - \tau(q))$ indicates that, instead of energy and entropy, we have α and $f(\alpha)$ as the thermodynamical variables conjugate to q and $\tau(q)$, respectively.^{2,16-18,26} Let us recall that this thermodynamic multifractal formalism has been worked out in mathematics in the context of dynamical system theory.²²⁻²⁴ However, rigorous proof of the above connection has been made only on some restricted classes of singular measures, e.g., invariant measures of some expanding Markov maps ("cookie-cutter" Cantor sets) on an interval or a circle,^{17,21} the invariant measure associated to the dynamical systems for perioddoubling and for critical circle mappings with golden rotation number.¹⁷ It has been developed into a powerful technique accessible also to experimentalists. Successful applications have been reported for multifractal measures which appear beyond the scope of dynamical systems.^{6,10} Although valid for deterministic multifractals only, this description has been mainly applied for characterizing stochastic systems. But there is no reason, a priori, that all the realizations of the same stochastic multifractal measure correspond to a unique $f(\alpha)$ -curve. Each realization has its own unique distribution of singularities and one crucial issue is to relate these distributions to some averaged versions computed experimentally. As emphasized in Ref. 27, one can take further advantage of the analogy with the thermodynamic formalism by using methods created specifically to study disorder in spin-glass theory.²⁸ When carrying out replica averages of the random partition function associated with a stochastic measure, one gets multifractal spectra $\tau(q,n)$ that generally depend on the number of members *n* in the replica average chosen (let us note that *n* =0 and *n*=1 correspond, respectively, to commonly used quenched and annealed averaging).²⁷ Then by Legendre transforming $\tau(q,n)$, some type of averaged $f(\alpha)$ spectra are being found.²⁷ Some care is thus required when interpreting these average spectra in order to avoid some misunderstanding of the underlying physics.

Multiplicative cascade models have enjoyed increasing interest in recent years as the paradigm of multifractal objects.^{1-3,27,29} The notion of cascade actually refers to a self-similar process whose properties are defined multiplicatively from coarse to fine scales. In that respect, it occupies a central place in the statistical theory of turbulence.^{13,29} Since Richardson's famous poem,³¹ the turbulent cascade picture has been often invoked to account for the intermittency phenomenon observed in fully developed turbulent flows:^{29,30} Energy is transferred from large eddies down to small scales (where it is dissipated) through a cascade process in which the transfer rate at a given scale is not spatially homogeneous, as supposed in the theory developed by Kolmogorov in 1941,³² but undergoes local intermittent fluctuations.¹³ Over the past 30 years, refined models including the log-normal model of Kolmogorov³³ and Obukhov,³⁴ multiplicative hierarchical cascade models like the random β -model, the α -model, the *p*-model (for a review see Ref. 29), the log-stable models^{35–37} and more recently the log-infinitely divisible cascade models^{38–41} with the rather popular log-Poisson model advocated by She and Leveque,⁴² have grown in the literature as reasonable models to mimic the energy cascading process in turbulent flows. On a very general ground, a self-similar cascade is defined by the way the scales are refined and the statistics of the multiplicative factors at each step of the process.^{27,29,37} One can thus distinguish discrete cascades that involve discrete scale ratios leading to log-periodic corrections to scaling (discrete scale invariance⁴³), from continuous cascades without preferable scale factors (continuous scale invariance). As far as the fragmentation process is concerned, one can specify whether some conservation laws are operating or not;²⁷ in particular one can discriminate between conservative (the measure is conserved at each cascade step) and nonconservative (only some fraction of the measure is transferred at each step) cascades. More fundamentally, there are two main classes of self-similar cascade processes: deterministic cascades that generally correspond to solvable models and random cascades that are likely to provide more realistic models but for which some theoretical care is required as far as their multifractal limit and some basic multifractal properties (including multifractal phase transitions) are concerned.²⁷ As a notable member of the later class, the independent random cascades, introduced by Mandelbrot (commonly called *M*-cascades)^{30,44} as a general model of random curdling in fully developed turbulence, have a special status since they are the main cascade model for which deep mathematical results have been obtained.^{45,46}

However, in physics as well as in other applied sciences, fractals appear not only as singular measures, but also as singular functions.^{1,4–13} In order to stay in the context of fully developed turbulence, directly observable quantities are the velocity field or the temperature field rather than the dissipation field.^{13,47} A classical way of analyzing the intermittent character of turbulent velocity signals consists in calculating the moments $S_n(l) = \langle \delta v_l^{\gamma} \rangle \sim l^{\zeta_p}$ of the probability density function of longitudinal velocity increments $\delta v_l(x) = v(x+l) - v(x)$ over inertial separation $l.^{13,47,48}$ As originally prompted by Frisch and Parisi,⁴⁹ by Legendre transforming the scaling exponents ζ_p of the structure functions S_p , one expects to get the Hausdorff dimension D(h) $= \min_{n}(ph-\zeta_{n}+1)$ of the subset of **R** for which the velocity increments behave as $\delta v_{l} \sim l^{h}$. In a more general context, D(h) will be defined as the spectrum of Hölder exponents of the signal under study and thus will have a similar status than the $f(\alpha)$ -singularity spectrum for singular measures. Unfortunately, as pointed out by Muzy et al.⁵⁰ there are some fundamental limitations to the structure function approach which intrinsically fails to fully characterize the D(h) singularity spectrum. In previous work,⁵¹⁻⁵⁴ we have shown that there exists a natural way of performing a multifractal analysis of fractal functions which consists of using the continuous wavelet transform.^{55–57} By using wavelets instead of boxes, like in the classical multifractal formalism,² one can take advantage of the freedom in the choice of these "generalized oscillating boxes" to get rid of possible smooth behavior that could mask singularities or perturb the estimation of their strength h.^{52,53} The other fundamental advantage of using wavelets is that the skeleton defined by the wavelet transform modulus maxima (WTMM) provides an adaptative space-scale partitioning from which one can extract the D(h) singularity spectrum via the scaling exponents $\tau(q)$ of some partition functions defined on the skeleton. The so-called WTMM method^{50–54} therefore gives access to the entire D(h) spectrum via the usual Legendre transform $D(h) = \min_q(qh - \tau(q))$. We refer the reader to Refs. 52,58 for rigorous mathematical results. Let us mention that for the same reasons previously raised for stochastic multifractal measures, the theoretical treatment of random multifractal functions requires special attention. Let us also note that in a more recent work,^{59–61} we have further generalized the WTMM multifractal formalism in order to incorporate in this statistical description (which applies for cusp-like singularities only) the possible existence of oscillating singularities. This new "grand canonical" description allows us to get the singularity spectrum $D(h,\beta)$ which accounts for the statistical contribution of singularities of Hölder exponent h and oscillation exponent β (where β characterizes the local power-law divergence of the instantaneous frequency).

Beyond the multifractal description, there is, however, the practical issue of defining in any concrete way how to build a multifractal function. Schertzer and Lovejoy³⁵ suggested a simple power-law filtering (fractional integration) of singular cascade measure as a mean to stochastically simulate fields reminiscent of passive scalars in turbulence. In the same spirit, the bounded cascade model of Marshak et al.⁶² consists in acting on the multiplicative weights during the cascade in physical space. In Ref. 63, the midpoint displacement technique for building fractional Brownian motions was generalized to generate deterministic or random multiaffine functions. The same goal was achieved in Refs. 52,53 by combining fractional or ordinary integration with signed measures obtained by recursive cascade like procedures. Several other attempts to simulate "synthetic turbulence" that shares the intermittency properties of turbulent velocity data have partially succeeded.⁶⁴⁻⁶⁶ More recently, the concept of self-similar cascades leading to multifractal measures has been generalized to the construction of scale-invariant signals using orthonormal wavelet basis.^{67–70} Instead of redistributing the measure over sub-intervals with multiplicative weights, one allocates the wavelet coefficients in a multiplicative way on the dyadic grid. This method allows us to generate multifractal functions from a given deterministic or probabilistic multiplicative process. The main goal of this paper is to provide some mathematical framework to random \mathcal{W} -cascades on wavelet dyadic trees.^{67–70}

The paper is organized as follows. In Secs. II and III, we explain how the \mathscr{W} -cascades are built using a wavelet orthogonal basis and we characterize the regularity properties of their corresponding random fractal functions by studying the support of their singularity spectrum. This support is linked to the statistical spectrum obtained with the wavelet based multifractal formalism.^{50–54} The self-similarity kernel^{41,68–72} which, from a statistical point of view, characterizes the self-similarity properties of a cascade process (in a different way from the multifractal formalisms) is introduced in Sec. IV. In Sec. V, we compute explicitly the correlation function of two wavelet coefficients of a \mathscr{W} -cascade.⁷³ It is proved to follow a power-law behavior when varying the spatial distance of the two coefficients. The statistical spectrum, the self-similarity kernel as well as the correlation function are shown to be numerically well estimated directly on the fractal function, using its wavelet decomposition (continuous, orthogonal or its associated extrema representation) with an arbitrary analyzing wavelet. All these results are illustrated on various computer generated numerical signals.

II. INTRODUCING WAVELET RANDOM CASCADES

A. The periodic wavelet orthogonal decomposition

As mentionned in the introduction, a \mathscr{W} -cascade⁶⁷⁻⁷⁰ is built recursively on the dyadic grid of the orthogonal wavelet transform,⁵⁵⁻⁵⁷ involving only scales that range between a given large scale L and the scale 0 (excluded). Thus the corresponding fractal function f(x) does not involve scales greater than L. We can thus consider, for the sake of simplicity, that f(x) is a periodic function of period L. In the following we will choose L=1. The \mathscr{W} -cascade will then be defined using a periodic orthonormal wavelet basis⁷⁴ of $L^2_{per}([0,1])$, i.e., the space of 1-periodic functions with finite energy.

Such a basis can be constructed using two functions $\phi(x)$ and $\psi(x)$ of $L^2_{per}([0,1])$ (ψ is referred to as the *analyzing wavelet*) by means of translations and dilations of $\psi(x)$

$$\psi_{j,k} = 2^{j/2} \psi(2^j x - k), \quad j \ge 0, \quad 0 \le k < 2^{j-1}.$$
(1)

One can prove^{55–57,74} that the so-obtained family of functions $\{\phi(x), \{\psi_{j,k}\}_{j,k}\}$ is an orthonormal basis of $L^2_{\text{per}}([0,1])$ if ϕ and ψ satisfy some conditions. Among these conditions, $\psi(x)$ should be localized around 0 and have N_{ψ} (≥ 1) vanishing moments

$$\int_0^1 x^n \psi(x) dx = 0, \quad \text{for all } n < N_{\psi}.$$
(2)

The wavelet coefficients $\{c_{\phi}, \{c_{j,k}\}_{j,k}\}$ of a function f(x) are then defined (modulo a normalization factor) as the coefficients of f in the orthonormal wavelet basis

$$\begin{cases} c_{\phi} = \langle f, \phi \rangle = \int_{0}^{1} f(x) \phi(x) dx, \\ c_{j,k} = 2^{j/2} \langle f, \psi_{j,k} \rangle = 2^{j/2} \int_{0}^{1} f(x) \psi_{j,k}(x) dx. \end{cases}$$
(3)

Remark: Let us note that the usual definition of the wavelet coefficients does not involve any normalization factor.^{55–57} However, as we will see in Sec. III, the normalization factor $2^{j/2}$ has been introduced so that the Lipschitz exponent can be directly deduced from the power-law behavior of the coefficients $\{c_{j,k}\}_{j,k}$.

Since $\{\phi(x), \{\psi_{j,k}\}_{j,k}\}$ is an orthonormal basis, one gets the reconstruction formula

$$f(x) = c_{\phi}\phi(x) + \sum_{j \ge 0} 2^{-j/2} \sum_{0 \le k < 2^j} c_{j,k}\psi_{j,k}(x).$$
(4)

On the one hand, let us note that, since all the $\psi_{j,k}$ have at least one vanishing moment, c_{ϕ} essentially "captures" the mean value of f. This explains why it is often referred to as the *approximation coefficient*.^{55–57} On the other hand, assuming that the scale 1 "corresponds" to $\psi(x)$, one can easily prove that $\psi_{j,k}(x)$ is localized around $x = x_{j,k}$ and corresponds to the scale a_j with

$$x_{j,k} = 2^{-j}k$$
 and $a_j = 2^{-j}$. (5)

Therefore, $c_{j,k}$ essentially captures the details of f(x) around the point $x_{j,k}$ and at the scale a_j . They will be referred to as the *detail coefficients*.^{55–57} As displayed in Fig. 1, these coefficients lie on a *dyadic grid* in the space-scale half-plane.

B. Building a *W*-cascade

In this section, we build a random function f(x) by specifying its wavelet coefficients $\{c_{j,k}\}_{j,k}$ and c_{ϕ} . The coefficient c_{ϕ} is chosen to be an arbitrary random variable and the $\{c_{j,k}\}_{j,k}$ are defined recursively in the following way:⁶⁸⁻⁷⁰

$$\begin{cases} c_{0,0} = 1, \\ c_{j,2k} = W_{j-1,k}^{(l)} c_{j-1,k}, \\ c_{j,2k+1} = W_{j-1,k}^{(r)} c_{j-1,k}, \end{cases}$$
(6)

for all j ($j \ge 1$) and k ($0 \le k \le 2^{j-1}$) and where the $W_{j,k}^{(\epsilon)}$ ($\epsilon = l$ or r) are independent identically distributed (i.i.d.) real valued random variables.

Notation 1: Since all the random variables $W_{j,k}^{(\epsilon)}$ are i.i.d., we will often omit the indexes j,k and (ϵ) and we will use W as the generic name for these variables.

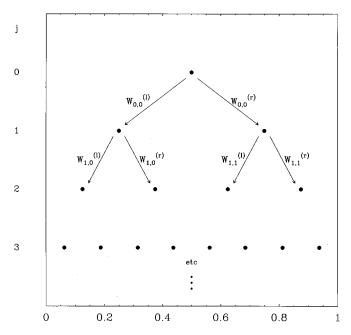


FIG. 1. Sketch of the construction rule of a \mathscr{W} -cascade. The wavelet coefficients $\{c_{j,k}\}_{j,k}$ lie on a dyadic grid. At each scale $a_j = 2^{-j}$, the grid displays 2^j coefficients with abscissa $x_{j,k} = 2^{-j}k$. The value of the wavelet coefficient $c_{j,2k}$ (resp. $c_{j,2k+1}$) is obtained from the value of the wavelet coefficient $c_{j-1,k}$ by multiplying it by $W_{j-1,k}^{(l)}$ (resp. $W_{j-1,k}^{(r)}$) as defined in Eq. (6).

As illustrated in Fig. 1, this recursive rule can be seen as a cascade process going from large scales (starting at scale 1) to smaller scales. It lies on a binary tree whose nodes are the wavelet coefficients and whose branches basically correspond (apart from the sign of the coefficients) to the same action of multiplying by W.

In the following, such a recursive rule will be referred to as a \mathcal{W} -cascade and f(x) will be referred to as the function *corresponding* to the \mathcal{W} -cascade. Let us note that both a \mathcal{W} -cascade and its corresponding function are fully defined by the analyzing wavelet ψ , the laws of c_{ϕ} and W.

Let us note that the so-obtained function f(x) [assuming that the infinite sum in Eq. (4) converges] is *self-similar* in the sense that the law of a wavelet coefficient $|c_{j_1,k}|$ at the scale 2^{-j_1} can be linked to the law of another wavelet coefficient $|c_{j_2,k'}|$ at scale $2^{-j_2} > 2^{-j_1}$ using a multiplicative random variable depending only on the ratio of the two scales

$$|c_{j_1,k}| = |c_{j_2,k'}| X_{j_1 - j_2},$$

where $=_i$ stands for the equality in law and where $X_n = |W_1 \dots W_n|$ (the W_i 's are i.i.d real valued random variables with the same law as W). Thus, from a statistical point of view, the details of the function f at a scale a_1 are the same as the details at a scale a_2 up to a rescaling factor that depends only on a_1/a_2 .

In this section, we just gave a "theoretical" description of a \mathscr{W} -cascade. Indeed, we have not proved that the sum in Eq. (4) does converge in some sense towards a random function f(x). This will be the purpose of the next section. Actually, we will not only prove that, for almost all realizations of the \mathscr{W} -cascade, Eq. (4) does converge in $L^2_{per}([0,1])$, but we will also be able to characterize some regularity properties of the limit function.

Remark: A \mathscr{W} -cascade can be related to the \mathscr{M} -cascades previously introduced in Refs. 44–46. An \mathscr{M} -cascade is defined using the same recursive rule as a \mathscr{W} -cascade [Eq. (6)], but the $c_{j,k}$'s no longer correspond to wavelet detail coefficients: At step j of the recursion, a measure μ_j on [0,1] is defined by $\mu_j[x_{j,k}, x_{j,k} + a_j] = c_{j,k}$ ($\forall k, 0 \le k < 2^{-j}$), where $x_{j,k}$ and a_j are defined as in Eq. (5). In Ref. 45, the authors proved that, under certain conditions (on \mathscr{W}), μ_j converges towards a nondegenerated measure μ (when $j \to +\infty$). Thus the main difference between \mathscr{M} -cascades and \mathscr{W} -cascades is that \mathscr{M} -cascades are fractal measure models whereas \mathscr{W} -cascades are fractal function models. \mathscr{M} -cascades can be used, for instance, for modeling the energy dissipation in a turbulent flow^{29,30,33–42} whereas \mathcal{W} -cascades can be used directly for modeling the velocity signal of the same flow.^{67–70} Moreover, as we will see in the next section, the underlying wavelet structure of a \mathcal{W} -cascade makes the proofs for convergence of the cascade and for the characterization of the corresponding fractal function much easier than for \mathcal{M} -cascades.

Remark: Let us note that Eq. (6) can be rewritten as

$$\begin{cases} \ln|c_{0,0}| = 0, \\ \ln|c_{j,2k}| = \ln|c_{j-1,k}| + \ln|W_{j-1,k}^{(l)}|, \\ \ln|c_{j,2k+1}| = \ln|c_{j-1,k}| + \ln|W_{j-1,k}^{(r)}|. \end{cases}$$

If |W| is log-normal, these equations correspond to what one could call a *tree-autoregressive* process. This process is of order 1 in the sense that the regression involves only one term. Actually, we are currently working on higher order models. The notion of autoregressive models lying on a tree (including the orthonormal wavelet dyadic tree) has been introduced by Basseville and collaborators.⁷⁵ Let us emphasize that, besides the fact that the processes they study are autoregressive directly on the $c_{j,k}$ and not on their logarithm and that the processes we consider do not really correspond to autoregressive processes in the sense that they are not asymptotically stationnary (i.e., $\{\ln c_{j,k}\}_j$ for a fixed k is not stationary even when $j \rightarrow +\infty$), our approach is significantly different from theirs since we concentrate on the analysis of the fractal function f(x) itself and not on the properties of the tree-process.

III. CONVERGENCE AND REGULARITY OF A *W*-CASCADE

A. Convergence

In order to get the convergence of the sum in Eq. (4) for a given realization of the \mathscr{W} -cascade, we need to have upper bounds of the wavelet detail coefficients $\{c_{j,k}\}_{j,k}$. Actually, we are going to study the law of the maximum of the wavelet coefficients $\{c_{j,k}\}_{0 \le k < 2^j}$ at a given scale 2^{-j} . This is the purpose of the following lemma which is proved in Appendix A.

Lemma 1: Let us consider the wavelet coefficients $\{c_{\phi}, \{c_{j,k}\}_{j,k}\}$ of a given \mathcal{W} -cascade associated to the random variable W [Eq. (6)]. Let $m_j = \max_k |c_{j,k}|$ $(m_0 = 1)$ and Q_j^{α} the subset of the probability space Ω

$$Q_i^{\alpha} = \{ \omega \in \Omega, m_i > 2^{-j\alpha} \}.$$

Let us set $q_i^{\alpha} = \operatorname{Prob}\{Q_i^{\alpha}\}$ and

$$p_i^{\alpha} = \operatorname{Prob}\{|W_1 \dots W_j| > 2^{-j\alpha}\},\$$

where the W_i are i.i.d random variables with the same law as W. Then

$$q_i^{\alpha} \leq 2^j p_i^{\alpha}$$
.

Thus in order to get an upper bound to q_j^{α} , we just need an upper bound of p_j^{α} . Since p_j^{α} can be rewritten in the following way: $p_j^{\alpha} = \operatorname{Prob}\{\sum_{i=1}^{j} \log_2 |W_i| \ge -j\alpha\}$, we can easily get an upper bound by using a large deviation property (see Appendix B for the proof of the following Lemma).⁷⁶

Lemma 2: (Same notations as in Lemma 1.) If $\mathcal{E}(\log_2|W|) < +\infty$ then for all $\alpha < -\mathcal{E}(\log_2|W|)$, for all $\epsilon > 0$, there exists J > 0 such that for all j > J

$$p_i^{\alpha} \leq e^{j\epsilon} 2^{j(F(\alpha)-1)},$$

where $F(\alpha)$ is defined as the Legendre transform of the function $\tau(q)$

$$F(\alpha) = \inf_{q} (q\alpha - \tau(q)), \tag{7}$$

and where $\tau(q)$ is defined as

$$\tau(q) = -\log_2 \mathcal{E}(|W|^q) - 1, \quad \forall q \in \mathbf{R}.$$
(8)

Moreover, $F(\alpha)$ is a concave function, such that $F(-\mathcal{E}(\log_2|W|))=1$ and which is increasing on $[-\infty, -\mathcal{E}(\log_2|W|)]$ and decreasing on $[-\mathcal{E}(\log_2|W|), +\infty]$.

We are now ready to state the convergence proposition. For this purpose, we have to make two hypothesis on the law of W. Basically these hypothesis ensure that small values of W are much more probable than large values. This "asymetry" of the distribution function of W ensures that, for almost all realizations, the wavelet coefficients will "fastly" converge to 0 when the scale goes to 0 and thus that the sum in Eq. (4) will converge.

Proposition 1: (Convergence). Let us consider a given \mathcal{W} -cascade associated with the random variable W [Eq. (6)]. If the law of W is such that

(H1) $0 < -\mathcal{E}(\log_2|W|)$ and

(H2) $\exists \eta > 0$, $F|_{[0,\eta]} < 0$ [where F is defined in Eq. (7)],

then for almost all realizations of the \mathcal{W} -cascade, the sum in Eq. (4) converges in $L^2_{per}([0,1])$.

Proof: Let $\alpha = \eta/2$. Thus $0 < \alpha < -\mathcal{E}(\log_2|W|)$ and $F(\alpha) < 0$. By combining Lemma 1 and Lemma 2, one gets that (for ϵ arbitrarily small and *j* large enough)

$$q_i^{\alpha} \leq 2^j p_i^{\alpha} < e^{j\epsilon} 2^{jF(\alpha)}$$

and thus

$$\sum_j q_j^{\alpha} < \infty.$$

This last inequality can be rewritten as $\Sigma_j \operatorname{Prob}\{Q_j^{\alpha}\} < \infty$. By using the Borel-Cantelli lemma, one thus gets

$$\operatorname{Prob}\{Q_i^{\alpha} \text{ infinitely often}\}=0,$$

which is equivalent to say that for almost all realizations of the \mathcal{W} -cascade, there exists J such that $m_j \leq 2^{-j\alpha}$ for $j \geq J$. This implies that

$$\sum_{j \ge J} \sum_{0 \le k < 2^j} 2^{-j} c_{j,k}^2 \le \sum_{j \ge J} m_j^2 \le \sum_{j \ge J} 2^{-2\alpha j} < \infty.$$

Thus the sum in Eq. (4) converges in $L^2_{per}([0,1])$.

B. Regularity

The global regularity of a function is easily characterized by its orthogonal wavelet coefficients. Indeed, one can prove⁷⁷ that f(x) is uniformly Lipschitz α (for $0 < \alpha < N_{\psi}$) if and only if there exists a constant *C* such that $|c_{j,k}| < C2^{-j\alpha}$ for all *j* and *k*.

Let us recall that f is said to be uniformly Lipschitz α with $\alpha \in [0,1]$, if there exists a constant C such that $|f(x)-f(y)| < C|x-y|^{\alpha}$. Moreover, f is uniformly Lipschitz $\alpha \in [n, n+1]$, if $f^{(n)}$ is uniformly Lipschitz $\alpha - n$ (where $f^{(n)}$ is the nth derivative of f).

Remark: Let us note that the $2^{j/2}$ factor in Eq. (3) has been chosen so that the power-law behavior of $|c_{j,k}|$ when $j \to +\infty$ directly gives the Lipschitz regularity α (instead of $\alpha + 1/2$ if there were no factor).

Thus, as for proving the convergence, in order to get the Lipschitz regularity of f, as long as N_{ψ} is large enough, one just needs to get upper bounds to the wavelet transform coefficients. All the work has already been done in the previous section. The following proposition is a direct application of Lemma 1 and Lemma 2.

Proposition 2: (Maximum global regularity). Let us consider a given \mathcal{W} -cascade associated with the random variable W [Eq. (6)]. Let us suppose that the law of W is such that

(H1) $0 < -\mathcal{E}(\log_2|W|)$ and

(H2) $\exists \eta > 0, F|_{[0,\eta]} < 0$ [where F is defined in Eq. (7)]. Let us define

$$\alpha_{\min} = \sup\{h < -\mathscr{E}(\log_2|W|), F(h) < 0\}.$$
(9)

If $\alpha < \alpha_{\min}$ $(0 < \alpha < N_{\psi})$ then, for almost all realizations of the \mathcal{W} -cascade, f(x) is uniformly Lipschitz α .

Proof: The proof is very similar to the proof of the convergence proposition (Proposition 1). First, let us note that (according to that proposition) (H1) and (H2) ensure the convergence of the cascade. Let us choose $\alpha < \alpha_{\min}$ and $0 < \alpha < N_{\psi}$. We thus have $0 < \alpha < -\mathcal{E}(\log_2|W|)$ and $F(\alpha) < 0$. Again, by combining Lemma 1 and Lemma 2 one gets that

$$\sum_{j} \operatorname{Prob}\{Q_{j}^{\alpha}\} < \infty$$

By using the Borel-Cantelli lemma, one deduces that $\operatorname{Prob}\{Q_j^{\alpha} \text{ infinitely often}\}=0$. This means that for almost all realizations of the \mathcal{W} -cascade, there exists J such that $m_j \leq 2^{-j\alpha}$ for $j \geq J$, i.e., f is uniformly Lipschitz α .

Remark: Let us note that, in most common cases, W is such that the left branch F_l of F (i.e., the branch corresponding to $F(\alpha)$ for $\alpha \in]-\infty, -\mathcal{E}(\log_2|W|)$) is invertible. Thus α_{\min} just corresponds to the value

$$\alpha_{\min} = F_l^{-1}(0). \tag{10}$$

The local *Hölder exponent*^{1,53} $h(x_0)$ measures the local regularity of a function f at a given point x_0 . It is defined as the greatest exponent h such that there exists a constant C and a polynomial P(x) such that

$$|f(x) - P(x)| < C|x - x_0|^h$$
, for x in a neighborhood of x_0 .

One can easily prove that $h(x_0)$ is greater than the "maximum global regularity" of f (i.e., the maximum α such that f is uniformly Lipschitz α). Thus, Proposition 2 can alternatively be seen as a "minimum local regularity" proposition:

Corollary 1: (Minimum local regularity). Under the hypothesis (H1) and (H2) of Proposition 2, for almost all realizations of the \mathcal{W} -cascade, the local Hölder exponent of f at any point x is greater than or equal to α_{\min} , i.e.,

$$\forall x, \quad \alpha_{\min} \leq h(x).$$

All the arguments we used in the Lemmas 1 and 2 for deriving upper bounds to the absolute value of the wavelet coefficients can easily be inverted to get lower bounds. These new lemmas will lead to a "maximum local regularity" proposition. We are not going to give the full proof of this proposition since it is very close to the proof of the minimum local regularity proposition. We will just give the main steps of the proof.

Proposition 3: (Maximum local regularity). Let us consider a given \mathcal{W} -cascade associated to the random variable W [Eq. (6)]. Let us suppose that the law of W is such that

(H1) $0 < -\mathscr{E}(\log_2|W|)$ and (H2) $\exists \eta > 0, F|_{[0,\eta[} < 0$ [where F is defined in Eq. (7)]. Let us define

$$\alpha_{\max} = \inf\{h > -\mathcal{E}(\log_2|W|), F(h) < 0\}.$$

$$\tag{11}$$

Then, for almost all realizations of the \mathcal{W} -cascade, the local Hölder exponent h(x) of f(x) at any point x [as long as $h(x) < N_{\psi}$] is smaller than or equal to α_{\max} , i.e.,

$$\forall x, \quad h(x) < N_{\psi} \Rightarrow h(x) \leq \alpha_{\max}$$

Proof: We use the same notations as in Sec. III A except that we invert all the inequality signs. We define $\tilde{m}_i = \min_k |c_{i,k}|$, the subset \tilde{Q}_i^{α} of Ω

$$\tilde{Q}_{i}^{\alpha} = \{\omega \in \Omega, \tilde{m}_{j} < 2^{-j\alpha}\},\$$

and $\tilde{q}_j^{\alpha} = \operatorname{Prob}\{\tilde{Q}_j^{\alpha}\}$ its measure. We also set $\tilde{p}_j^{\alpha} = \operatorname{Prob}\{|W_1 \dots W_j| < 2^{-j\alpha}\}$. Then, using exactly the same proof as for Lemma 1, one can show that

$$\tilde{q}_j^{\alpha} \leq 2^j \tilde{p}_j^{\alpha}$$
.

If $\mathscr{E}(\log_2|W|) < +\infty$ and $\alpha > -\mathscr{E}(\log_2|W|)$ then a large deviation property⁷⁶ leads (as for Lemma 2) to

$$\forall \epsilon, \exists J > 0, \forall j > J, \widetilde{p}_i^{\alpha} < e^{j\epsilon} 2^{j(F(\alpha)-1)}$$

Then we choose $\alpha > \alpha_{\max}$ with $0 < \alpha < N_{\psi}$. We thus have $\alpha > -\mathscr{E}(\log_2|W|)$ and $F(\alpha) < 0$. By using the Borel-Cantelli lemma in the same way as we did in Proposition 2, one gets that for almost all realizations of the \mathscr{W} -cascade, one has $\widetilde{m}_i > 2^{-j\alpha}$.

Moreover, one can prove^{78–80} that if $h(x_0)$ ($\langle N_{\psi} \rangle$) is the Hölder exponent of a function f at the point x_0 , and if h is such that the wavelet coefficients of f verify

$$|c_{j,k}| \leq a_j^h + \frac{|x_{j,k} - x_0|^h}{|\ln|x_{j,k} - x_0||},$$
(12)

where $a_i \rightarrow 0$ and $x_{i,k} \rightarrow x_0$ are defined in Eq. (5), then $h \ge h(x_0)$.

Since $c_{j,k} \ge \tilde{m}_j > 2^{-j\alpha}$, one gets that $\alpha > h(x_0)$. Moreover, α can be chosen arbitrarily close to α_{\max} , thus $\alpha_{\max} \ge h(x_0)$.

Remark: In most common cases, W is such that the right branch F_r of F is invertible. In that case, in the same way we had Eq. (10), one gets

$$\alpha_{\max} = F_r^{-1}(0). \tag{13}$$

Generally, a good way to characterize the singular behavior of a function is to compute its *singularity spectrum* D(h).^{49–54} It is defined as

$$D(h) = \operatorname{Dim}_{H}(\{x \in \mathbf{R}, h(x) = h\}), \tag{14}$$

where h(x) is the Hölder exponent of the function at the point x and $\text{Dim}_{H}(\mathcal{P})$ stands for the Hausdorff dimension of a set of points \mathcal{P} . Thus one can restate Corollary 1 and Proposition 3 in terms of the support of D(h):

Corollary 2: (Support of the singularity spectrum). Under the hypothesis (H1) and (H2) of Proposition 2, for almost all realizations of the \mathcal{W} -cascade, the support of the singularity spectrum D(h) of f is included in the largest interval on which $F(\alpha) \ge 0$, i.e., the interval $[\alpha_{\min}, \alpha_{\max}]$ [Eqs. (9) and (11)].

Remark: Let us note that the Hölder exponents of a given function are fully characterized by its wavelet coefficients $\{c_{j,k}\}_{j,k}$ [through Eq. (12)] as long as these exponents are smaller than N_{ψ} . Thus the D(h) singularity spectrum of the function f(x) corresponding to a \mathcal{W} -cascade does not depend on the analyzing wavelet ψ that is chosen to build the cascade provided N_{ψ} is large enough. Particularly, as long as ψ satisfies $N_{\psi} > \alpha_{\max}$ [where α_{\max} defined in Eq. (11) depends only on the law of W], the cascade will correspond to the same singularity spectrum.

Remark: It was proved in Ref. 81 that for any function, the left branch $D_l(h)$ of the singularity spectrum of f is smaller than the left branch $F_l(\alpha)$ of the spectrum obtained with the multifractal formalism. Since the singularity spectrum obtained with the multifractal formalism leads, for almost all realizations of a given \mathcal{W} -cascade, to the function $F(\alpha)$ defined by Eq. (7), one can easily prove that for any \mathcal{W} -cascade we have

$$D_l(h=\alpha) \leq F_l(\alpha).$$

Definition 1: From now on, the function $F(\alpha)$ [Eq. (7)] will be referred to as the statistical spectrum of the \mathcal{W} -cascade.

Both spectra D(h) and $F(\alpha)$ bring valuable information on the \mathscr{W} -cascade. The D(h) spectrum has been initially introduced for characterizing the singular behavior of deterministic fractal signals. It was proved^{52,58} that, for a large class of self-similar functions, the D(h) spectrum can be obtained using the wavelet based multifractal formalism. In the case of random \mathscr{W} -cascades, we actually get two spectra: the spectrum D(h) for each realization (which *a priori* depends on the realization) and the statistical spectrum $F(\alpha)$ that characterizes the probability that a given singular behavior appears in a realization of the cascade. Thus, for instance, the maximum value of $F(\alpha)$ corresponds to the most probable singular behavior in a realization of a \mathscr{W} -cascade. On the other hand, the negative values of $F(\alpha)$ correspond to "rare" events that one should not expect to observe in almost all realizations. In the next section, we will show that, in the case of \mathscr{W} -cascades, the wavelet based multifractal formalism⁵⁰⁻⁵⁴ actually leads to a very reliable numerical estimation of the $F(\alpha)$ spectrum. Along with the *kernel* function^{41,68-72} that we will introduce in Sec. IV and the correlation functions⁷³ in Sec. V, these statistical quantities allow a very accurate characterization of the random process.

Before moving on, let us first illustrate our purpose with some numerical simulations of \mathcal{W} -cascades corresponding to different laws for W.

C. Numerical simulations of *W*-cascades

As stated in the Introduction, random cascade models have been introduced in the context of the phenomenological study of fully developed turbulence.^{27,29,30,33-42} They were proposed to mimic, in some sense, the kinetic energy transfer from coarser scales to smaller ones. Log-normal statistics have been first guessed, 40 years ago, by Kolmogorov³³ and Obukhov³⁴ in order to account for the so-called "intermittency phenomenon" while the "log-Poisson" model³⁹ has been recently proposed by She and Lévèque⁴² as a more accurate description of this phenomenon. Let us illustrate the results discussed above on these two models when extrapolated to multifractal functions.

1. Log-normal *W*-cascades

Let us first start with W being a log-normal random variable. If μ and σ^2 are, respectively, the mean and the variance of $\ln |W|$ then a straightforward computation leads to

$$\tau(q) = -\frac{\sigma^2}{2\ln 2}q^2 - \frac{\mu}{\ln 2}q - 1,$$

and

$$F(\alpha) = -\frac{(\alpha + \mu/\ln 2)^2 \ln 2}{2\sigma^2} + 1.$$

Thus a log-normal \mathcal{W} -cascade is converging in $L^2_{per}([0,1])$ if

(H1)
$$\mu < 0$$
 and (H2) $\frac{|\mu|}{\sigma} > \sqrt{2 \ln 2}$.

Moreover, by solving F(0)=0, one gets α_{\min} and α_{\max}

$$\alpha_{\min} = -\frac{\sqrt{2}\sigma}{\sqrt{\ln 2}} - \frac{\mu}{\ln 2} \quad \text{and} \quad \alpha_{\max} = \frac{\sqrt{2}\sigma}{\sqrt{\ln 2}} - \frac{\mu}{\ln 2}. \tag{15}$$

In Fig. 2, we illustrate one realization of a "very irregular" ($\alpha_{\min}=0.13$) log-normal \mathscr{W} -cascade as well as one realization of a "more regular" one ($\alpha_{\min}=0.3$). The $\tau(q)$ and $F(\alpha)$ spectra corresponding to the irregular \mathscr{W} -cascade are displayed on the same figure.

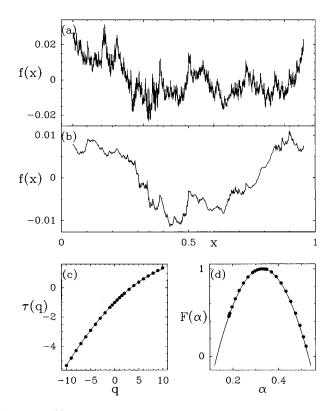


FIG. 2. Log-normal \mathscr{W} -cascades. (a) Realization of the random function corresponding to a log-normal \mathscr{W} -cascade using the "Daubechies 5" compactly supported orthonormal wavelet basis.⁵⁶ The law of $\ln|W|$ is Gaussian with mean $\mu = -0.33 \ln 2$ and variance $\sigma^2 = 0.02 \ln 2$. From Eq. (15) one gets that $\alpha_{\min} = 0.13$ and $\alpha_{\max} = 0.53$. (b) Realization of the random function corresponding to a log-normal \mathscr{W} -cascade using the "Daubechies 5" wavelet with the following parameter values: $\mu = -0.8 \ln 2$ and $\sigma^2 = 0.125 \ln 2$. From Eq. (15) one gets that $\alpha_{\min} = 0.3$ and $\alpha_{\max} = 1.3$. The fact that α_{\min} is greater for the cascade in (b) ($\alpha_{\min} = 0.3$) than for the cascade in (a) ($\alpha_{\min} = 0.13$) explains why the graph in (a) appears to be much more irregular than the graph in (b). (c) The $\tau(q)$ function [Eq. (8)] for the \mathscr{W} -cascade illustrated in (a). The symbols (\bullet) correspond to the data computed using the WTMM method [Eq. (16)] with an order 2 spline wavelet on 1000 realizations of length 65536 of the \mathscr{W} -cascade. These numerical data are in remarkable agreement with the theoretical prediction (solid line); this illustrates the fact that the determination of the $\tau(q)$ -spectrum can be performed using any analyzing wavelet (i.e., not necessarily the one that was used for building the cascade). (d) The $F(\alpha)$ statistical singularity spectrum [Eq. (7)] for the \mathscr{W} -cascade illustrated in (a). The numerical spectrum (\bullet) was obtained by Legendre transforming the $\tau(q)$ data in (c). The theoretical spectrum (solid line) provides a remarkable fit of the data.

2. Log-Poisson *W*-cascades

Let λ be the mean and the variance of the Poisson variable *P*. We consider that the law of $\ln |W|$ is the same as *P* ln $\delta + \gamma$. A straightforward computation leads to

$$\tau(q) = \frac{\lambda(1 - \delta^q) - \gamma q}{\ln 2} - 1$$

and

$$F(\alpha) = \left(\frac{\alpha}{\ln \delta} + \frac{\gamma}{\ln 2 \ln \delta}\right) \left(\ln\left(\frac{\alpha \ln 2 + \gamma}{-\lambda \ln \delta}\right) - 1\right) + 1 - \frac{\lambda}{\ln 2}.$$

In Fig. 3, one realization of a log-Poisson \mathcal{W} -cascade is shown together with the corresponding $\tau(q)$ and $F(\alpha)$ spectra.

D. Computing the $F(\alpha)$ statistical spectrum using the multifractal formalism approach

Let us imagine that we have a large number of numerical signals which correspond to different realizations of the same random function f(x). In order to characterize the self-similar behavior of the underlying cascade process, one could try to compute the $F(\alpha)$ statistical spectrum. In

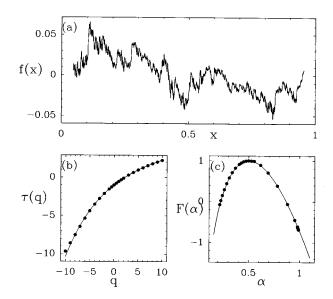


FIG. 3. Log-Poisson \mathcal{W} -cascades. (a) Realization of the random function corresponding to a log-Poisson \mathcal{W} -cascade using the "Daubechies 5" compactly supported orthonormal wavelet basis.⁵⁶ The mean of the Poisson variable *P* is $\lambda = 2$ and the law of $\ln|W|$ is the same as $P \ln \delta + \gamma$ with $\delta = 0.88$ and $\gamma = -0.11$. (b) The $\tau(q)$ spectrum [Eq. (8)] for the \mathcal{W} -cascade illustrated in (a). The data (\bullet) computed using the WTMM method [Eq. (16)] with an order 2 spline analyzing wavelet on 1000 realizations of length 65535 of the \mathcal{W} -cascade, are in perfect agreement with the theoretical prediction (solid line). (c) The $F(\alpha)$ statistical singularity spectrum [Eq. (7)] for the \mathcal{W} -cascade illustrated in (a). The numerical spectrum (\bullet) obtained by Legendre transforming the $\tau(q)$ data in (b) is compared to the theoretical spectrum (solid line).

order to do so, one can use the *wavelet based multifractal formalism* approach^{50–54} which consists of computing a *partition function* $\hat{\mathbb{Z}}_{j}(q)$ corresponding, at each scale 2^{-j} , to the spatial average of the wavelet coefficients to the power q

$$\hat{\mathscr{Z}}_{j}(q) = \sum_{\text{realization }(r)} \sum_{0 \le k < 2^{j}} |c_{j,k}^{(r)}|^{q}.$$
(16)

If the number of realizations is large enough, one can approximate realization averages by probability averages and get

$$\mathcal{Z}_{j}(q) = \sum_{0 \le k < 2^{j}} \mathcal{E}(|c_{j,k}|^{q}) = 2^{j} \mathcal{E}(|c_{j,k}|^{q}).$$
(17)

Since the law of $c_{j,k}$ is the same as the law of $W_1 \dots W_j$, one finally gets

$$\mathcal{Z}_{j}(q) = 2^{j} \mathcal{E}(|W_{1} \dots W_{j}|^{q}) = 2^{j} \mathcal{E}(|W|^{q})^{j}$$

The $\tau(q)$ function [and consequently the $F(\alpha)$ spectrum] is obtained by analyzing the power-law scaling of $\mathcal{Z}_{i}(q)$ along the scales $a_{i}=2^{-j}$

$$\mathcal{Z}_{j}(q) = 2^{j} \mathcal{E}(|W|^{q})^{j} = a_{j}^{-\log_{2} \mathcal{E}(|W|^{q}) - 1} \sim a_{j}^{\tau(q)} \quad a_{j} \to 0,$$
(18)

and

$$F(\alpha) = \inf_{q} (q \alpha - \tau(q)).$$
(19)

As long as the number of realizations is large, this approach leads to very precise estimations of $F(\alpha)$. However, from a practical point of view, we have made a major assumption: We have assumed that the realizations of the wavelet coefficients $\{c_{j,k}\}_{j,k}$ were known. This is clearly not the case since the only way to recover them from the realizations of f is to compute the scalar products of these realizations with the $\psi_{j,k}$'s; but we do not know what the analyzing wavelet ψ is! What happens if we analyze the function f with a different analyzing wavelet ψ^1 ? Indeed, one can show^{55–57} that the new wavelet coefficients $\{c_{j,k}^{(1)}\}$ can be expressed as a linear combination of the old ones

$$c_{j,k}^{(1)} = \sum_{k',j'} K_{\psi,\psi^1}(j-j',k-k')c_{j',k'},$$
(20)

where K_{ψ,ψ^1} is a function that depends on ψ and ψ^1 only. This function basically corresponds to the scalar product of $\psi_{j,k}$ with $\psi_{j',k'}^1$. Let us note that the function K is localized in both variables and, from a numerical point of view, if ψ and ψ^1 are both well localized in Fourier and direct spaces, then the sum in Eq. (20) involves only a few terms. Before showing numerical applications, let us try to understand roughly how this affects the computation of $F(\alpha)$.

Let us note that the $F(\alpha)$ spectrum [and this is true also for any statistical quantity that is based on how the details of f(x) change along scales] is not changed when changing the underlying \mathcal{W} -cascade independently on the scale. Indeed, for instance, if one multiplies each wavelet coefficient $c_{j,k}$ [defined recursively in Eq. (6)] by a random variable $X_{j,k}$ whose law does not depend on j or k, then the power-law behavior of $\mathcal{Z}_{i}(q)$ does not change along the scales

$$\mathcal{Z}_{j}(q) = 2^{j} \mathcal{E}(|c_{j,k}|^{q}) = 2^{j} \mathcal{E}(|W|^{q})^{j} \mathcal{E}(|X|^{q}) \sim a_{j}^{\tau(q)}, \quad a_{j} \rightarrow 0.$$

Actually, this is exactly what happens if one replaces each coefficient $c_{j,k}$ by a linear combination of itself and its "sons" coefficients $c_{j+1,2k}$ and $c_{j+1,2k+1}$

$$c_{j,k}' = \lambda_1 c_{j,k} + \lambda^{(l)} c_{j+1,2k} + \lambda^{(r)} c_{j+1,2k+1}.$$
(21)

Indeed, it is easy to prove that the law of $c'_{j,k}$ is the same as the law of $W_1 \dots W_j(\lambda_1 + \lambda^{(l)}W^{(l)} + \lambda^{(r)}W^{(r)})$ which can be rewritten as $c_{j,k}X_{j,k}$ with $X_{j,k} = \lambda_1 + \lambda^{(l)}W^{(l)} + \lambda^{(r)}W^{(r)}$ (which does not depend on j).

It is somewhat more intricate when one performs a linear combination of the coefficients along the space axis

$$c_{j,k}' = \lambda_1 c_{j,k} + \lambda_2 c_{j,k+1}.$$

$$(22)$$

One can easily prove that, among the 2^j coefficients at the scale 2^{-j} , 2^l have, with their right neighbor, the first common ancestor at a scale 2^{-l} . Thus one can express the new partition function $\mathcal{Z}'_i(q)$ as

$$\mathscr{Z}_{j}'(q) = \sum_{l=0}^{j-1} 2^{l} \mathscr{C}(|W|^{q})^{l} \mathscr{C}(|\lambda_{1}W_{1}^{(1)} \dots W_{j-l}^{(1)} + \lambda_{2}W_{1}^{(2)} \dots W_{j-l}^{(2)}|^{q}),$$
(23)

where the $W_i^{(1)}$ and the $W_i^{(2)}$ are i.i.d. random variables with the same law as W. Let T_l be the *l*th term in the latter sum, i.e.,

$$T_{l} = 2^{l} \mathscr{E}(|W|^{q})^{l} \mathscr{E}(|\lambda_{1}W_{1}^{(1)} \dots W_{j-l}^{(1)} + \lambda_{2}W_{1}^{(2)} \dots W_{j-l}^{(2)}|^{q})$$

Let us note that the last term T_{i-1} behaves as $\mathcal{Z}_i(q)$:

$$2^{j-1}\mathscr{E}(|W^{q}|)^{j-1}\mathscr{E}(|\lambda_{1}W_{1}^{(1)}+\lambda_{2}W_{1}^{(2)}|^{q})\sim C(q)2^{j}\mathscr{E}(|W^{q}|)^{j}=C(q)\mathscr{Z}_{j}(q),$$
(24)

where C(q) does not depend on j. Thus one just needs to get an upperbound to all the other terms

$$\sum_{l=0}^{j-2} T_l \leq \sum_{l=0}^{j-2} 2^l \mathscr{C}(|W|^q)^l \mathscr{C}((|\lambda_1 W_1^{(1)} \dots W_{j-l}^{(1)}| + |\lambda_2 W_1^{(2)} \dots W_{j-l}^{(2)}|)^q),$$

$$\leq C_1(q) \sum_{l=0}^{j-2} 2^l \mathscr{C}(|W|^q)^l \mathscr{C}(|\lambda_1 W_1^{(1)} \dots W_{j-l}^{(1)}|^q + |\lambda_2 W_1^{(2)} \dots W_{j-l}^{(2)}|^q),$$

$$\leq C_{2}(q) \sum_{l=0}^{j-2} 2^{l} \mathcal{E}(|W|^{q})^{l} \mathcal{E}(|W|^{q})^{j-l},$$

$$\leq C_{2}(q) \sum_{l=0}^{j-2} 2^{l} \mathcal{E}(|W|^{q})^{j} = C_{3}(q) 2^{j} \mathcal{E}(|W|^{q})^{j} = C_{3}(q) \mathcal{Z}_{j}(q)$$

where $C_1(q)$, $C_2(q)$ and $C_3(q)$ do not depend on *j*. From this last inequality and from Eq. (24), one deduces that the new partition function $\mathcal{Z}'_i(q)$ [Eq. (23)] behaves as expected

$$\mathscr{Z}_{i}'(q) \sim \mathscr{Z}_{i}(q), \quad j \to +\infty.$$

Thus as for Eq. (21), when one performs the linear combination on the wavelet coefficients corresponding to Eq. (22), the partition function displays exactly the same power-law behavior when the scale goes to 0. Actually, one can easily prove that this result still holds when we combine the two linear combinations (21) and (22).

Proposition 4: Let us consider a given \mathcal{W} -cascade associated to the random variable W [Eq. (6)]. Let $\mathcal{Z}_j(q)$ be the associated partition function defined by Eq. (17) and let $\lambda_1, \lambda_2, \lambda^{(l)}$ and $\lambda^{(r)}$ in **R**. If we redefine the wavelet cascade coefficients $c_{i,k}$ in the following way:

$$c'_{j,k} = \lambda_1 c_{j,k} + \lambda_2 c_{j,k+1} + \lambda^{(l)} c_{j+1,2k} + \lambda^{(r)} c_{j+1,2k+1},$$

then the newly obtained partition function $\mathcal{Z}'_i(q)$ behaves as the first one

$$\mathscr{Z}'_{i}(q) \sim \mathscr{Z}_{i}(q), \quad j \to +\infty.$$

Proof: The proof is straightforward and left to the reader.

We thus expect the multifractal formalism to lead to a good determination of the $F(\alpha)$ statistical spectrum independently of the considered analyzing wavelet. Actually, it is likely to provide a good estimation of the left branch of $F(\alpha)$ (q>0) but not of the right branch which corresponds to negative values of q. Indeed, the linear combination (20) might lead to null wavelet coefficients that would induce instabilities in the computation of $\hat{\mathcal{E}}_j(q)$ [Eq. (16)] for q<0. In order to circumvent these instabilities, one should use the *Wavelet Transform Modulus Maxima* (WTMM) method introduced in Refs. 50–54. It basically consists in computing the partition function only on the *local modulus maxima* of the wavelet transform. Let us recall that the *modulus maxima* $\{x_i(a)\}_i$ of the continuous wavelet transform are defined at each scale a as the position of the local maxima of the absolute value of the wavelet transform.^{80,82} These maxima lie on connected curves called *maxima lines*. The set of all the maxima lines existing at scale a will be denoted $\mathcal{L}(a)$. Then, the WTMM method consists in replacing the partition function $\hat{\mathbb{Z}}_j(q)$ by a new partition function which is stable for all q's in **R**

$$\hat{\mathbb{Z}}_{j}^{(\max)}(q) = \sum_{l_{i} \in \mathscr{Z}(a)} (\sup_{(x,a') \in l_{i}} |T_{\psi^{1}}(x,a')|)^{q}, \quad \forall q \in \mathbf{R},$$

where $T_{\psi^1}(b,a)$ corresponds to the continuous wavelet transform of f(x) at scale *a* and position *b* using the analyzing wavelet ψ^1 .

As shown in Figs. 2 and 3, the WTMM method leads to a very good estimation of the $F(\alpha)$ statistical spectrum whatever the law of W and the analyzing wavelet ψ^1 are.

IV. THE SELF-SIMILARITY KERNEL

The function f(x) associated to a \mathcal{W} -cascade is self-similar in the sense that the details of f at large scales are "similar" to its details at smaller scales up to a normalization factor. Let us look at how this property translates on the laws of the wavelet coefficients. Let P_j be the probability distribution function (p.d.f.) of the coefficients $|c_{j,k}|$ (P_j does not depend on k). Let $P_j^{(\log)}(x)$ be the p.d.f. of $\log |c_j|$

$$P_j^{(\log)}(x) = e^x P_j(e^x).$$

If $j_2 > j_1$ then

$$\log|c_{j_2}| = \log|c_{j_1}| + \log|W_{j_1+1}| + \dots + \log|W_{j_2}|.$$
(25)

This equation can be rewritten as

$$P_{j_2}^{(\log)}(x) = P_{j_1}^{(\log)} * G_{j_1, j_2}(x),$$
(26)

where * denotes the convolution product and $G_{j_1,j_2}(x) = G * \ldots * G$, where G(x) is the p.d.f. of $\log |W|$.^{41,68–72} In the Fourier space, one gets

$$\hat{P}_{j_2}^{(\log)}(p) = \hat{P}_{j_1}^{(\log)}(p)\hat{G}^{s(j_1,j_2)}(p).$$
(27)

In the case of the \mathscr{W} -cascades, $s(j_1, j_2) = j_2 - j_1$ represents the number of steps of the cascade from the scale 2^{-j_1} to the scale 2^{-j_2} . Of course, one cannot pick up any function *s*. It must satisfy the "transitivity" relation

$$s_{j_1,j_3} = s_{j_1,j_2} + s_{j_2,j_3},\tag{28}$$

and the "reflexivity" relation

$$s_{i,i} = 0.$$
 (29)

Using any function *s* that satisfies both Eqs. (28) and (29), relation (27) can be seen as a *first order* self-similarity property that links the details at a scale 2^{-j_2} to the details at a larger scale 2^{-j_1} . The link is made through the self-similarity kernel $G_{j_1,j_2}(x)$ whose Fourier transform is of the form $\hat{G}^{s(j_1,j_2)}$. In the physical space, the kernel relation becomes^{41,68–72,83–87}

$$P_{j_2}(e^x) = \int G_{j_1,j_2}(u) e^{-u} P_{j_1}(e^{x-u}) du.$$
(30)

As we have seen, in the case of \mathcal{W} -cascades, the kernel function $G_{j_1,j_2}(x)$ depends only on $j_2 - j_1$, i.e., only on the logarithm of the ratio of the two corresponding scales 2^{-j_1} and 2^{-j_2} . This can be seen as a "scale-stationarity" property of the self-similarity kernel.³⁸ In the following, a function that satisfies Eq. (27) with $s(j_1,j_2)=j_2-j_1$ will be referred to as a *scale-similar* function.

Let us note that, in the case of scale similar functions, the self-similarity kernel is directly linked to the statistical spectrum obtained by the multifractal formalism [Eq. (19)]. Indeed, the partition function [Eq. (17)] can be rewritten as

$$\mathcal{Z}_{j}(q) = 2^{j} \mathcal{C}(|c_{j,k}|^{q}) = 2^{j} \int e^{qu} P_{j}^{(\log)}(u) du = 2^{j} \hat{P}_{j}^{(\log)}(iq).$$

Using relation (27) in the scale-similar case [i.e., $s(j_1, j_2) = j_2 - j_1$] and relation (18), one gets

$$\mathcal{Z}_{j}(q) = 2^{j} \hat{G}^{-j}(iq) \hat{P}_{0}^{(\log)}(iq) = 2^{j} \hat{G}^{-j}(iq) \mathcal{Z}_{0}(q) \sim 2^{-j\tau(q)}$$

The self-similarity kernel and the $\tau(q)$ spectrum are thus linked by the relation

$$\tau(q) = \log_2 \hat{G}(iq) - 1. \tag{31}$$

Remark: Let us note that if f(x) corresponds to the Brownian motion, the orthogonal wavelet coefficients $\{c_{j,k}\}_{j,k}$ correspond to i.i.d white noises and thus the kernel $G_{j_1,j_2}(u)$ defined by Eq. (30) corresponds to the dirac distribution $\delta(u)$.^{68,69}

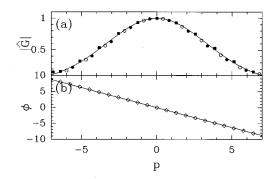


FIG. 4. Numerical computation of the self-similarity kernel of a log-normal \mathscr{W} -cascade with parameters $\mu = -0.37 \ln 2$ and $\sigma^2 = 0.026 \ln 2$. $\hat{G}_{a,a'}(p) = |\hat{G}_{a,a'}| e^{i\Phi_{a,a'}}$ as computed for a/a' = 5, when using the Haar wavelet (\bullet), an order 1 spline wavelet (\bigcirc) and the complex Morlet wavelet (\blacksquare).⁵⁶ (a) $|\hat{G}_{a,a'}|$ vs p; (b) $\Phi_{a,a'}$ vs p. The solid lines correspond to the theoretical predictions given by Eq. (32).

From a numerical point of view, one can compute the kernel of a \mathcal{W} -cascade by computing the wavelet coeffcients $\{c_{j,k}\}_{j,k}$ and the p.d.f. $P_j^{(\log)}$ at two different scales j_1 and j_2 .^{68,69} Then, from Eq. (27), $\hat{G}_{j_1,j_2}(p) = \hat{P}_{j_2}^{(\log)}(p)/\hat{P}_{j_1}^{(\log)}(p)$, i.e., the self-similarity kernel is obtained by performing the deconvolution of $P_{j_2}^{(\log)}$ by $P_{j_1}^{(\log)}$. As pointed out in the remark just below, this deconvolution requires some special care in order to avoid numerical instabilities.^{68,69}

Remark: In order to compute \hat{G} , one has to perform a deconvolution. The deconvolution is performed in the Fourier space and thus consists basically in dividing $\hat{P}_{j_2}^{(\log)}$ by $\hat{P}_{j_1}^{(\log)}$. This division is unstable in the neighborhood of the (high) frequencies p for which $\hat{P}_{j_1}^{(\log)}(p) \approx 0$. The smaller the support of $P_{j_1}^{(\log)}$, the slower the decay of $\hat{P}_{j_1}^{(\log)}$ and thus the more stable the deconvolution. In order to decrease the support of $P_{j_1}^{(\log)}$, one could compute the p.d.f. $P_j^{(\log),(\max)}$ of the logarithm of the values of the modulus maxima of the continuous wavelet transform instead of computing the p.d.f. $P_j^{(\log)}$ of the logarithm of the orthogonal wavelet coefficients. Since, in the case of deterministic self-similar signals, the self-similarity properties are captured by the modulus maxima, ^{53,54,88} it is likely that, in the stochastic case, the self-similarity relation (26) still holds if $P_j^{(\log)}$ is replaced $P_j^{(\log),(\max)}$. Actually, from a numerical point of view, one can check⁶⁸⁻⁷⁰ that it does hold with a very good precision for any scale a and not only for the dyadic scales $a_j = 2^{-j}$. Since the support of $P_a^{(\log),(\max)}$ is much smaller than the one of $P_a^{(\log)}$, it gives a much more stable numerical method for performing the deconvolution and thus for computing the kernel $G_{a,a'}$.

Figures 4 and 5 report the results of the numerical computation of the self-similarity kernel of log-normal \mathcal{W} -cascades when using different analyzing wavelets ψ .^{68–70} For the same reasons as

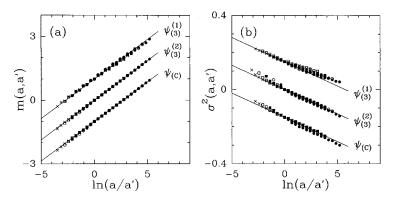


FIG. 5. Numerical computation of the scale dependence of the self-similarity kernel $\hat{G}_{a,a'}(p)$ of the log-normal \mathscr{W} -cascade studied in Fig. 4. (a) $m(a,a') = \partial \operatorname{Im}(\hat{G}_{a,a'})/\partial p|_{p=0}$ vs $\ln(a/a')$; (b) $\sigma^2(a,a') = -\partial^2(\ln|\hat{G}_{a,a'}|)/\partial p^2|_{p=0}$ vs $\ln(a/a')$. The symbols correspond to the following values of the reference scale $a' = 2^5 (\bullet)$, $2^6 (\bigcirc)$, $2^7 (\bullet)$, $2^8 (\Box)$, $2^9 (\times)$ and $2^{10} (\triangle)$. The solid lines correspond to the theoretical predictions given by Eq. (33).

the ones we previously mentioned when estimating the $F(\alpha)$ statistical spectrum, since \hat{G} depends only on $\tau(q)$ [Eq. (31)], its estimation should not depend upon the choice of ψ . This is clearly verified in the numerical simulations reported in Figs. 4 and 5. Moreover, the data shown in Fig. 4 are in remarkable agreement with the theoretical shape of a log-normal kernel

$$\hat{G}_{a,a'}(p) = e^{ipm(a,a') - p^2 \sigma^2(a,a')/2},$$
(32)

where

$$\begin{cases} m(a,a') = \mu \ln(a/a'), \\ \sigma^2(a,a') = -\sigma^2 \ln(a/a'). \end{cases}$$
(33)

For values of $|p| \leq 7$, one does not see in the numerical data any significant departure from the Gaussian behavior of the kernel modulus $|G_{a,a'}|$, as well as from the linear behavior of its phase $\Phi_{a,a'}$.

As far as the scale dependence of the self-similarity kernel is concerned, we have plotted in Fig. 5, $m(a,a') = \partial \operatorname{Im}(\hat{G}_{a,a'})/\partial p|_{p=0}$ and $\sigma^2(a,a') = -\partial^2(\ln|\hat{G}_{a,a'}|)/\partial p^2|_{p=0}$ as functions of $\ln(a/a')$. One can see that, for different values of the reference scale a', all the points obtained when varying the scale a fall on a unique straight line which matches perfectly the theoretical predictions [Eq. (33)] and confirms the scale-similarity of the log-normal \mathcal{W} -cascade under study.

V. CORRELATION FUNCTIONS IN *W*-CASCADES

The tree structure of a \mathcal{W} -cascade induces correlations between different details of the corresponding function f(x).^{73,88,89} These correlations can be characterized by computing the correlation between two wavelet coefficients at an arbitrary scale $a=2^{-j}$ and at a distance $\Delta x = 2^{-j}\Delta k$. Since the wavelet coefficients $\{c_{j,k}\}_k$ at a given scale 2^{-j} are not stationary in k, we will compute an "averaged version" of the correlation function:⁷³

Proposition 5: Let us consider a given \mathcal{W} -cascade associated with the random variable W [Eq. (6)]. Let $a_j = 2^{-j}$ and $\Delta x_{j,\Delta k} = 2^{-j} \Delta k$. If we define $C(\Delta x_{j,\Delta k}, a_j)$ as the correlation function

$$C(\Delta x_{j,\Delta k}, a_j) = \frac{1}{2^j} \sum_{k=0}^{k<2^j - \Delta k} \text{Cov}(\log|c_{j,k}|, \log|c_{j,k+\Delta k}|),$$
(34)

where Cov stands for the covariance. Then

$$C(\Delta x_{j,2^p}, a_j) = \sigma^2(j - p - 2 + 2^{p-j+1}), \quad \forall p < j,$$

where σ^2 is the variance of $\log |W|$.

Proof: By definition one has

$$C(\Delta x_{j,2^p}, a_j) = \frac{1}{2^j} \sum_{k=0}^{k < 2^j - 2^p} \operatorname{Cov}(\log |c_{j,k}|, \log |c_{j,k+2^p}|).$$

Let us fix k and set $k_1 = k$, $k_2 = k + \Delta k$. Let us suppose that the last common ancestor (on the binary tree of the \mathcal{W} -cascade) of c_{j,k_1} and c_{j,k_2} is at scale $2^{-d(j,k_1,k_2)}$ [in the following $d(j,k_1,k_2)$ will be referred to as the \mathcal{W} -distance between the two wavelet coefficients]. Then, one can write

$$|c_{j,k_1}| = |W_1| \dots |W_{d(j,k_1,k_2)}||W_{d(j,k_1,k_2)+1}^{(1)}| \dots |W_j|^{(1)},$$

and

$$|c_{j,k_2}| = |W_1| \dots |W_{d(j,k_1,k_2)}||W_{d(j,k_1,k_2)+1}^{(2)}| \dots |W_j|^{(2)},$$

where all the W_i , $W_i^{(1)}$ and $W_i^{(2)}$ are i.i.d. random variables with the same law as W. Then their covariance is

$$\operatorname{Cov}(c_{j,k_1}, c_{j,k_2}) = \sum_{i=1}^{i=d(j,k_1,k_2)} \operatorname{Cov}(\log|W_i|, \log|W_i|) = \sigma^2 d(j,k_1,k_2),$$

where σ^2 is the variance of $\log |W|$. Then

$$C(\Delta x_{j,2^p}, a_j) = 2^{-j} \sigma^2 \sum_{d=0}^{d=j-1} N_{j,2^p}(d) d,$$
(35)

where $N_{j,2^p}(d)$ is the number of wavelet coefficients $c_{j,k}$ $(0 \le k \le 2^j - 2^p)$ such that $c_{j,k}$ and $c_{j,k+2^p}$ are at a \mathcal{W} -distance d. It is clear that $N_{j,2^p}(d) = 0$ for $d \ge j-p$. Moreover, one can easily show that

$$\forall d < j-p, N_{j,2^p}(d) = 2^p N_{j-p,1}(d).$$

Since $N_{i,1}(d) = 2^d$, Eq. (35) becomes

$$C(\Delta x_{j,2^{p}}, a_{j}) = 2^{-j} \sigma^{2} \sum_{d=0}^{d=j-p-1} 2^{p} N_{j-2^{p},1}(d) d,$$

$$= 2^{p-j} \sigma^{2} \sum_{d=0}^{d=j-p-1} 2^{d} d,$$

$$= 2^{p-j} \sigma^{2} 2((j-p)2^{j-p-1}-2^{j-p}+1),$$

$$= \sigma^{2}(j-p-2+2^{p-j+1}).$$

From this Proposition, one easily deduces the asymptotic behavior of the correlation function: 73

Corollary 3: When Δx is small $(a < \Delta x \ll 1)$, the correlation function $C(\Delta x, a)$ [Eq. (34)] of a \mathcal{W} -cascade behaves as a logarithm function

$$C(\Delta x, a) = -\sigma^2 \log_2(\Delta x) + o(\Delta x).$$
(36)

Thus, asymptotically, the correlation function does not depend on the scale *a*. From a numerical point of view, the cascade is constructed from the scale 1 (j=0) down to a small scale (corresponding to the sampling rate of the numerical signal) 2^{-J} . If, on the contrary, we consider that the sampling rate is 1, then the signal has a total size $L=2^J$. Increasing J amounts in building a signal longer. The last corollary means that⁷³

$$C(\Delta x, a) \sim \sigma^2 \log_2(L/\Delta x), \tag{37}$$

when $a < \Delta x \ll L$.

Using the same kind of computations, one gets that the "two-scale" correlation function $C(\Delta x, a, a')$ between the coefficients at scale *a* and the coefficients at scale *a'* actually follows the same law as $C(\Delta x, a)$ as long as Δx is greater than the supremum of *a* and *a'*⁷³

$$C(\Delta x, a, a') \sim \sigma^2 \log_2(L/\Delta x), \tag{38}$$

when $\sup(a,a') \leq \Delta x \ll L$.

All these results are illustrated in Fig. 6 in the case of a log-normal \mathcal{W} -cascade. As seen in Figs. 6(a) and 6(b), the numerical computation of both the "one-scale" $C(\Delta x, a)$ and the "two-scale" $C(\Delta x, a, a')$ correlation functions are in very good agreement with the theoretical predictions given by Eqs. (37) and (38).

Remark: By the same kind of arguments as the ones used in Sec. III, one expects Eqs. (37) and (38) to hold even when computing the correlation functions using an analyzing wavelet ψ^1 which is different from the wavelet ψ used to build the \mathcal{W} -cascade.

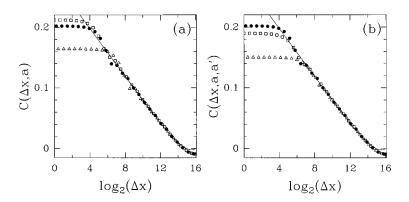


FIG. 6. Numerical computation of the wavelet coefficient correlation functions of a log-normal \mathcal{W} -cascade with variance $\sigma^2 = 0.03$. (a) "One-scale" correlation functions $C(\Delta x, a)$ for a = 4 (\Box), 16 (\bullet) and 64 (Δ). (b) "Two-scale" correlation functions $C(\Delta x, a, a')$ for a = a' = 16 (\bullet), a = 4, a' = 16 (\Box) and a = 16, a' = 64 (Δ). The data in (a) and (b) are in perfect agreement with the theoretical logarithm dependence (solid lines) given by Eqs. (37) and (38) (L = 2048).

VI. CONCLUSION

To summarize, we have presented a first theoretical step towards a rigorous mathematical treatment of random cascading processes on the dyadic tree of their orthogonal wavelet coefficients. We have elaborated on the convergence of these *W*-cascades and discussed the regularity of the limiting random functions by studying the support of their singularity spectra. We have shown mathematically and checked numerically on various computer synthetized signals, that very different statistical quantities such as the statistical spectrum, the self-similarity kernel and the correlation functions can be extracted directly from the fractal function using its wavelet decomposition (orthogonal, continuous or its associated modulus maxima) with an arbitrary analyzing wavelet. This mathematical study actually provides algorithms that are readily applicable to experimental situations. Recent applications of our methodology in the context of fully-developed turbulence^{69,70,73} have revealed the existence of a (nonscale invariant) log-normal cascading process underlying the turbulent velocity fluctuations. More surprising are the results of a similar investigation of financial time series.⁹⁰ Underlying the fluctuations of the volatility (standard deviation) of the price variations, there exists a causal information cascade from large to small time scales that can be visualized with the wavelet representation. Let us emphasize that the fact that variations of prices over a one month scale influence in the future the daily price variations, is likely to be extraordinarily rich in consequences and this, not only for the fundamental understanding of the nature of financial markets, but also (and maybe more important) for practical applications. Indeed, the nature of the correlations across scales that are implied by this causal cascade has profound implications on the market risk, a problem of utmost concern for all financial institutions as well as individuals. These preliminary results are very promising as far as further experimental investigations of multiplicative cascade processes are concerned. There is no doubt in our minds that similar wavelet-based statistical analysis will lead to significant progress in fields other than hydrodynamic turbulence and finance.

ACKNOWLEDGMENTS

We are very grateful to S. Manneville and S. G. Roux for interesting discussions and technical assistance.

APPENDIX A: PROOF OF LEMMA 1

We want to prove the following lemma (Sec. III A)

Lemma 1: Let us consider the wavelet coefficients $\{c_{\phi}, \{c_{j,k}\}_{j,k}\}$ of a given \mathcal{W} -cascade associated to the random variable W [Eq. (6)]. Let $m_j = \max_k |c_{j,k}|$ $(m_0 = 1)$ and Q_j^{α} the subset of the probability space Ω

$$Q_i^{\alpha} = \{ \omega \in \Omega, m_i > 2^{-j\alpha} \}.$$

Let us set $q_i^{\alpha} = \operatorname{Prob}\{Q_i^{\alpha}\}$ and

$$p_i^{\alpha} = \operatorname{Prob}\{|W_1 \dots W_j| > 2^{-j\alpha}\},\$$

where the W_i are i.i.d random variables with the same law as W. Then

$$q_j^{\alpha} \leq 2^j p_j^{\alpha}$$
.

Proof: By decomposing the binary tree into two binary subtrees, we obtain

$$\begin{split} q_{j}^{\alpha} &= \operatorname{Prob}\{m_{j} > 2^{-j\alpha}\}, \\ &= 1 - \operatorname{Prob}\{m_{j} \le 2^{-j\alpha}\}, \\ &= 1 - \operatorname{Prob}\{m_{j-1}^{(l)} | W^{(l)} | \le 2^{-j\alpha}, \text{ and } m_{j-1}^{(r)} | W^{(r)} | \le 2^{-j\alpha}\}, \end{split}$$

where $W^{(l)}$ and $W^{(r)}$ are i.i.d. random variables with the same law as W and where $m_{j-1}^{(l)}$ and $m_{j-1}^{(r)}$ are i.i.d. random variables (independent from $W^{(l)}$ and $W^{(r)}$) with the same law as m_{j-1} . Since all the involved variables are independent, we get

$$q_i^{\alpha} = 1 - \operatorname{Prob}\{|W_1| m_{i-1} \leq 2^{-j\alpha}\}^2,$$

where W_1 is a random variable (independent from m_{j-1}) with the same law as W. By again decomposing each subtree into two subtrees, we get

$$q_j^{\alpha} = 1 - \operatorname{Prob}\{|W_1|m_{j-2}^{(l)}|W^{(l)}| \le 2^{-j\alpha} \text{ and } |W_1|m_{j-2}^{(r)}|W^{(r)}| \le 2^{-j\alpha}\}^2,$$

with the same notations as before. This time, since the same variable W_1 appears on both sides of the "and," we cannot just split the two terms on each side of the "and" and keep the equality with q_j^{α} . Actually one can easily prove that for any independent random variables X_0 , X_1 , and Y, if X_0 and X_1 have the same law then

$$\operatorname{Prob}\{X_0 Y \leq a \text{ and } X_1 Y \leq a\} \geq \operatorname{Prob}\{XY \leq a\}^2.$$

By using this result, one easily gets from the last expression of q_i^{α}

$$q_i^{\alpha} \leq 1 - \operatorname{Prob}\{|W_1||W_2|m_{j-2} \leq 2^{-j\alpha}\}^4,$$

where W_2 is a random variable (independent from m_{j-2} and W_1) with the same law as W. By decomposing recursively each subtree into two subtrees and by using the fact that $m_0=1$, one finally obtains

$$q_j^{\alpha} \leq 1 - \operatorname{Prob}\{|W_1 W_2 \dots W_j| \leq 2^{-j\alpha}\}^{2^j}.$$

Since $p_i^{\alpha} = 1 - \operatorname{Prob}\{|W_1 W_2 \dots W_j| \le 2^{-j\alpha}\}$, one gets

$$q_i^{\alpha} \leq 1 - (1 - p_i^{\alpha})^{2^j}$$

Moreover, since $p_j^{\alpha} \leq 1$ and $j \geq 0$, we have $(1 - p_j^{\alpha})^{2^j} \geq 1 - 2^j p_j^{\alpha}$ and therefore

$$q_i^{\alpha} \leq 2^j p_i^{\alpha}$$
.

APPENDIX B: PROOF OF LEMMA 2

We want to prove the following lemma (Sec. III A)

Lemma 2: (Same notations as in Lemma 1) If $\mathcal{E}(\log_2|W|) < +\infty$ then for all $\alpha < -\mathcal{E}(\log_2|W|)$, for all $\epsilon > 0$, there exists J > 0 such that for all j > J

$$p_i^{\alpha} \leq e^{j\epsilon} 2^{j(F(\alpha)-1)}$$

where $F(\alpha)$ is defined as the Legendre transform of the function $\tau(q)$

$$F(\alpha) = \inf_{q} (q\alpha - \tau(q)),$$

and where $\tau(q)$ is defined as

$$\tau(q) = -\log_2 \mathscr{E}(|W|^q) - 1.$$

Moreover, $F(\alpha)$ is a concave function, such that $F(-\mathcal{E}(\log_2|W|))=1$ and which is increasing on $]-\infty, -\mathcal{E}(\log_2|W|)]$ and decreasing on $[-\mathcal{E}(\log_2|W|), +\infty[$.

Proof: Since $\alpha < -\mathcal{E}(\log_2 |W|) \neq -\infty$, one has the following large deviation property:⁷⁶

$$\limsup_{j \to \infty} \frac{1}{j} \ln p_j^{\alpha} \le -\Phi(-\alpha), \tag{B1}$$

where Φ is the Cramér transform of $\log_2|W|$, i.e.,

$$\Phi(\alpha) = \sup_{q} (q \alpha - L(q)),$$

with

$$L(q) = \ln \mathscr{E}(e^{q \log_2 W}) = \ln \mathscr{E}(|W|^{q/\ln 2})$$

Equation (B1) is equivalent to

$$\forall \epsilon > 0, \quad \exists J, \quad \forall j > J, \quad \frac{1}{j} \ln p_j^{\alpha} < -\Phi(-\alpha) + \epsilon,$$

which can be rewritten as

$$p_j^{\alpha} < e^{j\epsilon} e^{-j\Phi(-\alpha)}. \tag{B2}$$

Since $L(q) = -(\tau(q/\ln 2) + 1) \ln 2$, we get

$$-\Phi(-\alpha) = -\sup_{q}(-q\alpha - L(q)),$$

$$= -\sup_{q}(-q\alpha + (\tau(q/\ln 2) + 1)\ln 2),$$

$$= (\inf_{q}(q\alpha - \tau(q)) - 1)\ln 2,$$

$$= (F(\alpha) - 1)\ln 2.$$

By replacing this expression in (B2), we get

$$p_j^{\alpha} \leq e^{j\epsilon} 2^{j(F(\alpha)-1)}.$$

Moreover, the Cramér transform $\Phi(\alpha)$ is a convex function such that $\Phi(\mathscr{E}(\log_2|W|))=0$ and which is decreasing on $]-\infty, \mathscr{E}(\log_2|W|)]$ and increasing on $[\mathscr{E}(\log_2|W|), +\infty[$. Thus, since $F(\alpha) = 1 - \Phi(-\alpha)/\ln 2$, $F(\alpha)$ is a concave function such that $F(-\mathscr{E}(\log_2|W|))=1$ and which is increasing on $]-\infty, -\mathscr{E}(\log_2|W|)]$ and decreasing on $[-\mathscr{E}(\log_2|W|), +\infty[$.

⁴J. Feder, *Fractals* (Pergamon, New York, 1988).

¹B. B. Mandelbrot, *Fractals: Form, Chance and Dimension* (Freeman, San Francisco, 1977); *The Fractal Geometry of Nature* (Freeman, San Francisco, 1982).

²T. C. Halsey, M. H. Jensen, L. P. Kadanoff, I. Procaccia, and B. I. Shraiman, Phys. Rev. A 33, 1141 (1986).

³G. Paladin and A. Vulpiani, Phys. Rep. **156**, 148 (1987).

⁵T. Vicsek, *Fractal Growth Phenomena* (World Scientific, Singapore, 1989).

⁶ Fractals in Physics, Essays in honor of B. B. Mandelbrot, edited by A. Aharony and J. Feder, Physica D 38 (North-Holland, Amsterdam, 1989).

⁷B. J. West, *Fractal Physiology and Chaos in Medicine* (World Scientific, Singapore, 1990).

⁸ Fractals and Disordered Systems, edited by A. Bunde and S. Havlin (Springer-Verlag, Berlin, 1991).

- ⁹H. E. Stanley, S. V. Buldyrev, A. Goldberger, S. Havlin, S. M. Ossadnik, C. K. Peng, and M. Simmons, Fractals 1, 283 (1993).
- ¹⁰ Fractals in Natural Sciences, edited by T. Vicsek, M. Shlesinger, and M. Matsushita (World Scientific, Singapore, 1994).
- ¹¹B. J. West and W. Deering, Phys. Rep. 254, 1 (1994).
- ¹² Fractals in Geoscience and Remote Sensing, edited by G. G. Wilkinson, I. Kanellopoulos, and J. Mégier, Images Understanding Research Series, Vol. 1 (ECSC-EC-EAEC, Brussels, Luxemburg, 1995).
- ¹³U. Frisch, *Turbulence* (Cambridge University Press, Cambridge, 1995).
- ¹⁴R. Benzi, G. Paladin, G. Parisi, and A. Vulpiani, J. Phys. A 17, 3521 (1984).
- ¹⁵E. B. Vul, Ya. G. Sinai, and K. M. Khanin, Usp. Mat. Nauk. **39**, 3 (1984) [J. Russ. Math. Surv. **39**, 1 (1984)].
- ¹⁶R. Badii, Thesis, University of Zurich, 1987.
- ¹⁷P. Collet, J. Lebowitz, and A. Porzio, J. Stat. Phys. 47, 609 (1987).
- ¹⁸M. J. Feigenbaum, J. Stat. Phys. 46, 919,925 (1987).
- ¹⁹M. H. Jensen, L. P. Kadanoff, and I. Procaccia, Phys. Rev. A 36, 1409 (1987).
- ²⁰B. B. Mandelbrot, Fractals and Multifractals: Noise, Turbulence and Galaxies, Selecta, Vol. 1 (Springer, New York, 1989).
- ²¹D. Rand, Ergod. Th. Dyn. Sys. 9, 527 (1989).
- ²²Ya. G. Sinai, J. Russ. Math. Surveys 27, 21 (1972).
- ²³R. Bowen, Lect. Notes Math. 470, 1 (1975).
- ²⁴D. Ruelle, *Thermodynamic Formalism* (Addison-Wesley, Reading, 1978).
- ²⁵P. Grassberger, R. Badii, and A. Politi, J. Stat. Phys. 51, 135 (1988).
- ²⁶T. Bohr and T. Tèl, in *Direction in Chaos*, Vol. 2, edited by B. L. Hao (World Scientific, Singapore, 1988), p. 194.
- ²⁷ H. G. E. Hentschel, Phys. Rev. E 50, 243 (1994).
- ²⁸S. F. Edwards and P. W. Anderson, J. Phys. F 5, 965 (1975).
- ²⁹C. Meneveau and K. R. Sreenivasan, J. Fluid Mech. 224, 429 (1991).
- ³⁰B. B. Mandelbrot, J. Fluid Mech. 62, 331 (1974).
- ³¹L. Richardson, Proc. R. Soc. London, Ser. A **110**, 709 (1926).
- ³²A. N. Kolmogrov, C. R. Acad. Sci. USSR **30**, 301 (1941).
- ³³A. N. Kolmogorov, J. Fluid Mech. **13**, 82 (1962).
- ³⁴A. M. Obukhov, J. Fluid Mech. **13**, 77 (1962).
- ³⁵D. Schertzer and S. Lovejoy, J. Geophys. Res. 92, 9693 (1987).
- ³⁶S. Kida, J. Phys. Soc. Jpn. 60, 5 (1990).
- ³⁷D. Schertzer, S. Lovejoy, F. Schmitt, Y. Chigirinskaya, and D. Marsan, Fractals 5, 427 (1997).
- ³⁸E. A. Novikov, Physica A 2, 814 (1990); Phys. Rev. E 50, 3303 (1995).
- ³⁹Z. S. She and E. C. Waymire, Phys. Rev. Lett. **74**, 262 (1995).
- ⁴⁰B. Dubrulle, Phys. Rev. Lett. **73**, 959 (1994); J. Phys. II **6**, 1825 (1996).
- ⁴¹B. Castaing and B. Dubrulle, J. Phys. II 5, 895 (1995).
- ⁴²Z. S. She and E. Leveque, Phys. Rev. Lett. **72**, 336 (1994).
- ⁴³D. Sornette, in *Scale Invariance and Beyond*, edited by B. Dubrulle, F. Graner, and D. Sornette (EDP Sciences, Les Ulis, 1997), pp. 235.
- ⁴⁴B. B. Mandelbrot, C. R. Acad. Sci. Paris Ser. A **278**, 289,355 (1974).
- ⁴⁵J. P. Kahane and J. Peyrière, Adv. Math. 22, 131 (1976).
- ⁴⁷ Turbulence: A Tentative Dictionary, edited by P. Tabeling and O. Cardoso (Plenum, New York, 1995).
- ⁴⁸A. S. Monin and A. M. Yaglom, *Statistical Fluid Mechanics*, Vol. II (MIT Press, Cambridge, MA, 1975).
- ⁴⁹U. Frisch and G. Parisi, in Proc. of Int. School on Turbulence and Predictability in Geophysical Fluid Dynamics and Climate Dynamics, edited by M. Ghil, R. Benzi, and G. Parisi (North-Holland, Amsterdam, 1985), p. 84.
- ⁵⁰ J. F. Muzy, E. Bacry, and A. Arneodo, Phys. Rev. E 47, 875 (1993).
- ⁵¹J. F. Muzy, E. Bacry, and A. Arneodo, Phys. Rev. Lett. 67, 3515 (1991).
- ⁵²E. Bacry, J. F. Muzy, and A. Arneodo, J. Stat. Phys. 70, 635 (1993).
- ⁵³J. F. Muzy, E. Bacry, and A. Arneodo, Int. J. Bifurcation Chaos 4, 245 (1994).
- ⁵⁴A. Arneodo, E. Bacry, and J. F. Muzy, Physica A **213**, 232 (1994).
- ⁵⁵Y. Meyer, Ondelettes (Herman, Paris, 1990).
- ⁵⁶I. Daubechies, *Ten Lectures on Wavelets* (S.I.A.M., Philadelphia, 1992).
- ⁵⁷S. Mallat, A Wavelet Tour in Signal Processing (Academic Press, New York, 1998).
- ⁵⁸S. Jaffard, "Multifractal formalism for functions, Parts I and II," SIAM J. Math. Analysis (1997), to appear.
- ⁵⁹A. Arneodo, E. Bacry, and J. F. Muzy, Phys. Rev. Lett. 74, 4823 (1995).
- ⁶⁰A. Arneodo, E. Bacry, S. Jaffard, and J. F. Muzy, J. Stat. Phys. 87, 179 (1997).
- ⁶¹A. Arneodo, E. Bacry, S. Jaffard, and J. F. Muzy, "Singularity spectrum of multifractal functions involving oscillating singularities," J. of Fourier Analysis and Applications (1997), to appear.
- ⁶²A. Marshak, A. Davis, R. Cahalan, and W. Wiscombe, Phys. Rev. E 49, 55 (1994).
- 63 A. L. Barabási and T. Vicsek, Phys. Rev. A 44, 2730 (1991).
- ⁶⁴J. Eggers and S. Grossmann, Phys. Rev. A 45, 2360 (1992).
- ⁶⁵J. A. C. Humphrey, C. A. Schuler, and B. Rubinski, Fluid Dyn. Res. 9, 81 (1992).
- ⁶⁶A. Juneja, D. P. Lathrop, K. R. Sreenivasan, and G. Stolovitzky, Phys. Rev. E 49, 5179 (1994).
- ⁶⁷R. Benzi, L. Biferale, A. Crisanti, G. Paladin, M. Vergassola, and A. Vulpiani, Physica D 65, 352 (1993).
- ⁶⁸S. G. Roux, Thesis, University of Aix-Marseille II, 1996.
- ⁶⁹A. Arneodo, J. F. Muzy, and S. G. Roux, J. Phys. II 7, 363 (1997).
- ⁷⁰A. Arneodo, S. Manneville, and J. F. Muzy, Eur. Phys. J. B **1**, 129 (1998).
- ⁷¹B. Castaing, Y. Gagne, and E. J. Hopfinger, Physica D 46, 177 (1990).

⁴⁶G. M. Molchan, Commun. Math. Phys. **179**, 681 (1996).

- ⁷²B. Castaing, in *Scale Invariance and Beyond*, edited by B. Dubrulle, F. Graner, and D. Sornette (EDP Sciences, Les Ulis, 1997), p. 225.
- ⁷³A. Arneodo, E. Bacry, S. Manneville, and J. F. Muzy, Phys. Rev. Lett. **80**, 708 (1998).
- ⁷⁴V. Perrier, Ph.D. thesis, University of Paris VI, 1991.
- ⁷⁵ M. Basseville, A. Benveniste, K. C. Chou, S. A. Golden, R. Nikoukhah, and A. S. Willsky, IEEE Trans. Inf. Theory 38, 766 (1992).
- ⁷⁶D. W. Strook, An Introduction to the Theory of Large Deviations (Springer-Verlag, Berlin, 1984).
- ⁷⁷Y. Meyer, Wavelet and Operators, Advanced Mathematics (Cambridge University Press, Cambridge, 1992).
- ⁷⁸S. Jaffard, C.R. Acad. Sci. Paris **308**, serie I, 79 (1989); serie I, 19 (1992).
- ⁷⁹ M. Holschneider and P. Tchamitchian, in *Les Ondelettes*, edited by P. G. Lemarié (Springer-Verlag, Berlin, 1990), p. 102.
- ⁸⁰S. Mallat and W. L. Hwang, IEEE Trans. Inf. Theory **38**, 617 (1992).
- ⁸¹S. Jaffard and Y. Meyer, Memoirs of the American Mathematical Society, no. 587, Vol. 123 (Sept. 1996).
- ⁸²S. Mallat and S. Zhong, IEEE Trans. Pattern. Anal. Mach. Intell. 14, 710 (1992).
- ⁸³B. Castaing, Y. Gagne, and M. Marchand, Physica D 68, 387 (1993).
- ⁸⁴A. Naert, L. Puech, B. Chabaud, J. Peinke, B. Castaing, and B. Hebral, J. Phys. II 4, 215 (1994).
- ⁸⁵B. Chabaud, A. Naert, J. Peinke, F. Chillà, B. Castaing, and B. Hebral, Phys. Rev. Lett. 73, 3227 (1994).
- ⁸⁶B. Castaing, J. Phys. II 6, 105 (1996).
- ⁸⁷F. Chillà, J. Peinke, and B. Castaing, J. Phys. II 6, 455 (1996).
- ⁸⁸M. Greiner, J. Giesemann, P. Lipa, and P. Carruthers, Z. Phys. C 69, 305 (1996).
- ⁸⁹M. Greiner, J. Giesemann, and P. Lipa, Phys. Rev. E 56, 4263 (1997).
- ⁹⁰A. Arneodo, J.F. Muzy, and D. Sornette, Eur. Phys. J. B 2, 277 (1998).