

# Honeycomb geometry: Rigid motions on the hexagonal grid

Kacper Pluta, Pascal Romon, Yukiko Kenmochi, Nicolas Passat

# ▶ To cite this version:

Kacper Pluta, Pascal Romon, Yukiko Kenmochi, Nicolas Passat. Honeycomb geometry: Rigid motions on the hexagonal grid. Discrete Geometry for Computer Imagery (DGCI), 2017, Vienne, Austria. pp.33-45, 10.1007/978-3-319-66272-5\_4. hal-01497608v2

# HAL Id: hal-01497608 https://hal.science/hal-01497608v2

Submitted on 30 Nov 2017

**HAL** is a multi-disciplinary open access archive for the deposit and dissemination of scientific research documents, whether they are published or not. The documents may come from teaching and research institutions in France or abroad, or from public or private research centers.

L'archive ouverte pluridisciplinaire **HAL**, est destinée au dépôt et à la diffusion de documents scientifiques de niveau recherche, publiés ou non, émanant des établissements d'enseignement et de recherche français ou étrangers, des laboratoires publics ou privés.

# Honeycomb geometry: Rigid motions on the hexagonal grid

Kacper Pluta<sup>1</sup>, Pascal Romon<sup>2</sup>, Yukiko Kenmochi<sup>3</sup>, and Nicolas Passat<sup>4</sup>

<sup>1</sup> LIGM (UMR 8049), LAMA (UMR 8050), UPEM, UPEC, CNRS, Université Paris-Est, Marne-la-Vallée, France

kacper.pluta@univ-paris-est.fr

<sup>2</sup> LAMA (UMR 8050), UPEM, UPEC, CNRS, Université Paris-Est, Marne-la-Vallée, France pascal.romon@u-pem.fr

<sup>3</sup> LIGM (UMR 8049), UPEM, CNRS, ESIEE Paris, ENPC, Université Paris-Est, Marne-la-Vallée, France yukiko.kenmochi@esiee.fr

<sup>4</sup> CReSTIC, Université de Reims Champagne-Ardenne, Reims, France nicolas.passat@univ-reims.fr

Abstract. Euclidean rotations in  $\mathbb{R}^2$  are bijective and isometric maps, but they generally lose these properties when digitized in discrete spaces. In particular, the topological and geometric defects of digitized rigid motions on the square grid have been studied. This problem is related to the incompatibility between the square grid and rotations; in general, one has to accept either relatively high loss of information or non-exactness of the applied digitized rigid motion. Motivated by these facts, we study digitized rigid motions on the hexagonal grid—previously proposed for the square grid and known as neighborhood motion maps. This allows us to study non-injective digitized rigid motions on the hexagonal grid and to compare the loss of information between digitized rigid motions defined on the two grids.

## 1 Introduction

Rigid motions on  $\mathbb{R}^2$  are fundamental transformations in 2D image processing. They are isometric and bijective. Nevertheless, digitized rigid motions are, in general, non-bijective. Despite many efforts during the last twenty years, the topological and geometric defects of digitized rigid motions on the square grid are still not fully understood. According to Nouvel and Rémila, this problem is not related to a limitation of arithmetic precision, but arises as a deep incompatibility between the square grid and rotations [1].

Pioneering contributions to two-dimensional digital geometry in the square grid were made in 1970s (see [2,3] for a survey). The main reason for taking this Cartesian approach was that objects defined on the square grid are easy to address in the computer memory, as well as image acquisition devices, whose sensors are generally organized on square grids. Moreover, the square grid has a direct extension to higher dimensions. However, such a Cartesian framework suffers from fundamental topological problems and therefore one has to choose different connectivity relations for objects of interest and their complements [2], or use a cell-complex framework [4], for example.

On the contrary, the regular hexagonal grid (called hereafter the hexagonal grid) suffers less from these problems since it possesses the following properties: *equidistant neighbors* – each hexagon has six equidistant neighbors; *uniform connectivity* – there is only one type of connectivity [5,6]. However, operations such as a sampling of continuous signals with the hexagonal grids are often computationally more expensive than ones defined on the square grid. Indeed, a digitization operator on the square grid can be defined by a rounding function, while there is no such counterpart on the hexagonal grid. Nevertheless, a practically useful digitization operator on a hexagonal grid has been proposed by Her [7].

Motivated by aforementioned issues, we study the differences between digitized rigid motions defined on both types of grids. To understand these differences, we establish a framework for studying digitized rigid motions on the hexagonal grid at a local scale. Our approach is an extension to the hexagonal grid of the former study of digitized rigid motions of the square grid, which is based on neighborhood motion maps [8]. This enables us to study the structure of groups induced by images of digitized rigid motions. It also allows us to focus on the issue of the information preservation under digitized rigid motions defined on the two grids. We provide a comparison of the information loss between the hexagonal and square grids. In addition, we present a complete list of neighborhood motion maps for the 6-neighborhood in Appendix.

## 2 Digitizing on the hexagonal grid

#### 2.1 Hexagonal grid

A hexagonal grid  $\mathcal{H}$  is a grid formed by a tessellation of  $\mathbb{R}^2$  by regular hexagons of side length  $1/\sqrt{3}$ , as illustrated in Figure 1. Let us consider the center points of these hexagons, i.e. the points of the underlying lattice  $\Lambda = \mathbb{Z} \epsilon_1 \oplus \mathbb{Z} \epsilon_2$  (see Figure 1(a)) where  $\epsilon_1 = (1,0)^t$  and  $\epsilon_2 = \left(-\frac{1}{2}, \frac{\sqrt{3}}{2}\right)^t$ . We can then regard  $\mathcal{H}$  as the boundary of the Voronoi tessellation of  $\mathbb{R}^2$  associated with the lattice  $\Lambda$ .

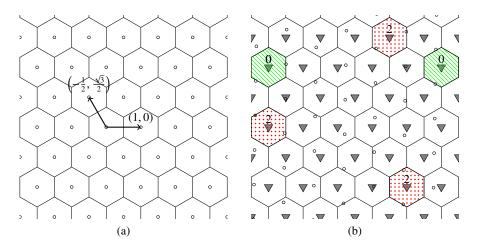
#### 2.2 Digitized rigid motions

Rigid motions on  $\mathbb{R}^2$  are isometric maps defined as

where  $\mathbf{t} \in \mathbb{R}^2$  is a translation vector and  $\mathbf{R}$  is a rotation matrix.

According to Equation (1), we generally have  $\mathcal{U}(\Lambda) \nsubseteq \Lambda$ . As a consequence, in order to define digitized rigid motions as maps from  $\Lambda$  to  $\Lambda$ , we commonly apply rigid motions on  $\Lambda$  as a part of  $\mathbb{R}^2$  and then combine the results with a digitization operator. To define such a digitization operator on  $\Lambda$ , let us first define a *digitization cell* of  $\kappa \in \Lambda$ 

$$C(\kappa) = \left\{ \mathbf{x} \in \mathbb{R}^2 \mid \forall \beta \in B, (\|\mathbf{x} - \kappa\| \le \|\mathbf{x} - \kappa + \beta\|) \land (\|\mathbf{x} - \kappa\| < \|\mathbf{x} - \kappa - \beta\|) \right\},$$



**Fig. 1.** A visualization of a part of the hexagonal grid (a) . The arrows represent the base of the underlying lattice  $\Lambda$  with the white dots representing its elements. (b) Examples of three different point statuses induced by a rigid motion  $\mathcal U$  on the hexagonal grid: digitization cells corresponding to 0- and 2-points are marked by green lined , red dotted patterns and labeled with their status numbers, respectively. The white dots indicate the positions of the images of the points of the initial set  $\Lambda$  under  $\mathcal U$ 

where  $B = \{\epsilon_1, \epsilon_2, \epsilon_1 + \epsilon_2\} \subset \Lambda$ . The *digitization operator* is then defined as a function  $\mathcal{D} : \mathbb{R}^2 \to \Lambda$  such that  $\forall \mathbf{x} \in \mathbb{R}^2, \exists ! \mathcal{D}(\mathbf{x}) \in \Lambda$  and  $\mathbf{x} \in \mathcal{C}(\mathcal{D}(\mathbf{x}))$ . We finally define digitized rigid motions as  $U = \mathcal{D} \circ \mathcal{U}_{|\Lambda}$ . Note that this definition of the digitization operator is rather theoretical but not computationally relevant. For readers who are interested in implementing digitization operators in the hexagonal grid, we advise the method proposed by Her [7].

Due to the behavior of  $\mathcal{D}$ , that maps  $\mathbb{R}^2$  onto  $\Lambda$ , digitized rigid motions are, most of the time, non-bijective. This leads us to define a notion of point status with respect to digitized rigid motions, as in the case of the square grid [9].

**Definition 1.** Let  $\lambda \in \Lambda$ . The set of preimages of  $\lambda \in \Lambda$  with respect to U is defined as  $S_U(\lambda) = {\kappa \in \Lambda \mid U(\kappa) = \lambda}$ , and  $\lambda$  is referred to as an s-point where  $s = |S_U(\lambda)|$  and is called the status of  $\lambda$ .

**Remark 2.** For any  $\lambda \in \Lambda$ ,  $|S_U(\lambda)| \in \{0, 1, 2\}$ . From the digitization cell geometry, we have that  $|S_U(\lambda)| = 2$  only when two preimages  $\kappa$ ,  $\sigma \in S_U(\lambda)$  satisfy  $||\kappa - \sigma||_2 = 1$ .

The non-injective and non-surjective behaviors of digitized rigid motions result in the existence of 2- and 0-points, respectively (see Figure 1(b)).

## 3 Neighborhood motion maps and remainder range partitioning

## 3.1 Neighborhood motion maps

In  $\mathbb{R}^2$ , an intuitive way to define the neighborhood of a point  $\mathbf{x}$  is to consider the set of points that lie within a ball of a given radius centered at  $\mathbf{x}$ . This metric definition actually

remains valid in  $\Lambda$  and it allows us to retrieve the classical notion of neighborhood based on adjacency relations.

**Definition 3** (Neighbourhood). The neighborhood of  $\kappa \in \Lambda$  (of a squared radius  $r \in \mathbb{R}_+$ ), denoted  $\mathcal{N}_r(\kappa)$ , is defined as  $\mathcal{N}_r(\kappa) = {\kappa + \delta \in \Lambda \mid ||\delta||_2^2 \le r}$ .

**Remark 4.**  $\mathcal{N}_1$  corresponds to the 6-neighborhood which is the smallest, non-trivial and isotropic neighborhood of  $\kappa \in \Lambda$ .

As stated above, the non-injective and/or non-surjective behavior of a digitized rigid motion may result in the existence of 2- and/or 0-points. In other words, given a point  $\kappa \in \Lambda$ , the image of its neighborhood  $\mathcal{N}_r(\kappa)$  may be distributed in a non-homogeneous fashion within the neighborhood of the image  $\mathcal{N}_{r'}(U(\kappa))$ ,  $r \leq r'$ , of  $\kappa$  with respect to the digitized rigid motion U.

In order to track these local alterations of the neighborhood of  $\kappa \in \Lambda$ , we consider the notion of a *neighborhood motion map* on  $\Lambda$  defined as a set of vectors, each representing the rigid motion of a neighbor.

**Definition 5** (Neighborhood motion map). The neighborhood motion map of  $\kappa \in \Lambda$  with respect to a digitized rigid motion U and  $r \in \mathbb{R}_+$  is the function defined as

$$\begin{vmatrix} \mathcal{G}_r^U(\mathbf{k}) : \mathcal{N}_r(\mathbf{0}) \longrightarrow \mathcal{N}_{r'}(\mathbf{0}) \\ \delta & \longmapsto U(\mathbf{k} + \delta) - U(\mathbf{k}) \end{vmatrix}$$

where  $r' \geq r$ .

In other words,  $\mathcal{G}_r^U(\kappa)$  associates to each relative position of a point  $\kappa + \delta$  in the neighborhood of  $\kappa$ , the relative position of the image  $U(\kappa + \delta)$  in the neighborhood of  $U(\kappa)$ .

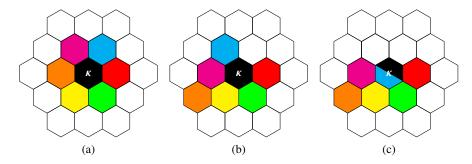
**Remark 6.** The maximal squared radius r' of the new neighborhood  $U(\mathcal{N}_r(\kappa))$  is slightly larger than r, due to digitization effect. In particular, we have r' = 4 for r = 1.

For a better understanding of  $\mathcal{G}_r^U(\kappa)$ , we will consider a visual representation of the  $\mathcal{G}_r^U(\kappa)$  functions as label maps. A first—reference—map  $\mathcal{L}_r$  associates a specific color label to each point  $\delta$  of  $\mathcal{N}_r(\mathbf{0})$  for a given squared radius r (see Figure 2(a) for the map  $\mathcal{L}_1$ ). A second map  $\mathcal{L}_r^U(\kappa)$ —associated to  $\mathcal{G}_r^U(\kappa)$ , i.e. to a point  $\kappa$  and a digitized rigid motion U—associates to each point  $\sigma$  of  $\mathcal{N}_r(\mathbf{0})$  the labels of all the points  $\delta \in \mathcal{N}_r(\mathbf{0})$  such that  $U(\kappa + \delta) - U(\kappa) = \sigma$ . Each  $\sigma$  may contain 0, 1 or 2 labels, due to the various possible statuses of points of  $\Lambda$  under digitized rigid motions (see Remark 2). Figures 2(b–c) provide some examples.

Note that a similar idea was previously proposed to study local alterations of the neighborhood  $\mathcal{N}_1$  under 2D digitized rotations [1], and local alterations of  $\mathcal{N}_r$  under 2D digitized rigid motions [8] defined on the square grid.

## 3.2 Remainder range partitioning

Digitized rigid motions  $U = \mathcal{D} \circ \mathcal{U}_{|\Lambda}$  are piecewise constant, which is a consequence of the nature of  $\mathcal{D}$ . In other words, the neighborhood motion map  $\mathcal{G}_r^U(\kappa)$  evolves noncontinuously according to the parameters of  $\mathcal{U}$  that underlies U. Our purpose is now to express how  $\mathcal{G}_r^U(\kappa)$  evolves.



**Fig. 2.** (a) The reference label map  $\mathcal{L}_1$ . (b–c) Examples of label maps  $\mathcal{L}_1^U(\kappa)$ . (b) Each point contains at most one label: the rigid motion  $U_{|\mathcal{N}_1(\kappa)}$  is then locally injective. (c) One point contains two labels:  $U_{|\mathcal{N}_1(\kappa)}$  is then non-injective

Let us consider a point  $\kappa + \delta \in \Lambda$  in the neighborhood  $\mathcal{N}_r(\kappa)$  of  $\kappa$ . From Formula (1), we have

$$\mathcal{U}(\kappa + \delta) = \mathbf{R}\delta + \mathcal{U}(\kappa). \tag{2}$$

We know that  $\mathcal{U}(\kappa)$  lies in a digitization cell  $C(U(\kappa))$  centered at  $U(\kappa)$ , which implies that there exists a value  $\rho(\kappa) = \mathcal{U}(\kappa) - U(\kappa) \in C(\mathbf{0})$ .

**Definition 7.** The coordinates of  $\rho(\kappa)$ , called the remainder of  $\kappa$  under  $\mathcal{U}$ , are the fractional parts of the coordinates of  $\mathcal{U}(\kappa)$  and  $\rho$  is called the remainder map under  $\mathcal{U}$ .

As  $\rho(\kappa) \in C(0)$ , this range C(0) is called the *remainder range*. Using  $\rho$ , we can rewrite Equation (2) as  $\mathcal{U}(\kappa + \delta) = \mathbf{R}\delta + \rho(\kappa) + U(\kappa)$ .

Without loss of generality, we can consider that  $U(\kappa)$  is the origin of a local coordinate frame of the image space, i.e.  $\mathcal{U}(\kappa) \in C(\mathbf{0})$ . In such local coordinate frame, the former equation rewrites as  $\mathcal{U}(\kappa+\delta) = \mathbf{R}\delta + \rho(\kappa)$ . Still under this assumption, studying the non-continuous evolution of the neighborhood motion map  $\mathcal{G}_r^U(\kappa)$  is equivalent to studying the behavior of  $U(\kappa+\delta) = \mathcal{D} \circ \mathcal{U}(\kappa+\delta)$  for  $\delta \in \mathcal{N}_r(\mathbf{0})$  and  $\kappa \in \Lambda$ , with respect to the rotation angle  $\theta$  defining  $\mathbf{R}$  and the translation embedded in  $\rho(\kappa) = (x,y) \in C(\mathbf{0})$ , that deterministically depends on  $(x,y,\theta)$ . The discontinuities of  $U(\kappa+\delta)$  occur when  $\mathcal{U}(\kappa+\delta)$  is on the boundary of a digitization cell. These critical cases related to  $\mathcal{U}(\kappa+\delta)$  can be observed via the relative positions of  $\rho(\kappa)$ , which are formulated by the translated hexagonal grid  $\mathcal{H} - \mathbf{R}\delta$ , more precisely  $C(\mathbf{0}) \cap (\mathcal{H} - \mathbf{R}\delta)$ . Let us consider  $\mathcal{H} - \mathbf{R}\delta$  for all  $\delta \in \mathcal{N}_r(\mathbf{0})$  in  $C(\mathbf{0})$ , namely  $\mathcal{H} = \bigcup_{\delta \in \mathcal{N}_r(\mathbf{0})} (\mathcal{H} - \mathbf{R}\delta)$ . Then  $C(\mathbf{0}) \cap \mathcal{H}$  subdivides

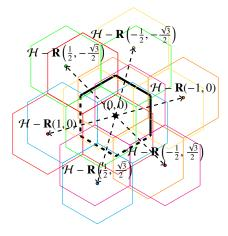
the remainder range into regions, as illustrated in Figures 3 and 4 for r = 1, called *frames*. Compared to the remainder range of the square grid [8], the geometry of the frames is relatively complex (see Figure 4). From the definition, we have the following proposition.

**Proposition 8.** For any  $\lambda, \kappa \in \Lambda$ ,  $\mathcal{G}_r^U(\lambda) = \mathcal{G}_r^U(\kappa)$  iff  $\rho(\lambda)$  and  $\rho(\kappa)$  are in the same frame.

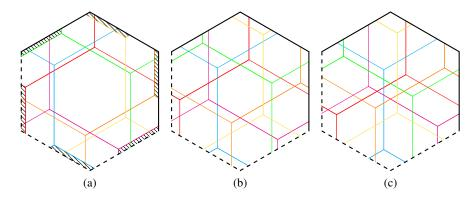
#### 3.3 Generating neighborhood motion maps for r = 1

From the above discussion, it is plain that a partition of the remainder range given by  $C(\mathbf{0}) \cap \mathcal{H}$  depends on the rotation angle  $\theta$ . In order to detect the set of all neighborhood motion maps for r=1, i.e. equivalence classes of rigid motions  $U_{|\mathcal{N}_1(\kappa)}$ , we need to consider critical angles that lead to topological changes of  $C(\mathbf{0}) \cap \mathcal{H}$ . Indeed, from Proposition 8, we know that this is equivalent to computing all different frames in the remainder range. Such changes occur when at least one frame has a null area, i.e. when at least two parallel line segments which bound a frame have their intersection equal to a line segment. To illustrate this issue, let us consider the minimal distance among the distances between all pairs of the parallel line segments. Thanks to rotational symmetries by an angle of  $\frac{\pi}{6}$ , and based on the above discussion, we can restrict, without loss of generality, the parameter space of  $(x,y,\theta)$  to  $C(\mathbf{0}) \times \left[0,\frac{\pi}{6}\right]$ . Then, we found that there exist two critical angles between 0 and  $\frac{\pi}{6}$ , denoted by  $\alpha_1$  and  $\alpha_2$ , with  $0 < \alpha_1 < \alpha_2 < \frac{\pi}{6}$ . Note that the angles 0 and  $\frac{\pi}{6}$  are also critical, and denoted  $\alpha_0$  and  $\alpha_3$ , respectively. Figure 4 presents three different partitions of the remainder range for angles  $\theta_1 \in (\alpha_0, \alpha_1), \theta_2 \in (\alpha_1, \alpha_2)$  and  $\theta_3 \in (\alpha_2, \alpha_3)$ , respectively.

Based on this knowledge on critical angles, we can observe the set of all distinct neighborhood motion maps  $\mathbb{M}_r = \bigcup_{\mathcal{U} \in \mathbb{U}} \left\{ \mathcal{G}_r^U(\mathbf{k}) \right\}$  where  $\mathbb{U}$  is the set of all rigid motions  $\mathcal{U}$  defined by the restricted parameter space  $\mathcal{C}(\mathbf{0}) \times \left[0, \frac{\pi}{6}\right]$ . The cardinality of  $\mathbb{M}_1$  is equal to 67. It should be noticed that  $\left|\bigcup_{\kappa \in \Lambda} \left\{ \mathcal{G}_1^U(\mathbf{k}) \right\} \right|$  is constant: 49 for any  $\mathcal{U}$ , except for  $\theta = \alpha_i, i \in \{0, 1, 2, 3\}$ . Indeed, we have  $\left|\bigcup_{\kappa \in \Lambda} \left\{ \mathcal{G}_1^U(\mathbf{k}) \right\} \right| = 1$  for  $\theta = \alpha_0$ , 43 for  $\theta = \alpha_1$ , 37 for  $\theta = \alpha_2$  and 30 for  $\theta = \alpha_3$ . Such elements of the set  $\mathbb{M}_1$  are presented in Appendix.



**Fig. 3.** The remainder range  $C(\mathbf{0})$  intersected with the translated hexagonal grids  $\mathcal{H} - \mathbf{R}\delta, \delta \in \mathcal{N}_1(\mathbf{0})$  for rotation angle  $\theta = \frac{\pi}{12}$ . Each hexagonal grid  $\mathcal{H} - \mathbf{R}\delta$  is colored with respect to each  $\delta \in \mathcal{N}_1(\mathbf{0})$  in the reference label map  $\mathcal{L}_1$  (see Figure 2)



**Fig. 4.** Three different partitions of the remainder range  $C(\mathbf{0})$  depending on rotation angles. (a)  $\theta_1 = \pi/12 \in (\alpha_0, \alpha_1)$ , together with non-injective zones marked by a lined pattern. (b)  $\theta_2 = 357/1000 \in (\alpha_1, \alpha_2)$  and (c)  $\theta_3 = 19/40 \in (\alpha_2, \alpha_3)$ . The color of each  $\mathcal{H} - \mathbf{R}\delta$  corresponds to that of each neighbor  $\delta$  in the label map  $\mathcal{L}_1$ 

#### 4 Eisenstein rational rotations

In this section, we study the images of the remainder map  $\rho$  with respect to the parameters of the underlying rigid motion. In the case of the square grid, it is known that only for rotations with rational cosine and sine, i.e. rotations given by *Pythagorean primitive triples*, the remainder map does have a finite number of images; furthermore these images form a group [1, 8, 10]. When, on the contrary, cosine or/and sine are irrational, the images form an infinite and dense set: any ball of non-zero radius in the remainder range intersects images of the remainder map. We will show that, in the hexagonal grid case, a similar result is obtained for rotations corresponding to the counterparts of the Pythagorean primitive triples in the hexagonal lattice. These are called *Eisenstein primitive triples*, namely triples  $(a,b,c) \in \mathbb{Z}^3$  such that 0 < a < c < b,  $\gcd(a,b,c) = 1$  and  $a^2 - ab + b^2 = c^2$  [11,12]. We shall say that the rotation matrix **R** is *Eisenstein rational* if

$$\mathbf{R} = \begin{bmatrix} \frac{2a-b}{2c} - \frac{\sqrt{3}b}{2c} \\ \frac{\sqrt{3}b}{2c} & \frac{2a-b}{2c} \end{bmatrix} = \frac{a}{c} \begin{bmatrix} 1 & 0 \\ 0 & 1 \end{bmatrix} + \frac{b}{c} \begin{bmatrix} -\frac{1}{2} - \frac{\sqrt{3}}{2} \\ \frac{\sqrt{3}}{2} & \frac{1}{2} \end{bmatrix}$$

where (a, b, c) is an Eisenstein primitive triple. We must note that *any* rotation matrix can be written in this form, with a, b, c real numbers, not Eisenstein triples (and not even integers in general).

To begin, we focus on the rotation part of a rigid motion and define a group  $\mathcal{G} = \mathbb{Z}\mathbf{R}\boldsymbol{\epsilon}_1 \oplus \mathbb{Z}\mathbf{R}\boldsymbol{\epsilon}_2 \oplus \mathbb{Z}\boldsymbol{\epsilon}_1 \oplus \mathbb{Z}\boldsymbol{\epsilon}_2$  and its translation  $\mathcal{G}' = \mathcal{G} + \mathbf{t}$ . We state the following result.

**Proposition 9.** The group G is a rank two lattice if and only if the rotation matrix  $\mathbf{R}$  is Eisenstein rational.

*Proof.* First, we note that the density properties of the underlying group is not affected by affine transformations, i.e. a lattice (resp. dense group) is transformed into another lattice (resp. dense group). Here we consider  $\mathbf{X} = [\boldsymbol{\epsilon}_1 \mid \boldsymbol{\epsilon}_2]^{-1}$  so that  $\{\mathbf{X}\boldsymbol{\kappa} \mid \boldsymbol{\kappa} \in \Lambda\} = \mathbb{Z}^2$ .

Then we obtain

$$\check{\mathbf{R}} = \mathbf{X}\mathbf{R}\mathbf{X}^{-1} = \mathbf{X} \begin{bmatrix} \frac{2a-b}{2c} - \frac{\sqrt{3}b}{2c} \\ \frac{\sqrt{3}b}{2c} & \frac{2a-b}{2c} \end{bmatrix} \mathbf{X}^{-1} = \begin{bmatrix} \frac{a}{c} - \frac{b}{c} \\ \frac{c}{c} & \frac{a-b}{c} \end{bmatrix},$$
(3)

and study  $\check{\mathcal{G}} = \check{\mathbf{R}}\mathbb{Z}\begin{pmatrix} 1\\0 \end{pmatrix} \oplus \check{\mathbf{R}}\mathbb{Z}\begin{pmatrix} 0\\1 \end{pmatrix} \oplus \mathbb{Z}\begin{pmatrix} 1\\0 \end{pmatrix} \oplus \mathbb{Z}\begin{pmatrix} 0\\1 \end{pmatrix}$ , instead of  $\mathcal{G}$ .

The generators of  $\check{\mathcal{G}}$  are given by the columns of the rational matrix  $\mathbf{B} = \left[ \mathbf{\check{R}} \mid \mathbf{I}_2 \right]$  where  $\mathbf{I}_2$  stands for the  $2 \times 2$  identity matrix. As  $\mathbf{B}$  is a rational, full row rank matrix, it can be brought to its Hermite normal form  $\mathbf{H} = \left[ \mathbf{T} \mid \mathbf{0}_{2,2} \right]$ . The problem of computing the Hermite normal form  $\mathbf{H}$  of the rational matrix  $\mathbf{B}$  reduces to that of computing the Hermite normal form of an integer matrix:  $c \in \mathbb{Z}$  is the least common multiple of all the denominators of  $\mathbf{B}$ ; compute the Hermite normal form  $\mathbf{H}'$  for the integer matrix  $c\mathbf{B}$ ; finally, the Hermite normal form  $\mathbf{H}$  of  $\mathbf{B}$  is obtained by  $c^{-1}\mathbf{H}'$ . The columns of  $\mathbf{H}$  are the minimal generators of  $\check{\mathcal{G}}$ . Since the rank of  $\mathbf{B}$  is equal to 2,  $\mathbf{H}$  gives a base  $(\sigma, \phi)$ , so that  $\check{\mathcal{G}} = \mathbb{Z} \sigma \oplus \mathbb{Z} \phi$ . As  $\mathbf{H}'$  gives an integer base,  $c\check{\mathcal{G}}$  is an integer lattice. Finally,  $\mathcal{G} = \mathbb{Z} \mathbf{X}^{-1} \sigma \oplus \mathbb{Z} \mathbf{X}^{-1} \phi$ .

Conversely, let us prove that  $\mathcal{G}$  is dense if (a,b,c) is not an Eisenstein primitive triple (up to scaling). Again, we consider instead  $\check{\mathbf{K}} = [\boldsymbol{b}_1 \mid \boldsymbol{b}_2]$ , and prove that for any  $\varepsilon > 0$  there exists  $\boldsymbol{e}, \boldsymbol{e'} \in \mathcal{G}$ , linearly independent, such that  $\|\boldsymbol{e}\| < \varepsilon$ ,  $\|\boldsymbol{e'}\| < \varepsilon$ . Let  $\{.\}$  stand for the fractional part function. We study the images of  $\{\mathbb{Z}\boldsymbol{b}_1\} \in [-1/2, 1/2)^2$ , where  $\boldsymbol{b}_1 = \binom{a/c}{b/c}$  denotes the first column of  $\check{\mathbf{K}}$ . If  $\boldsymbol{b}_1$  contains irrational elements, the  $\{\mathbb{Z}\boldsymbol{b}_1\}$  contains infinitely many distinct points. By compactness of  $[-1/2, 1/2]^2$ , we can extract a subsequence  $(\{n_k\boldsymbol{b}_1\})_{k\in\mathbb{N}}$ , converging to some point in  $[-1/2, 1/2]^2$ . Thus  $\{(n_{k+1}-n_k)\boldsymbol{b}_1\} = \{n_{k+1}\boldsymbol{b}_1\} - \{n_k\boldsymbol{b}_1\}$  converges to (0,0). In particular, we can find integers m, p, q, where  $m = n_{k+1} - n_k$  for k large enough, such that  $\boldsymbol{e} = m\boldsymbol{b}_1 + (p,q) \in \mathcal{G}$  has norm smaller than  $\frac{\varepsilon}{3}$ . Note now that the second column of  $\check{\mathbf{K}}$  satisfies  $\boldsymbol{b}_2 = \begin{bmatrix} 0 & -1 \\ 1 & -1 \end{bmatrix} \boldsymbol{b}_1$ . Then we claim that  $\boldsymbol{e'} = \begin{bmatrix} 0 & -1 \\ 1 & -1 \end{bmatrix} \boldsymbol{e} = m\boldsymbol{b}_2 + (-q, p - q)$  also lies in  $\mathcal{G}$ , has norm less than  $3\|\boldsymbol{e}\|$  (hence less than  $\varepsilon$ ) and is linearly independent from  $\boldsymbol{e}$  (the matrix  $\check{\mathbf{K}}$  has no eigenvectors).

Consequently,  $\boldsymbol{b}_1$  has rational coefficients, and we may take a,b,c integers with gcd equal to 1. Since  $\cos\theta = \frac{2a-b}{c}$  and  $\sin\theta = \frac{\sqrt{3}b}{2c}$ , we conclude that these form an Eisenstein primitive triple.

In the next section, we focus on a subgroup of G obtained from the intersection with the remainder range, i.e.  $\bar{G} = G/\Lambda$  and its translation by  $\mathbf{t}$  (modulo  $\Lambda$ ).

**Corollary 10.** If  $\cos \theta = \frac{2a-b}{2c}$  and  $\sin \theta = \frac{\sqrt{3}b}{2c}$  where (a,b,c) is a primitive Eisenstein triple, the group  $\bar{\mathbb{G}} = \mathbb{G}/\Lambda$  is cyclic and  $|\bar{\mathbb{G}}| = c$ .

 integers n, m, u, v such that

$$\begin{cases} \frac{q_1}{c} + u = n\frac{a}{c} - m\frac{b}{c}, \\ \frac{q_2}{c} + v = n\frac{b}{c} + m\frac{a-b}{c} \end{cases} \text{ or, equivalently, } \begin{cases} q_1 + uc = an - bm, \\ q_2 + vc = bn + am - bm. \end{cases}$$

A linear combination of both lines yields directly  $bq_1 - aq_2 = c(-cm - bu + av)$ , hence  $bq_1 - aq_2 \equiv 0 \pmod{c}$  is a necessary condition. It is also sufficient. Indeed, let us suppose that  $bq_1 - aq_2 = kc$ ,  $k \in \mathbb{Z}$ . Then, since  $\gcd(a,b) = 1$ , we know that the solutions to this Diophantine equation are of the form  $(q_1,q_2) = \ell(a,b) + kc(\beta,-\alpha)$ , where  $\alpha a + \beta b = 1$  (Bézout identity) and  $\ell \in \mathbb{Z}$ . Consequently,  $(\frac{q_1}{c}, \frac{q_2}{c}) = \ell b_1 + (k\beta, -k\alpha)$  lies in  $\tilde{\mathcal{C}}$ .

Moreover, we deduce that  $\ddot{G}$  is cyclic with generator  $\boldsymbol{b}_1$ . Finally,  $\{\ell\boldsymbol{b}_1\}=(0,0)$  implies  $\ell a=uc$  and  $\ell b=vc$  for some integers u,v. Applying the Gauss' lemma to coprimes a,c, we see that  $\ell$  needs to be a multiple of c. Therefore  $|\ddot{G}|=c$ .

# 5 Non-injective digitized rigid motions

#### 5.1 Non-injective frames of the remainder range

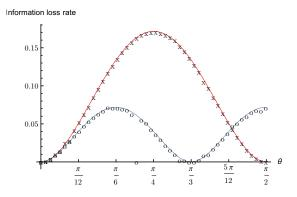
In Remark 2, we observed that some frames of the remainder range correspond to neighborhood motion maps which exhibit non-injectivity of the corresponding digitized rigid motion. The set of all the neighborhood motion maps  $\mathbb{M}_1$ , presented in Appendix, allows us to identify such non-injective zones i.e., unions of frames of the remainder range. For instance, the frames related to the neighborhood motion maps of the axial coordinates; (-2,4),(-1,4) and (0,3) (see Figure 6 (top)), constitute a case of such a non-injective zone for rotation angles in  $(\alpha_0,\alpha_1)$ . Based on this observation, we can characterize the non-injectivity of a digitized rigid motion by the presence of  $\rho(\kappa)$  in these specific zones (illustrated in Figure 4(a)).

**Conjecture 11.** Let  $C_6$  stand for the 6-fold discrete rotation symmetry group. Given  $\mathcal{U} \in \mathbb{U}$  and  $\kappa \in \Lambda$ ,  $U(\kappa)$ , has two preimages  $\kappa$  and  $\kappa + \delta$  where  $\delta \in \mathcal{N}_1(\kappa)$  iff  $\rho(\kappa)$  is in one of the zones  $c_k(\mathcal{F}), c_k \in C_6$ , where  $\mathcal{F}$  is the parallelogram region whose vertices are:  $\left(\cos \theta - 1, \frac{\cos \theta}{\sqrt{3}}\right), \left(0, \frac{1}{\sqrt{3}}\right), \left(\frac{1}{2}\left(2 - \cos \theta - \sqrt{3}\sin \theta\right), \frac{1}{6}\left(\sqrt{3}\cos \theta + 3\sin \theta\right)\right), \left(\frac{1}{2}\left(\cos \theta - \sqrt{3}\sin \theta\right), \frac{1}{6}\left(3\sin(\theta) + 3\sqrt{3}\cos(\theta) - 2\sqrt{3}\right)\right)$ .

#### 5.2 Non-injective digitized rigid motions in square and hexagonal grids

In this section, we compare the loss of information induced by rigid motions on the square and the hexagonal grids. Indeed, we aim to determine on which type of grid digitized rigid motions preserve more information.

In accordance with the discussion in Section 4 and the similar discussion for the square grid in [1, 13], the density of images of the remainder map in the non-injective zones is related to the cardinality and the structure of  $\bar{G}$ . On the one hand, when  $\bar{G}$  is dense, it is considered as the ratio between the area of the union of all the non-injective zones  $\bigcup_{k=1}^{\infty} c_k(\mathcal{F})$ , and the area of the remainder range [13]. On the other hand, when



**Fig. 5.** Comparison of the loss of information induced by digitized rigid motions on the hexagonal and the square grids. The red and blue curves correspond to the ratios between the areas of non-injective zones and the remainder range for the square and the hexagonal grids, respectively. The "x" (resp. "o") markers correspond to the values of the information loss rate  $1 - \frac{|U(S_Z)|}{|S_Z|}$  (resp.  $1 - \frac{|U(S_L)|}{|S_L|}$ )

 $\bar{\mathcal{G}}$  forms a lattice, it is estimated as  $\frac{|\bar{\mathcal{G}} \cap (\bigcup c_k(\mathcal{F}))|}{c}$ ,  $k = 1, \ldots, 6$ , where c is an element of a primitive Eisenstein (resp. Pythagorean) triple, i.e.  $|\bar{\mathcal{G}}|$  [13].

Nevertheless, to facilitate our study, we will consider the former ratio between the areas as an approximation of the information loss measure. Indeed, the rotations induced by primitive Eisenstein (resp. Pythagorean) triples are dense; one can always find a relatively near rotation angle such that c is relatively high. The area-ratio density measure can be then seen as a limit for the cardinality based ratio. Figure 5 presents the analytical curves of the area ratios for the hexagonal and the square grids with respect to rotation angles.

In order to validate this approximation, we also measure the loss of points for different sampled rotations and the following finite sets  $S_L = \Lambda \cap [-100, 100]^2$  (resp.  $S_Z = \mathbb{Z}^2 \cap [-100, 100]^2$ ) in the hexagonal (resp. square) grid. In this setting, we use  $1 - \frac{|U(S_L)|}{|S_L|}$  (resp.  $1 - \frac{|U(S_Z)|}{|S_Z|}$ ) as the measure. They are plotted as well in Figure 5. We note that the experimental results follow the area-ratio measure that provides consequently a good approximation<sup>5</sup>. The obtained results allow us to conclude that digitized rigid motions on the hexagonal grid preserve more information than their counterparts defined on the square grid.

### 6 Conclusion

In this article, we have extended the framework of neighborhood motion maps to rigid motions defined on the hexagonal grid—previously proposed for digitized rigid motions defined on  $\mathbb{Z}^2$  [8, 10]. Then, we studied the density of images of the remainder map and the structure of the induced groups. Finally, we have shown that the loss of

<sup>&</sup>lt;sup>5</sup> Similar attempt was made in [14], but with a different approach of measuring.

information induced by digitization of rigid motions on the hexagonal grid is relatively low, in comparison with those on the square grid.

Our main perspective is to use the proposed framework for studying bijective digitized rigid motions and geometric and topological alterations induced by digitized rigid motions on the hexagonal grid.

Following a paradigm of reproducible research, the source code of the tool designed for studying neighborhood motion maps on the hexagonal grids is provided at the following URL: https://github.com/copyme/NeighborhoodMotionMapsTools

#### References


- Nouvel, B., Rémila, E.: Configurations induced by discrete rotations: Periodicity and quasiperiodicity properties. Discrete Applied Mathematics 147 (2005) 325–343
- Kong, T., Rosenfeld, A.: Digital topology: Introduction and survey. Computer Vision, Graphics, and Image Processing 48 (1989) 357–393
- Klette, R., Rosenfeld, A.: Digital Geometry: Geometric Methods for Digital Picture Analysis. Elsevier (2004)
- Kovalevsky, V.A.: Finite topology as applied to image analysis. Computer Vision, Graphics, and Image Processing 46 (1989) 141–161
- Middleton, L., Sivaswamy, J.: Hexagonal Image Processing: A Practical Approach. Advances in Pattern Recognition. Springer (2005)
- 6. Serra, J.: Image Analysis and Mathematical Morphology. Academic Press, London (1982)
- Her, I.: Geometric transformations on the hexagonal grid. IEEE Transactions on Image Processing 4 (1995) 1213–1222
- 8. Pluta, K., Romon, P., Kenmochi, Y., Passat, N.: Bijective digitized rigid motions on subsets of the plane. Journal of Mathematical Imaging and Vision **59** (2017) 84–105
- 9. Ngo, P., Kenmochi, Y., Passat, N., Talbot, H.: Topology-preserving conditions for 2D digital images under rigid transformations. Journal of Mathematical Imaging and Vision **49** (2014) 418–433
- Nouvel, B., Rémila, E.: On colorations induced by discrete rotations. In: DGCI, Proceedings.
  Volume 2886 of Lecture Notes in Computer Science., Springer (2003) 174–183
- 11. Gilder, J.: Integer-sided triangles with an angle of  $60^{\circ}$ . The Mathematical Gazette **66** (1982) 261-266
- 12. Gordon, R.A.: Properties of Eisenstein triples. Mathematics Magazine 85 (2012) 12–25
- 13. Berthé, V., Nouvel, B.: Discrete rotations and symbolic dynamics. Theoretical Computer Science 380 (2007) 276–285
- 14. Thibault, Y.: Rotations in 2D and 3D discrete spaces. PhD thesis, Université Paris-Est (2010)

# Appendix: Neighborhood motion maps for $\mathcal{G}_1^U$ and their graph

In Section 3.3, we observed that there exist three topologically different partitions of the remainder range. They depend on rotation angles:  $\theta_1 \in (\alpha_1, \alpha_2), \theta_2 \in (\alpha_2, \alpha_3)$  and  $\theta_3 \in (\alpha_2, \alpha_3)$ , as illustrated in Figure 4. From Proposition 8, we also know that each frame corresponds to a different neighborhood motion map. Figure 6 illustrates all the neighborhood motion maps of  $\mathbb{M}_1$ , with the different rotation angles:  $\theta_1 \in (\alpha_1, \alpha_2), \theta_2 \in (\alpha_2, \alpha_3)$  and  $\theta_3 \in (\alpha_2, \alpha_3)$ .

The dual graph of the remainder range partitioning, in Figure 4, is considered. In this graph  $G_1 = \{\mathbb{M}_1, E\}$ , each node is represented by a neighborhood motion map (or a frame), while each edge between two nodes corresponds to a line segment shared by frames in the remainder range. Moreover, each edge is labeled with the color of the corresponding line segment (see Figure 3). We note that an edge color denotes the color of a point in the transition between the two corresponding neighboring motion maps. For instance, if there exists a red horizontal edge between two nodes, then we observe a transition of the red neighbor ( $\delta = (1,0)$ ) between two neighborhood motion maps connected by this edge. We invite the reader to consider Figure 6 (top) and neighborhood motion maps of the indices (-1,2) and (0,2).

Note that, neighborhood motion maps in Figure 6 are arranged with respect to the hexagonal lattice and each can be identified thanks to its axial coordinates [5]. We also observe that, in such an arrangement, neighborhood motion maps are symmetric with respect to the origin—the frame of index (0,0). For example, the neighborhood motion map of index (-4,3) is symmetric to that of the index (4,-3) (see Figure 6).



**Fig. 6.** All the neighborhood motion maps  $\bigcup_{\kappa \in A} \{\mathcal{G}^U_r(\kappa)\}$  for any angle in  $(\alpha_0, \alpha_1)$  (top),  $(\alpha_1, \alpha_2)$  (bottom, left), and  $(\alpha_2, \alpha_3)$  (bottom, right), visualized by the label map  $\mathcal{L}^U_1$  (see Figure 2). Neighborhood motions maps are considered as graph vertices and linked by edges with respect to the adjacency relations of respective frames, i.e. each edge in the graph represents a side shared by two frames in the remainder range. The neighborhood motion maps which correspond to non-injective zones are surrounded by pink ellipses. The elements which are changed with respect to the rotation angles in the bottom figures are surrounded by black squares, while those which are not changed are faded. A high resolution version of the figure can be found via the URL: https://doi.org/10.5281/zenodo.820911