

Revealing the frictional transition in shear thickening suspensions

C Clavaud, A Bérut, B Metzger, Yoel Forterre

▶ To cite this version:

C Clavaud, A Bérut, B Metzger, Yoel Forterre. Revealing the frictional transition in shear thickening suspensions. Proceedings of the National Academy of Sciences of the United States of America, 2017, 114 (20), pp.5147-5152. 10.1073/pnas.1703926114 . hal-01492671

HAL Id: hal-01492671 https://hal.science/hal-01492671

Submitted on 20 Mar 2017

HAL is a multi-disciplinary open access archive for the deposit and dissemination of scientific research documents, whether they are published or not. The documents may come from teaching and research institutions in France or abroad, or from public or private research centers. L'archive ouverte pluridisciplinaire **HAL**, est destinée au dépôt et à la diffusion de documents scientifiques de niveau recherche, publiés ou non, émanant des établissements d'enseignement et de recherche français ou étrangers, des laboratoires publics ou privés.

Revealing the frictional transition in shear thickening suspensions

6 Cécile Clavaud^{a,1}, Antoine Bérut^a, Bloen Metzger^a, and Yoël Forterre^a

⁷ ^a Aix Marseille Univ, CNRS, IUSTI UMR 7343, 13453 Marseille, France.

9 This manuscript was compiled on March 8, 2017

Shear thickening in dense particulate suspensions was recently pro-11 posed to be driven by the activation of friction above an onset stress 12arising from short range repulsive forces between particles. Testing 13this scenario represents a major challenge since classical rheologi-14cal approaches do not provide access to the frictional properties of 15suspensions. Here we adopt a new strategy inspired by pressure-16imposed configurations in granular flows that specifically gives ac-17cess to this information. By investigating the quasistatic avalanche 18angle, compaction, and dilatancy effects in different nonbuoyant sus-19 pensions flowing under gravity, we demonstrate that particles in 20shear-thickening suspensions are frictionless under low confining 21 pressure. Moreover, we show that tuning the range of the repulsive 22force below the particle roughness suppresses the frictionless state 23and also the shear-thickening behavior of the suspension. These 24results, which link microscopic contact physics to the suspension 25macroscopic rheology, provide direct evidences that the recent fric-26tional transition scenario applies in real suspensions. 27

 $\begin{array}{c} 28\\ 29 \end{array}$ | soft matter | shear thickening | dense suspensions | friction | 30 \\ \end{array}

Discontinuous shear thickening occurs in suspensions whose 31viscosity dramatically increases, sometimes by several orders 32 of magnitude, when the imposed shear-rate exceeds a critical 33 value [1]. The archetype of such suspensions is cornstarch 34immersed in water. When sheared vigorously or under impact, 35 these fluids suddenly turn into solids [2]. Such remarkable 36 properties play a key role in the flowing behavior of modern 37 concrete [3] and have motivated applications ranging from 38soft-body protections to sports equipments [4]. They also 39offer promising perspectives for the design of smart fluids 40 with tunable rheology [5]. However, the potential realm of 41 42 development and applications remains largely under-explored 43due to the lack of understanding of this transition [6].

This situation has moved on very recently owing to new 44 theoretical and numerical works [7, 8]. Since non-Brownian 4546 suspensions of hard frictional particles immersed in a viscous 47fluid are Newtonian, as imposed by dimensional analysis [8– 4810, the key idea of these studies is to add a short range repulsive force between particles besides hydrodynamics and 49 contact forces. This repulsive force can for instance stem from 50electrostatic charges or from a specific coating of polymers 51on the surface of the particle [11]. At small shear rate (or 5253small stress), the repulsive force prevents the grains from 54touching; the suspension thus flows easily as if particles were frictionless. The viscosity of such a frictionless suspension 55would diverge at random close packing, whose volume fraction 56 57is $\phi_{\rm rcp} = 0.64$ for monodisperse spheres. Conversely, at large shear rate (or large stress), the repulsive force is overcome by 58the hydrodynamic forces and particles are therefore pressed 59 into frictional contacts. The viscosity of such a suspension of 60 frictional particles instead diverges at a lower critical volume 61 fraction $\phi_c < \phi_{\rm rcp}$, with typically $\phi_c \simeq 0.58$ for monodisperse 62

frictional spheres [9, 10, 12]. In essence, the frictional transition described above brings the suspension closer to its jamming point: this critical volume fraction shift suddenly increases its apparent viscosity.

This scenario has been successfully tested and analyzed in discrete numerical simulations performed for non-Brownian [7, 10] and Brownian [13] suspensions. Supporting results are also provided by recent experimental investigations. For in-80 stance, standard rheological measurements were performed on 81 suspensions of small PMMA particles sterically stabilized by 82 a coating of poly-12-hydroxystearic acid [14]. The suspension 83 was indeed found to follow two separate viscosity curves with 84 distinct critical volume fractions, depending on what shear 85 rate was applied. A similar suspension was investigated under 86 shear reversal [15], during which the viscosity first drops to a 87 low value set by hydrodynamics interactions before increasing 88 to a plateau dominated by contact interactions [16]. As ex-89 pected in such framework, only the contact contribution to the 90viscosity increases with increasing shear-rate, confirming the 91key role of contacts in shear thickening suspensions. Another 92study reported that in shear thickening suspensions, the first 93 normal stress difference changes sign at the transition [17]. 94This behavior was interpreted as indicating the formation of 95 frictional contacts between particles, although this point is 96 still a matter of debate [10, 18]. 97

These experimental findings are encouraging, however they also reflect a major difficulty in testing the frictional transition put forward in the recent theoretical scenario. The standard rheological techniques used, performed under fixed volume fraction, provide information about the suspension shear rate, shear stress and viscosity. However they do not give access to the suspension friction coefficient, which is here the key quantity one needs to access. In this article, we propose a

Significance Statement The sudden and severe increase in the viscosity of certain suspensions above an onset stress is one of the most spectacular phenomena observed in complex fluids. This shear thickening, which has major implications for industry, is a longstanding puzzle in soft-matter physics. Recently, a frictional transition was conjectured to cause this phenomenon. Using experimental concepts from granular physics, we provide direct evidences that such suspensions are frictionless under low confining pressure, which is key to understanding their shear thickening behavior.

The authors declare no conflict of interest.

the paper.

¹To whom correspondence should be addressed. E-mail: cecile.clavaud@univ-amu.fr

98

99

100

101

102

103

104

105

106

107

108

109

110

111

112

113

114

115

116

117

118

119

120

121

122

123

124

125different approach inspired by pressure-imposed experiments 126in granular flows [19], which specifically provides access to 127the friction coefficient of the suspension. By investigating the 128quasistatic avalanche angle, compaction, and dilatancy effects, 129in different nonbuoyant suspensions flowing under gravity, we 130provide the first direct proof that particles in shear thickening 131suspensions are frictionless under low confining pressure. We 132then bridge microscopic contact physics to the macroscopic 133rheology by tuning the short-range repulsive force in a model 134suspension of silica beads. We find that this shear thickening 135suspension, which has a frictionless state under low stress, no 136longer shear thickens when this frictionless state is suppressed. 137

¹³⁸ Results

139Steady avalanches. A simple way to probe the frictional be-140havior of a suspension is to measure its quasistatic avalanche 141angle in a rotating drum using non-buoyant particles [20, 21]. 142For sake of clarity, we compared the avalanche angle of a 143standard Newtonian suspension made of large frictional glass 144beads of diameter $d = 500 \ \mu m$ (Fig. 1A left), to that of 145a typical shear-thickening suspension made of potato starch 146particles $(d = 25 \ \mu \text{m})$ immersed in water (Fig. 1A right). In 147148both cases, the particle density ρ_p is larger than that of the suspending fluid ρ_f and the fluid viscosity η_f is chosen so 149that the Stokes number St is low and inertial effects can be 150neglected (St = $\sqrt{\rho_p \Delta \rho g d^3} / 18 \eta_f \sim 10^{-2}$ where $\Delta \rho = \rho_p - \rho_f$ 151and g stands for gravity) [21]. Both suspensions are placed 152within a rotating drum as shown on the experimental set-up 153illustrated on figure 1B (center). By imposing a slow and 154constant rotation speed ω , the non-buoyant grains at the 155surface of the pile flow under their own weight forming a 156steady avalanche of angle θ on top of a region experiencing 157a rigid rotation with the drum [20]. In such a configuration, 158the confining pressure acting on the flowing layer of grains is 159 $P = \phi \Delta \rho g h \cos \theta$ where h is the height of the flowing layer and 160 ϕ its volume fraction; the corresponding tangential stress is 161 $\tau = \phi \Delta \rho g h \sin \theta$. In the steady state, the macroscopic friction 162coefficient of the suspension μ is directly given by the avalanche 163angle since by definition $\mu = \tau/P = \tan \theta$. The avalanche 164angle θ thus provides access to the macroscopic friction coeffi-165cient of the suspension μ , which itself depends monotonically 166 on the particle friction coefficient μ_p [22]. For frictional grains, 167the macroscopic friction coefficient $\mu \simeq 0.4$ has only a weak 168169dependence on μ_p and yields a typical avalanche angle $\theta \simeq 25^{\circ}$ [21]. However, when the interparticle friction μ_p becomes very 170171small (below 0.1), the macroscopic friction μ sharply drops. 172Yet, because of steric constraints, μ remains finite as $\mu_p \to 0$. For frictionless spherical particles $(\mu_p = 0)$, discrete simu-173lations predict a quasistatic macroscopic friction $\mu = 0.105$, 174corresponding to a non-zero avalanche angle $\theta = 5.76^{\circ}$ [23]. 175Therefore, measuring the pile angle of steady avalanches con-176stitutes a simple, yet decisive way to probe the interparticle 177178friction coefficient in suspensions. Moreover, in this rotating drum configuration, the slope of the avalanche is set by the 179flowing layer of grains which is located near the free surface 180181 of the pile. For the low rotation speeds investigated here, the thickness of the layer h is of the order of a few particles 182diameters $(h \sim 10 d)$ [24]. This means that the measure of the 183avalanche angle gives access to the frictional state of the grains 184under very low confining pressure. Typically, for the potato 185starch particles, the confining pressure within the flowing layer 186

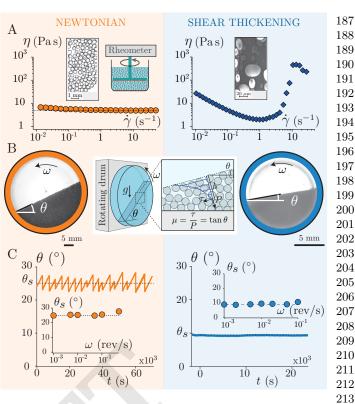


Fig. 1. Steady avalanches in (left) Newtonian and (right) shear thickening suspensions. 214(A) Picture and rheograms (viscosity η versus shear-rate $\dot{\gamma}$) of (left) a Newtonian 215suspension of large glass beads and (right) a shear thickening suspension of potato 216starch particles. Rheograms were obtained in the configuration sketched on the figure using density matched suspensions. (B) (center) sketch of the rotating drum. Pictures 217of a typical steady avalanche for (left) the glass beads immersed in a mixture of Ucon 218oil and water and (right) the potato starch immersed in water. (C) Angle of avalanche 219 θ versus time for (left) the glass beads (right) the potato starch. Insets: steady state 220avalanche angle θ_s versus drum rotation speed ω (see Materials and Methods for 221the detailed description of particles, fluids and experimental protocol).

222
223
224

225

226

is $P \sim 10\phi \Delta \rho g d \simeq 1$ Pa.

For the Newtonian suspension of large glass beads, the 227avalanche angle θ shows classical hysteretic fluctuations [20] 228 around a time averaged angle $\theta_s \simeq 25^\circ$, see picture on figure 2291B (left) and data on figure 1C (left). This angle corresponds 230to a suspension friction coefficient $\mu \simeq 0.47$ which is a usual 231value for frictional particles. The striking result is that, under 232the same flowing conditions, the shear thickening suspension 233of potato starch particles yields a much lower avalanche angle, 234see picture on figure 1B (right) and data on figure 1C (right). 235The suspension can flow steadily with an angle of avalanche as 236small as $\theta_s \simeq 8.5^{\circ}$. This angle corresponds to a suspension fric-237tion coefficient $\mu \simeq 0.15$, showing that the friction coefficient 238 between particles is nearly vanishing. The suspension friction 239 coefficient ($\mu \simeq 0.15$) here is slightly larger than the expected 240value for frictionless spheres ($\mu = 0.105$) because potato starch 241particles are prolate, which geometrically increases the macro-242scopic friction coefficient [25, 26]. Importantly, in the range 243 of drum rotation speeds ω investigated, the avalanche angles 244 reported here do not depend on ω (Fig. 1C left and right 245insets). They thus characterize the frictional properties of the 246suspension in its quasistatic regime, i.e. when the suspension 247reaches its critical jamming state [9]. 248

Compaction and dilatancy. Another robust way to probe the 249250frictional behavior of a suspension is to investigate compaction 251and dilatancy effects [21]. The protocol is the following: particles are first suspended entirely within the drum before letting 252253them sediment (Fig. 2A). The sediment is then compacted 254by gently hitting the drum with a rubber head hammer N_{tabs} 255times. The volume fraction ϕ of the sediment (the ratio of 256the particles volume to the total volume of the sediment) is 257measured throughout this compaction process. Finally, the 258drum is quickly rotated by a fixed angle $\theta_s + 10^\circ$ above the 259steady state avalanche angle, to generate a transient avalanche 260whose angle θ_t is measured versus time.

261

262A conspicuous feature of frictional systems, such as a pile 263of large glass beads, is that it compacts under vibrations. As shown on figure 2B (left), the packing fraction of the 264glass beads sediment, which right after sedimentation starts 265266 from a loose state ($\phi = 0.56 < \phi_c$), progressively increases with the number of taps to eventually reach a dense state 267 $(\phi = 0.61 > \phi_c)$. Remarkably, within this frictional system, 268very different transient avalanches are observed depending on 269the initial preparation of the sediment (Fig. 2C left). For an 270271initial loose packing (0 tap), the avalanche rapidly flows until 272its angle relaxes to an angle much lower than θ_s (the steady 273state avalanche angle measured earlier). Conversely, for an initially compact sediment (120 taps), one observes a long 274delay during which the avalanche stays still. It then slowly 275flows, relaxing to θ_s . Such a drastic change in the avalanche 276dynamics with the packing of the initial sediment relies on a 277278well known pore pressure feedback mechanism [27-29], which 279only applies for dilatant (i.e. frictional) systems [23]. As first described by Reynolds [30], deformation of a dense granular 280281packing of frictional grains requires its dilation. Thus, as the 282drum is tilted for the avalanche to flow, the initially compact 283sediment must dilate. However, dilation in the presence of an 284incompressible interstitial fluid induces a fluid flow: some fluid is sucked within the granular network. This fluid flow presses 285286the grains against each other, thereby enhancing friction. As a result, for a compact pile of frictional grains, the avalanche is 287strongly delayed and then flows slowly relaxing to θ_s [28, 31]. 288Conversely, a loosely packed granular bed tends to compact 289when it deforms. This time, the interstitial fluid is expelled 290from the granular packing, thereby resulting in a fluidization 291292of the grains: the avalanche flows rapidly and relaxes to an 293angle smaller than θ_s .

294

295The compaction and dilatancy effects observed for the large 296glass beads are the phenomenological signature of frictional grains. For frictionless particles, the situation is markedly 297 different since there is only one possible state of compaction 298 $(\phi_c = \phi_{rcp})$ and no dilatancy effects are thus expected under 299shear [23]. This is precisely what we observe with the shear-300 thickening suspension of potato starch particles: tapping the 301 302 settled bed of potato starch particles does not modify its packing fraction (Fig. 2B right) and hardly changes the dynamic of 303 304 the transient avalanches which all relax to θ_s (Fig. 2C right). These experiments again show that, under low confining pres-305sure, potato starch particles behave as if they were frictionless. 306 Note that the maximum packing fraction of the potato starch 307particles, $\phi = 49\%$, may seem small. However this low value 308 309 can be explained by the anisotropic shape of the particles and 310 also their tendency to swell when immersed in water [32].

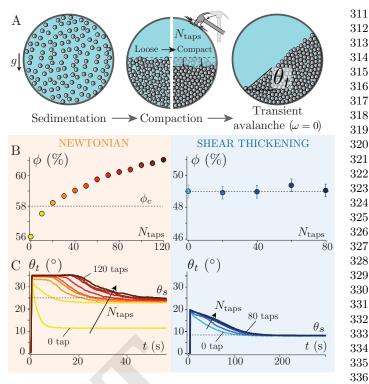


Fig. 2. Compaction and transient avalanches in (left) Newtonian and (right) shear thickening suspensions. (*A*) Sketch of the experimental protocol to study compaction and dilatancy effects. (*B*) Volume fraction of the sediment ϕ versus number of taps $N_{\rm taps}$ (left) for the large glass beads and (right) for the potato starch particles. (*C*) Angle of the transient avalanche θ_t versus time obtained for different initial compactions of the sediment (left) for the large glass beads and (right) for the potato starch particles.

337

338

339

340

341

342

343

344 Tuning microscopic friction using a model suspension. We 345have shown that potato starch particles immersed in water 346produce a shear thickening rheology and are frictionless under 347 low confining pressure. These results are consistent with the 348 frictional transition scenario for shear thickening presented in 349 the introduction [7, 8]. They suggest the existence of a short 350 range repulsion force or a microscopic pressure-dependent 351friction between the starch particles. However, the origin of 352this force and more generally the surface physico-chemistry 353of starch remain unclear [6, 33, 34]. To vary the interaction 354 force between particles and investigate the frictional transition 355within a well-controlled system, we turn to a model suspension 356composed of silica beads immersed in water (Fig. 3A top). 357 We use non-Brownian silica particles of diameter $d = 24 \,\mu \text{m}$ 358 comparable in size to the starch particles. When immersed 359 in water, such silica particles spontaneously develop negative 360 surface charges, which generates an electrostatic repulsive force 361 between the grains [35-37]. Moreover, this surface charge can 362easily be screened by dissolving electrolytes (salt) within the 363 solvent. Increasing the salt concentration decreases the range 364 of the repulsive force, i.e. the Debye length $\lambda_{\rm D}$ (Fig. 3A) 365 bottom). This model system is thus particularly appealing to 366 test the recent frictional transition scenario and clarify the link 367 between microscopic interactions between particles, friction, 368 and the suspension macroscopic rheology. 369

We first use the rotating drum to systematically investigate 370 steady avalanches, compaction and dilatancy effects on two 371 suspensions of silica beads: one with silica beads immersed 372

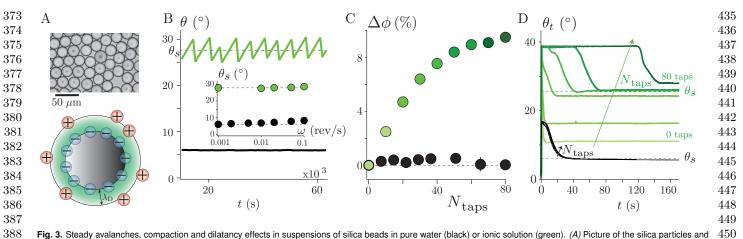
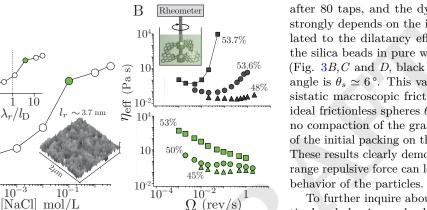


Fig. 3. Steady avalanches, compaction and dilatancy effects in suspensions of silica beads in pure water (black) or ionic solution (green). (A) Picture of the silica particles and 450sketch of a silica bead immersed in an ionic solution. Silica particles spontaneously carry negative charges on their surface when immersed in water. The range of the resulting 451repulsive force, i.e. the Debye length λ_D , can be tuned by changing the ionic concentration of the solvent. (B) Pile slope avalanche angle θ versus time, (C) relative packing 452fraction of the sediment $\Delta \phi = \phi(N_{taps}) - \phi(N_{taps} = 0)$ versus number of taps and (D) transient avalanche angle θ_t versus time for the silica beads in (green) a sodium chloride solution with [NaCl]= 0.1 mol L⁻¹ and (black) in pure water. 453454



409Fig. 4. Frictional transition in silica suspensions when varying the range of the 410repulsive force and link with macroscopic rheology. (A) Steady avalanche angle θ_s 411versus salt concentration [NaCl]. Top inset: steady avalanche angle θ_s versus particle 412roughness normalized by the Debye Length l_r/λ_D . Bottom inset: AFM scan of a 413silica particle surface. The peak roughness is $l_m = 3.73 \pm 0.80$ nm. (B) Bheograms of silica beads suspensions obtained for different volume fractions in solutions of 414 water and NaCl with salt concentration (top) [NaCl]= 10^{-4} mol L⁻¹ and (bottom) 415[NaCl]= 0.1 mol L^{-1} . The effective viscosity is $\eta_{\text{eff}} = \alpha \Gamma / (2\pi \Omega L^3)$, where Γ is 416the torque, Ω the revolution speed and $\alpha \simeq 2.07$ is a calibration constant. Inset: 417sketch of the experimental configuration used to obain the rheograms.

389

390

391392

393

394

395

396

397

398

399

400

401

402

403

404

405

406

407

408

418

А

30

20

10

0

10

40

0

0'1

10

 $\lambda_r/l_{
m D}$

 10^{-3}

10

419in pure water, and the second with the beads immersed in 420a solution of water and NaCl with a large concentration of 421salt ([NaCl] = 0.1 mol L^{-1}) to fully screen the Debye layer. 422 Here again inertia is negligible (St $\sim 5 \, 10^{-3}$) and the flowing 423regime is quasistatic ($\omega \to 0$). As illustrated on figure 3B, C424and D (green data), in the presence of a large concentration 425of salt which screens the repulsive force, the suspension be-426haves as frictional. The steady state avalanche angle is large: 427 $\theta_s~\simeq~27.5\,^{\circ}$, the packing fraction of the sediment evolves from 428 a loose packing right after sedimentation to a dense packing^{*} 429

after 80 taps, and the dynamics of the transient avalanche 456 strongly depends on the initial packing, showing features re-457lated to the dilatancy effects discussed earlier. Conversely, 458 the silica beads in pure water behave as frictionless particles 459(Fig. 3B, C and D, black data). The steady state avalanche 460 angle is $\theta_s \simeq 6^{\circ}$. This value is remarkably close to the qua- 461 sistatic macroscopic friction angle obtained numerically for 462 ideal frictionless spheres $\theta_s = 5.76^{\circ} \pm 0.22$ [23]. Additionally, 463 no compaction of the granular bed and no discernable effect 464 of the initial packing on the transient avalanches are observed. 465These results clearly demonstrate that the presence of a short 466 range repulsive force can lead under low stress to a frictionless 467 468

To further inquire about the microscopic origin of this fric- 469 tionless behavior under low stress, we measured the steady 470 avalanche angle θ_s as a function of the salt concentration 471 [NaCl]. Figure 4A shows that the suspension transits progres- 472sively from frictionless, with $\theta_s \simeq 6^\circ$, in pure water to frictional 473 with $\theta_s \simeq 30^{\circ}$ when the salt concentration [NaCl] is increased. 474 Besides this macroscopic measurement, we also characterized 475 the particle roughness with an AFM and found that the peak 476 roughness of the silica particles is $l_r = 3.73 \pm 0.80$ nm. Since 477 the Debye length is entirely set by the salt concentration: 478 $\lambda_{\rm D} = 0.304 / \sqrt{[{\rm NaCl}]}$ nm (at T = 25 °C) [36], we can plot 479 the steady avalanche angle θ_s as a function of l_r/λ_D (Fig. 4A) 480 top inset). Interestingly, the transition from frictionless to 481 frictional occurs for $l_{\rm r}/\lambda_{\rm D} \sim 1$. This result strongly supports 482the idea that the frictionless state arises from the interpar- 483 ticle repulsive force caused by the electrostatic double layer. 484 When its range is smaller than the particle roughness, this 485 force becomes ineffective to prevent the grains from touch- 486 ing and the system is frictional. According to the scenario 487 described in the introduction [7, 8], the frictional transition 488 should occur when the confining pressure P exerted by the 489weight of the granular layer equals the critical pressure P_c 490which the short range repulsive forces can sustain. Assum- 491 ing that the repulsive force follows an exponential decay as 492 $F_{\rm rep}(z) = F_0 \exp(-z/\lambda_D)[36]$, where z is the distance between 493494

455

⁴³⁰ *The absolute volume fraction is not reported in Fig. 3 since here it depends on the system size 431This size effect can be explained by the large value of the Debye length in pure water ($\lambda_{\rm D} \simeq 1$ $\mu\text{m})\text{,}$ which is not negligible relative to the silica particle diameter [38]. Here, particles may be 432thought of as a hard core of diameter d surrounded by a soft crust of thickness equal to the 433Debye length. The maximum packing of such system, when the confining pressure $P \
ightarrow \, 0,$ is $\phi_{
m max}\,pprox\,\phi_{
m rcp}(1\,-\,3\lambda_{
m D}/d)\,pprox\,0.48.$ However, due to the hydrostatic pressure within the 434

granular bed which depends on the system size, grains deep in the bed must be closer from each 495other than those at the top. The absolute volume fraction may thus lie anywhere between the latter value and 0.64 (random close packing), depending on the system size. 496

497 the particles surfaces, the critical pressure at contact $z = 2l_r$ 498 writes $P_c \sim F_{\rm rep}(2l_r)/(\pi d^2/4) \sim (4F_0/\pi d^2) \exp(-2l_r/\lambda_D)$. 499 Matching it to the confining pressure $P \sim 10\phi\Delta\rho gd$ predicts 500 a transition when $l_r/\lambda_D \sim -(1/2)\log(10\pi\phi\Delta\rho gd^3/4F_0)$. Us-501 ing $F_0/d \sim 1$ mN/m as reported for silica surfaces in NaCl 502 electrolytes [35] yields $l_r/\lambda_D \simeq 1.9$, in fair agreement with the 503 transition observed on figure 4A.

504Finally, we investigate whether for this model suspension. 505 the existence of a frictionless state under low confining pressure 506leads to a shear thickening rheology and if the elimination of 507this state (by screening repulsive forces) restores a Newtonian 508behavior. Rheograms of the silica suspensions were obtained 509using the configuration sketched on the inset of figure 4B. Since 510silica particles are denser than the aqueous suspending fluid, 511we used a double-helix with tilted blades shearing the entire 512sample to avoid sedimentation and maintain the homogeneity 513of the suspension during the measurement. We then define an effective viscosity $\eta_{\rm eff} = \alpha \Gamma / (2\pi \Omega L^3)$ given by the ratio 514of the effective stress Γ/L^3 , where Γ is the torque and L the 515516helix diameter, to the effective shear rate $2\pi\Omega$ given by the 517revolution speed Ω of the helix. The constant $\alpha \simeq 2.07$ is set to ensure that the effective viscosity matches the actual 518519viscosity for a newtonian fluid. We performed rheological 520measurements on two suspensions of silica particles immersed in water with a salt concentration $[NaCl] = 10^{-4} \text{ mol } L^{-1}$ and 521 $[NaCl] = 10^{-1} mol L^{-1}$ respectively, i. e. just before and after 522523the frictional transition observed on figure 4A. First, we find 524that the suspension which has a frictionless state under low con-525fining pressure displays all the features of a shear-thickening 526suspension (Fig. 4B top): continuous shear thickening is 527observed at moderate volume fractions, while larger volume 528fractions lead to a dramatic increase of its effective viscosity 529(by about 4 orders of magnitude). Second, the striking result is 530that when the repulsive force is screened, so that no frictionless 531state exists under low confining pressure, the same suspension 532no longer shear-thickens (Fig. 4B bottom). These measure-533ments corroborate previous rheological characterizations using 534Brownian silica microspheres [17, 39, 40] and confirm the link 535between the existence of a repulsive force, friction and shear 536thickening rheology. 537

$\frac{538}{539}$ Discussion

In this article we propose a pressure-imposed approach, in-540541spired from experiments in granular flows, to directly probe 542the microscopic frictional properties of non-Brownian shear 543thickening suspensions. By systematically investigating steady 544avalanches, compaction, and dilatancy effects, in rotating drums experiments, we provide the first direct proof that 545shear thickening suspensions have a frictionless state under 546 low confining pressure. Unlike Newtonian suspensions of fric-547tional particles [9, 20, 28, 29], shear thickening suspensions 548under low stress flow with a very small avalanche angle, do not 549550compact and show no dilatancy effect. This phenomenology clearly indicates the absence of friction between particles [23] 551552Moreover, by using a model suspension of negatively charged silica beads, we find that lowering the range of the repulsive 553force below the particle roughness makes the suspension tran-554sit from a frictionless to frictional state. The elimination of 555this frictionless state under low confining pressure also sup-556presses the shear thickening behavior of the suspension. These 557experimental results, by linking microscopic contact physics to 558

the suspension macroscopic rheology, provide strong evidences 559that the frictional transition scenario [7, 8] recently proposed 560to explain shear thickening, applies in real suspensions. For 561discontinuous shear thickening to occur, the presence of short 562range repulsive forces able to prevent inter-particle friction at 563low stress thus seems essential. This picture contrasts with 564other models of shear thickening in which idealized lubrica-565tion hydrodynamics [41], confinement effects [42], particule 566migration phenomena [43] or inertia [44, 45] were put forward. 567

The rotating drum configuration used in our study pro-568vides a simple, yet robust way to characterize inter-particle 569friction of dense non-buoyant suspensions. Nevertheless, this 570configuration also has some limitations. When slowly rotat-571ing the drum filled with a non-buoyant suspension, the thin 572flowing layer is on top of a pile experiencing solid rotation. 573Particles thus remain in static contact during long times. For 574microparticles coated with polymers, which are often involved 575in shear thickening, these enduring contacts may age and lead 576to cohesion between grains. In this case, the avalanche angle 577 is no longer constant [46, 47]. In our experiments performed 578with silica particles, small adhesive forces may have affected 579our results as they could for instance explain the slightly large 580avalanche angles measured at high salt concentrations (Fig. 3 581and 4). However, the transition from low to high avalanche 582angles must be dominated by frictional effects as (i) the steady 583avalanche angle saturates as the salt concentration is increased, 584585(ii) the avalanches have a constant slope from the top to the bottom of the avalanche unlike adhesive powders, (iii) adhe-586sion alone without friction would not lead to the dilatancy 587effects observed on figure 3D. 588

589Finally, we emphasize that the rotating drum configuration gives access to the grains frictional properties in the limit of 590low confining pressure $(P \rightarrow 0)$ and in the quasistatic regime, i. 591e. when the viscous number of the suspension $\mathcal{J} = \eta_f \dot{\gamma} / P \to 0$. 592Interestingly, we were still able to evidence the frictional tran-593sition predicted in the recent model by lowering the critical 594pressure P_c while the confining pressure P remained fixed (see 595Fig. 4A). To fully explore the recent models, this transition 596should also be addressed by varying P while keeping P_c con-597 stant, and also by varying the viscous number \mathcal{J} . Recently, 598promising devices have been developed opening the route to 599600 pressure-imposed rheometry of dense suspensions, but they are so far limited to the study of macroscopic particles [9]. Extend-601 ing such pressure-imposed approaches to suspensions of shear 602 thickening and colloidal particles represents a challenging, yet 603 very exciting issue for future studies. 604 605

Materials and Methods

- 606 607
- 608 609

610

611

612

613

614

615

Particles. The grains used in figure 1 and 2 (left) for the Newtonian suspension are large glass beads of diameter $d = 487 \pm 72 \,\mu\text{m}$ and density $\rho_p = 2500 \text{ kg m}^{-3}$. The grains used in figure 1 and 2 (right) for the shear thickening suspension are potato starch particles of major axis $d = 25 \pm 15 \,\mu\text{m}$ and (dry) density $\rho_p = 1500 \text{ kg m}^{-3}$. The silica beads used in figure 3 and figure 4 are commercial particles from Microparticles GmbH with diameter $23.46 \pm 1.06 \,\mu\text{m}$ and density $\rho_p = 1850 \text{ kg m}^{-3}$.

Rotating drums experiments. The drum used for the large glass beads (Fig. 1*B* left) has a diameter of 52 mm and a depth of 10 mm with a coarsened side wall. It is filled with a mixture of Ucon oil and pure (micro-filtered) water of viscosity $\eta_f = 57$ mPas and density $\rho_f = 1005$ kg m⁻³. The drum used for potato starch 620 621 (Fig. 1B right) and silica particles (Fig. 3 and 4) has a diameter 622 of 12 mm and a depth of 3 mm with a coarsened side wall. It is filled with pure water or sodium chloride solutions. Note that to 623 avoid aging of the potato starch, the small drum was surrounded 624by a thermal bath maintaining its temperature at $7\,^\circ\!\mathrm{C}.$ The drums 625were mounted on a precision rotating stage (M-061PD from PI 626 piezo-nano positioning). To perform the experiment, the grains were first suspended by rotating the drum at $90^{\circ}s^{-1}$. Then, the 627 rotating speed ω was set to the desired value and pictures were 628taken using a Nikon D300S camera. Compaction experiments, in 629 figures 2 and 3, consisted in dropping a rubber head hammer on the 630 drum always from the same height in sequences of 10 taps. Between each sequence, a waiting time was respected to let the system relax. 631 The relative variation of the packing fraction $\Delta \phi$ was inferred by 632 image analysis from the variation of the area of the granular bed. 633

634 Rheological measurements. The rheograms of figure 1 were obtained 635in the configuration sketched in the inset of that figure. To perform 636 rheological measurements with a large gap (up to 10 mm required 637 for the large glass beads) in a plane-plane geometry, the top plate 638 (diameter 50 mm) is fully immersed in the suspension, which itself 639 is contained in a cylindrical vessel (diameter 60 mm). In both cases, 640 the particles were density matched with the suspending fluid to 641avoid sedimentation. For the large glass beads, the suspending fluid 642 was a mixture of water (30 % wt), glycerol (13 % wt) and sodium 643polytungstate (57 % wt). For the potato starch, it was a mixture 644 of water (45 % wt) and cesium chloride (55 % wt). The viscosity is 645 obtained from increasing and decreasing ramps of shear rate after 646

649 1. Barnes H (1989) Shear-thickening ("dilatancy") in suspensions of nonaggregating solid particles dispersed in newtonian liquids. *Journal of Rheology* 33(2):329–366.

647

648

- 650 2. Waitukaitis SR, Jaeger HM (2012) Impact-activated solidification of dense suspensions via
- dynamic jamming fronts. Nature 487(7406):205–209.
 Fernandez N (2014) From Tribology to Rheology: Impact of interparticle friction in the shear thickness of one Province currenting dependence. IEEE Tribology to Rheology: Impact of Interparticle friction in the shear thickness of one Province current on the shear the shear
- thickening of non-Brownian suspensions, PhD dissertation. (ETH–Zürich).
 4. Wagner NJ, Brady JF (2009) Shear thickening in colloidal dispersions. Physics Today
- 654 62(10):27-32.
 5. Lin NY. Ness C. Cates ME, Sun J, Cohen I (2016) Tunable shear thickening in suspensions.
- 655
 5. Lin NY, Ness C, Cates ME, Sun J, Conen 1 (2016) Tunade shear thickening in suspensions. *Proceedings of the National Academy of Sciences* 113(39):10774–10778.
- 6556
 6. Brown E, Jaeger HM (2014) Shear thickening in concentrated suspensions: phenomenology, mechanisms and relations to jamming. *Reports on Progress in Physics* 77(4):046602.
- Seto R, Mari R, Morris JF, Denn MM (2013) Discontinuous shear thickening of frictional hardsphere suspensions. *Phys. Rev. Lett.* 111:218301.
- 8. Wyart M, Cates ME (2014) Discontinuous shear thickening without inertia in dense non-brownian suspensions. *Phys. Rev. Lett.* 112:098302.
- Boyer F, Guazzelli É, Pouliquen O (2011) Unifying suspension and granular rheology. *Physical Review Letters* 107(18):188301.
- Mari R, Seto R, Morris JF, Denn MM (2014) Shear thickening, frictionless and frictional rheologies in non-brownian suspensions. *Journal of Rheology* 58(6):1693–1724.
- 11. Lee S, Spencer ND (2008) Sweet, hairy, soft, and slippery. *Science (Washington, DC, United States*) 319(5863):575–576.
- 665
 12. Silbert LE (2010) Jamming of frictional spheres and random loose packing. Soft Matter 6(13):2918–2924.
- and a state of the set o
- Guy BM, Hermes M, Poon WCK (2015) Towards a unified description of the rheology of hard-particle suspensions. *Phys. Rev. Lett.* 115:088304.
- Lin NYC et al. (2015) Hydrodynamic and contact contributions to continuous shear thickening in colloidal suspensions. *Phys. Rev. Lett.* 115:228304.
 Blance Factors E. Betrars E. Partiers E. (2011) Local transient theological hological holog
- 16. Blanc F, Peters F, Lemaire E (2011) Local transient rheological behavior of concentrated suspensions. *Journal of Rheology* 55(4):835–854.
- 17. Royer JR, Blair DL, Hudson SD (2016) Rheological signature of frictional interactions in shear thickening suspensions. *Phys. Rev. Lett.* 116:188301.
- 674
 18. Cwalina CD, Wagner NJ (2014) Material properties of the shear-thickened state in concentrated near hard-sphere colloidal dispersions. *Journal of Rheology* 58(4):949–967.
- Forterre Y, Pouliquen O (2008) Flows of dense granular media. Annu. Rev. Fluid Mech.
 40:1–24.
- 677
 20. Courrech du Pont S, Gondret P, Perrin B, Rabaud M (2003) Granular avalanches in fluids
 678 Physical review letters 90(4):044301.
- Andreotti B, Forterre Y, Pouliquen O (2013) Granular media: between fluid and solid. (Cambridge University Press).
- Chialvo S, Sun J, Sundaresan S (2012) Bridging the rheology of granular flows in three regimes. *Phys. Rev. E* 85:021305.
- Peyneau PE, Roux JN (2008) Frictionless bead packs have macroscopic friction, but no dilatancy. *Phys. Rev. E* 78:011307.

683 a pre-shear. No migration effects were noticable. The rheograms 684 of figure 4B were obtained in a different configuration since the 685 need to control physico-chemistry (salt concentration) does not allow us to match the suspending fluid density. The configuration, 686 sketched in the inset of figure 4B, uses a double-helix with tilted 687 blades shearing the entire sample to maintain the homogeneity of 688 the suspension during the measurement. The suspension volume 689 690 fraction is controlled by first letting the particles settle down and 691 adjusting the liquid level at the pile interface, which defined the 692 packing fraction in the loose state, then adding a given amount of 693 liquid. For each measurement, the suspension is first thoroughly resuspended at a high rotation rate (1 rev/s) while vibrating the 694695 container to prevent shear thickening [5]. The rotation rate is then 696 set to a given value and the constat torque is measured before the 697 effect of sedimentation is observed. In all cases, torques and rotation rates were measured using an Anton-Paar MCR 501 rheometer. 698

700 **ACKNOWLEDGMENTS.** We are thankful to Sarah Hormozy and 701 Pauline Dame for helping us with preliminary experiments, Alain Rangis from CINAM for performing the AFM measurements and our 702 technical staffs at IUSTI for building the experiments. This work was 703 supported by the European Research Council under the European 704 Union Horizon 2020 Research and Innovation programme (ERC 705grant agreement No. 647384) and by the Labex MEC (ANR-10-LABX-0092) under the A*MIDEX project (ANR-11-IDEX-0001-02) 706 funded by the French government program Investissements d'Avenir. 707

699

708

- 70971024 GDRMiDi (2004) On dense granular flows. The European Physical Journal E 14(4):341-365. 71125. Azéma E, Radjaï F (2010) Stress-strain behavior and geometrical properties of packings of 712elongated particles. Physical Review E 81(5):051304. Guo Y, Wassgren C, Hancock B, Ketterhagen W, Curtis J (2013) Granular shear flows of flat 71326. disks and elongated rods without and with friction. Physics of Fluids 25(6):063304. 71427 Iverson RM (1997) The physics of debris flows. Reviews of geophysics 35(3):245-296. 715 Pailha M, Nicolas M, Pouliguen O (2008) Initiation of underwater granular avalanches: Influ-28. ence of the initial volume fraction. Physics of Fluids 20(11):111701. 71629 Jerome JJS, Vandenberghe N, Forterre Y (2016) Unifying impacts in granular matter from 717 quicksand to cornstarch. Physical Review Letters 117(9):098003. 30 Reynolds O (1885) LVII. On the dilatancy of media composed of rigid particles in contact. 718With experimental illustrations. The London, Edinburgh, and Dublin Philosophical Magazine 719and Journal of Science 20(127):469-481 72031. Rondon L, Pouliquen O, Aussillous P (2011) Granular collapse in a fluid: role of the initial volume fraction. Physics of Fluids 23(7):073301. 721Hellman N, Boesch T, Melvin E (1952) Starch granule swelling in water vapor sorption. Jour-32 722nal of the American Chemical Society 74(2):348-350. 723 33 Freundlich H, Röder H (1938) Dilatancy and its relation to thixotropy. Transactions of the Faraday Society 34:308-316. 724Waduge RN, Xu S, Bertoft E, Seetharaman K (2013) Exploring the surface morphology of 34. 725developing wheat starch granules by using atomic force microscopy. Starch-Stärke 65(5-7266):398-409 Vigil G, Xu Z, Steinberg S, Israelachvili J (1994) Interactions of silica surfaces. Journal of 35. 727 Colloid and interface science 165(2):367-385. 72836 Israelachvili JN (2011) Intermolecular and surface forces. (Academic press) 37 Valmacco V et al. (2016) Dispersion forces acting between silica particles across water: influ-729 ence of nanoscale roughness. Nanoscale Horizons 1(4):325-330. 730 38 Watanabe H et al. (1999) Nonlinear rheology of concentrated spherical silica suspensions: 3. 731 concentration dependence. Rheologica acta 38(1):2-13. 39. Boersma WH, Laven J, Stein HN (1990) Shear thickening (dilatancy) in concentrated disper-732 sions. AIChE journal 36(3):321-332. 733Lootens D, Van Damme H, Hémar Y, Hébraud P (2005) Dilatant flow of concentrated suspen-40. 734 sions of rough particles. Physical review letters 95(26):268302. 41. Phung TN, Brady JF, Bossis G (1996) Stokesian dynamics simulation of brownian suspen-735 sions. Journal of Fluid Mechanics 313:181-207. 736 42. Brown E, Jaeger HM (2012) The role of dilation and confining stresses in shear thickening of dense suspensions. Journal of Rheology 56(4):875-923. 737 43. Fall A et al. (2015) Macroscopic discontinuous shear thickening versus local shear jamming 738 in cornstarch. Physical review letters 114(9):098301. 739 Fall A, Lemaître A, Bertrand F, Bonn D, Ovarlez G (2010) Shear thickening and migration in 44. granular suspensions. Physical review letters 105(26):268303. 74045. Fernandez N et al. (2013) Microscopic mechanism for shear thickening of non-brownian sus-741pensions. Physical review letters 111(10):108301. Alexander AW et al. (2006) Avalanching flow of cohesive powders. Powder Technology 74246. 164(1):13-21. 743
- Liu P, Yang R, Yu A (2011) Dynamics of wet particles in rotating drums: effect of liquid surface tension. *Physics of fluids* 23(1):013304.