

A tale of two gyres: Contrasting distributions of dissolved cobalt and iron in the Atlantic Ocean during an Atlantic Meridional Transect (AMT-19)

Rachel U. Shelley, Neil J. Wyatt, Glenn A. Tarran, Andrew P. Rees, Paul J. Worsfold, Maeve C. Lohan

▶ To cite this version:

Rachel U. Shelley, Neil J. Wyatt, Glenn A. Tarran, Andrew P. Rees, Paul J. Worsfold, et al.. A tale of two gyres: Contrasting distributions of dissolved cobalt and iron in the Atlantic Ocean during an Atlantic Meridional Transect (AMT-19). Progress in Oceanography, 2017, 158, pp.52-64. 10.1016/j.pocean.2016.10.013. hal-01483143

HAL Id: hal-01483143

https://hal.science/hal-01483143

Submitted on 19 May 2020

HAL is a multi-disciplinary open access archive for the deposit and dissemination of scientific research documents, whether they are published or not. The documents may come from teaching and research institutions in France or abroad, or from public or private research centers.

L'archive ouverte pluridisciplinaire **HAL**, est destinée au dépôt et à la diffusion de documents scientifiques de niveau recherche, publiés ou non, émanant des établissements d'enseignement et de recherche français ou étrangers, des laboratoires publics ou privés.

A tale of two gyres: Contrasting distributions of dissolved cobalt and iron in the Atlantic Ocean during an Atlantic Meridional Transect (AMT-19)

R.U. Shelley, N.J. Wyatt, G.A. Tarran, A.P. Rees, P.J. Worsfold, M.C. Lohan

4

6

7

8

9

10

11

12

13

14

15

16

17

18

19

20

21

22

23

24

25

26

27

1

2

3

5 ABSTRACT

Cobalt (Co) and iron (Fe) are essential for phytoplankton nutrition, and as such constitute a vital link in the marine biological carbon pump. Atmospheric deposition is an important, and in some places the dominant, source of trace elements (TEs) to the global ocean. Dissolved cobalt (dCo) and iron (dFe) were determined along an Atlantic Meridional Transect (AMT-19; Oct/Nov 2009) between 50 °N and 40 °S in the upper 150 m in order to investigate the behaviour and distribution of these two essential, bioactive TEs. During AMT-19, large differences in the distributions of dCo and dFe were observed. In the North Atlantic gyre provinces, extremely low mixed layer dCo concentrations (23 ± 9 pM) were observed, which contrasts with the relatively high mixed layer dFe concentrations (up to 1.0 nM) coincident with the band of highest atmospheric deposition (~5-30 °N). In the South Atlantic gyre, the opposite trend was observed, with relatively high dCo (55 \pm 18 pM) observed throughout the water column, but low dFe concentrations (0.29 \pm 0.08 nM). Given that annual dust supply is an order of magnitude greater in the North than the South Atlantic, the dCo distribution was somewhat unexpected. However, the distribution of dCo shows similarities with the distribution of phosphate (PO₄³⁻) in the euphotic zone of the Atlantic Ocean, where the North Atlantic gyre is characterised by chronically low PO₄, and higher concentrations are observed in the South Atlantic gyre (Mather et al., 2008), suggesting the potential for a similar biological control of dCo distributions. Inverse correlations between dCo and Prochlorococcus abundance in the North Atlantic gyre provinces, combined with extremely low dCo where nitrogen fixation rates were highest (~20-28° N), suggests the dominance of biological controls on dCo distributions. The contrasting dCo and dFe distributions in the North and South Atlantic gyres provides insights into the differences

between the dominant controls on the distribution of these two bioactive trace metals in the central Atlantic Ocean.

30

31

32

33

34

35

36

37

38

39

40

41

42

43

44

45

46

47

48

49

50

51

52

53

28

29

INTRODUCTION

Cobalt (Co), like iron (Fe), is essential for phytoplankton growth (e.g. Morel et al. 1994; Saito et al. 2002; Sunda and Huntsman, 1995a; 1995b; Timmermans et al. 2001; Rodriguez and Ho., 2015). Cobalt is the metal centre in the vitamin B₁₂.(cobalamin) complex which is essential for the synthesis of amino acids, deoxyriboses, and the reduction and transfer of single carbon fragments in many biochemical pathways. Cobalt is required for the de novo synthesis of vitamin B₁₂ by marine prokaryotes (Bonnet et al. 2010). However, the majority of eukaryotic marine phytoplankton are B vitamin auxotrophs, acquiring their vitamin B₁₂ requirements through a symbiotic relationship with bacteria (Croft et al., 2005; Cruz-Lopez and Maske, 2016), although this pathway might not be a simple linear flux from producer to consumer (Helliwell et al., 2016). Cobalt is also the metal co-factor in the metalloenzyme, carbonic anhydrase (CA), which is required for inorganic carbon acquisition by Prochlorococcus, and Synechococcus (Sunda and Huntsman, 1995a; Saito et al., 2002). In addition, Trichodesmium require Co for nitrogen fixation (Rodriguez and Ho, 2015), and Co can substitute for zinc (Zn) as the metal co-factor of the protein PhoA in the enzyme alkaline phosphatase (AP) (Gong et al., 2005; Sunda and Huntsman, 1995a). The production of AP facilitates acquisition of phosphorus (P) from the organic-P pool by phytoplankton and bacteria (e.g. Mahaffey et al., 2014). In addition, the strong correlation between dissolved Co (dCo) and inorganic-P (phosphate,PO₄) in the upper water column, across diverse oceanic regimes (Saito and Moffett, 2002; Noble et al., 2008; 2012; Bown et al., 2011; Dulaquais et al., 2014a; Baars and Croot, 2015), indicates the nutritive role of Co.

The role of iron (Fe) as an essential requirement for phytoplankton growth is well documented (e.g. Martin et al., 1990; Coale et al, 1996; Boyd et al., 2007). For example,

photosystems I and II are Fe intensive, and Fe is required for enzymatic process at nearly all stages of the microbial nitrogen cycle, including nitrogen fixation (Morel and Price, 2003; Küpper et al., 2008; Richier et al., 2012). Despite Fe being the fourth most abundant element in the Earth's crust, dissolved Fe (dFe) is often only present at trace concentrations (< 0.5 nM) in oxygenated surface waters of the open ocean (Blain et al., 2008; Measures et al., 2008; Ussher et al., 2013). Consequently, primary production is limited by low Fe-availability in 30 - 40% of the world's oceans (Moore et al., 2002; Boyd and Ellwood, 2010). In the Atlantic Ocean, a number of studies have demonstrated that primary production can be under Fe-stress or limitation, seasonally in association with the spring bloom. (Moore et al., 2006; Nielsdottir et al., 2009), as well as in regions where subsurface nutrient supply is enhanced (Moore et al., 2013, and references therein). The supply of Aeolian Fe is also a key control on the distribution of diazotrophs (Mills et al., 2004; Moore et al., 2009). In addition to Fe, light, macronutrients (N, P, Si), vitamins (e.g. B₁₂) and micronutrients (e.g. Co, Zn) may also (co-)limit marine productivity (Bertrand et al., 2007; Saito et al., 2008; Moore et al., 2013; Browning et al., 2014).

A major vector of trace elements (TEs) to Atlantic surface waters is atmospheric deposition (Jickells et al., 2005; Baker et al., 2006; 2007; Sarthou et al., 2007; Buck et al., 2010; Evangelista et al., 2010; Ussher et al., 2013; Shelley et al., 2015), much of which originates from Northwest Africa (Prospero and Carlton, 1972). An estimated 240 ± 80 Tg of dust is transported westwards annually (Kaufman et al., 2005), primarily during the summer months. Approximately 40% of annual global dust deposition occurs in the North Atlantic Ocean (Jickells et al., 2005); the majority of this into waters beneath the Saharan dust plume (~ 5 - 30° N) (Mahowald et al., 1999; Prospero et al., 2002; Kaufman et al., 2005). Hence, it is between these latitudes that surface Fe concentrations are highest (Measures et al., 2008; Fitzsimmons et al., 2013; Ussher et al., 2013). Wet deposition in the Intertropical Convergence Zone (ITCZ) scavenges aerosols from the atmosphere, effectively preventing the southwards transport of North African aerosols (Schlosser et al.,

2013). Thus the seasonal migration of the ITCZ drives the latitudinal gradient in aerosol dust loading (Prospero and Carlson, 1972; Doherty et al., 2012: 2014; Tsamalis et al., 2013), and hence surface water Fe concentrations and results in a concomitant shift in the latitudinal distribution of diazotrophy and corresponding dissolved inorganic-P depletion (Schlosser et al., 2013). Despite Co being less abundant in crustal material than Fe (Fe 3.9%, Co 0.002%; Rudnick and Gao, 2003), atmospheric deposition is a source of Co to surface waters. (Shelley et al., 2012; Dulaquais et al., 2014a). Consequently, we anticipated that Co concentrations would also be highest under the Saharan plume due to the sheer volume of dust that is deposited.

Another important source of trace metals to remote Atlantic surface waters is through vertical mixing. This mechanism reportedly provides ~ 5-35 % of the dFe input flux to the Atlantic mixed layer (Ussher et al., 2013). Vertical mixing is particularly important in the tropics where elevated sub-surface dFe concentrations are associated with low oxygen, upwelled water (Bergquist and Boyle, 2006; Measures et al., 2008; Fitzsimmons et al., 2013; Ussher et al., 2013). On the other hand, lateral advection of Fe from shelf regions to the remote Atlantic Ocean is reported to range from minimal (Laes et al., 2007; Ussher et al., 2007; Noble et al., 2012; Fitzsimmons et al., 2013) to significant in the vicinity of 20 °N (Rijkenberg et al. (2012). For Co, understanding the contribution of these sources is hindered by a relative paucity of data. However, lateral transport has recently been reported in both the eastern and western basins of the Atlantic (Noble et al., 2012; Dulaquais et al., 2014a; 2014b).

Iron and Co distributions are also strongly influenced by both redox speciation and organic complexation. Although Fe²⁺ is the more bioavailable form of Fe (Shaked and Lis, 2012), the thermodynamically favoured species of Fe in oxic seawater (pH 8) is Fe³⁺. However, Fe³⁺ is relatively insoluble under these conditions, and is rapidly scavenged from the water column and forms insoluble Fe³⁺ oxyhydroxides (Liu and Millero, 2002). Chelation by organic ligands increases the solubility of Fe in seawater; both strong (e.g.

siderophores) and weaker ligand classes (e.g., humics) have been shown to be play a role in maintaining Fe in solution (Mawji et al., 2008; Croot and Heller, 2012; Heller et al., 2013; Buck et al., 2015). Similarly, Co²⁺ in also thermodynamically favoured in oxic seawater, and Co forms strong organic complexes (Ellwood and van den Berg, 2001; Saito and Moffett, 2001; Baars and Croot, 2015).

The primary removal mechanism for Co and Fe from the euphotic zone is through biological uptake (Martin and Gordon, 1988; Moffett and Ho, 1996). In addition, adsorptive scavenging on to particles (Moffett and Ho, 1996; Johnson et al., 1997; Wu et al., 2001; Bruland and Lohan, 2003) and aggregation and sinking (Croot et al., 2004) are also important removal pathways for both Co and Fe.

The Atlantic Meridional Transect (*AMT*) programme provides an ideal platform to investigate Co and Fe cycling in the upper Atlantic Ocean and the role of these metals on climate-relevant biological processes. Here we report the geographical distribution and biogeochemistry of Co and Fe in the upper water column along a 12,000 km, gyre-centred transect of the Atlantic Ocean (*AMT-19*) between ~ 50° N and 40° S. As our knowledge of Fe biogeochemistry is arguably more advanced than for Co, the following discussion aims to develop our understanding of Co biogeochemistry in the upper water column (≤ 150 m) of the Atlantic Ocean between 50° N and 40 °S by making comparisons with dissolved Fe distributions from this and earlier studies.

MATERIALS AND METHODS

Sampling

Twenty nine stations were sampled during cruise *AMT-19* (13/10/09–28/11/09) from Falmouth, UK to Punta Arenas, Chile, on board the *R.R.S. James Cook* (Fig. 1). Stations were sampled from the six biogeographical provinces listed in Figure 1, described by Longhurst (1998). In this study, the distribution of salinity, temperature, dCo, dFe and

macronutrients (nitrate and phosphate) were used to identify the province boundaries (Table 1). The assigned province boundaries are subject to small-scale variations due to their seasonal drift, as is the ITCZ, a region that forms the boundary between the atmospheric hemispheres which migrates seasonally from a position centred at ~5°N in boreal winter to ~10°N in the boreal summer (Sultan and Janicot, 2000).

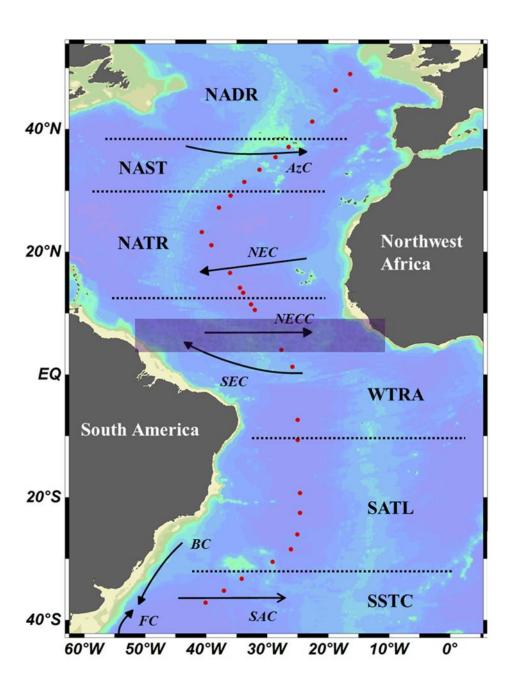


Figure 1. AMT-19 cruise track, showing the 29 water column stations and the biogeochemical provinces (Longhurst, 1998) defined in this study: North Atlantic Drift (NADR,38-56°N), North Atlantic Gyre (NAST,30-38°N), North Atlantic Tropical Gyre (NATR,12-30°N), Western Tropical Atlantic (WTRA,12°N-10°S), South Atlantic Gyre (SATL,10-33°S), and South Atlantic Subtropical Convergence (SSTC, 33-55°S), and Atlantic Ocean surface currents: AzC = Azores Current, NEC = North Equatorial Current, NECC = North Atlantic Counter Current, SEC = South Equatorial Current, BC = Brazil Current, SAC = South Atlantic Current, FC = Falklands Current. The approximate position of the ITCZ (4-9°N with the most intense rain activity between 4-5°N) during November 2009 was identified from the Giovanni data product (http://giovanni.sci.gsfc. nasa.gov), and is marked by the shaded box.

Samples for the determination of dCo and dFe were collected from 10 L trace metal-clean Teflon coated Ocean Test Equipment (OTE) bottles, attached to a titanium CTD rosette. Samples for macronutrients were collected from ten depths during each titanium CTD rosette deployment to correspond with trace metal sampling, and additionally from standard 20 L Niskin bottles fitted to a stainless steel CTD rosette (Seabird), thus providing high resolution profiling along the cruise track. All ship-based trace metal sample handling was conducted in a pressurised clean van. Seawater samples for dCo and dFe were filtered into acid-cleaned, low density polyethylene (LDPE) bottles (Nalgene) using a 0.2 µm Sartobran 300 filter capsule (Sartorius) and acidified to pH 1.7-1.8 (0.024 M) with ultraclean hydrochloric acid (HCl, Romil SpA) inside a class-100 laminar flow hood. Samples for the determination of TdFe were not filtered prior to acidification to 0.024 M HCl. All samples were then double zip-lock bagged for storage prior to analysis in the home laboratory.

Dissolved cobalt determination

Dissolved Co was determined in the ISO accredited clean room facility (ISO 9001) at Plymouth University, UK by flow injection with chemiluminescence detection (FI-CL; Shelley et al., 2010). Briefly, the flow injection manifold was coupled with a photomultiplier tube (Hamamatsu, model H 6240-01). The dCo was determined in UV-irradiated samples (3 h;

400 W medium-pressure Hg lamp, Photochemical Reactors) from the chemiluminescence produced from the catalytic oxidation of pyrogallol (1,2,3-trihydroxybenzene), the chemiluminescence emission was recorded using LabVIEW v.7.1 software. Due to the extremely stable nature of organic complexes of Co in seawater, several studies have demonstrated the requirement to UV irradiate samples prior to analysis in order to liberate strongly-complexed Co (Vega and van den Berg, 1997; Donat and Bruland, 1988; Saito et al., 2005; Shelley et al., 2010). During all analytical runs UV-irradiated SAFe D2 reference samples were analysed (n = 4; measured value, 50 ± 2 pM; consensus value 46 ± 3 pM). Typically, blank values were 4 ± 1 pM (n = 8), with a detection limit of 3 pM (blank + 3σ).

Dissolved and total dissolvable iron determination

Dissolved Fe and total dissolvable Fe (TdFe; unfiltered seawater) were also determined using FI-CL in the same clean room facility as the dCo. The Fe FI-CL method used in this study was based on the method originally described by Obata et al. (1993) and modified by de Baar et al. (2008). Briefly, measurements were made based on the catalytic oxidation of luminol (5-amino-2,3-dihydrophthalazine-1,4-dione; Aldrich) by hydrogen peroxide (H_2O_2) in the presence of Fe. As this method detects Fe(III), this study used a H_2O_2 oxidation step whereby H_2O_2 (10 nM) was added to each sample 1 h prior to the determination of Fe(III) (Lohan et al., 2005). Chemiluminescence emission was detected by a Hamamatsu photomultiplier tube (model H 6240-01) and recorded using LabVIEW v.7.1 software. The accuracy of the method was assessed for every analytical run by the determination of dFe in SAFe S and D1 seawater reference materials. The concentrations of dFe measured in the SAFe reference samples were in good agreement with the consensus values (measured value, $S = 0.12 \pm 0.04$ nM, n = 13; D1 = 0.72 ± 0.08 n = 14; consensus value, $S = 0.093 \pm 0.008$ nM; D1 = 0.67 ± 0.04).

Consensus values for dCo and dFe were reported to the GEOTRACES

Intercalibration Committee in 2010 (dCo) and 2011 (dFe), and are available

at:http://geotraces.org/science/intercalibration/322-standards-and-reference-materials.

Nutrients, temperature, salinity and chlorophyll-a

Dissolved inorganic macronutrients, phosphate (PO_4^{3-}) and nitrate ($NO_2^{-} + NO_3^{-} = \Sigma$ NO_3) were analysed on-board within 3-4 h of collection using a 5-channel segmented flow autoanalyser (Bran and Luebbe, AAII AutoAnalyzer) following standard colorimetric procedures (Grashoff et al. 1983) modified by Woodward et al. (1999). Low-level nutrients were not determined using liquid wave guides during *AMT*-19.

Salinity, temperature and dissolved O₂ were measured using a CTD system (Seabird 911+). Dissolved O₂ was determined by a Seabird SBE 43 O₂ sensor. Salinity was calibrated on-board using discrete samples taken from the OTE bottles using an Autosal 8400B salinometer (Guildline), whilst dissolved O₂ was calibrated using an automated photometric Winkler titration system (Carritt and Carpenter, 1966). Chlorophyll fluorescence and beam attenuation were determined using an Aquatraka MkIII fluorometer and Alphatraka MkII transmissometer (Chelsea Instruments), respectively. Sampling depths were determined by reference to the *in situ* fluorescence, temperature, salinity and irradiance (photosynthetically active radiation, PAR, 400–700 nm) profiles, to include 97%, 55%, 33%, 14%, 1% and 0.1% PAR levels. For chlorophyll-a determination, samples were filtered (0.2 µm polycarbonate) and the filters extracted in 10 mL of 90 % acetone overnight at 4° C (Welschmeyer et al., 1994). The chlorophyll-a extract was measured on a pre-calibrated (pure chlorophyll-a standard, Sigma-Aldrich) Turner Designs Trilogy 700 fluorimeter.

Prochlorococcus and Synechococcus were enumerated by flow cytometry using a Becton Dickinson FACSort (Oxford, UK) flow cytometer equipped with an air-cooled laser providing blue light at 488 nm (Tarran et al. 2006).

The trace metal (dCo, dFe and TdFe) data, ancillary data and a full station list are available at: http://www.bodc.ac.uk/projects/uk/amt/

RESULTS

Hydrographic setting and macronutrient distributions

The six biogeographical provinces used in this study are shown in Figure 1. Note that the North Atlantic gyre is divided into two separate provinces; the North Atlantic subtropical gyre (NAST) and the North Atlantic tropical gyre (NATR). In these provinces, the thermohaline structure of the upper water column (Fig. 2) is primarily determined by the water masses that occupy each region and the relative evaporation and precipitation rates. In the North Atlantic, the lowest upper water column temperatures (12-22°C) were observed in the NADR. Here, the water column displayed weak thermohaline stratification, characteristic of high wind stress in the NADR during boreal autumn (Longhurst, 1998).

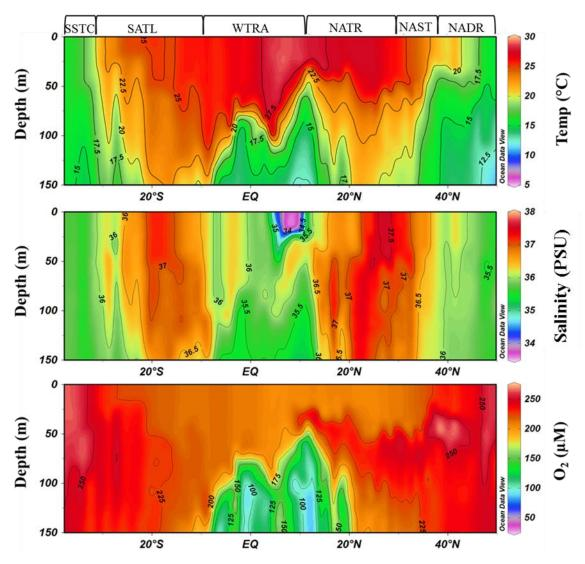


Figure 2. The distributions of temperature (top), salinity (middle) and dissolved oxygen (bottom) in the upper 150 m of the Atlantic Ocean during *AMT*-19, with the biogeochemical provinces marked above (refer to Figure 1 for acronyms). Stations were sampled approximately every 1-1.5° of latitude at a 1 m depth resolution.

In the NAST, the introduction of warmer (> 20° C), more saline (> 36.5), water from the Gulf Stream enters via the Azores Current (AC, centred at 35-36 °N) (Aiken et al., 2000) resulting in a mixed layer depth of between 40 and 50 m. Further south in the NATR, the North Equatorial Current (NEC, centred at 15 °N) supplies water with salinity > 37, due to the high rates of evaporation at these latitudes. Consistent with previous *AMT* observations (Aiken et al., 2000; Robinson et al., 2006), the NEC was observed to depths of ~ 150 m between 20 and 26° N during *AMT*-19.

Towards the southern extent of the NATR province, a plume of cooler (< 20° C), fresher (< 36), lower oxygen (< 150 µM) upwelled water was clearly visible below 60 m (Fig. 2). This oxygen minimum zone (OMZ), which extended throughout the tropical Atlantic to the southern boundary of the WTRA, results from the divergence between the North Equatorial Current (NEC) at \sim 10° N, and the divergence between the NECC and the South Equatorial Current (SEC) at \sim 2° S (Hastenrath and Merle, 1987; Longhurst, 1998; Aiken et al., 2000) (Fig. 1). Mixed layer depths (defined as the depth at which potential density differed by 0.05 kg m⁻³ from the surface) in the WTRA varied between 9 and 95 m. Throughout the upper 150 m of the WTRA low salinity (< 36.5) water, relative to the sub-tropical gyres, was observed caused by dilution through excess precipitation over evaporation (Aiken et al., 2000).

A surface salinity minimum (< 35) was observed in the WTRA between ~6 and 10° N to a depth of 30 m (Fig. 2), a common feature that can arise from either converging air masses and subsequent high precipitation rates in the ITCZ, or from Amazon Water transported eastwards across the Atlantic by the NECC (Aiken et al., 2000). However, no elevation in surface silicate concentration (data not shown), which would be indicative of Amazon Water, was observed during *AMT*-19. In addition, two intense rainfall events were recorded between 6 and 9 °N during the cruise, suggesting that the high rates of precipitation that characterise the ITCZ could be the cause of the WTRA salinity minimum.

As observed during earlier AMT studies (Robinson et al., 2006), a gradual latitudinal decrease in sea surface temperature and salinity was observed in the SATL (10-33° S) and into the SSTC (33-38° S), a manifestation of the decrease in evaporation rates associated with lower temperatures at higher latitudes. An increase in the westerly winds as the ship travelled south, coupled with increased downwelling associated with the anti-cyclonic circulation of the sub-tropical gyre (Longhurst, 1998; Ussher et al., 2013), resulted in a deepening of the SATL mixed surface layer down to 61 m, and a fully homogeneous upper water column ($T \sim 16$ °C, $S \sim 35.5$) in the SSTC.

The distribution of macronutrients along the transect (Fig. 3; NO $_3$ data is not shown due to the similarity with the distribution of PO $_4$) revealed extremely low mixed layer concentrations (PO $_4$ < 0.05 µM) in the NAST and NATR and three distinct regions where concentrations below the mixed layer were elevated. Firstly, in the NADR, macronutrient concentrations were elevated below 60 m (PO $_4$ = 0.2-0.9 µM, NO $_3$ = 2.5-12 µM). These elevated concentrations continued into the northern section of the NAST before becoming depleted. Secondly, macronutrient concentrations were elevated in waters associated with the equatorial upwelling (PO $_4$ =0.2-1.5 µM, NO $_3$ = 2.5-23 µM). Thirdly, macronutrient concentrations in the SSTC were elevated below 100 m (PO $_4$ = 0.2-0.5 µM; NO $_3$ = 2.5-5 µM), values similar to those reported for the Southwest Atlantic at 40° S by Wyatt et al. (2014).

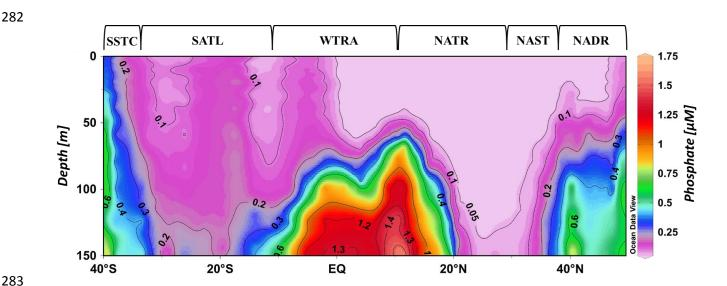


Figure 3. Distribution of phosphate (PO₄) in the upper 150 m of the Atlantic Ocean during *AMT* 19 with the biogeochemical provinces marked above (refer to Figure 1 for acronyms). Note the higher concentrations in the SATL compared to the NAST and NATR.

Dissolved Co and Fe distributions

Surface water (upper 25 m) dCo and dFe distributions during *AMT*-19 displayed distinct differences between the North and South Atlantic (Fig. 4). Surface dCo concentrations during *AMT*-19 were highly variable (10-93 pM). The lowest concentrations were observed in the northern gyre provinces (NAST 25 \pm 14 pM and NATR 21 \pm 2.8 pM, respectively, n = 6),

whilst higher concentrations were observed in the upwelling region (WTRA 51 \pm 38 pM, n = 9) and the South Atlantic gyre (SATL 60 \pm 31 pM, n = 3) (Fig. 4) This trend is similar to that previously reported for PO₄, with very low concentrations of PO₄ (0.01-0.05 μ M) observed in the North Atlantic gyre regions and higher concentrations (0.2-0.5 μ M) in the South Atlantic gyre (Mather *et al.*, 2008). At approximately 28° S the SATL is sub-divided into two cells separated by the subtropical counter-current. To the south of this front (25-30° S) the Brazil Current (BC) forms the southern extent of a recirculation cell (Mémery et al. 2000 and references therein). The high surface dCo in this region (89 \pm 4 pM at 28.8°S, 26.1°W, Fig. 4) is attributed to offshore advection of continental Co mobilised by the western boundary current and a declining gradient is observed to the south of this frontal region.

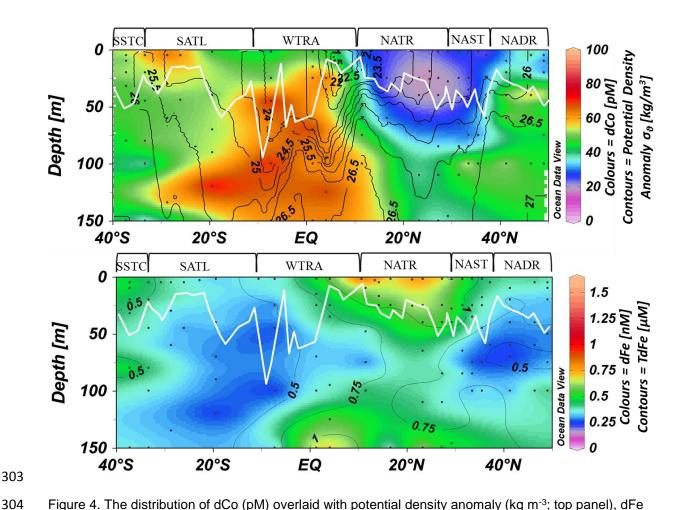


Figure 4. The distribution of dCo (pM) overlaid with potential density anomaly (kg m⁻³; top panel), dFe (nM) overlaid with the TdFe (nM; bottom panel) in the upper 150 m of the Atlantic Ocean during *AMT*-19, with the approximate depth of the mixed layer marked (MLD) shown as a solid white line. The biogeochemical provinces are displayed above the top panel (refer to Figure 1 for acronyms).

The surface water (upper 25 m) dFe and TdFe distribution is in complete contrast to dCo, as dFe and TdFe were relatively high in the NATR and NAST, and low in the SATL (Fig. 4). The highest surface dFe and TdFe concentrations were observed in the NATR (dFe, 0.68 ± 0.28 nM; TdFe, 1.1 ± 0.25 nM, n = 12 and 10, respectively) and the WTRA (dFe, 0.76 \pm 0.61 nM; TdFe 1.3 \pm 0.33 nM, n = 6) provinces between ~ 5 and 30° N, corresponding to the latitudinal extent of the Saharan plume (5-30° N) (Prospero et al. 2002; Kaufman et al., 2005). Here, two distinct surface dFe maxima were observed. The first, located between ~ 20 and 28° N (dFe, 0.88 ± 0.14 nM, n = 6), was in the vicinity of the elevated rates of surface nitrogen fixation (0.85-1.1 nmol L⁻¹ d⁻¹) determined during this study (data not shown, but available from www.bodc.ac.uk). The second, at $\sim 10-14^{\circ}$ N (0.74 \pm 0.58 nM, n = 7), overlapped with the ITCZ surface salinity minimum (Fig. 2), which is consistent with the observation that high rainfall rates associated with the ITCZ contributes to high wet deposition fluxes of Fe in the south NATR/north WTRA (Kim and Church, 2002; Powell et al., 2015). The locations of these two surface dFe maxima coincided with high TdFe concentrations (1.1 \pm 0.17 nM and 1.3 \pm 0.28 nM, respectively) between 4 - 30° N, and are in excellent agreement with observations from previous North Atlantic studies (Bowie et al., 2002; Bergquist and Boyle, 2006; Measures et al., 2008; Ussher et al., 2013). Combined with the low dFe in the SATL, the peaks in dFe and TdFe in the North Atlantic gyre provinces indicate the importance of atmospheric deposition in controlling surface dFe concentrations (e.g., Schlosser et al. 2013). North of ~ 30° N, surface dFe concentrations were lower (0.34 ± 0.14 nM, n = 14) and less variable (Fig. 4), most likely due to a reduced Saharan dust input and strong winter mixing in the NAST and NADR, compared with weak seasonal mixing in the NATR (Longhurst, 1998).

308

309

310

311

312

313

314

315

316

317

318

319

320

321

322

323

324

325

326

327

328

329

330

331

332

333

334

In sub-surface waters (deeper than 25 m), the dCo distribution was also a tale of sharp contrasts. Extremely low concentrations were observed throughout the North Atlantic gyre provinces, with the lowest concentrations (16 ± 3.4 pM, n = 8) observed at the base of the mixed layer. The maximum abundances of *Prochlorococcus* (> 4 x 10^5 cells mL⁻¹), a

cyanobacteria with an absolute requirement for Co (Sunda and Huntsman, 1995a), in the North Atlantic gyre provinces were observed in the southern NATR in concert with a shoaling of the MLD, and were accompanied by very low dCo concentrations (13-17 pM at 35-40 m depth), suggesting biological drawdown as an important control of dCo distribution in this region. Higher dCo concentrations were observed in the provinces adjoining the northern gyre provinces, e.g., in the NADR (dCo = 59 ± 23 pM, n = 10) *Prochlorococcus* were less abundant and dCo appears to be advected southwards along the 26 kg m⁻³ isopycnal (Fig. 4, top panel) to ~ 40° N and the boundary with the NAST.

335

336

337

338

339

340

341

342

343

344

345

346

347

348

349

350

351

352

353

354

355

356

357

358

359

360

361

The highest sub-surface dCo concentrations (e.g. 89 ± 4 pM at 28.8°S, 26.1°W) were observed in the SATL. Between 25-150 m, the SATL was characterised by relatively high dCo (52 ± 15 pM, n = 10), and decreasing temperature and salinity with increasing latitude. At the dynamic SATL/SSTC boundary (33.3°S, 34.2°W), a slight increase in dCo was observed at 80 m relative to the surrounding water (58 pM at 80 m, 44 pM at 45 m and 29 pM at 100 m). The source of this high dCo is not immediately clear, but may result from spinoff of eddies containing higher dCo water from the south. The presence of eddies in this region is confirmed by the sea surface anomaly image, Fig. S1 in the Supplementary Material. As concentrations of dCo can be highly variable over scales of ~10 km (Saito and Moffett, 2002; Noble et al. 2008; Shelley et al. 2012), the low dCo observed at the adjoining station (15.5 ± 0.3 pM at 35.3°S, 37.1°W) may be just as characteristic of this province (reflecting seawater that has had no contact with the continental shelf and low atmospheric inputs) as water with high dCo. Regardless of the dCo concentration, in all gyre provinces dCo exhibited a broadly nutrient-type distribution (lower concentrations in the mixed layer than below it) in the upper 150 m. The sub-surface distribution of dFe also displayed strong latitudinal gradients (Fig. 4.) In a reversal of the trend for dCo, sub-surface dFe concentrations in the SATL were low and relatively uniform (0.26 \pm 0.06 nM, n = 12) compared with the northern gyre provinces (0.40

 \pm 0.17 nM, n = 25) where atmospheric deposition is much higher. Below 100 m in the

northern NATR/southern NAST waters between 23 and 31° N, the dFe and TdFe concentrations were 0.48 ± 0.14 nM (n = 5) and 0.72 ± 0.11 nM (n = 5), respectively and could be a relic of a previous atmospheric deposition event. Interestingly, we observed a similar feature at the same depth for dCo (36 \pm 3.4 pM; Fig. 4).

For both dCo and dFe, elevated sub-surface concentrations were associated with the low oxygen waters. Maximum sub-surface dCo and dFe concentrations (62 ± 16 pM and 0.62 ± 0.20 nM, respectively) were observed between 0-10 °N, coincident with an oxygen minimum of 100 -150 μ M (Fig. 2). Observations of elevated dFe in this OMZ are consistent with previous studies (Bergquist and Boyle, 2006; Measures et al., 2008; Fitzsimmons et al., 2013; Ussher et al., 2013) suggesting that the elevated dFe may be a steady-state feature in this region, sustained by either remineralisation of high Fe:C organic matter formed in the Fe-rich surface and/or lateral mixing of high dFe water from sedimentary sources. However, in contrast to dFe, the elevated dCo concentrations were not confined to the OMZ, but extended over a broader latitudinal range (southwards) and wider depth range, suggesting that mechanisms other than remineralisation and low dissolved oxygen concentrations were sustaining the elevated dCo concentrations in this region.

DISCUSSION

Given that there are a number of similarities in the redox and organic speciation of Co and Fe, the difference in the distributions of these two elements in the Atlantic Ocean is stark. In the northern gyre provinces (NATR and NAST), where deposition and dissolution of atmospheric aerosols is the dominant source of Fe (e.g. Duce and Tindale, 1991; Duce et al. 1991; Sarthou et al., 2003; Jickells et al., 2005; Baker et al., 2006; Buck et al., 2010; Evangelista et al., 2010; Ussher et al., 2013), the extremely low concentrations of dCo contrast strongly with the relatively high concentrations of dFe. A number of studies have alluded to an atmospheric source of Co which could influence surface dCo concentrations in

regions of high atmospheric deposition (Bowie et al. 2002; Dulaquais et al., 2014a; Knauer et al, 1982; Thuroczy et al., 2010; Wong et al. 1995). Furthermore, aerosol Co is significantly more soluble than aerosol Fe (Dulaquais et al., 2014a; Mackey et al., 2015; e.g. 8-10% fractional solubility for Co and 0.44-1.1% fractional solubility for Fe for the same Saharan dust samples, Shelley et al., 2012), further supporting the assertion that atmospheric supply may play a pivotal role in controlling surface distributions of dCo and hence influence phytoplankton community dynamics.

For dFe, the sharpest gradient was observed at the NAST/NATR boundary, and is almost certainly linked to atmospheric inputs and the approximate location of the northern extent of the Saharan plume. Indeed the relationship between dFe in the upper water column and atmospheric supply are well documented (e.g. Bowie et al., 2002; Baker et al. 2006, 2007; 2013; Rijkenberg et al., 2012; Ussher et al., 2013), which makes the low dCo in the same latitudinal band somewhat of a paradox. One explanation could be that the Co is being scavenged in the water column following oxidation by manganese (Mn) oxidising bacteria, which oxidise both Mn and Co via a common microbial pathway (Moffet and Ho, 2001). However, significant removal via the Mn co-oxidation pathway is not supported by the literature in open ocean environments, as it is driven by competitive inhibition (Moffett and Ho, 1996; Noble et al., 2012) and dCo is low (this study; A. Noble, pers. comm.) and dMn is high (Wu et al., 2014; Hatta et al., 2015) in the northern gyre provinces.

In the vicinity of the ITCZ, both dFe and TdFe were significantly inversely related to salinity in the mixed layer ($r^2 = 0.89$ and 0.82 respectively; p < 0.05, n = 5) suggesting that the scavenging of dust incursions into the ITCZ (Adams et al., 2012) as it migrated south towards to its boreal winter position (centred at ~ 5° N) could be a source of Fe to surface waters at the NATR/WTRA border, as described by Kim and Church (2002). However, the small number of samples (n = 5) make any links tenuous at best, particularly as this relationship is driven by the high dFe and TdFe values (both 1.1 nM) at 1.5 m depth at 10.6 °N, 32.0 °W. Similarly, the relatively sparse dCo dataset for mixed layer waters influenced by

the ITCZ (n = 4) makes assessing a link between dCo and precipitation unrealistic, and is further complicated by the limited literature on dCo in rainwater of the ITCZ and the contrasting conclusions reached; i.e. either precipitation dilutes surface dCo (Helmer and Schremms, 1995; Pohl et al., 2010), or it is a source of dCo (Bowie et al., 2002). In this study, two modest enrichments of dCo (relative to the underlying water and to adjoining stations) coincided with rain events at ~ 31 °N, and the intense rain events in the ITCZ at 6 and 9 °N (M. Chieze, pers. Comm; www.giovanni. sci.gsfc.nasa.gov). At 31 °N, for example, the concentration of dCo was 46.4 pM at 2 m depth, whereas at 25 m depth dCo had been drawn down to 21.2 pM. In addition, wet deposition has been estimated to account for >90% of the total atmospheric deposition flux of Co, compared with just 20% for Fe, based on data from Bermuda (T. Church, unpublished data). In the eastern tropical Atlantic (in September-November), Powell et al. (2015) estimate that wet deposition may be a relatively more important source of Fe than in the western North Atlantic gyre, contributing up to 70% of the total atmospheric flux.

We have estimated the soluble Co and Fe deposition fluxes for 20 °N and 20 °S from dry deposition data published in Shelley et al. (2015) and Dulaquais et al. (2014a) (20 °N) and Chance et al. (2015) (20 °S) (Table 1). For Co, in the NATR, under the Saharan outflow, dry deposition contributes only 1.4% of the mixed layer depth (MLD) concentration of dCo (assuming permanent stratification of the water column). In contrast, atmospheric deposition may supply twice the amount of dFe observed in the mixed layer over the course of the year. In the SATL, where atmospheric deposition may be orders of magnitude lower, atmospheric supply alone cannot account for the concentrations of either metal observed (<<0.5% and 21% of mixed layer dCo and dFe, respectively). It is noted that these atmospheric deposition fluxes do not account for wet deposition, and thus, the estimates presented in Table 1 may be rather conservative. Nonetheless, these data highlight the role of atmospheric deposition in controlling the dFe concentrations in surface waters of the two gyre regions. For Co, the impact of atmospheric deposition is more subtle.

Our calculations are sensitive to the percentage of the metal that is soluble in seawater. Unfortunately, aerosol metal solubility is poorly constrained. In Table 1, a Co solubility value of 9.0% is used for the NATR (Dulaquais et al., 2014a). However, Co solubility is a function of the composition of the bulk aerosol, which in turn is a function of aerosol provenance, and may be up to threefold higher (i.e., ~30%, R. Shelley, unpublished data, available at: www.bco-dmo.org) in aerosols sourced from Europe as opposed to those from North Africa, due to a higher component of industrial emission aerosols in the former. This will result in a higher flux of soluble Co, and given the extremely low concentrations of dCo in the northern gyre provinces, suggests that atmospheric supply may still have an important role in supplying Co to surface waters (Thuroczy et al., 2010).

Table 1. Estimation of the contribution of atmospheric dry deposition to the mixed layer (ML) inventories of dCo and dFe. The values used are from: a = Shelley et al. (2015); b = Dulaquais et al., 2014a; c= this study; d = Chance et al. (2015), respectively.

Metal	Location	Dry depo. flux	Solubility	Soluble flux		MLD	MLD [dCo, dFe]	Annual accumulation in ML
		μg m ⁻² d ⁻¹	%	μg m ⁻² d ⁻¹	nM m ⁻² d ⁻¹	m	nM	nM
Cobalt	20 N	1.6 (a)	9.0 (b)	0.14 (a, b)	24 (a, b)	40 (c)	16.2 (c)	0.22
Cobalt	~ 20 S	0.0029 (d)	2.0 (d)	0.000058 (d)	0.010 (d)	45 (b)	37 (b)	0.000080
Iron	20 N	3600 (a)	0.31 (a)	11.2 (a)	201 (a)	40 (c)	0.90 (c)	1.80
Iron	~ 20 S	3.2 (d)	2.9 (d)	0.093 (d)	1.7 (d)	45 (c)	0.33 (c)	0.014

If, as our data suggests, aerosols are indeed a source of Co to the northern gyre provinces, how can the contrasting distributions of dCo and dFe be reconciled? We hypothesise that biological uptake primarily by the dominant components of the bacterial assemblage, such as the cyanobacteria *Prochlorococcus* and *Trichodesmium*, is exceeding supply, leading to a dCo deficit in the northern gyre provinces (NAST, NATR).

Biological controls on dissolved Co distributions

Although *Prochlorococcus* are ubiquitous in tropical and sub-tropical oceans, their range extends throughout the Atlantic from ~50 °N – 40 °S (Heywood et al., 2006). *Prochlorococcus* thrive in oligotrophic conditions and have an obligate requirement for Co for carbon fixation (Sunda and Huntsman, 1995a; Saito et al., 2002). During *AMT*-19, *Prochlorococcus* dominated the picoplankton assemblage, with *Synechococcus* only proliferating where *Prochlorococcus* abundance was less than 10⁵ cells mL⁻¹ (Fig. 5), i.e., the temperate margins of this *AMT* transect (NADR and SSTC), and in the low-salinity (<35) surface waters of the ITCZ (upper 30 m at 6-10 °N; Fig.2). Our data are consistent with the observation that *Prochlorococcus* typically outnumber *Synechococcus* by one to two orders of magnitude in stratified, oligotrophic waters (Durand et al., 2001).

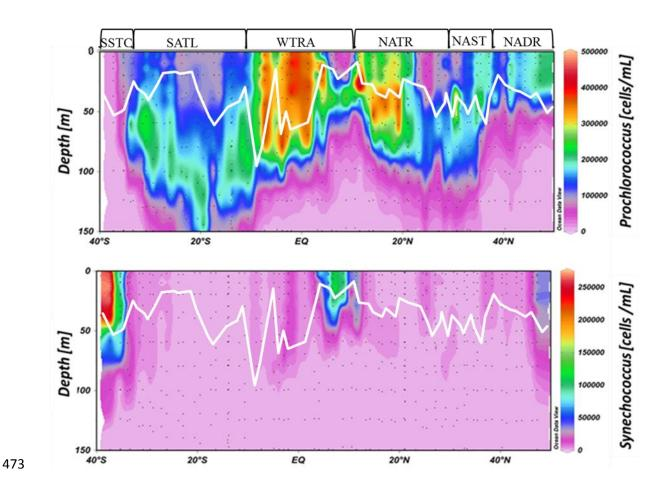


Figure 5. *Prochlorococcus* and *Synechococcus* distributions in the upper 150 m during *AMT-*19. The white line depicts the approximate depth of the mixed layer.

In this study, the highest abundances of *Prochlorococcus* were observed in the high-dCo tropical upwelling region (~5 °N-5 °S) (Fig. 5). This contrasts with the phytoplankton dynamics in another high dCo upwelling region, the Costa Rica upwelling dome (CRD), where *Synechococcus* dominated the picoplankton assemblage (Ahlgren et al., 2014).

In terms of *Prochlorococcus* abundance, the northern gyre was divided in two (at approximately the boundary between the NATR and NAST). The NAST and NATR, were both characterised by extremely low dCo concentrations, with the dCo minima (NAST = 15 ± 3.8, NATR = 15 ± 1.4 pM, at 28-45 m) generally corresponding with the maximum abundances of *Prochlorococcus* in these provinces (Fig. 5). The *Prochlorococcus* maxima were at shallower depths than the DCM (e.g., 4 x10⁵ cells mL⁻¹ at 29 m at 11.5 °N, compared to a DCM of 0.41 µg L⁻¹ chl-a between 46-50 m). The relationship between dCo distributions, *Prochlorococcus* abundance, and the relative position of the DCM has previously been observed in the Sargasso Sea (western NAST/NATR; Shelley et al., 2012).

In the NATR, *Prochlorococcus* abundance was high (>3x10⁵ cells mL⁻¹), even though dCo was extremely low (22 ± 15 pM). In the NAST, dCo was similarly low (22 ± 3.8 pM), but *Prochlorococcus* abundance was lower than in the NATR (generally <2x10⁵ cells mL⁻¹). As atmospheric deposition decreases northwards from the NATR to NAST, we hypothesise that aerosol supply indirectly impacts *Prochlorococcus* abundance via its role as a key source of Co and Fe. Moreover, the sub-surface dCo minimum coincides with the region of maximum rates of nitrogen fixation during *AMT*-19 (21 – 23°N), consistent with a Co requirement for nitrogen fixation by *Trichodesmium* (Rodriguez and Ho, 2015), which are abundant in the tropical to subtropical North Atlantic, but almost entirely absent between 5 and 30° S (Tyrrell et al., 2003; Schlosser et al., 2013). In the SATL, dCo concentrations and *Prochlorococcus* abundance were decoupled to the extent that the opposite trend was observed, with high dCo and high abundances of *Prochlorococcus* occurring together. This occurred in concert with a near absence of *Trichodesmium*, suggesting that the presence/absence of *Trichodesmium* may also have an important role in driving the dCo distribution.

Moreover, the presence/absence of other bacteria may influence dCo distributions. Although the bacterial abundance was roughly equivalent in the SATL and NATR/NAST during *AMT*-19 (M. Zubkov, pers. comm.) differences in the bacterial community composition have been reported between the two gyres (Schattenhofer et al., 2009; Friedline et al., 2012). In addition to the cyanobacteria, the marine bacteria SAR11, require Co for vitamin B₁₂ (Carini et al., 2013) and are more abundant in the northern gyre provinces and WTRA compared to the SATL (Schattenhofer et al., 2009; 2011; Friedline et al., 2012). Recent work has demonstrated that bacteria are the first to directly respond to Saharan dust inputs of trace elements and nutrients, and these authors argue that the bacterial assemblage is a key mediator of trace metal distributions following dust deposition (Westrich et al., 2016). Thus, the differences in bacterial community composition can impact the biogeochemical cycle of Co and hence explain the differing dCo distributions between the northern and southern gyres.

In addition to active uptake, *Trichodesmium*, which are abundant in the subtropical/ tropical North Atlantic due to the delivery of atmospheric Fe (Richier et al., 2012) and P (Ridame et al., 2003), can scavenge both Fe (Rubin et al., 2011) and P from solution (Sañudo-Wilhelmy et al., 2001). Could the same removal mechanism be an important sink for Co? Although we do not have particulate Co or TdCo data for *AMT*-19, TdCo was determined in surface samples (7 m depth) on *AMT*-3 (a similarly grye-centred AMT; Bowie et al., 2002), where low concentrations of ~ 30 pM dCo (*AMT*-19) and TdCo (*AMT*-3) were observed between 3 and 17 °N. In addition, recent studies of particulate Co in the Atlantic Ocean, demonstrated that it was ~ 5% the concentration of dCo in a full-depth transect along ~12 °S (Noble et al., 2012) and 12 ± 12 in the West Atlantic (Dulaquais et al., 2014a), suggesting that scavenging may only be a minor sink for Co under a range of open ocean environmental conditions.

Lastly, dCo distributions can be influenced by dissolved organic phosphorus (DOP) acquisition. The region where extremely low dCo was observed is also where chronically low

PO₄ concentrations are observed (Mather et al., 2008). In the North Atlantic gyre provinces the DOP pool is 5-10 times higher than inorganic phosphorus and phytoplankton and bacteria must utilise AP to acquire their essential phosphorus requirement (Mahaffey et al., 2014). Zinc is the metal co-factor in the protein PhoA used for AP activity and, while Co can substitute for Zn as the metal centre in PhoA (Sunda and Huntsman 1995a), the preference is for Zn (Saito and Goepfert 2008). A recent study in the sub-tropical Atlantic has demonstrated that Zn concentrations, which are very low in this region, could limit AP activity (Mahaffey et al., 2014). Therefore, the low Co concentrations may arise from uptake by cyanobacteria and also from its substitution for Zn in AP. Using Co uptake results from freshwater phytoplankton grown under PO₄ limitation, Ji and Sherrell (2008) hypothesised, that the very high demand for Co in the tropical North Atlantic may be the result of persistent PO₄ stress in this region. However, the discovery of a calcium (Ca)-based AP (Kathuria and Martiny, 2011) suggests that at least some *Prochlorococcus* ecotypes and bacteria are able to bypass the need for Co in AP, which may reduce the potential for Co-Zn-P co-limitation. However, field based evidence in this region clearly shows that the AP activity is limited by Zn (Mahaffey et al. 2014) as a result of the extremely low dZn concentrations in the North Atlantic (Conway and John, 2014; Roshan and Wu, 2015) and with the low dCo concentrations observed in this study AP activity may also be limited by Co

530

531

532

533

534

535

536

537

538

539

540

541

542

543

544

545

546

547

548

549

550

551

552

553

554

555

556

In the SATL, *Trichodesmium* is largely absent (Tyrrell et al., 2003; Schlosser et al., 2013), and *Procholorococcus* abundance was lower, with maximum abundances deeper than in the northern gyre provinces likely due to significantly lower dFe concentrations, and a deeper MLD in the northern section of the SATL compared with the NATR/NAST (Figs. 4 and 5). The positive correlations between dCo and *Prochlorococcus* abundance in the South Atlantic (Fig. S2, Supplemental Material) may be linked with higher inorganic phosphorus availability, as well as higher dCo. In the South Atlantic, where atmospheric deposition is low, a combination of highly efficient internal cycling (85% of the dCo uptake rate in the SATL may be accounted for by remineralisation of organic matter, Dulaquais et al., 2014a),

lateral inputs (Bown et al., 2011; Noble et al., 2012) and relatively low biological demand results in higher dCo concentrations compared with the northern gyre provinces.

The different relationship between dCo and bacterial dynamics in the northern gyres and the SATL suggests that dCo availability has the potential to influence both the bacterial and phytoplankton community structure, or vice versa, through a complex interplay with other factors, such as Fe and inorganic phosphorus availability. However, the northern gyre provinces appear unique in the sense that biotic removal dominates and controls dCo distributions (Moffett and Ho, 1986). In future decades increased stratification and predicted increases in nitrogen supply (Behera et al., 2013) could exacerbate the disparity between the northern and southern gyres in terms of trace metal distributions as a result of proximal nutrient limitation and, thus, the potential for changes to the bacterioplankton community structure.

Low oxygen waters

Upwelling (vertical transport) can deliver macro- and micronutrient-enriched deep water to the mixed layer of the tropical North Atlantic, although for Fe the dominant flux is from the atmosphere (Ussher et al., 2013). Using the average dCo and dFe concentrations from below the surface mixed layer of the WTRA during *AMT*-19 (64 and 421 nmol m⁻³, respectively) and an upward vertical mixing rate of 14.3 m y⁻¹ (based on the method presented by Ussher et al., 2013 for a similar cruise track, *AMT*-16), we estimate an upward vertical mixing flux of 2.5 and 16.5 nM m⁻² d⁻¹ for dCo and dFe, respectively. The combination of this upward vertical transport of nutrient-rich water and atmospheric supply sustains relatively high algal biomass in surface waters of the tropical Atlantic (e.g., the maximum chl-*a* concentration of 0.41 μg L⁻¹ was observed at 11.5 N at 46-50 m just above the thermocline and oxycline). These high levels of primary productivity result in a large amount of sinking detritus. Bacterial degradation of this detritus consumes oxygen which, in

turn, contributes to the development of OMZs. In the productive eastern equatorial Atlantic, a broad OMZ extends from ~100–900 m depth (Karstensen et al. 2008).

Both high dCo and dFe have previously been reported in the oxygen deficient waters of the WTRA (Bowie et al. 2002; Measures et al. 2008; Pohl et al. 2010) and during *AMT*-19 elevated dCo (> 60 pM) and dFe (> 0.60 nM) were observed in the OMZ of the WTRA. However, while elevated dFe in the sub-surface WTRA was associated with the OMZ (150 µM contour positioned at depths > 40–100 m depending on latitude), elevated sub-surface dCo covered a much wider depth range and was not confined to the WTRA, spilling over into the SATL at depths below ~ 100 m (Fig. 4). It is unlikely that the WTRA is supplying dCo to the SATL, as the two provinces are separated by the South Equatorial Current (SEC), and there is no evidence of elevated dFe to the south of the upwelling zone. Rather, preferential scavenging of Fe with respect to Co, in the Benguela and South Equatorial Currents (Noble et al., 2012), which feed into the South Atlantic gyre, provides the most likely explanation for the difference in dCo and dFe concentrations to the south of the upwelling zone.

During *AMT*-19, the 100 μ M O₂ contour was observed to shoal to depths as shallow as 100 m, and in the WTRA as a whole the DCM was positioned just above the 150 μ M O₂ horizon. In these productive waters bacterial degradation of sinking organic particles is evidenced by the apparent oxygen utilisation (AOU). Furthermore, the bacteria that consume the oxygen during the bacterial degradation of particles may be an additional source of high-affinity, metal binding ligands (Barbeau et al., 2001; 2003) which also retain remineralised Co and Fe in solution. While a positive relationship between dFe and AOU ($r^2 = 0.6$, p = 0.03, n = 7) in the latitudinal band 1-17 °N, was observed, for dCo and AOU the relationship was weak and not significant ($r^2 = 0.2$, p = 0.3, n = 8) (Fig. 6), suggesting that other sources of Co (e.g., vertical transport, lateral advection) are relatively more important in this region.

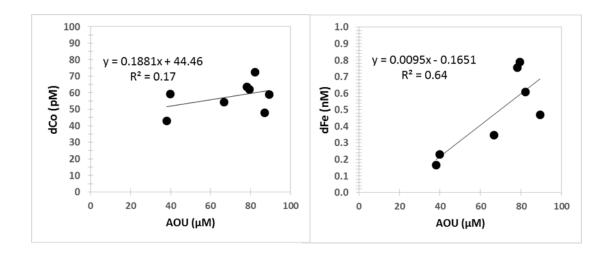


Figure 6. dCo (left) and dFe (right) plotted against the apparent oxygen utilisation (AOU; μ M) in the region of low dissolved oxygen (> 150 μ M dissolved oxygen; 1-17 °N)

Lateral transport

In this study, surface dFe concentrations in the NADR of 0.20-0.58 nM were similar to the 0.14-0.60 nM reported by Ussher et al. (2007) for Northeast Atlantic surface waters. These authors observed a dFe concentration gradient over a relatively short distance spanning the shelf break, and concluded that minimal lateral transport of dFe from the shelf to the open ocean occurred in this region, despite severe winter storms. In this study, there was little evidence for the lateral transport of dFe from the European shelf margin to the open ocean. In contrast, in the NADR, a sharp gradient in dCo was observed at the boundary with the NAST with the highest concentrations of dCo appearing to be transported offshore along the 26.0 kg m⁻³ isopycnal. In the South Atlantic, although the Falkland/Malvinas Current could potentially be a vector for the offshore transport of dFe, here, too, we saw no evidence for the offshore transport of dFe

Lateral advection may however, be a more important source of dCo. Indeed, Bown et al. (2011) report evidence of just such a mechanism in the Southeast Atlantic Ocean.

Furthermore, Noble et al. (2012) also observed a large-scale (> 2000 km), offshore dCo

plume in the SATL. These authors also noted offshore advection of dFe, but that the plume covered a far smaller distance (< 500 km) than the dCo plume, and despite no evidence for offshore advection of dMn (a tracer for sedimentary inputs), they concluded that reducing sediments on the African margin were a likely source of all three metals. However, dFe and dMn were scavenged preferentially to dCo, which explained the difference in the extent of the offshore plumes. Dulaquais et al. (2014b) also argue that scavenging is a fairly insignificant removal term for dCo in the western Atlantic, as they were unable to resolve dCo removal, via scavenging, from dilution by mixing.

To the south of the SATL, the cruise track passed through a dynamic frontal region, the confluence of the Brazil and the Falkland/Malvinas Currents. Both western boundary currents flow along the continental shelf until they meet and are deflected offshore. Indeed, Boebel et al. (1999) and Jullion et al. (2010) report cross frontal mixing in the Argentine Basin of the subtropical surface waters of the Brazil Current and sub-Antarctic Surface Water from the Southern Ocean at the Brazil- Falkland/Malvinas confluence. Furthermore, as only about 3% of fluvial Co is estimated to be retained within river systems (Sholkovitz and Copland, 1981), the northward flowing Falkland/Malvinas Current may also transport organically-complexed fluvial Co offshore, contributing to the elevated surface concentrations in this frontal region, as has previously been reported for Fe (Rijkenberg et al., 2014).

CONCLUSIONS

Dissolved Co and Fe distributions showed strong, and often contrasting, regional differences during *AMT*-19. Extremely low concentrations of dCo (NATR/NAST; ~20-30 pM) were observed in the northern gyre provinces where dFe was high, whereas the opposite trend was observed in the SATL. Both dCo and dFe distributions were generally nutrient-like; highlighting the nutritive role of these two bioactive elements. However, the extremely low

dCo of the northern gyre provinces is somewhat of a paradox given the seemingly plentiful supply of trace elements from Saharan dust. In these regions, we propose that dCo distribution in waters shallower than ~ 100 m is controlled predominantly by biological uptake by the bacteria (primarily *Prochlorococcus*, *Trichodesmium* and SAR11), and other organisms that utilise a Co analogue of AP for DOP uptake. This has important implications in the context of climate change, where stratification is predicted to increase, thus reducing phosphate inputs from below to surface waters. This situation may be further exacerbated by predicted increases in nitrogen deposition (Behera et al., 2013) as a result of increasing urbanisation/ industrialisation. Future studies should assess the potential for Co-Zn-P limitation in the North Atlantic.

ACKNOWLEDMENTS

With many thanks to the Captain and crew of RRS James Cook, and Carolyn Harris, Malcolm Woodward and Claire Widdicombe for kindly providing the nutrient, and the chl-a data, respectively. Thank you also to Mike Zubkov and Manuela Hartmann for discussion of bacterial abundance during AMT-19. We thank two anonymous reviewers for their valuable comments and suggestions. Funding for this work was provided through a Marine Institute (Plymouth University) Studentship to RUS, a Natural Environment Research Studentship (NERC) to NJW and NERC grant number NE/G016267/1 to MCL. Thank you also to the Atlantic Meridional Transect Programme co-ordinators who provided a berth on *AMT*-19 and therefore made this study possible. This study is a contribution to the international IMBER project and was supported by the UK NERC National Capability funding to Plymouth Marine Laboratory and the National Oceanography Centre, Southampton. This is contribution number 277 of the AMT programme.

REFERENCES

Adams, A.M., Prospero, J.M., and Zhang, C. 2012. CALIPSO-Derived Three-Dimensional Structure of Aerosol over the Atlantic Basin and Adjacent Continents. Journal of Climate 25: 6862-6879.

- Aiken, J. et al. 2000. The Atlantic Meridional Transect: overview and synthesis of data.
- 682 Progress in Oceanography. 45: 257-312.
- Baars, O., and Croot, P.L. 2015. Dissolved cobalt speciation and reactivity in the eastern
- tropical North Atlantic. Marine Chemistry. 173: 310-319.
- Baker, A. R., Jickells, T. D., Witt, M., and Linge, K. L. 2006. Trends in the solubility of iron,
- aluminium, manganese and phosphorus in aerosol collected over the Atlantic Ocean. Marine
- 687 Chemistry. 98: 43-58.
- Baker, A. R., Weston, K., Kelly, S. D., Voss, M., Streu, P., and Cape, J. N. 2007. Dry and
- wet deposition of nutrients from the tropical Atlantic atmosphere: Links to primary
- 690 productivity and nitrogen fixation. Deep Sea Research Part I: Oceanographic Research
- 691 Papers. 54: 1704-1720.
- Barbeau, K., Rue, E.L., Bruland, K.W. and Butler, A. 2001. Photochemical cycling of iron in
- the surface ocean mediated by microbial iron(III)-binding ligands. Nature. 413: 409-413.
- 694 Barbeau, K., Rue, E.L., Trick, C.G., Bruland, K.W., and Butler, A. 2003. Photochemical
- reactivity of siderophores produced by marine heterotrophic bacteria and cyanobacteria
- based on characteristic Fe(III) binding groups. Limnology and Oceanography. 48: 1069-
- 697 1078.
- Behera, S.N., Sharma, M., Aneja, V.P., and Balasubramanian, R., 2013. Ammonia in the
- atmosphere: a review on emission sources, atmospheric chemistry and deposition on
- terrestrial bodies. Environmental Science Pollution Research, 20, 8092-8131.
- Bergquist, B. A., and Boyle, E.A. 2006. Dissolved iron in the tropical and subtropical Atlantic
- Ocean. Global Biogeochemical Cycles. 20. Doi: 10.1029/2005GB002505.
- Bertrand, E.M. et al. 2007. Vitamin B₁₂ and iron co-limitation of phytoplankton growth in the
- Ross Sea. Limnology and Oceanography. 52: 1079-1093.

- 705 Blain, S. et al. 2007. Effect of natural iron fertilisation on carbon sequestration in the
- 706 Southern Ocean. Nature. 446: 1070-1074.
- 707 Boebel, O., Schmid, C., and Zenk, W. 1999. Kinematic elements of Antarctic Intermediate
- Water in the western South Atlantic. Deep Sea Research Part II. 46: 355-392.
- Bonnet, S., Webb, E.A., Panzeca, C., Karl, D.M., Capone, D.G., and Sanudo-Wilhelmy, S.A.,
- 710 2010. Vitamin B₁₂ excretion by cultures of the marine cyanobacteria Crocosphaera and
- 711 Synechococcus. Limnology and Oceanography, 55. Doi: 10.4319/lo.2010.55.5.1959.
- Bowie, A.R., Whitworth, D. J., Achterberg, E. P., Mantoura, R. F. C., and Worsfold, P. J.,
- 2002. Biogeochemistry of Fe and other trace elements (Al, Co, Ni) in the upper Atlantic
- Ocean. Deep Sea Research Part I: Oceanographic Research Papers. 49: 605-636.
- Bown, J. et al., 2011. The biogeochemical cycle of dissolved cobalt in the Atlantic and the
- Southern Ocean south off the coast of South Africa. Marine Chemistry. 126: 193-206.
- Boyd, P.W., and Ellwood, M.J. 2010. The biogeochemical cycle of iron in the ocean. Nature
- 718 Geoscience. 3: 675-682.
- Boyd, P. W. et al. 2007. Mesoscale iron enrichment experiments 1993-2005: synthesis and
- 720 future directions. Science .315: 612-617.
- 721 Browning, T.J., Bouman, H.A., Moore, C.M., Schlosser, C., Tarran, G.A., Woodward, E.M.S.,
- and Henderson, G.M., 2014. Nutrient regimes control phytoplankton ecophysiology in the
- 723 South Atlantic. Biogeosciences, 11, 463-479.
- Bruland, K. W. and Lohan, M.C. 2003. Controls of trace metals in seawater. In: The
- Oceans and Marine Geochemistry. Treatise on Geochemistry vol.6. (ed. H. Elderfield), pp.
- 726 23-47. Oxford: Elsevier.

- Buck, C. S., Landing, W.M., Resing, J.A. and Measures, C.I. 2010. The solubility and
- deposition of aerosol Fe and other trace elements in the North Atlantic Ocean: Observations
- from the A16N CLIVAR/CO₂ repeat hydrography section. Marine Chemistry. 120: 57-70.
- Buck, K.N., Sohst, B., and Sedwick, P.N., 2015. The organic complexation of dissolved iron
- along the U.S.GEOTRACES (GA03) North Atlantic Section. Deep Sea Research II, 116,
- 732 152-165.
- 733 Carini, P., Steindler, L., Beszteri, S., and Giovannoni, S.J. 2013. Nutrient requirements for
- 734 growth of the extreme oligotroph 'Candidatus Pelagibacter ubique' HTCC1062 on a defined
- 735 medium. The ISME Journal 7: 592-602.
- Carritt, D.E. and Carpenter, J.H. 1966. Comparison and evaluation of currently employed
- 737 modifications of the Winkler method for determining dissolved oxygen in seawater; a
- 738 NASCO Report. Journal of Marine Research. 24: 286-319.
- 739 Chance, R., Jickells, T.D., and Baker, A.R. 2015. Atmospheric trace metal concentrations,
- solubility and deposition fluxes in remote marine air over the south-east Atlantic. Marine
- 741 Chemistry. Doi: 10.1016/j.marchem.2015.06.028.
- Conway, T. M., and John, S.G. 2014. The biogeochemical cycling of zinc and zinc isotopes
- in the North Atlantic Ocean. "Global Biogeochemical Cycles. 28: 1111-1128.
- 744 Coale, K. H. et al. 1996. A massive phytoplankton bloom induced by an ecosystem-scale
- iron fertilization experiement in the equatorial Pacific Ocean. Nature. 383: 495-501.
- Croft, M.T., Lawrence, A.D., Raux-Deery, E., Warren, M.J. and Smith, A.G. 2005. Algae
- acquire vitamin B₁₂ through a symbiotic relationship with bacteria. Nature. 438: 90-93.
- Croot, P.L., and Heller, M.I., 2012. The importance of kinetics and redox in the
- 749 biogeochemical cycling of iron in the surface ocean. Frontiers in Microbiology, 3. Doi:
- 750 10.3389/fmicb.2012.00219.

- 751 Croot, P.L., Streu, P., Baker, A.R., 2004. Short residence time for iron in surface seawater
- impacted by atmospheric dry deposition from Saharan dust events. Geophysical Research
- 753 Letters, 31. Doi: 10.1029/2004gl020153.
- 754 Cruz-López, R., and Maske, H. 2016. The vitamin B₁ and B₁₂ required by themMarine
- dinoflagellate *Lingulodinium polyedrum* can be provided by its associated bacterial
- community in culture."Frontiers in Microbiology 7. DOI: 10.3389/fmicb.2016.00560.
- de Baar, H. J. W. et al. 2008. Titan: A new facility for ultraclean sampling of trace elements
- and isotopes in the deep oceans in the international GEOTRACES program. Marine
- 759 Chemistry. 111: 4-21.
- Doherty, O. M., Riemer, N., and Hameed, S. 2012. Control of Saharan mineral dust transport
- to Barbados in winter by the Intertropical Convergence Zone over West Africa. J.
- Geophysical Research Atmosphere. 117. DOI: 10.1029/2012JD017767.
- 763
- Doherty, O.M., Riemer, N., and Hameed, S., 2014. Role of the convergence zone over West
- Africa in controlling Saharan mineral dust load and transport in the boreal summer. Tellus B,
- 766 66. Doi: 10.3402/tellusb.v66.23191.
- Donat, J.R., and Bruland, K.W. 1988. Direct determination of dissolved cobalt and nickel in
- 768 seawater by differential pulse cathodic stripping voltammetry preceded by adsorptive
- collection of cyclohexane-1,2-dione dioxime complexes. Analytical Chemistry. 60: 240-244.
- Duce, R. A., et al. 1991. The atmospheric input of trace species to the world ocean. Global
- 771 Biogeochemical Cycles. 5, 193-259.
- Duce, R.A., and Tindale, N.W. 1991. Atmospheric transport of iron and its deposition to the
- ocean. Limnology and Oceanography. 36: 1715-1736.

- Dulaquais, G. et al. 2014a. Contrasting biogeochemical cycles of cobalt in the surface
- western Atlantic Ocean. Global Biogeochemical Cycles. 28. Doi: 10.1002/2014GB004903.
- Dulaquais, G., Boye, M., Rijkenberg, M.J.A., and Carton, X. 2014b. Physical and
- 777 remineralization processes govern the cobalt distribution in the deep western Atlantic Ocean.
- 778 Biogeosciences. 11: 1561-1580.
- Durand, M.D., Olson, R.J., and Chisholm, S.W. 2001. Phytoplankton population dynamics at
- the Bermuda Atlantic time-series station in the Sargasso Sea. Deep Sea Research II. 48:
- 781 1983-2003.
- 782 Ellwood, M. J., and van den Berg, C.M.G. 2001. Determination of organic complexation of
- cobalt in seawater by cathodic stripping voltammetry. "Marine Chemistry. 75: 33-47.
- Evangelista, H. et al. 2010. Inferring episodic atmospheric iron fluxes in the western South
- 785 Atlantic. Atmospheric Environment. 44: 703-712.
- Fitzsimmons, J. N., Zhang, R., and Boyle, E.A. 2013. Dissolved iron in the tropical North
- 787 Atlantic Ocean. Marine Chemistry. 154: 87-99.
- Gong, N., Chen, C., Xie, L., Chen, H., Lin, X., and Zhang, R. 2005. Characterization of a
- 789 thermostable alkaline phosphatase from a novel species *Thermus yunnanensis sp. nov.* and
- 790 investigation of its cobalt activation at high temperature. Biochimica Biophysica Acta. 1750:
- 791 103-111.
- 792 Grashoff, K., Erhardt, M., and Kremling, K. 1983. Methods in Seawater Analyses. Weinheim:
- 793 Verlag Chemie.
- Hartmann, M., Gomez-Pereira, P., Grob, C., Ostrowski, M., Scanlan, D.J., and Zubkov, M.V.
- 2014. Efficient CO₂ fixation by surface *Prochlorococcus* in the Atlantic Ocean. ISME J 8:
- 796 2280-2289.

- 797 Hastenrath, S., and Merle, J. 1987. Annual cycle of subsurface thermal structure in the
- tropical Atlantic Ocean. Journal of Pysical Oceanography. 17: 1518-1538.
- Hatta, M., Measures, C.I., Wu, J., Roshan, S., Fitzsimmons, J.N., Sedwick, P., and, Morton,
- 800 P., 2014. An overview of dissolved Fe and Mn Distributions during the 2010–2011 U.S.
- 801 GEOTRACES north Atlantic Cruises: GEOTRACES GA03. Deep Sea Research Part II.
- 802 116:117-129.
- Heller, M.I., Gaiero, D. M., and Croot, P. L., 2013. Basin scale survey of marine humic
- 804 fluorescence in the Atlantic: Relationship to iron solubility and H₂O₂. Global Biogeochemical
- 805 Cycles, 27, 88-100.
- Helliwell, K.E., Lawrence, A.D., Holzer, A., Kudahl, U.J., Sasso, S., Krautler, B., Scanlan,
- D.J., Warren, M.J., and Smith A.G. 2016. Cyanobacteria and eukaryotic algae use different
- solution chemical variants of vitamin B₁₂. Current Biology 26: 999-1008.
- Helmers, E., and Schrems, O.1995. Wet deposition of metals to the tropical North and the
- South Atlantic Ocean. Atmospheric Environment. 29: 2475-2484.
- Heywood, J.L., Zubkov, M.V., Tarran, G.A., Fuchs, B.M., and Holligan, P.M. 2006.
- Prokaryoplankton standing stocks in oligotrophic gyre and equatorial provinces of the
- 813 Atlantic Ocean: Evaluation of inter-annual variability. Deep Sea Research Part II. 53: 1530-
- 814 1547.
- Ji, Y., and Sherrell, R.M. 2008. Differential effects of phosphorus limitation on cellular metals
- in Chlorella and Microcystis. Limnology and Oceanography 53: 1790-1804.
- Jickells, T.D., et al. 2005. Global iron connections between desert dust, ocean
- biogeochemistry and climate. Science. 308: 67-71.
- Johnson, K. S., Gordon, R. M. and Coale, K. H. 1997. What controls dissolved iron
- concentrations in the world ocean? Marine Chemistry. 57: 137-161.

- Jullion, L., Heywood, K.J. Naveira Garabato, A C. and Stevens, D.P. 2010. Circulation and
- water mass modification in the Brazil-Malvinas Confluence. Journal of Physical
- 823 Oceanography. 40: 845–864.
- Karstensen, J., Stramma, L. and Visbeck, M. 2008. Oxygen minimum zones in the eastern
- tropical Atlantic and Pacific Oceans. Progress in Oceanography. 77: 331-350.
- Kathuria, S., and Martiny, A.C., 2011. Prevalence of a calcium-based alkaline phosphatase
- associated with the marine cyanobacterium Prochlorococcus and other ocean bacteria.
- 828 Environmental Microbiology, 13, 74-83.
- Knauer, G.A., Martin, J.H. and Gordon, R.M. 1982. Cobalt in north-east Pacific waters.
- 830 Nature. 297: 49-51.
- Kaufman, Y. J., Koren, I., Remer., L.A., Tanré, D., Ginoux, P., and Fan, S. 2005. Dust
- transport and deposition observed from the Terra-Moderate Resolution Imaging
- 833 Spectroradiometer (MODIS) spacecraft over the Atlantic Ocean. Journal of Geophysical
- 834 Research. 110. Doi:10.1029/2003JD004436
- Kim, G., and, Church, T.M., 2002. Wet deposition of trace elements and radon daughter
- 836 systematics in the South and equatorial Atlantic atmosphere. Global Biogeochem. Cycles,
- 837 16. Doi: 10.1029/2001gb001407.
- Küpper, H. et al. 2008. Iron limitation in the marine cyanobacterium Trichodesmium reveals
- new insights into regulation of photosynthesis and nitrogen fixation. New Phytologist 179:
- 840 784-798.
- Laes, A. et al. 2007. Sources and transport of dissolved iron and manganese along the
- continental margin of the Bay of Biscay. Biogeosciences. 4: 181-194.
- Liu, X., and Millero, F.J., 2002. The solubility of iron in seawater. Marine Chemistry, 77, 43-
- 844 54.

- Lohan, M. C., Aguilar-Islas, A. M., Franks, R. P. and Bruland, K. W. 2005. Determination of
- iron and copper in seawater at pH 1.7 with a new commercially available chelating resin,
- NTA Superflow. Analytica Chimica Acta. 530: 121-129.
- Longhurst, A. 1998. Ecological Geography of the Sea. San Diego: Academic Press.
- Mackey, K. R. M., Chien, C.-T., Post, A.F., Saito, M.A., and Paytan, A. 2015. Rapid and
- gradual modes of aerosol trace metal dissolution in seawater. Frontiers in Microbiology. 5: 1-
- 851 11.
- Mahaffey, C., Reynolds, S., Davis, C.E., and Lohan, M.C. 2014. Alkaline phosphatase
- activity in the subtropical ocean: insights from nutrient, dust and trace metal addition
- experiments. Frontiers in Marine Science. 1. Doi: 10.3389/fmars.2014.00073.
- 855 Mahowald, N. et al. 1999. Dust sources and deposition during the last glacial maximum and
- current climate: a comparison of model results with paleodata from ice cores and marine
- sediments. Journal of Geophysical Research. 104:15895–916.
- Martin, J. H. and Gordon, R.M. 1988. Northeast Pacific iron distributions in relation to
- phytoplankton productivity. . Deep-Sea Research. 35: 177-196.
- Martin, J. H. 1990. Glacial-interglacial CO₂ change: the iron hypothesis. Paleoceanography.
- 861 5: 1-13.
- Mather, R. L. et al. 2008. Phosphorus cycling in the North and South Atlantic Ocean
- subtropical gyres. Nature Geoscience 1: 439-443.
- Mawji, E., Gledhill, M., Milton, J.A., Tarran, G.A., Ussher, S., Thompson, A., Wolff, G.A.,
- 865 Worsfold, P.J., and Achterberg, E.P., 2008. Hydroxamate Siderophores: Occurrence and
- 1866 Importance in the Atlantic Ocean. Environmental Science & Technology, 42, 8675-8680.
- Measures, C.I., Landing, W.M., Brown, M.T. and Buck, C.S. 2008. High-resolution Al and Fe
- data from the Atlantic Ocean CLIVAR-CO₂ repeat hydrography A16N transect: extensive

- linkages between dust and upper ocean geochemistry. Global Biogeochemical Cycles. 22.
- 870 Doi: 10.1029/2007GB003042.
- 871 Mémery, L. et al. 2000. The water masses along the western boundary of the south and
- equatorial Atlantic. Progress in Oceanography. 47: 69-98.
- 873 Millero, F., Yao, W., and Aicher, J. 1995. The speciation of Fe(II) and Fe(III) in natural
- waters. Marine Chemistry. 50: 21-39.
- 875 Moffett, J.W., and Ho, J. 1996. Oxidation of cobalt and manganese in seawater via a
- common microbially catalyzed pathway. Geochimica et Cosmochimica Acta. 60: 3415-3424.
- 877 Moore, C. M. et al. 2013. Processes and patterns of oceanic nutrient limitation. Nature
- 878 Geoscience. 6: 701-710.
- Moore, C.M., Mills, M.M., Milne, A., Langlois, R., Achterberg, E.P., Lochte, K., Geider, R.J.,
- and La Roche, J., 2006. Iron limits primary productivity during spring bloom development in
- the central North Atlantic. Global Change Biology. 12,, 626-634.
- Moore, J. K., Doney, S. C., Glover, D. M. and Fung, I. Y. 2002. Iron cycling and nutrient-
- limitation patterns in surface waters of the World Ocean. Deep Sea Research: Part II: Topical
- Studies in Oceanography. 49: 463-507.
- Morel, F. M. M., Reinfelder, J.R., Roberts, S.B., Chamberlain, C.P., Lee, J.G. and Yee, D.
- 1994. Zinc and carbon co-limitation of marine phytoplankton. Nature. 369: 740-742.
- 887 Morel, F. M. M. and Price, N.M. 2003. The biogeochemical cycles of trace metals in the
- 888 oceans. Science. 300: 944-947.
- Nielsdottir, M. C., Moore, C.M., Sanders, R., Hinz, D.J., and Achterberg, E.P. 2009. Iron
- 890 limitation of the post bloom phytoplankton communities in the Iceland Basin. Global
- 891 Biogeochemical Cycles. 23. Doi: 10.1029/2008GB003410.

- 892 Noble, A.E., Saito, M.A., Maiti, K. and Benitez-Nelson, C., 2008. Cobalt, manganese, and
- 893 iron near the Hawaiian Islands: a potential concentrating mechanism for cobalt within a
- cyclonic eddy and implications for the hybrid-type trace metals. Deep Sea Research. Part II.
- 895 55: 1473-1490.
- Noble, A. E. et al. 2012. Basin-scale inputs of cobalt, iron, and manganese from the
- 897 Benguela-Angola front to the South Atlantic Ocean. Limnology and Oceanography. 57: 989-
- 898 1010.
- Obata, H., Karatani, H. and Nakayama, E. 1993. Automated determination of iron in
- 900 seawater by chelating resin concentration and chemiluminescence detection. Analytical
- 901 Chemistry. 65: 1524-1528.
- Pohl, C., Croot, P. L., Hennings, U., Daberkow, T., Budeus, G. and Rutgers van der Loeff,
- 903 M. 2010. Synoptic transects on the distribution of trace elements (Hg, Pb, Cd, Cu, Ni, Zn,
- Co, Mn, Fe, and Al) in surface waters of the Northern and Southern East Atlantic. Journal of
- 905 Marine Systems. 84: 24-41.
- Powell, C.F., Baker, A.R., Jickells, T.D., Bange, H.W., Chance, R.J., Yodle, C., , 2015.
- 907 Estimation of the atmospheric flux of nutrients and trace metals to the eastern tropical North
- Atlantic Ocean. Journal of the Atmospheric Sciences, 4029-4045.
- 909 Prospero, J. M., and Carlson, T.N. 1972. Vertical and areal distribution of Saharan dust over
- 910 the Equatorial North Atlantic Ocean. Journal of Geophysical Research. 77: 5255-5265.
- 911 Prospero, J. M., Ginoux, P., Torres, O., Nicholson, S.E. and Thomas, T.E. 2002.
- 912 Environmental characterization of global sources of atmospheric dust identified with the
- 913 Nimbus 7 Total Ozone Mapping Spectrometer (TOMS) absorbing aerosol product. Reviews
- 914 of Geophysics. 40. Doi: 10.1029/2000RG000095.
- 915 Richier, S., Macey, A.I., Pratt, N.J., Honey, D.J., Moore, C.M., and Bibby, T,S., 2012.
- 916 Abundances of iron-binding photosynthetic and nitrogen-fixing proteins of Trichodesmium

- both in culture and in situ from the North Atlantic. PLoS ONE, 7. Doi:
- 918 10.1371/journal.pone.0035571.
- Ridame, C., Moutin, T., and Guieu, C., 2003. Does phosphate adsorption onto Saharan dust
- explain the unusual N/P ratio in the Mediterranean Sea? Oceanologica Acta, 26, 629-634.
- Pijkenberg, M.J.A., Middag, R., Laan, P., Gerringa, L.J.A., van Aken, H.M., Schoemann, V.,
- de Jong, J.T.M., and de Baar, H.J.W., 2014. The distribution of dissolved iron in the West
- 923 Atlantic Ocean. PLoS ONE, 9. Doi: 10.1371/journal.pone.0101323.
- Rijkenberg, M.J.A., Steigenberger, S., Powell, C.F., van Haren, H., Patey, M.D., Baker, A.R.,
- and Achterberg, E.P., 2012. Fluxes and distribution of dissolved iron in the eastern (sub-)
- tropical North Atlantic Ocean. Global Biogeochemical Cycles. 26. Doi:
- 927 10.1029/2011gb004264.
- 928 Robinson, C. 2006. The Atlantic Meridional Transect (AMT) Programme: A contextual view
- 929 1995-2005. Deep Sea Research. Part II: Topical Studies in Oceanography. 53: 1485-1515.
- 930 Rodriguez, I.B., and Ho,T.-Y. 2015. Influence of Co and B₁₂ on the growth and nitrogen
- 931 fixation of *Trichodesmium*. Frontiers in Microbiology 6. Doi: 10.3389/fmicb.2015.00623.
- Roshan, S., and Wu, J. 2015. Water mass mixing: The dominant control on the zinc
- distribution in the North Atlantic Ocean. Global Biogeochemical Cycles. 29: 1060-1074.
- 934 Rubin, M., Berman-Frank, I., Shaked, Y. 2011. Dust-and mineral-iron utilization by the
- marine dinitrogen-fixer *Trichodesmium*. Nature Geoscience, 4:529-534.
- 936 Rudnick, R.L., and Gao, S., 2003. Composition of the continental crust. In H.D. Holland, and
- 937 Turekian, K.K. (Ed.), Treatise on Geochemistry (pp. 1-64). Oxford: Elsevier.
- Rue, E. L., and Bruland, K.W. 1995. Complexation of iron (III) by natural organic ligands in
- the Central North Pacific as determined by a new competiative ligand equilibrium/ adsorptive
- 940 cathodic stripping voltammetric method. Marine Chemistry. 50: 117-138.

- 941 Saito, M. A. and Goepfert, T. J. 2008. Zinc-cobalt colimitation of *Phaeocystis antarctica*.
- 942 Limnology and Oceanography. 53: 266-275.
- Saito, M. A., Goepfert, T.J., Ritt, J.T. 2008. Some thoughts on the concept of colimitation:
- Three definitions and the importance of bioavailability. Limnology and Oceanography. 53:
- 945 276-290.
- 946 Saito, M. A., and Moffett, J.W. 2001. Complexation of cobalt by natural organic ligands in the
- 947 Sargasso Sea as determined by a new high-sensitivity electrochemical cobalt speciation
- method suitable for open ocean work. Marine Chemistry. 75: 49-68.
- 949 Saito, M.A., and Moffett, J.W. 2002. Temporal and spatial variability of cobalt in the Atlantic
- 950 Ocean. Geochimica et Cosmochimica Acta. 66, 1943-1953.
- 951 Saito, M.A., Moffett, J.W., Chisholm, S. and Waterbury, J.B. 2002. Cobalt limitation and
- uptake in *Prochlorococcus*. Limnology and Oceanography .47: 1629-1636.
- 953 Saito, M.A., Rocap, G. and Moffett J.W. 2005. Production of cobalt binding ligands in a
- 954 Synechococcus feature at the Costa Rica upwelling dome. Limnology and Oceanography.
- 955 50: 279-290.
- 956 Sanudo-Wilhelmy, S.A., Kustka, A.B., Gobler, C.J., Hutchins, D.A., Yang, M., Lwiza, K.,
- 957 Burns, J., Capone, D.G., Raven, J.A., Carpenter, E.J., 2001. Phosphorus limitation of
- 958 nitrogen fixation by *Trichodesmium* in the central Atlantic Ocean. Nature, 411, 66-69.
- 959 Sarthou, G. et al. 2003. Atmospheric iron deposition and sea-surface dissolved iron
- oncentrations in the eastern Atlantic Ocean. Deep Sea Research. Part I: Oceanographic
- 961 Research Papers. 50: 1339-1352.
- 962 Sarthou, G. et al. 2007. Influence of atmospheric inputs on the iron distribution in the
- 963 subtropical North-East Atlantic Ocean. Marine Chemistry. 104: 186-202.

- 964 Schlosser, C. et al. 2013. Seasonal ITCZ migration dynamically controls the location of the
- 965 (sub)tropical Atlantic biogeochemical divide. Proceedings of the National Academy of
- 966 Sciences. Doi: 10.1073/pnas.1318670111.
- 967 Shaked, Y., and Lis, H., 2012. Dissassembling iron availability to phytoplankton. Frontiers in
- 968 Microbiology, 3. Doi: 10.3389/fmicb.2012.00123.
- Shelley, R. U., Morton, P.L., and Landing, W.M. 2015. Elemental ratios and enrichment
- 970 factors in aerosols from the US-GEOTRACES North Atlantic transects. Deep Sea Research.
- 971 Part II: Topical Studies in Oceanography. 116: 262-272.
- 972 Shelley, R. U. et al. 2012. Controls on dissolved cobalt in surface waters of the Sargasso
- 973 Sea: Comparisons with iron and aluminum. Global Biogeochemical. Cycles. 26. Doi:
- 974 10.1029/2011gb004155.
- 975 Shelley, R. U., Zachhuber, B. Sedwick, P.J., Worsfold, P.J. and Lohan, M.C. 2010.
- 976 Determination of total dissolved cobalt in UV-irradiated seawater using flow injection with
- chemiluminescence detection. Limnology and. Oceanography: Methods. 8: 352-362.
- 978 Sholkovitz, E.R., and Copland, D. 1981. The coagulation, solubility and adsorption properties
- of Fe, Mn, Cu, Ni, Cd, Co and humic acids in a river water. Geochimica et Cosmochimica
- 980 Acta. 45: 181-189.
- 981 Sultan, B., and Janicot, S. 2000. Abrupt shift of the ITCZ over West Africa and intra-seasonal
- variability. Geophysical Research Letters. 27: 3353-3356.
- 983 Sunda, W.G. and Huntsman, S.A. 1995a. Cobalt and zinc inter-replacement in marine
- 984 phytoplankton: biological and geochemical implications. Limnology and Oceanography. 40:
- 985 1404-1417.
- Sunda, W. G., and Huntsman, S.A.1995b. Iron uptake and growth limitation in oceanic and
- coastal phytoplankton. Marine Chemistry. 50: 189-206.

- 988 Tarran, G.A., Heywood, J.L. and Zubkov, M.V. 2006. Latitudinal changes in the standing
- 989 stocks of nano- and picoeukaryotic phytoplankton in the Atlantic Ocean. Deep Sea
- 990 Research. Part II. 53: 1516-1529.
- 991 Thuroczy, C.-E., Boye, M., and Losno, R., 2010. Dissolution of cobalt and zinc from natural
- and anthropogenic dusts in seawater. Biogeosciences, 7, 1927-1936.
- Timmermans, K.R., Snoek, J., Gerringa, L.J.A., Zondervan, I., de Baar, H.J.W. 2001. Not all
- 994 eukaryotic algae can replace zinc with cobalt: *Chaetoceros calcitrans* (Bacillariophyceae)
- versus *Emiliania huxleyi* (Prymnesiophyceae). Limnology and Oceanography. 46: 699-703.
- Tsamalis, C., Chédin, A., Pelon, J., and Capelle, V., 2013. The seasonal vertical distribution
- of the Saharan Air Layer and its modulation by the wind. Atmospheric. Chemistry and.
- 998 Physics, 13, 11235-11257.
- 999 Tyrrell, T., Maranon, E., Poulton, A.J., Bowie, A.R., Harbour, D.S., and Woodward, E.M.S.,
- 2003. Large-scale latitudinal distribution of Trichodesmium spp. in the Atlantic Ocean.
- Journal of Plankton Research., 25, 405-416.
- 1002 Ussher, S.J. et al. 2013. Impact of atmospheric deposition on the contrasting iron
- biogeochemistry of the North and South Atlantic Ocean. Global Biogeochemical Cycles. 27:
- 1004 1096-1107. Doi: 10.1002/gbc.20056.
- 1005 Ussher, S. J. et al. 2007. Distribution and redox speciation of dissolved iron on the European
- continental margin. Limnology and Oceanography. 52: 2530-2539.
- van den Berg, C. M. G. 1995. Evidence for organic complexation of iron in seawater. Marine
- 1008 Chemistry. 50: 139-157.
- Vega, M. and.van den Berg, C.M.G. 1997. Determination of cobalt in seawater by catalytic
- adsorptive cathodic stripping voltammetry. Analytical Chemistry. 69: 874-881.

- 1011 Welschmeyer, N.A., 1994. Fluorometric Analysis of chlorophyll a in the presence of
- 1012 chlorophyll b and pheopigments. Limnology and Oceanography. 39: 1985-1992.
- 1013 Westrich, J. R., Ebling, A.M., Landing, W.M., Joyner, J.L., Kemp, K.M., Griffin, D.W., and
- Lipp, E.K. 2016. Saharan dust nutrients promote Vibrio bloom formation in marine surface
- 1015 waters. PNAS 113: 5964-5969.
- Wong, G.T.F., Pai, S.-C., Chung, S.-W. 1995. Cobalt in the West Philippine Sea.
- 1017 Oceanologica Acta. 18: 631-638.
- Woodward, E.M.S., Rees, A.P. and Stephens, J.A. 1999. The influence of the south-west
- monsoon upon the nutrient biogeochemistry of the Arabian Sea. Deep Sea Research: Part
- 1020 II. 46: 571-591.
- 1021 Wu, J., Boyle, E. Sunda, W., and Wen, L.-S. 2001. Soluble and colloidal iron in the
- oligotrophic North Atlantic and North Pacific. Science. 293: 847-849.
- 1023 Wu, J., Roshan, S., and Chen, G., 2014. The distribution of dissolved manganese in the
- tropical-subtropical North Atlantic during US GEOTRACES 2010 and 2011 cruises. Marine
- 1025 Chemistry, 166, 9-24.
- 1026 Wyatt, N. J. et al. 2014. Biogeochemical cycling of dissolved zinc along the GEOTRACES
- South Atlantic transect GA10 at 40°S. Global Biogeochemical Cycles. 28: 44-56.

1028