# PLACE ATTACHMENT, KNOWLEDGE AND INSTITUTIONAL TRUST IN THE RELATIONS TO RISKS

ALEXIA LOPEZ\*, ALEXANDRA SCHLEYER-LINDENMANN\*, RAQUEL BERTOLDO\* & ISABELLE RÉGNER\*\*









## Preparedness evaluation

Several definitions of preparedness

Wachinger et al. (2013)

Enhancement of house resistance and resilience

Bichard et al. (2012)

Intentions of preparation actions

De Dominicis et al. (2015)

Perceived knowledge of the risk

Tuladhar et al. (2015)

Scarcity of studies about preparedness as the operational knowledge of safety instructions and not using self-evaluative items







#### Place attachment and institutional trust

Paradoxical effects on "risk perception" / "preparedness"

Place attachment

Reduces the effect of **risk perception** on **preparation** action intentions when perceived risk level is high (De Dominicis, 2015)

Institutional trust

Enhance response fit with the context but reduces the sense of responsibility and the individual initiative (Wachinger et al. 2013)

How are they combined with operational knowledge?





# The present study

#### Measure of the effective operational knowledge

Analyses the correlations between: effective knowledge, sense of knowledge & satisfaction with information

Explores the relations between place attachment, institutional trust, effective knowledge and sense of knowledge







# The sample

- ❖ 143 inhabitants of two villages in the south of France exposed to different natural and technological risks:
  - Vinon-sur-Verdon
  - Saint-Paul-Lèz-Durance
- ❖ 53 females and 90 males
- Mean age: 53 years old
- ❖ Profession: retired (35%), employees (14.7%), technicians and associate professional (14%), unemployed (11.9%), workers (10.5%), farmers (1.4%), self-employed (6.3%), managers and intellectual professionals (6.3%)
- ❖ Mean residence time : 24 years
- Higher education level in relation to the general population







# Major risks in Vinon-sur-Verdon and Saint-Paul-Lèz-Durance

- forest fire
- floods
- earthquake
- landslides
- transportation of dangerous goods
- dam failure
- nuclear accident







## Questionnaire

# 6-point Likert type items were used to measure:

- ❖ Place attachment (6 items from Lalli, 1993)
- ❖ Satisfaction with information (1 item for each risk)
  - \* As an inhabitant of Saint-Paul-Lèz-Durance, do you feel you have been given enough information about the forest fire risk? The flood risk? ... »
- ❖ Sense of knowledge (1 item for each risk)
  - \* « To what extent do you consider you know what are the good reflexes to protect yourself in case of [...] ? »
- ❖ Institutional trust (3 items for each risk)
  - « The town is well prepared to face [...] »
  - « Applying safety guidelines is an assurance for a better protection in case of [...] »







## Questionnaire

# Effective knowledge

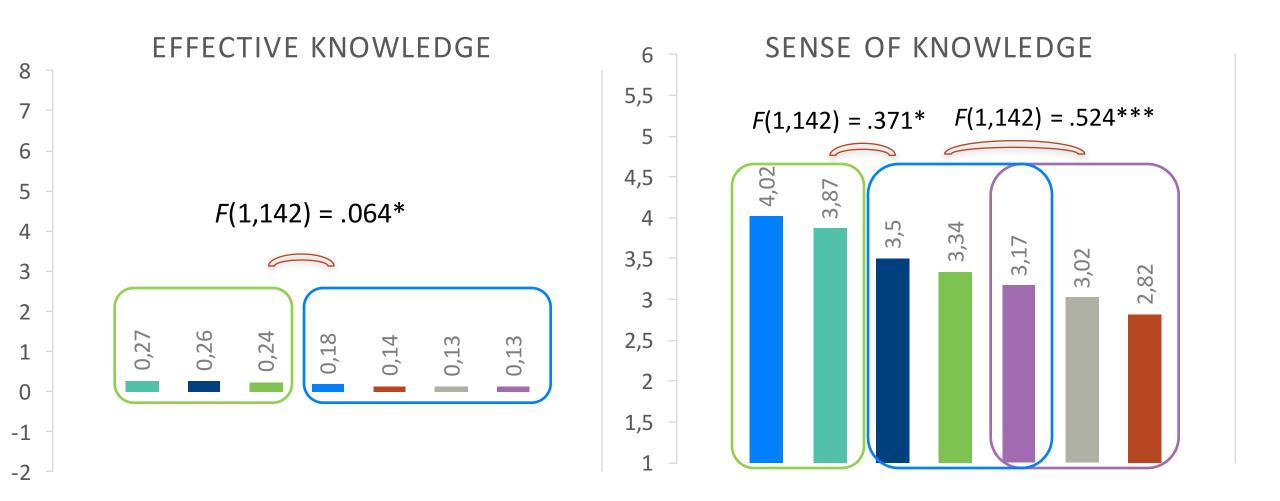
- ❖ Measured with an open question for each risk: « What are the good reflexes to have and the behaviours to avoid in case of [...]? »
- ❖ Participants answered giving up to 8 answers for each risk
- Encoding of the answers according the DICRIM
  - + 0,25 pts for incorrect answers
  - 0,00 pt for no answer
  - + 0,10 pt for inappropriate answers
  - + 0,40 pt for ambiguous or partial answers
  - + 1,00 pt for correct answers







# Effective knowledge and sense of knowledge for each risk



■ Floods ■ Nuclear ■ Earthquake ■ Wild fire ■ TDG ■ landslides ■ dam failure







# Pearson correlations between sense of knowledge and effective knowledge

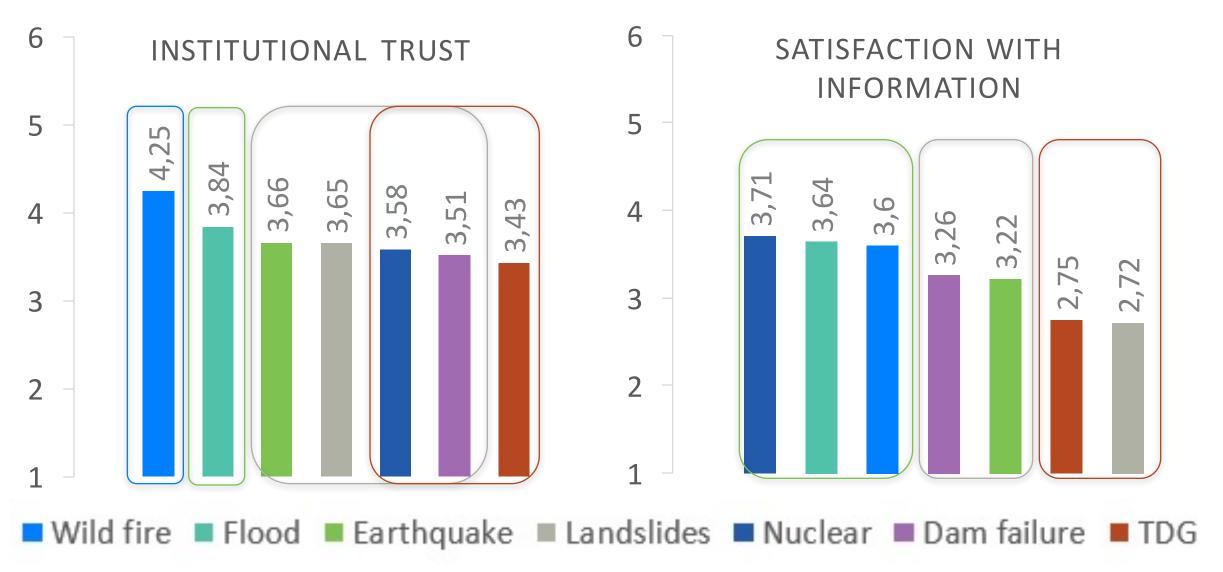
Wild fires	R = .144, p = ns
Floods	R = .199, p < .05
Earthquakes	R = .105, p = ns
Transportation of dangerous goods	R = .200, p < .05
Landslieds	R = .175, p < .05
Dam failures	R = .303, p < .001
Nuclear accident	R = .456, p < .001
Global index of measured knowledge*Global index	D = 227 n < 01
of perceived knowledge	R = .337, p < .01







#### Levels of institutional trust and satisfaction with information for each risk









#### Results: correlations

Institutional trust

$$R = .240, p < .01$$

Effective knowledge

Institutional trust

$$R = .475, p < .001$$

Sense of knowledge







#### Results: correlations

Place attachment

$$R = .092$$
, ns

Effective knowledge

Place attachment

$$R = .237, p < .01$$

Sense of knowledge







# Mediation analysis

Effective knowledge

B = .744, p < .001

Satisfaction with information







# Mediation analysis

Sense of knowledge

$$B = .817 p < .001$$

B = .897, p < .001

Effective knowledge

B = .048, ns

Satisfaction with information



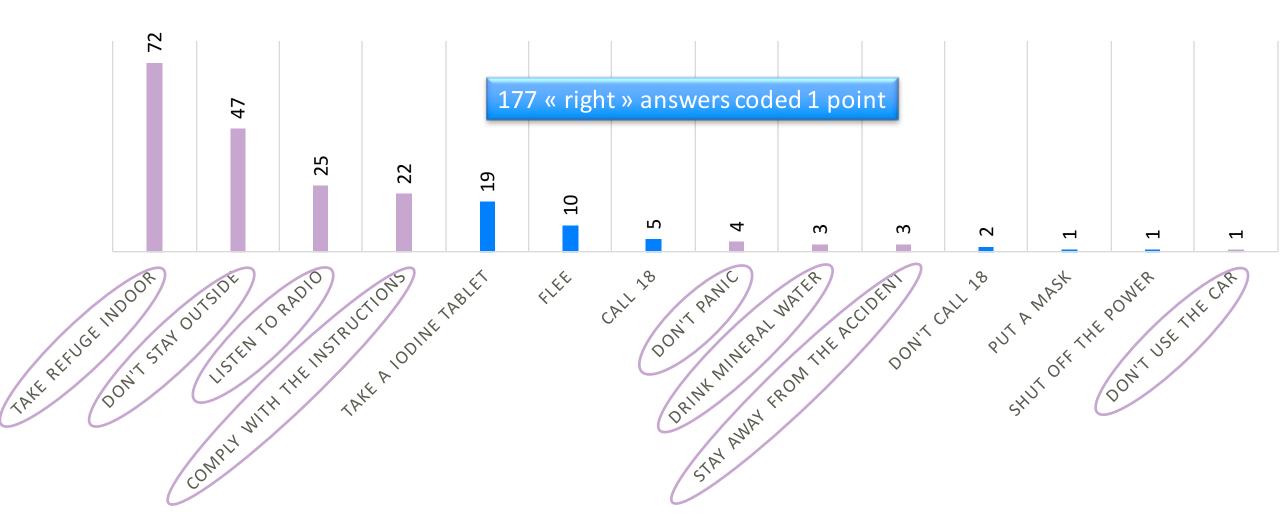


# Thank you for your attention! Alexia Lopez (alexialopez086@gmail.com)





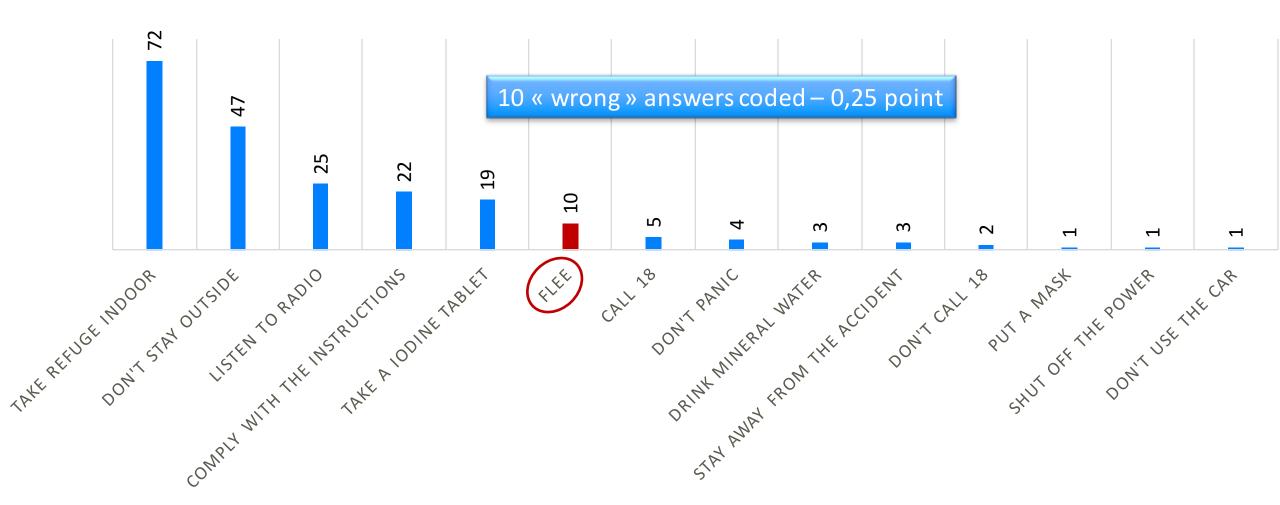








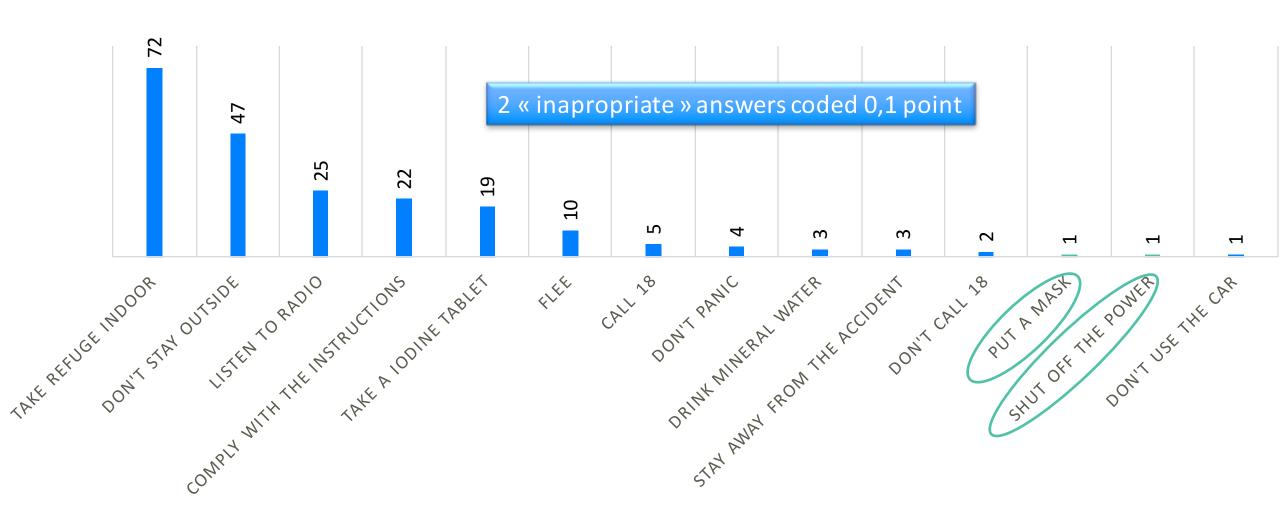








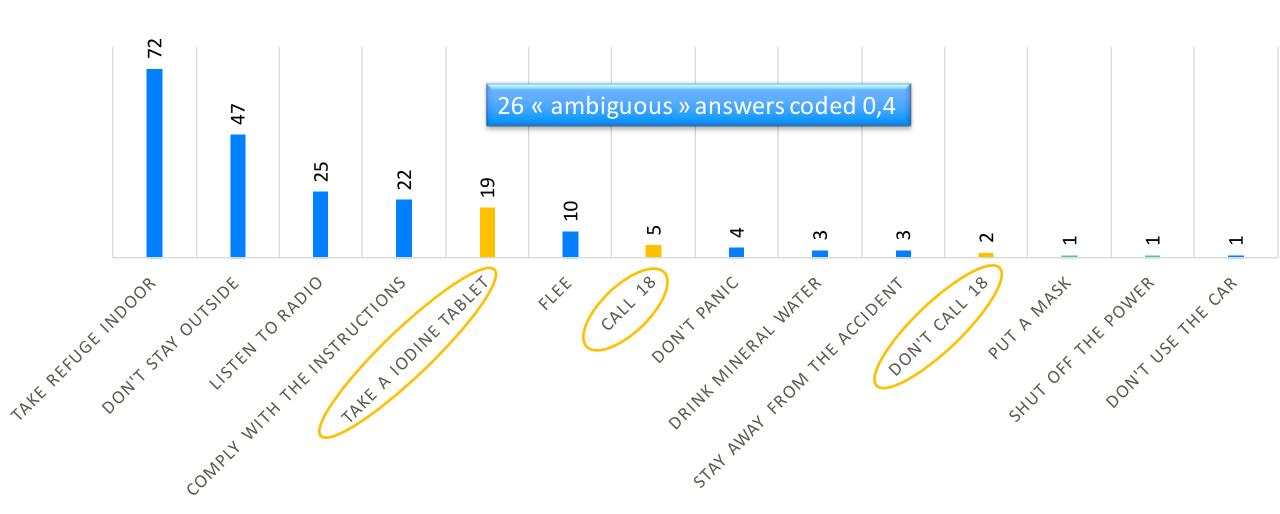
















# Mediation analysis

Institutional trust

$$B = .809 p < .001$$

$$B = .879, p < .001$$

Effective knowledge

$$B = .076$$
, ns

Satisfaction with information





# Mediation analysis

Place attachment

$$B = .793 p < .001$$

$$B = .856, p < .001$$

Effective knowledge

$$B = .106, p < .05$$

Satisfaction with information