

A phylogenetic view of the Eigenvector 1 of quasars Didier Fraix-Burnet, Paola Marziani, Mauro d'Onofrio, D Dultzin

▶ To cite this version:

Didier Fraix-Burnet, Paola Marziani, Mauro d'Onofrio, D Dultzin. A phylogenetic view of the Eigenvector 1 of quasars . Active Galacitc Nuclei 12, Sep 2016, Naples, Italy. , 2001. hal-01415846

HAL Id: hal-01415846 https://hal.science/hal-01415846v1

Submitted on 13 Dec 2016

HAL is a multi-disciplinary open access archive for the deposit and dissemination of scientific research documents, whether they are published or not. The documents may come from teaching and research institutions in France or abroad, or from public or private research centers. L'archive ouverte pluridisciplinaire **HAL**, est destinée au dépôt et à la diffusion de documents scientifiques de niveau recherche, publiés ou non, émanant des établissements d'enseignement et de recherche français ou étrangers, des laboratoires publics ou privés.

A phylogenetic view of the Eigenvector 1 of quasars

D. Fraix-Burnet¹, P. Marziani², M. D' Onofrio³, D. Dultzin⁴

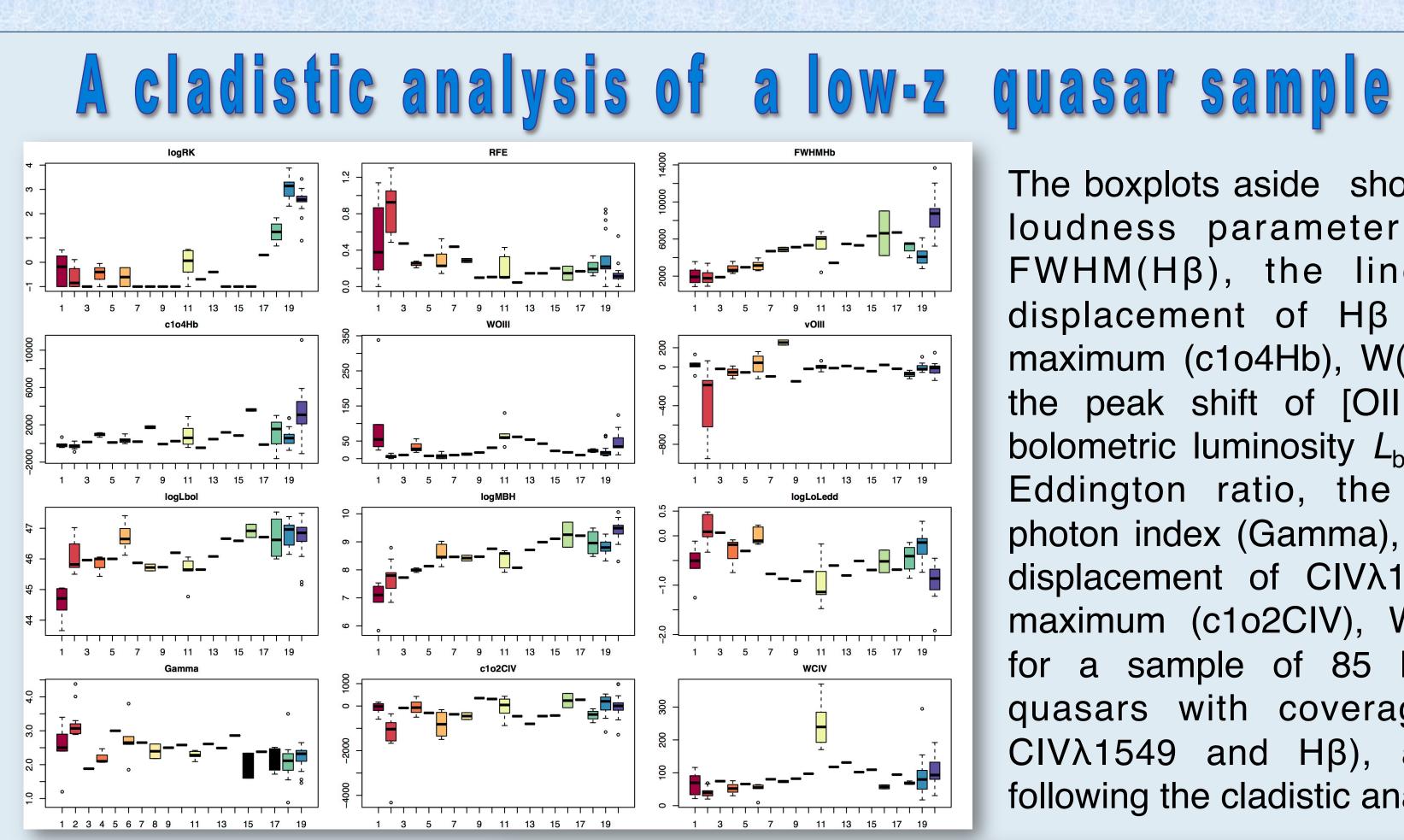
¹IPAG, Universite de Grenoble, France; ²INAF, Osservatorio Astronomico di Padova, Italy; ³Dipartimento di Fisica & Astronomia, Università di Padova, Italia; ⁴Instituto de Astronomía, UNAM, Mexico

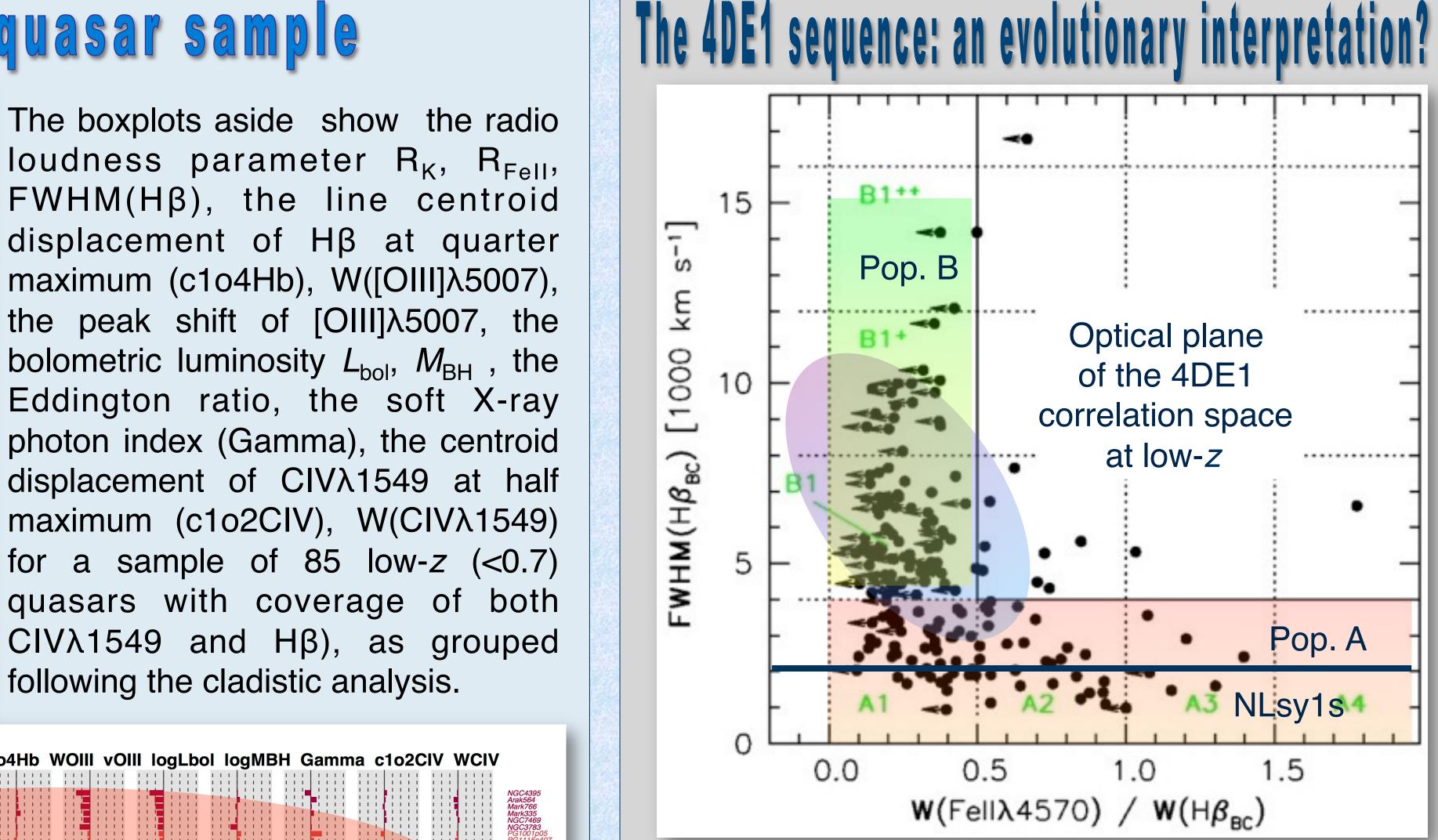
ABSTRACT

A cladistic analysis on samples of low-z quasars (z < 0.7) separates sources radiating at higher Eddington ratios values, as well as radio-quiet (RQ) from radio-loud (RL) quasars. The analysis properly distinguishes also core-dominated and lobe-dominated quasars, in agreement with the basic tenet of radio-loud Unification schemes, and suggests a black hole mass threshold for powerful radio emission. Considering that the black hole mass then provides a sort of "arrow of time" of nuclear activity, an evolutionary interpretation becomes possible if cladistic trees are rooted on black hole mass. More massive radio-quiet Population B sources at low-z become a more evolved counterpart of Population A i.e., wind dominated sources, to which at least part of the "local" Narrow-Line Seyfert 1s belong. In this scheme, powerful radio-loud sources may be seen as sources belonging to a most evolved quasar population.

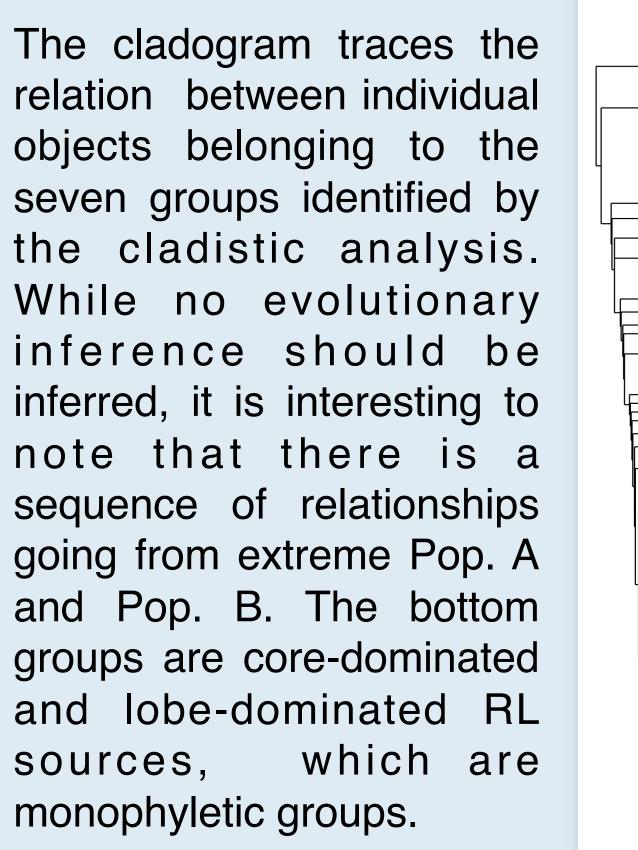
WHAT IS ASTROCLADISTICS

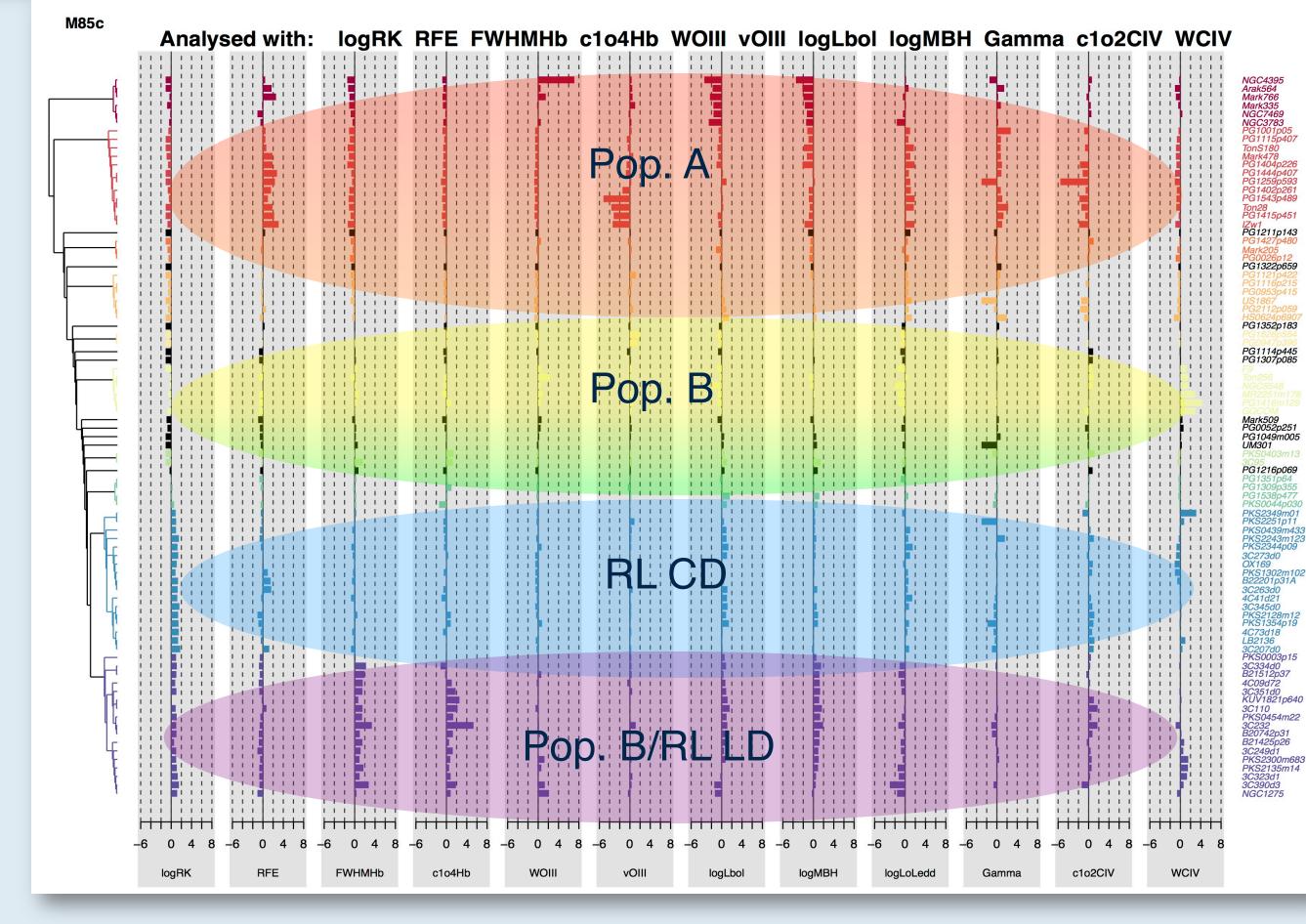
Astrocladistics aims at introducing phylogenetic tools in astrophysics. Among these tools, cladistics, also called Maximum Parsimony, is the most general and the simplest to implement. It uses parameters, and not distances, to establish relationships between the species by minimizing the total evolutionary cost depicted on a phylogenetic tree. The trees that result from cladistic analysis should not be interpreted as genealogic trees: here, as the trees do not indicate ancestor or descendant objects, each quasar supposedly represents a species (i.e., a class). In this phylogenetic sense, the trees can be "rooted" according to a parameter that may have an evolutionary meaning. More information and links to introductory and review papers are available at https://astrocladistics.org.

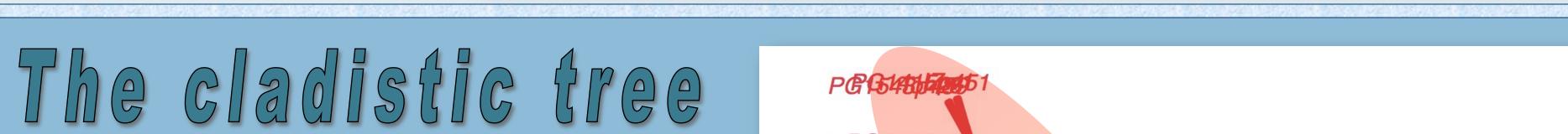




CIV λ 1549 and H β), as grouped following the cladistic analysis.





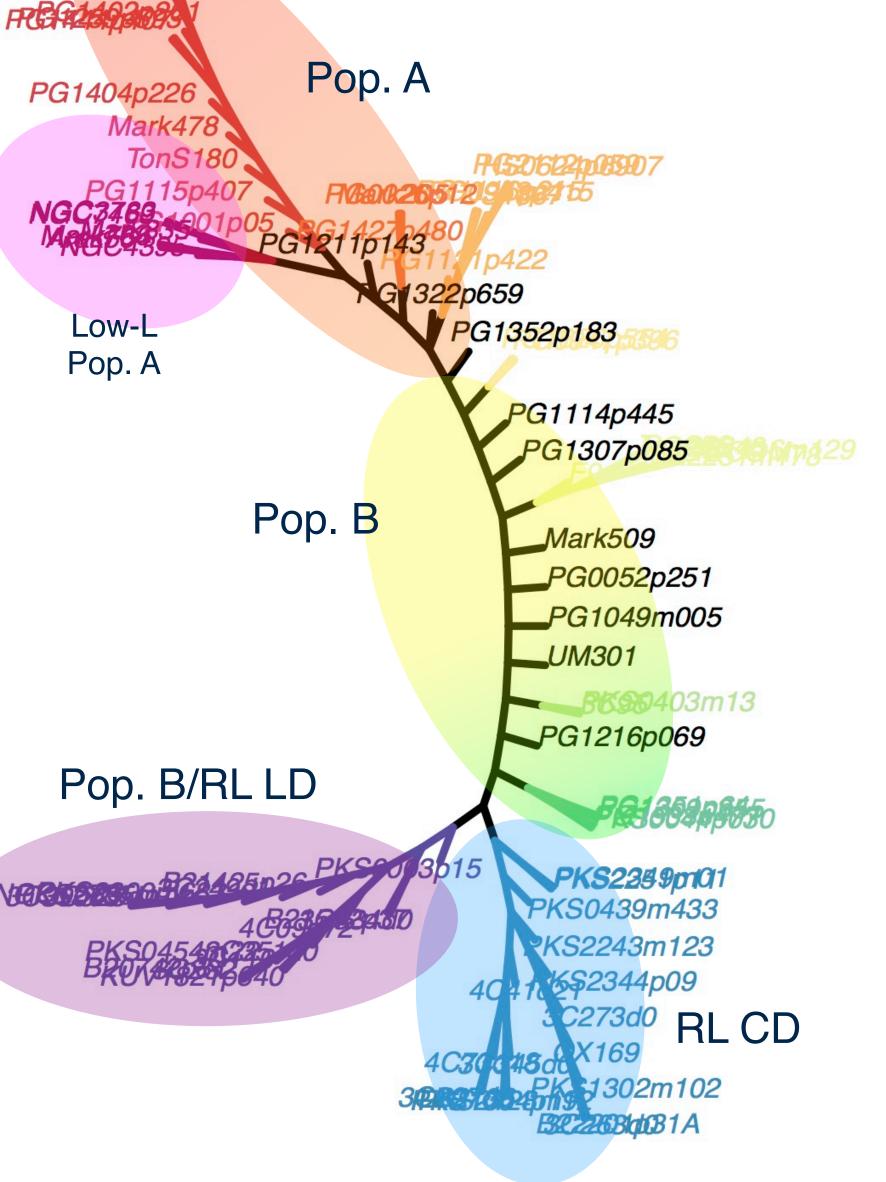


The radio, IR, optical, UV, and X properties of low-z quasars (listed in Table 1) can be organized along the sequence defined by FeII prominence ($R_{FeII} = I(FeII\lambda 4570)/I(H\beta)$) and FWHM of broad H β (the optical plane of the 4D eigenvector 1 space, 4DE1, Sulentic & Marziani 2015). The most relevant physical parameter appears to be Eddington ratio, and to a second extent, orientation (Marziani et al. 2001). A discontinuity may occur at FWHM ~ 4000 km s⁻¹ (the Pop. A/B limit), probably associated with a discontinuity in accretion mode. RL quasars are predominantly found in the bluish area where RQ quasars are also found with similar accretion parameters (log $L_{\text{bol}} \sim 45.5$ [erg s⁻¹], log $M_{\rm BH} \sim 8.5$, $L/L_{\rm Edd} \sim 0.1$). At the other end, extreme Pop. A sources are high accretors which show evidence of strong radiation driven winds (Sulentic et al. 2016).

Tabl	e 1. Main	trends along	; the	4DE1	sequence.	(from	Sule	ntic et al.	2011)
_			_			-	-	_	

$WHM(H\beta_{BC})$	Pop. A	Pop. B	References
	$800-4000 \ \mathrm{km s^{-1}}$	$4000-10000 \text{ km s}^{-1}$	1,2
R _{Fe II}	0.7	0.3	1
$\left(\frac{1}{2}\right) \operatorname{CIV} \lambda 1549_{BC}$	-800 km s^{-1}	zero	3,4
s	often large	rarely large	1,5
$V(H\beta_{BC})$	~ 80 Å	~ 100 Å	1
$I\beta_{BC}$ profile shape	Lorentzian	double Gaussian	6,7,9
$\left(\frac{1}{2}\right) H\beta_{BC}$	\sim zero	$+500 \text{ km s}^{-1}$	7
si ÎII / CIII]	0.4	0.2	10,11
WHM CIV $\lambda 1549_{BC}$	$(2-6) \cdot 10^3 \text{ km s}^{-1}$	$(2-10) \cdot 10^3 \text{ km s}^{-1}$	3
$V(CIV \lambda 1549_{BC})$	58 Å	105 Å	3
$AI(CIV \lambda 1549_{BC})$	-0.1	0.05	3
K-ray variability	extreme/rapid common	less common	12,13
Optical variability	possible	more frequent/higher amplitude	
robability radio loud	$\sim 3-4\%$	$\sim 25\%$	15
Broad absorption ines (BALs)	extreme BALs	less extreme BALs	16,17
og density ¹	>11	$\sim 9.5 - 10$	10
$\log U^1$	-2.0/-1.5	-1.0/-0.5	10
$\log M_{\rm BH}$	6.5-8.5	8.0-10.0	7,8
L/L_{Edd}	0.1-1.0	0.01-0.5	7,8
тт•		/τ 11	
	h M _{BH} , low L/	Ledd, Older	

In the case of quasars, a parameter that can root the cladistic tree is black hole mass $(M_{\rm BH})$, since $M_{\rm BH}$ can only grow as a function of cosmic time: the only way a black hole can disappear is through emission of Hawking's radiation which is tremendously inefficient for massive black holes. A rooted tree shows a clustering consistent with evolution from less massive to more massive sources (as shown by the arrow diagram in the grey panel). Powerful RL sources appear in our low-z sample only above a mass threshold, and CD and LD are separated because of an intervening role or orientation (in phylogenetic terms, they belong to different monophyletic groups). The quasar sample contains a population of massive quasars which are "more evolved" and a population of lessmassive guasars that are radiating at a higher L/L_{Edd} . While L/L_{edd} remains the physical factor governing E1, high- $M_{\rm BH}$ quasars may have resembled low- $M_{\rm BH}$ quasars in an earlier stage of their evolution.



FeIIλ4570/Hβ

Marziani, P., et al. 2001, ApJ, 558, 553 Sulentic et al. 2016, A&Ap, submitted. Sulentic, J. W., & Marziani, P., 2015, FrASS, 2,6 Sulentic, J. W.,, .et al.

2011, BalticA, 20, 427

References