

Towards an open grapevine information system

Anne-Françoise Adam-Blondon, Michael Alaux, Cyril Pommier, D Cantu, Z-M Cheng, Gr Cramer, C Davies, Serge Delrot, L Deluc, G Di Gaspero, et al.

▶ To cite this version:

Anne-Françoise Adam-Blondon, Michael Alaux, Cyril Pommier, D Cantu, Z-M Cheng, et al.. Towards an open grapevine information system. Horticulture research, 2016, 3, pp.16056. 10.1038/hortres.2016.56 . hal-01404714

HAL Id: hal-01404714 https://hal.science/hal-01404714v1

Submitted on 26 Sep 2017

HAL is a multi-disciplinary open access archive for the deposit and dissemination of scientific research documents, whether they are published or not. The documents may come from teaching and research institutions in France or abroad, or from public or private research centers. L'archive ouverte pluridisciplinaire **HAL**, est destinée au dépôt et à la diffusion de documents scientifiques de niveau recherche, publiés ou non, émanant des établissements d'enseignement et de recherche français ou étrangers, des laboratoires publics ou privés. www.nature.com/hortres

REVIEW ARTICLE Towards an open grapevine information system

A-F Adam-Blondon¹, M Alaux¹, C Pommier¹, D Cantu², Z-M Cheng³, GR Cramer⁴, C Davies⁵, S Delrot⁶, L Deluc⁷, G Di Gaspero⁸, J Grimplet⁹, A Fennell¹⁰, JP Londo¹¹, P Kersey¹², F Mattivi¹³, S Naithani⁷, P Neveu¹⁴, M Nikolski^{15,16}, M Pezzotti¹⁷, BI Reisch¹⁸, R Töpfer¹⁹, MA Vivier²⁰, D Ware^{21,22} and H Quesneville¹

Viticulture, like other fields of agriculture, is currently facing important challenges that will be addressed only through sustained, dedicated and coordinated research. Although the methods used in biology have evolved tremendously in recent years and now involve the routine production of large data sets of varied nature, in many domains of study, including grapevine research, there is a need to improve the findability, accessibility, interoperability and reusability (FAIR-ness) of these data. Considering the heterogeneous nature of the data produced, the transnational nature of the scientific community and the experience gained elsewhere, we have formed an open working group, in the framework of the International Grapevine Genome Program (www. vitaceae.org), to construct a coordinated federation of information systems holding grapevine data distributed around the world, providing an integrated set of interfaces supporting advanced data modeling, rich semantic integration and the next generation of data mining tools. To achieve this goal, it will be critical to develop, implement and adopt appropriate standards for data annotation and formatting. The development of this system, the GrapelS, linking genotypes to phenotypes, and scientific research to agronomical and oeneological data, should provide new insights into grape biology, and allow the development of new varieties to meet the challenges of biotic and abiotic stress, environmental change, and consumer demand.

Horticulture Research (2016) 3, 16056; doi:10.1038/hortres.2016.56; Published online 23 November 2016

INTRODUCTION

Grapevine is a perennial plant that has been cultivated for more than 7000 years in many environments and according to many different viticultural practices. It is a globally important crop, eaten fresh or processed into various products including wine (http:// faostat3.fao.org/). Like other crops, it faces changing biotic and abiotic stresses linked to climate change or the introduction of exotic pests (see for instance Duchene et al.,¹ Hannah et al.² and van Leeuwen et al.³). The grape and wine industries, must in addition, cope with societal demands to reduce environmental impacts (for example, by reducing phytochemical treatments) and improve product safety (for example, reducing chemical residues in products) while maintaining cost-effective and sustainable production. Thus, the major challenges for viticulture and enology (and the primary focus of research) are to control the final berry composition at vintage in variable environments and to sustain yield and guality while limiting the use of pesticides, water and other inputs.

In order to address the scientific questions related to these challenges, the grapevine research community is increasingly

using high-throughput data-generative experimental techniques ('omics' technologies) that generate large and heterogeneous data sets describing genotypes, phenotypes (transcriptome, proteome, metabolome, phenome, development stages, mutant or extreme phenotypes and so on) and the environment. Indeed, during the last 15 years, several high-throughput data sets from grapevine have been published, including Expressed Sequenced Tags (ESTs) (for example, Da Silva *et al.*⁴), simple sequence repeats (SSRs) and single-nucleotide polymorphisms (SNPs) molecular markers (for example, Bowers et al.,⁵ Pindo et al.,⁶ Myles et al.⁷), QTL maps (for example, illustrating two very different kind of traits^{8,9}) and transcriptomes (for example, among many others¹⁰⁻¹²). The determination of the genome sequence of grapevine in 2007¹³ created new possibilities for transcriptomic and proteomic studies (for example, among many others^{14–16}) and for better describing and understanding genome grapevine genetic diversity either through genotyping/re-sequencing studies or *de novo* sequencing of new genotypes.^{7,17-19} Phenotypes of different nature have been studied (often in studies aimed at associating phenotypic changes with genetic variations)

¹URGI, UR1164 INRA, Université Paris-Saclay, Versailles 78026, France; ²Department of Viticulture and Enology, University of California, Davis, CA 95616, USA; ³Department of Plant Sciences, University of Tennessee, Knoxville, TN 37996, USA; ⁴Department of Biochemistry and Molecular Biology, University of Nevada, Reno, NV 89557, USA; ⁵CSIRO Agriculture and Food, Waite Campus, WIC West Building, PMB2, Glen Osmond, South Australia 5064, Australia; ⁶Université de Bordeaux, ISVV, EGFV, UMR 1287, F-33140 Villenave d'Ornon, France; ⁷Department of Botany and Plant Pathology, Oregon State University, Corvallis, OR 97331, USA; ⁸Istituto di Genomica Applicata, Udine 33100, Italy; ⁹Instituto de Ciencias de la Vid y del Vino (CSIC, Universidad de La Rioja, Gobierno de La Rioja), Logroño 26006, Spain; ¹⁰Plant Science Department, South Dakota State University, BioSNTR, Brookings, SD 57007, USA; ¹¹United States Department of Agriculture-Agricultural Research Service-Grape Genetics Research Unit, Geneva, NY 14456, USA; ¹²European Molecular Biology Laboratory, The European Bioinformatics Institute, Wellcome Trust Genome Campus, Hinxton, Cambridge CB10 1SD, UK; ¹³Dipartimento Qualità Alimentare e Nutrizione, Centro Ricerca ed Innovazione Fondazione Edmund Mach, Via E. Mach 1, 38010 San Michele all'Adige, Italia; ¹⁴UMR Mistea, INRA, Montpellier 34060, France; ¹⁵University of Bordeaux, CBiB, Bordeaux 33000, France; ¹⁶University of Bordeaux, CNRS/LaBRI, Talence 33405, France; ¹⁷Department of Biotechnology, Università degli Studi di Verona, Verona 37134, Italy; ¹⁸Horticulture Section, School of Integrative Plant Science, Cornell University, Geneva, NY 14456, USA; ¹⁹JKI Institute for Grapevine Breeding Geilweilerhof, Siebeldingen 76833, Germany; ²⁰Department of Viticulture and Oenology, Institute for Wine Biotechnology, Stellenbosch University, Stellenbosch, Matieland 7602, South Africa; ²¹Cold Spring Harbor Laboratory, Cold Spring Harbor, NY 11424, USA and ²²US Department of Agriculture-Agr

Correspondence: A-F Adam-Blondon (afadam@versailles.inra.fr)

Received: 15 September 2016; Revised: 10 October 2016; Accepted: 21 October 2016

and here too, throughput has notably increased in recent years: for example, the study of single metabolites has been increasingly replaced by metabolomics studies (for example, Zamboni *et al.*,¹⁴ Doligez *et al.*²⁰ and Fournier-Level *et al.*²¹) and manual field or greenhouse scoring by the use of more automated processes (for example, Marguerit *et al.*⁹ and Coupel-Ledru *et al.*²²).

The greatest value of these data sets depends on their integration to generate new knowledge, and therefore on the ability to combine the results of different experiments. To allow this, data should be Findable, Accessible, Interoperable and Reusable (FAIR principles²³). An emblematic model in the plant community is Arabidopsis thaliana, for which rich data sets are available and which has been used to derive working hypotheses for gene function in crop species. This has been supported by the TAIR portal (www.arabidopsis.org) and the more recent Arabidopsis Information Portal (www.araport.org). However, in grapevine, the increasing wealth of data is highly dispersed and often poorly accessible, hindering its effective exploitation beyond the scope of its initial production. Moreover, in the absence of dedicated funding and sufficient international collaboration, there is no information portal targeted at the grapevine research community. Although large international repositories do exist for molecular biological data (for example, the European Nucleotide Archive, GenBank), these do not systematically capture the detailed knowledge related to genome function (for example, regulation networks, metabolic networks), the plant material used and any non-molecular phenotyping data that is the specific expertise of grape researchers. Instead, these data are at best published along with research papers and managed in regional and local databases, or at worst isolated on individual researcher's computers and completely inaccessible to the wider community. There is a clear need for research policies that create incentives favoring data sharing to improve the quality of research results and foster scientific progress.²⁴

The interpretation of previously published data always requires additional 'metadata' to provide the appropriate context. In addition, both data and meta-data should also be formatted in standardized representations to enable its processing in an automated manner and avoid errors generated by manual manipulations, especially in the case of very large data sets.²³ This requires community-wide agreement on guidelines for annotation, tools for data preparation, and the dedicated custodianship of important/exemplar data. Although generic solutions exist for many data types individually, much grapevine data is still far from FAIR, and little support is available for community members to make it so.

In 2014, in response to the demands of the grapevine research community, the International Grapevine Genome Program (IGGP: www.vitaceae.org) consortium launched an action to define a strategy for the stewardship of grapevine genomic data to allow their easy access and reuse. The first output was the proposition of a gene nomenclature;²⁵ the second expected output is a strategy for the broader management of diverse grape data in accordance with the FAIR principles. In this paper, we outline such a strategy for the development of a global Grape Information System (GrapelS, http://www.vitaceae.org/index.php/ Bioinformatics), a platform to enable access (by humans and machines alike) to a broad collection of data sets and reference data from a wide variety of sources with a flexibility that promotes the rapid introduction of new data sources derived from new and emerging technologies. To meet these objectives, we have devised a plan inspired in part by the experiences of the international WheatIS initiative that provides a portal for wheat data (http://www.wheatis.org/) and by the transPLANT infrastructure for plant genomic science (www.transplantdb.eu) that allows data integration from nine distinct European databases. The GrapeIS will comprise an open federation of independent information systems (nodes) interconnected by a central web portal (Figure 1), and will provide a toolset to reduce the costs of data publication and interrogation. This will provide a robust, cost-effective model for data integration by exploiting the expertise of existing resources, and best practice and data standards from related research communities grappling with similar problems.

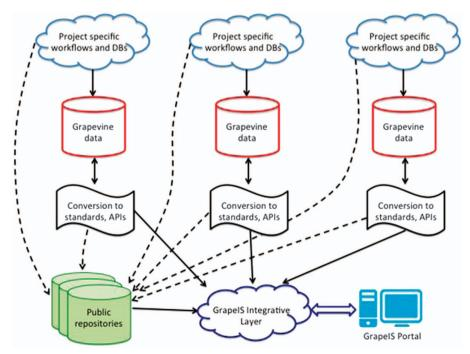


Figure 1. Conceptual scheme of the grapevine distributed information system (GrapelS).

REVIEW AND DISCUSSION

Discovering data stored in distinct databases from a single entry point: interoperability of the infrastructures

One model for providing integrated access to diverse data sources features a single data custodian, who takes comprehensive responsibility for the storage and integration of all relevant data. An alternative model is to provide an integrated query engine providing a common entry point to dispersed resources, each of which might contain different data (and have a different focus of interest). The second model has the advantage of exploiting (rather than replacing) existing resources (and their sources of funding). Such a common entry point should (i) allow the discovery of different data types (for example, omics data, phenotypic data, climatic data) or data sets of the same type (for example, multiple genome re-sequencing projects), (ii) facilitate their integration (for example, a catalog of all the genotypic and phenotypic evaluation data known for a given set of varieties) and (iii) facilitate the import of these data into diverse analysis or visualization tools. Achieving this requires a commitment from all contributing resources to serving data in accordance with a set of common standards, such that it can be automatically interrogated in a standard way.

The first step in providing FAIR data is 'findability'. A model for findability for plant-focused resources has been established by the transPLANT project. The transPLANT integrated search engine²⁶ operates using the generic SoIR (http://lucene.apache.org/solr) search engine to provide search facilities over remote data files published by each participating resource conforming to a minimal standard schema (which allows for a faceted search to be provided, giving users the options to winnow large results sets based on commonly useful criteria). Access is provided through a common search portal and via RESTful web services.

To support more advanced knowledge extraction, the automatic manipulation of data sets, and the efficient and correct reanalysis and re-use of data, a more advanced model is required.²⁷ Data needs to be annotated with detailed and accurate metadata, requiring both manual curation and automated quality control (these tasks can be distributed or centralized, but are needed regardless of whether a resource is centralized or federated). Where multiple resources are collaborating, agreement on a common set of controlled vocabularies is required; if vocabulary terms are structured as ontologies (with the definition of clear semantic relationships between the terms), the power of potential queries is increased. In developing such a model, the grape community will be able to draw on other ongoing efforts. Moreover, standard formats must be agreed for publishing such data; and appropriate forums identified for publicizing its availability.

Standard formats already exist for many types of data: for example, General Feature Format (GFF3; http://gmod.org/wiki/ GFF3) and Genbank (GBK; https://www.ncbi.nlm.nih.gov/genbank/ samplerecord/) for genome and aligned data, Variant Call Format (VCF; http://vcftools.sourceforge.net/specs.html) for nucleotide sequence variants, Binary Alignment Format (BAM; http://www. htslib.org/) for next-generation sequence alignments, BioPAX (www.biopax.org) and Systems Biology Mark-up Language (SBML; http://sbml.org) for pathways and networks, PSI-MI XML standard for proteomic data (http://www.psidev.info/node/60#mipurpose)²⁸ and a suite of standards are being proposed by the Data Standards and Metabolite Identification Task Groups of the international Metabolomics Society for metabolites analysis (http://www.metabolomics-msi.org/),²⁹ as in untargeted metabolomics, robust and standardized structural annotation of metabolites appears crucial to maximize their interpretation and impact.

Moreover, international initiatives are on-going to agree on data models that specify APIs for different types of data in relation to plant breeding (genotypes, phenotypes, markers and so on; http:// docs.brapi.apiary.io/#), genomics (expression, variation and so on; https://genomicsandhealth.org/work-products-demonstration-pro jects/genomics-api; https://dpb.carnegiescience.edu/labs/huala-lab/projects/plant-genomics-interface-plain),³⁰ and with any other specific purpose (for example, for phylogenetic studies in Ayres *et al.*³¹). Other initiatives as for instance BioSharing (https:// biosharing.org/), exist to publicize resources with a commitment to providing open data.

With limited resources, a sensible strategy for the grapevine community is to promote the use of existing international repositories for common data types (for example, European Variation Archive, EBI Gene Expression Atlas, the Gene Expression Omnibus (GEO), MetaboLights, PRIDE and so on), which already require submission of standards-compliant data, and to utilize these data (alongside other grape-specific data) in specialized services targeted at the specific needs of grapevine researchers. This has been the strategy of the grapevine community from its start regarding molecular data (sequences, polymorphisms, proteomics, metabolomics). For instance, 3971 grapevine transcriptomic data sets have been so far submitted to the GEO database (for example, Moretto et al.³²). In turn, phenotypic data are not currently concentrated in any generic resource, nor is there an obvious repository to which submission can be recommended. The grapevine community must therefore assist in the coordination of multiple resources and should contribute to the definition of international standards in the domain. As many of the data will have features in common with those produced by other crop communities, coordination with wider initiatives such as the European Plant Phenotyping Infrastructure (EMPHASIS, http://www.plant-phenotyping.org) is a sensible course.

Capturing the data of the grapevine community in standard formats: toward data interoperability

Looking backward, the grapevine community has been increasingly active in the production of data in the life science area, as shown by a very naive search of recent publications (using query terms 'grapevine' OR 'vitis') in the PubMed database (Figure 2). The data described in the papers are very diverse covering genomes, genotypes, genomic variation, genetic maps, QTLs, association genetics, transcriptomics, proteomics, metabolomics, phenotype characterizations; and rapidly developing, with the quantity of data produced by a single experiment increasing rapidly over time. The development of a common policy for data standardization has lagged and this gap is impairing progress in grapevine research.

Minimal information about experiments

The foundation of data sharing is to have a good understanding of what is about to be shared. For certain common types of experiments (and particularly for experimental techniques), agreement should be possible about the information that needs to be provided alongside the experimental results in order for that data to be useful and interpretable by others. This idea has been captured, for many experimental types, in 'Minimum Information' papers, in which the conceptual metadata needed to support an experiment of that type are defined. Among the metadata standards that might be of interest for the grapevine community are already in common use, including the Minimal Information About a Microarray Experiment (MIAME),³³ now evolving into the Minimal Information about high-throughput SEQuencing experiments (MINSEQ, http://fged.org/projects/minsege/) and the Minimal Information About Proteomic Experiments (MIAPE),³⁴ the Metabolomic Standards Initiative has developed a standard for Core Information for Metabolomics Reporting.³⁵ Such papers have formed the basis for the subsequent development of exchange formats and databases. Others standards are still emerging like the Minimal Information for QTLs and Association Studies (MIQAS,

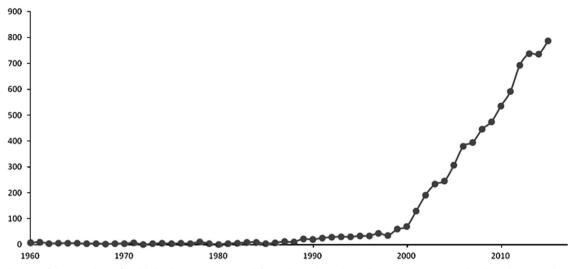


Figure 2. Evolution of the number of published papers retrieved from the PubMed database (http://www.ncbi.nlm.nih.gov/pubmed) between 1960 and 2015 with the query 'grapevine' OR 'Vitis'.

http://mibbi.sf.net/projects/MIQAS.shtml), the Minimal Information about a Genotyping experiment (MIGen, http://migen.sourceforge. net/) or the Minimal Information About Plant Phenotyping Experiments³⁶ (MIAPPE, http://www.miappe.org/). Experimental metadata within-omics experiments can be conveniently standardized and shared with the ISA-Tab protocols.³⁷ The success of these standards obviously depends on their adoption by the community, which is determined by many factors, such as its enforcement by publishers and the existence and ease-of-use of an associated toolset.³⁸ Widespread adoption requires that correct formatting of data must be as simple as possible. On the other hand, if time consuming development of specific tools is required, there is a risk that a format will be slow to evolve, and at risk of being desynchronized with the needs of the data producers in a period where technologies are evolving very rapidly.³⁸

Plant material identification

Inevitably, the understanding of processes that underlie sustainable crop production under varving environmental conditions requires experimentation with a wide diversity of genetic material. This could include the use of mutants or individuals carrying extreme phenotypes to decipher physiological mechanisms, progenies derived from controlled crosses or diversity panels to determine the genetic control of trait variation, individuals collected in situ for the study of the adaptation of populations to environments, the evaluation of wild relatives and so on. In the grapevine community association studies, exploiting natural diversity through large-scale sequencing and phenotyping, have enormous potential to compensate for the lack of large mutant collections and are widely implemented to complement other approaches to support the identification of candidate genes for traits in physiological processes (for example, Fournier-Level et al.,²¹ Nicolas et al.³⁹). Importantly, many studies not only involve diverse genotypes of Vitis vinifera (the most widely cultivated species), but also related wild species, which are especially interesting in the context of improving tolerance to biotic and abiotic stresses (for example, Venuti *et al.*⁴⁰). The ability to integrate such data from different laboratories thus first of all relies on the correct and unambiguous identification of the plant material used, a problem shared by many crop communities. It is of high importance that data always contain an unambiguous identification of the species, cultivar/variety and the accession from which the studied sample was derived.

Descriptors⁴¹ (MCPD; http://www.bioversityinternational.org/elibrary/publications/descriptors/) is widely recognized as the metadata standard for crop genetic resources (http://www. bioversityinternational.org/e-library/publications/detail/faobiover sity-multi-crop-passport-descriptors-v2-mcpd-v2/), and has been adopted by the curators of germplasm repositories and implemented in their information systems. In these, for a given crop, a pair value corresponding to the accession number and the genebank or laboratory holding it defines the entities (that is, a plant) to which accession-specific information is assigned. For example, several accessions of the Cabernet Sauvignon cultivar are maintained in different gene banks of the world, clearly identifiable by the combination of their holding institute and their accession numbers (see the European Vitis Database www.eu-vitis. de, EURISCO eurisco.ipk-gatersleben.de/ or GRIN www.ars-grin. gov/npgs/index.html databases). Some years ago, the plant genetic resources community has proposed to associate to each accession an international Permanent Unique IDentifier (PUID). Recently, in support of this effort, guidelines, a dedicated infrastructure and a revision of the MCPD (v2.1) have been set up by the International Treaty on Plant Genetic Resources for Food and Agriculture to provide genebanks with these PUIDs (http://www.fao.org/plant-treaty/areas-of-work/global-infor mation-system/doi/en/). However, PUIDs are not yet used for the identification of grapevine accessions. Moreover, the information needed for the unambiguous identification of accessions is often poorly linked to experimental data sets derived from these materials.

International coordination in this regard has been ongoing

since the mid-seventies. The FAO/Biodiversity Multicrop Passport

In vegetatively propagated perennial species such as grapevine, clonal variation, history, languages, misspelling and misidentification in germplasm collections can lead to situations where different genotypes share a common cultivar name (for example, for 'Augusta' in Table 1) or conversely the same genotype has different cultivar denominations (for example, for 'Cabernet franc' in Table 1). In addition to the development of a unique identification system of accessions, the European grape-vine repositories have therefore also agreed on an unambiguous identifier for cultivar names to tackle the problems of synonymy and homonymy. This cultivar identifier is currently maintained by the *Vitis* International Variety Catalog (*VIVC*, www.vivc.de) and yet

Variety prime name ^a	Variety number ^a	Accession name ^b	Accession code ^b	Taxon ^c	Country ^c
AUGUSTA	771			Vitis vinifera L. subsp. vinifera	ITA
	772			Vitis labrusca L.	CAN
	773			Vitis labrusca L.	USA
	14 781			Vitis vinifera L.subsp. vinifera	ROU
	21 288			Interspecific cross	HUN
CABERNET FRANC	1927	Cabernet franc	324Mtp1	Vitis vinifera subsp vinifera cv. Cabernet franc	FRA
		Cabernet franc no. 23	324Mtp14		
		Breton no. 3	324Mtp25		
		Gros Bouchy	324Mtp37		
		Cabernet franc no. 1	324Mtp38		
		Cabernet franc no. 2	324Mtp39		
		Cabernet franc	324Mtp43		
		Cabernet franc 1	324Mtp44		_
		Crouchen negre = Morenoa	324Mtp47		
		Hartling	324Mtp48		CZE
		Cabernet no. 9	324Mtp5		_
		Odjalechi noir (par erreur)	324Mtp50		
		Chenin noir	324Mtp51		HUN
		Cabernet no. 13	324Mtp6		FRA
		Cabernet no. 17	324Mtp9		FRA

 Table 1.
 Synonymy, homonymy, clonal variation, history, languages, misspelling and misnaming contribute to confusing accession names across collections and studies

The VIVC catalog proposes a most frequent variety name (the 'prime name'). However, the only unambiguous way for tagging a variety is the 'variety number' given by VIVC. For instance, the variety 'Augusta' is described five times in the VIVC database originating from different countries. Each of these entries corresponds to a different genotype and sometimes different species. Another example of the possible difficulties arising from accession names is illustrated below with the accessions corresponding to 'Cabernet franc' in the Vassal collection as retrieved from the GnpIS-Siregal portal of the germplasm collections maintained by the French National Institute for Agronomical Research (INRA). ^aFrom the VIVC database (www.vivc.de). ^bFrom GnpIS-Siregal (https:// urgi.versailles.inra.fr/siregal/). ^cFrom GnpIS-Siregal for Cabernet franc and from VIVC for Augusta.

very poorly used in published data sets although it could greatly improve their reusability.

Laboratories often develop their own identification system for plant material (cultivars, accessions and derived samples) maintained at their own sites, rather than in coordination with germplasm repositories. The origin of a plant material, whether from a repository or a laboratory, is therefore a mandatory information within any minimal information delivered along with data sets, to avoid confusion in the identification of the plant material. These various identifiers are often poorly used and described in submissions to archives of molecular data, making it hard to cross-reference molecular data and individual materials.

Controlled vocabularies/ontologies

The use of ontologies, in which controlled terms are integrated using hierarchical semantic concepts, allows the integration of data sets where information has been captured at different levels of granularity. Depending on the variety of the relationships utilized, more complex semantic reasoning and potential discovery of emergent properties can also be envisioned. A good example of the use of ontologies for crop data is the work coordinated by Bioversity International (http://www.bioversityin ternational.org/) which in 1976 started to develop crop-specific controlled vocabularies for a limited number of traits allowing germplasm identification, and which subsequently has aimed to develop comprehensive and detailed dictionaries of controlled vocabularies for germplasm description⁴¹ and to transform these into crop-specific ontologies (http://www.cropontology.org/). A major aim is to standardize the descriptions of the measured variables (target trait, unit, protocol), which is mandatory for consistent comparisons of data sets from different origins. A current focus is to complete these for traits related to breeding projects. More generic ontologies exist for many other types of biological descriptors (for example, the Plant Ontology, which describes plant anatomy,⁴² or the Gene Ontology,⁴³ which describes gene function).

However, if data formats are generic, model system ontologies cannot always be directly applied to grapevine data as the botanical family significantly diverges from 'model' species in a number of crucial ways: grapevine is a perennial liana mostly cultivated through grafting, with different genotypes for their rootstocks and scions, each highly heterozygous. In many aspects, wine grapes more resemble other crops used as luxury crops (for example, tea, coffee, cocoa and so on), where the phenotype related to the guality of the final product greatly prevails over the growing plant phenotype and yield. As a consequence, the relationship between the chemical composition and morphological phenotype of the berry and the quality of the resulting wine adds further complexity in the data to be integrated to address questions of interest for the crop. Recently, a new grape-specific ontology has been developed to capture traits (from plant phenotyping to wine-related data) and the experimental conditions under which those traits are measured (http://www. cropontology.org/ontology/VITIS/Vitis). This has been built from descriptors developed by the International Organization of Vine and Wine (www.oiv.int) and based upon grapevine standards widely used by the grape community since the 1980s, and its widespread adoption is likely to be critical for the success of the GrapelS.

Genome structure, genome expression and genome variation Many biological data types can be expressed with respect to locations on genomic sequence, allowing that sequence to function as a focal point for the integration of data. Among the most important of these to the grapevine community are genes and genetic markers that are key concepts for genetic and genomic studies and, as a consequence, for data interoperability in plant biology. Comprehensive, regularly updated and curated

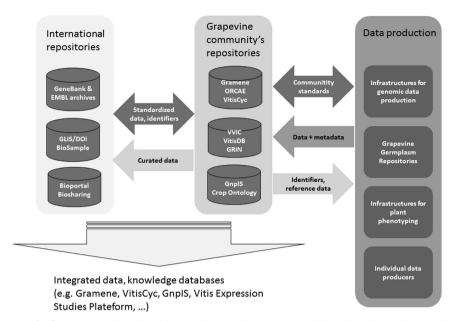


Figure 3. Different categories of infrastructures that should contribute to the GrapelS and their key relationships. Within each category, the list of infrastructures cited is not exhaustive but rather meant to be an illustration of its possible content.

catalogs of grapevine genes and markers would therefore be a very useful tool for the grapevine community.

A nomenclature for grapevine genes has recently been published,²⁴ but the scientific tools enabling gene identification and characterization, which include new and improved genome sequences, annotation protocols, and methods for functional characterization, are still evolving. Standardization description of gene function and interactions (pathways and networks) is of critical importance to allow the integration of state-of-the-art knowledge from multiple sources. The extent of standardization varies according to data type: for example, data for gene expression is better standardized in databases such as GEO (http://www.ncbi.nlm.nih.gov/geo/) than for proteins or metabolites. For metabolite data, the discrepancies within compound structures, purification protocols, and analysis methods make standardization an especially difficult problem. In recent years, some new resources supporting standardized metabolite data such as MetaboLights (http://www.ebi.ac.uk/metabolights/) have been emerging. Another interesting effort is The Metabolomics ¹⁴ (http://metabolomicsworkbench.org/) that aims at Workbench⁴⁴ delivering a public repository for metabolomics metadata and experimental data spanning various species and experimental platforms, metabolite standards, metabolite structures, protocols, tutorials and training material. In parallel, a grapevine-specific metabolic pathway database was developed using hierarchical schema based on gene ontology and enzyme function (VitisCYC⁴⁵). But these efforts need to be more widely promoted within the grapevine community as only five experiments from two laboratories and related to Vitis vinifera have been deposited so far in MetaboLights (two related to living tissues and three from wine extracts).

In turn, the PRIDE archive (https://www.ebi.ac.uk/pride/archive/) is the most recognized proteomics database. Another specific database exists for protein data, PhosphoSitePlus⁴⁶ (PSP http:// www.phosphosite.org/homeAction.action), fulfiling a complementary role from PRIDE. PhosphoSitePlus is an online resource providing comprehensive information and tools for the study of protein post-translational modifications including phosphorylation, ubiquitination, acetylation and methylation.⁴⁶ So far, there are 10 grapevine experiments published in the database,

which is encouraging in terms of openness of the data given that fewer proteomics than metabolomics experiments are carried out: a search in PubMed with the keywords (grapevine AND (Vitis)) OR Proteom* gather 138 papers from the literature, while the keys words (grapevine AND (Vitis)) OR Metaboli* gather 3270 papers.

With genetic marker data, there are similar challenges to those of genes: synonymy, homonymy, the necessity to evolve the linked information in relation with new genomes and new genome versions and in addition, the use of novel increasingly high-throughput technologies. Data that should be captured include the technology that was used for their identification, the initial genetic material from which they were derived and their position on a reference sequence. There are possible standards that could be adopted to handle this data type, including the Minimal Information about any (x) Sequence (MIxS, http://wiki. gensc.org/index.php?title = MIxS), and the Molecular Marker Ontology developed under the umbrella of Bioversity International (http://www.cropontology.org/ontology/CO 500/Molecular %20marker). So far, most of the currently used markers have been archived at NCBI (dbSNP and dbVAR databases) under early IGGP recommendations. EMBL and NCBI archives are an important sources of recommendations for data standardization in this auickly evolving field.

Based on the present review of the practices and possibilities in terms of data management for grapevine, Figure 3 describes different categories of participants that could contribute to a GrapelS, and the key relationships between them. The first category of participants are data producers, involved in nucleotide sequencing, metabolomics, proteomics, and phenotyping (increasingly using high-throughput platforms), germplasm repositories and individual laboratories. It is the responsibility of these groups to publish well-formatted data sets with complete metadata and well described measured variables to the second category of contributors, the data repositories. These vary from generically focused, international efforts (for example, Genesys for genetic resources, EMBL and NCBI archives for various genomic data, see Figure 3) to smaller, community-maintained repositories, focused grapevine-specific problems on or national datasets^{32,45,47–50} (Figure 3).

Conclusions

The policies of research agencies all across the world are increasingly enforcing measures aiming at improving the FAIRness of public data based on the statement that sharing precompetitive data is a strong fuel for new discoveries but also for innovations. Indeed, only FAIR data can be easily found by virtually any kind of users and re-used, including in combination with private data.

There are several components to be implemented by an initiative such as the GrapelS to increase significantly the FAIRness of the public data produced by the grapevine research community. First, the GrapelS has to be developed in the frame of an international consortium aiming at representing the whole community. This will include setting up the necessary networking activities including a platform for discussing the roadmaps to support the development of the GrapelS and to follow up needs. A first step has been achieved with the writing of the present paper, authored by members of the IGGP steering committee and domain experts representing 9 countries and 18 public institutes. Still, the challenge will be to sustain the initiative through funding mechanisms such as the Research Coordination Networks of the National Science Foundation (USA) or COST Action (EU) for the networking activities and the writing of various aligned collaborative projects to implement or develop dedicated tools and software, produce large curated data sets and so on. Ideally, the implementation of common and clear guidelines toward FAIR data in all the projects developed by the grapevine community, which is, moreover, more and more required by the funding agencies, would already create a favorable ground for the implementation of any distributed information system.

Among its first activities to be developed, the initiative needs therefore to firmly re-advocate the submission of standard data to established repositories with regularly updated recommendations and guidelines. These repositories would provide a persistent home for submitted data, and stable identifiers associated with these and well designed in collaboration with the data producers, to allow its retrieval and integration. Other key roles for repositories include coordination of data producers and consumers in the development of standards, the development of data validation and submission tools to reduce the cost of standardscompliance challenge,³⁸ the development of analysis tools focused on user problems, the maintenance of high-quality documentation and the development of training programs to spread good practices regarding data management and analysis. Indeed, it is in the interest of the crop communities to support data sharing and re-use by setting up working groups playing an active role in the development, validation and dissemination of recommendations and tools for data description, formatting, archiving and publication. These working groups acting in the frame of the IGGP activities on data standardization represent a very important component of the GrapelS initiative and would help their communities of data producers to use the commonly adopted formats and to keep pace with evolutions in the domain.28,29

Repositories require stable funding (or at least, a transition plan to ensure the safeguarding of their data should funding cease). Often funding schemes are temporary, making it hard for repositories to make sound long-term plans. Coordination of Europe's biological data repositories is now being led by the ELIXIR life sciences infrastructure (https://www.elixir-europe.org), which is exploring how to make such resources more sustainable. This is still a difficult challenge, but the use of open standards facilitates the development of softwares by the wider community. If these softwares are also published under open-source licenses, common solutions could emerge that could be adopted by many different repositories, working on grapevine but also for other crops or organisms, reducing the cost compared to a system where every group independently develops a complete, proprietary software stack. In this paper, we have proposed a new resource, the GrapeIS, designed to provide integrated access to diverse infrastructures providing grapevine data, with some guaranties of sustainability of the whole system: the federation of infrastructures, the use of open common standards and the animation and dissemination by the IGGP international consortium.

The last important component for the design of a FAIR compliant sustainable information system will be that it is useful to a large group of diverse users. Like the data producers, users also have an important contribution to make in specifying the data models, the goals of the repositories and of the whole GrapelS infrastructure. Data users can be very diverse and the priority of the IGGP are the researchers in the field of plant biology in public institutions (which also are the main producers of public data) or in private companies, breeders from the public and the private sector, engineers from extension services for grape and wine production, teachers and students. Some data can also be of interest for growers or for the general public (for example, the catalogs of germplasm collections) and the GrapelS initiative might in time help as well to transfer more of the knowledge produced by the scientific community to a broader public. Again, the IGGP international consortium will have an important role in organizing two-way interactions between all the stakeholders of the initiative: users, partners building the GrapelS and funding agencies.

CONFLICT OF INTEREST

The authors declare no conflict of interest.

ACKNOWLEDGEMENTS

The foundations and the first draft of this paper were set up during a workshop organized in Bordeaux, France in February 2015 with the financial support of the Gallo Wine Company, INRA and of the Institut des Sciences de la Vigne et du Vin.

REFERENCES

- Duchene E, Huard F, Dumas V, Schneider C, Merdinoglu D. The challenge of adapting grapevine varieties to climate change. *Clim Res* 2010; 41: 193–204.
- 2 Hannah L, Roehrdanz PR, Ikegami M, Shepard AV, Shaw MR, Tabor G *et al.* Climate change, wine, and conservation. *Proc Natl Acad Sci USA* 2013; **110**: 6907–6912.
- 3 van Leeuwen C, Schultz HR, Garcia de Cortazar-Atauri I, Duchêne E, Ollat N, Pieri P et al. Why climate change will not dramatically decrease viticultural suitability in main wine-producing areas by 2050. Proc Natl Acad Sci USA 2013; 110: E3051–E3052.
- 4 Da Silva FG, landolino A, Al-Kayal F, Bohlmann MC, Cushman MA, Lim H *et al.* Characterizing the grape transcriptome. Analysis of expressed sequence tags from multiple *Vitis* species and development of a compendium of gene expression during berry development. *Plant Physiol* 2005; **139**: 574–597.
- 5 Bowers J, Boursiquot J-M, This P, Chu K, Johansson H, Meredith C. Historical genetics: the parentage of Chardonnay, Gamay and other wine grapes of northeastern France. *Science* 1999; **285**: 1562–1565.
- 6 Pindo M, Vezzulli S, Coppola G, Cartwright DA, Zharkikh A, Velasco R *et al.* SNP high-throughput screening in grapevine using the SNPlex[™]genotyping system. *BMC Plant Biol* 2008; **8**: 12.
- 7 Myles S, Boyko AR, Owens CL, Brown PJ, Grassi F, Aradhya MK *et al.* Genetic structure and domestication history of the grape. *Proc Natl Acad Sci USA* 2011; 108: 3530–3535.
- 8 Doligez A, Bouquet A, Danglot Y, Lahogue F, Riaz S, Meredith CP et al. Genetic mapping of grapevine (*Vitis vinifera* L.) applied to the detection of QTLs for seedlessness and berry weight. *Theor Appl Genet* 2002; **105**: 780–795.
- 9 Marguerit E, Brendel O, Lebon E, Van Leeuwen C, Ollat N. Rootstock control of scion transpiration and its acclimation to water deficit are controlled by different genes. *New Phytol* 2012; **194**: 416–429.
- 10 Deluc LG, Grimplet J, Wheatley MD, Tillett RL, Quilici DR, Osborne C et al. Transcriptomic and metabolite analyses of Cabernet Sauvignon grape berry development. BMC Genomics 2007; 8: 429.

- 11 Vincent D, Ergül A, Bohlman MC, Tattersall EAR, Tillett RL, Wheatley MD et al. Proteomic analysis reveals differences between Vitis vinifera L. cv. Chardonnay and cv. Cabernet Sauvignon and their responses to water deficit and salinity. J Exp Bot 2007: 58: 1873–1892.
- 12 Polesani M, Bortesi L, Ferrarini A, Zamboni A, Fasoli M, Zadra C *et al.* General and species-specific transcriptional responses to downy mildew infection in a susceptible (*Vitis vinifera*) and a resistant (*V. riparia*) grapevine species. *BMC Genomics* 2007; **11**: 117.
- 13 Jaillon O, Aury J-M, Noel B, Policriti A, Clepet C, Casagrande A et al. The grapevine genome sequence suggests ancestral hexaploidization in major angiosperm phyla. Nature 2007; 449: 463–468.
- 14 Zamboni A, Di Carli M, Guzzo F, Stocchero M, Zenoni S, Ferrarini A et al. Identification of putative stage-specific grapevine berry biomarkers and omics data integration into networks. *Plant Physiol* 2010; **154**: 1439–1459.
- 15 Zenoni S, Ferrarini A, Giacomelli E, Xumerle L, Fasoli M, Malerba G et al. Characterization of transcriptional complexity during berry development in Vitis vinifera using RNA-Seq. Plant Physiol 2010; 152: 1787–1795.
- 16 Fasoli M, Dal Santo S, Zenoni S, Tornielli GB, Farina L, Zamboni A et al. The grapevine expression atlas reveals a deep transcriptome shift driving the entire plant into a maturation program. *Plant Cell* 2012; 24: 3489–3505.
- 17 Myles S, Chia J-M, Hurwitz B, Simon C, Zhong GY, Buckler E et al. Rapid genomic characterization of the genus Vitis. PLoS One 2010; 5: e8219.
- 18 Da Silva C, Zamperin G, Ferrarini A, Minio A, Dal Molin A, Venturini L et al. The high polyphenol content of grapevine cultivar tannat berries is conferred primarily by genes that are not shared with the reference genome. *Plant Cell* 2013; 25: 4777–4788.
- 19 Di Genova A, Almeida AM, Munoz-Espinoza C, Vizoso P, Travisany D, Moraga C et al. Whole genome comparison between table and wine grapes reveals a comprehensive catalog of structural variants. BMC Plant Biol 2014; 14: 7.
- 20 Doligez A, Audiot E, Baumes R, This P. QTLs for muscat flavor and monoterpenic odorant content in grapevine (*Vitis vinifera* L.). Mol Breeding 2006; 18: 109–125.
- 21 Fournier-Level A, Le Cunff L, Gomez C, Doligez A, Ageorges A, Roux C et al. Quantitative genetic bases of anthocyanin variation in grape (*Vitis vinifera* L. ssp. sativa) berry: a quantitative trait locus to quantitative trait nucleotide integrated study. *Genetics* 2009; **183**: 1127–1139.
- 22 Coupel-Ledru A, Lebon E, Christophe A, Doligez A, Cabrera-Bosquet L, Péchier P *et al.* Genetic variation in a grapevine progeny (*Vitis vinifera* L. cvs Grenache × Syrah) reveals inconsistencies between maintenance of daytime leaf water potential and response of transpiration rate under drought. *J Exp Bot* 2012; **65**: 6205–6218.
- 23 Wilkinson MD, Dumontier M, Aalbersberg IJ, Appleton G, Axton M, Baak A *et al.* The FAIR guiding principles for scientific data management and stewardship. *Sci Data* 2016; **3:** 160018.
- 24 Fecher B, Friesike HM. What drives academic data sharing?. *PLoS One* 2015; **10**: e0118053.
- 25 Grimplet J, Adam-Blondon A-F, Bert P-F, Bitz O, Cantu D, Davies C *et al.* The grapevine gene nomenclature system. *BMC Genomics* 2014; **15**: 1077.
- 26 Spannagl M, Alaux M, Lange M, Bolser DM, Bader KC, Letellier T *et al.* transPLANT Resources for Triticeae Genomic Data. *Plant Genome* 2016; **9**: 13.
- 27 Stephens ZD, Lee SY, Faghri F, Campbell RH, Zhai C, Efron MJ et al. Big data: astronomical or genomical? *PLoS Biol* 2015; **13**: e1002195.
- 28 Medina-Aunon JA, Martínez-Bartolome S, Lopez-García MA, Salazar E, Navajas R, Jones AR et al. The ProteoRed MIAPE web toolkit: a user-friendly framework to connect and share proteomics standards. *Mol Cell Proteomics* 2011; 10: M111.008334.
- 29 Salek RM, Steinbeck C, Viant MR, Goodacre R, Dunn WB. The role of reporting standards for metabolite annotation and identification in metabolomic studies. *GigaScience* 2013; **2**: 13.
- 30 Swaminathan R, Huang Y, Moosavinasab S, Buckley R, Bartlett CW, Lin SM. A Review on Genomics APIs. *Comput Struct Biotechnol J* 2016; **14**: 8–15.
- 31 Ayres DL, Darling A, Zwickl DJ, Beerli P, Holder MT, Lewis PO et al. BEAGLE: an application programming interface and high-performance computing library for statistical phylogenetics. Syst Biol 2012; 61: 170–173.
- 32 Moretto M, Sonego P, Pilati S, Malacarne G, Costantini L, Grzeskowiak L *et al.* VESPUCCI: exploring patterns of gene expression in grapevine. *Front Plant Sci* 2016; **7**: 633.

- 33 Brazma A, Hingamp P, Quackenbush J, Sherlock G, Spellman P, Stoeckert C et al. Minimum information about a microarray experiment (MIAME)-toward standards for microarray data. Nat Genet 2001; 29: 365–371.
- 34 Taylor CF, Paton NW, Lilley KS, Binz PA, Julian RK Jr, Jones AR et al. The minimum information about a proteomics experiment (MIAPE). Nat Biotechnol 2007; 25: 887–893.
- 35 Goodacre R, Broadhurst D, Smilde AK, Kristal BS, Baker JD, Beger R *et al.* Proposed minimum reporting standards for data analysis in metabolomics. *Metabolomics* 2007; **3**: 231–241.
- 36 Krajewski P, Chen D, Cwiek H, van Dijk ADJ, Fiorani F, Kersey P et al. Towards recommendations for metadata and data handling in plant phenotyping. J Exp Bot 2015; 66: 5417–5427.
- 37 González-Beltrán A, Maguire E, Sansone S-A, Rocca-Serra P. linkedISA: semantic representation of ISA-Tab experimental metadata. *BMC Bioinformatics* 2014; 15 (Suppl 14): S4.
- 38 Brazma A. Minimum Information About a Microarray Experiment (MIAME)---successes, failures, challenges. *ScientificWorldJournal* 2009; **9**: 420–423.
- 39 Nicolas SD, Péros JP, Lacombe T, Launay A, Le Paslier MC, Bérard A et al. Genetic diversity, linkage disequilibrium and power of a large grapevine (*Vitis vinifera* L) diversity panel newly designed for association studies. *BMC Plant Biol* 2016; **16**: 74.
- 40 Venuti S, Copetti D, Foria S, Falginella L, Hoffmann S, Bellin D *et al.* Historical introgression of the downy mildew resistance gene Rpv12 from the Asian species *Vitis amurensis* into grapevine varieties. *PLoS One* 2013; **8**: e61228.
- 41 Gotor E, Alercia A, Rao VR, Watts J, Caracciolo F. The scientific information activity of Bioversity International: the descriptor lists. *Genetic Resour Crop Evol* 2008; 55: 757–772.
- 42 Ilic K, Kellogg EA, Jaiswal P, Zapata F, Stevens PF, Vincent LP *et al.* The plant structure ontology, a unified vocabulary of anatomy and morphology of a flowering plant. *Plant Physiol* 2007; **143**: 587–599.
- 43 Ashburner M, Ball CA, Blake JA, Botstein D, Butler H, Cherry JM et al. Gene Ontology: tool for the unification of biology. Nat Genet 2000; 25: 25–29.
- 44 Sud M, Fahy E, Cotter D, Azam K, Vadivelu I, Burant C et al. Metabolomics Workbench: an international repository for metabolomics data and metadata, metabolite standards, protocols, tutorials and training, and analysis tools. *Nucleic Acids Res* 2016; **44** (Database issue): D463–D470.
- 45 Naithani S, Raja R, Waddell EN, Elser J, Gouthu S, Deluc LG *et al.* VitisCyc: a metabolic pathway knowledgebase for grapevine (*Vitis vinifera*). *Front Plant Sci* 2014; **5**: 644.
- 46 Hornbeck PV, Zhang B, Murray B, Kornhauser JM, Latham V, Skrzypek E. PhosphoSitePlus 2014: mutations, PTMs and recalibrations. *Nucleic Acids Res* 2015; 43: D512–D520.
- 47 Maul E, Sudharma KN, Kecke S, Marx G, Muller C, Audeguin L *et al.* The European Vitis Database (www.eu-vitis.de)—a technical innovation through an online uploading and interactive modification system. *Vitis* 2012; **51**: 79–85.
- 48 Steinbach D, Alaux M, Amselem J, Choisne N, Durand S, Flores R *et al.* GnplS: an information system to integrate genetic and genomic data from plants and fungi. *Database* 2013; **2013**: bat058.
- 49 Maul E, Toepfer R. Vitis International Variety Catalogue (VIVC): A cultivar database referenced by genetic profiles and morphology. *BIO Web of Conferences* 2015; 5: 01009.
- 50 Tello-Ruiz MK, Stein J, Wei S, Preece J, Olson A, Naithani S et al. Gramene 2016: comparative plant genomics and pathway resources. *Nucleic Acids Res* 2016; 444 (D1): D1133–D1140.

This work is licensed under a Creative Commons Attribution 4.0 International License. The images or other third party material in this article are included in the article's Creative Commons license, unless indicated otherwise in the credit line; if the material is not included under the Creative Commons license, users will need to obtain permission from the license holder to reproduce the material. To view a copy of this license, visit http://creativecommons.org/licenses/ by/4.0/

© The Author(s) 2016

8