

## On weakly singular and fully nonlinear travelling shallow capillary-gravity waves in the critical regime

Dimitrios Mitsotakis, Denys Dutykh, Aydar Assylbekuly, Dauren Zhakebaev

#### ► To cite this version:

Dimitrios Mitsotakis, Denys Dutykh, Aydar Assylbekuly, Dauren Zhakebaev. On weakly singular and fully nonlinear travelling shallow capillary-gravity waves in the critical regime. 2016. hal-01388481v1

### HAL Id: hal-01388481 https://hal.science/hal-01388481v1

Preprint submitted on 27 Oct 2016 (v1), last revised 25 Mar 2017 (v3)

**HAL** is a multi-disciplinary open access archive for the deposit and dissemination of scientific research documents, whether they are published or not. The documents may come from teaching and research institutions in France or abroad, or from public or private research centers. L'archive ouverte pluridisciplinaire **HAL**, est destinée au dépôt et à la diffusion de documents scientifiques de niveau recherche, publiés ou non, émanant des établissements d'enseignement et de recherche français ou étrangers, des laboratoires publics ou privés.



Distributed under a Creative Commons Attribution - NonCommercial - ShareAlike 4.0 International License

#### Dimitrios MITSOTAKIS Victoria University of Wellington, New Zealand

Denys DUTYKH CNRS, Université Savoie Mont Blanc, France

Aydar ASSYLBEKULY Khoja Akhmet Yassawi International Kazakh-Turkish University, Kazakhstan

Dauren ZHAKEBAEV Al-Farabi Kazakh National University, Kazakhstan

# ON WEAKLY SINGULAR AND FULLY NONLINEAR TRAVELLING SHALLOW CAPILLARY—GRAVITY WAVES IN THE CRITICAL REGIME

arXiv.org / HAL

LAST MODIFIED: October 27, 2016

#### ON WEAKLY SINGULAR AND FULLY NONLINEAR TRAVELLING SHALLOW CAPILLARY–GRAVITY WAVES IN THE CRITICAL REGIME

# Dimitrios Mitsotakis, Denys Dutykh\*, Aydar Assylbekuly, and Dauren Zhakebaev

ABSTRACT. In this Letter we consider long capillary–gravity waves described by a fully nonlinear weakly dispersive model. First, using the phase space analysis methods we describe all possible types of localized travelling waves. Then, we especially focus on the critical regime, where the surface tension is exactly balanced by the gravity force. We show that our long wave model with a critical Bond number admits stable travelling wave solutions with a singular crest. These solutions are usually referred to in the literature as *peakons* or *peaked solitary waves*. They satisfy the usual speed-amplitude relation, which coincides with Scott-Russel's empirical formula for solitary waves, while their decay rate is the same regardless their amplitude. Moreover, they can be of depression or elevation type independent of their speed. The dynamics of these solutions are studied as well.

**MSC:** [2010] 76B25 (primary), 76B15, 35Q51, 35C08 (secondary) **PACS:** [2010] 47.35.Bb (primary), 47.35.Pq, 47.35.Fg (secondary)

<sup>\*</sup> Corresponding author.

#### Contents

1	Introduction
2	Mathematical model 4
3	Travelling wave solutions
3.1	Phase plane analysis
4	Numerical study
5	Discussion
	Acknowledgments
	References

#### 1. Introduction

In this Letter we investigate further the problem of hydrodynamic wave propagation over a horizontal impermeable bottom. The main difficulty comes from the unknown free surface motion. Namely, we focus on a very particular regime of long capillary–gravity waves. The fluid is assumed to be perfect. Consider a two-dimensional CARTESIAN coordinate system Oxy with axis Oy pointing vertically upwards and the horizontal axis coincides with the still water level y = 0. A layer of a perfect incompressible fluid is bounded from below by a flat impermeable bottom y = -d and from above by the free surface  $y = \eta(x, t)$ . The fluid density is assumed to be constant  $\rho > 0$ . The total water depth is denoted by  $h(x, t) \stackrel{\text{def}}{=} d + \eta(x, t)$ . Since the bottom is flat (*i.e.* d = const), we can equivalently replace the derivatives of the free surface elevation by the same derivatives of the total water depth, *i.e.*  $\eta_t \equiv h_t$ ,  $\eta_x \equiv h_x$ . We shall use this property below.

#### 2. Mathematical model

In this derivation we follow the main lines of our previous work [6]. According to the YOUNG-LAPLACE law, the pressure p jump across the interface is given by the following relation:

$$[\![p]\!] = -\sigma \left[ \frac{\eta_x}{\sqrt{1 + \eta_x^2}} \right]_x = -\sigma \frac{\eta_{xx}}{\left(1 + \eta_x^2\right)^{3/2}},$$

where  $\sigma$  represents the surface tension. In this study we apply the small (free surface's) slope approximation to obtain  $[\![p]\!] \approx -\sigma \eta_{xx}$ . This pressure jump appears in the water wave problem through the CAUCHY-LAGRANGE integral which serves as the dynamic boundary condition. Below we shall return to the surface tension effects by considering their potential energy since it allows to achieve easier our goals.

In order to derive model equations for gravity-capillary surface water waves we have to choose an ansatz to flow's structure and compute the system energy. Usually these model equations can be obtained if the horizontal velocity u(x, y, t) is approximated by the depth-averaged fluid velocity  $\bar{u}(x, t)$ , and the vertical velocity is chosen to satisfy identically the incompressibility and bottom impermeability:

$$u(x, y, t) \approx \overline{u}(x, t), \quad v(x, y, t) \approx -(y + d) \overline{u}_x(x, t).$$

Below we shall omit over bars in the notation since we work only with the depth-averaged velocity.

The various forms of energies for the specific fluid flow are estimated bellow: The kinetic energy  $\mathcal{K}$  consists of the hydrostatic and non-hydrostatic corrections:

$$\mathcal{K} = \int_{t_1}^{t_2} \int_{x_1}^{x_2} \rho \left[ \frac{h u^2}{2} + \frac{h^3 u_x^2}{6} \right] dx dt.$$

The potential energy consists of the gravity

$$\mathcal{V}_g = \int_{t_1}^{t_2} \int_{x_1}^{x_2} \frac{\rho g h^2}{2} \, \mathrm{d}x \, \mathrm{d}t \,,$$

and capillary contributions:

$$\mathcal{V}_{c} = \int_{t_{1}}^{t_{2}} \int_{x_{1}}^{x_{2}} \rho \,\tau \,\left[\sqrt{1+h_{x}^{2}}-1\right] \,\mathrm{d}x \,\mathrm{d}t \ \approx \ \frac{1}{2} \,\int_{t_{1}}^{t_{2}} \int_{x_{1}}^{x_{2}} \rho \,\tau \,h_{x}^{2} \,\mathrm{d}x \,\mathrm{d}t \,,$$

to which we applied the small slope approximation (and we introduced another physical constant  $\tau \stackrel{\text{def}}{:=} \frac{\sigma}{\rho}$ ). For more details on the derivation of energies  $\mathcal{K}$  and  $\mathcal{V}_g$  we refer to [6]. Now we can assemble the action integral:

$$\mathscr{S} \stackrel{\text{def}}{:=} \mathscr{K} - \mathscr{V}_g - \mathscr{V}_c + \int_{t_1}^{t_2} \int_{x_1}^{x_2} \rho \left[ h_t + [h \, u]_x \right] \phi \, \mathrm{d}x \, \mathrm{d}t \,,$$

where we enforced the mass conservation by introducing a LAGRANGE multiplier  $\phi(x, t)$ . By applying the HAMILTON–OSTROGRADSKY variational principle and eliminating the LAGRANGE multiplier  $\phi(x, t)$  from the equations, we arrive at the following system of equations:

$$h_t + [h u]_x = 0, (2.1)$$

$$u_t + u \, u_x + g \, h_x = \frac{1}{3 \, h} \left[ h^3 (u_{xt} + u \, u_{xx} - u_x^2) \right]_x + \tau \, h_{xxx}.$$
(2.2)

These are the celebrated SERRE–GREEN–NAGHDI (SGN) equations with weak<sup>\*</sup> surface tension effects, [8, 11]. The full list of (physical) conservation laws is given below. The mass conservation was already given in equation (2.1). The remaining identities are given below:

$$\left[u - \frac{(h^3 u_x)_x}{3h}\right]_t + \left[\frac{u^2}{2} + gh - \frac{h^2 u_x^2}{2} - \frac{u(h^3 u_x)_x}{3h} - \tau h_{xx}\right]_x = 0, \quad (2.3)$$

$$[h u]_t + \left[ h u^2 + \frac{1}{2} g h^2 + \frac{1}{3} h^2 \gamma - \tau \mathscr{R} \right]_x = 0, \qquad (2.4)$$

where we introduced for the sake of notation compactness two quantities:

$$\gamma \stackrel{\text{def}}{:=} h \left[ u_x^2 - u_{xt} - u u_{xx} \right],$$
$$\mathscr{R} \stackrel{\text{def}}{:=} h h_{xx} - \frac{1}{2} h_x^2.$$

The quantity  $\gamma$  has a physical sense of the vertical acceleration of fluid particles computed at the free surface. Some of the conservation laws shall be used below to study travelling waves to the SGN system (2.1)-(2.2).

The conservation of energy can be written in the form:

$$\mathscr{H}_t + \mathscr{Q}_x = 0, \qquad (2.5)$$

<sup>\*</sup>The word 'weak' comes from the fact that we applied small slope approximation.

where

$$\mathcal{H} \stackrel{\text{def}}{:=} \frac{hu^2}{2} + \frac{h^3 u_x^2}{6} + \frac{gh^2}{2} + \frac{\tau}{2} h_x^2, \\ \mathcal{Q} \stackrel{\text{def}}{:=} \left(\frac{u^2}{2} + \frac{h^2 u_x^2}{6} + gh + \frac{h\gamma}{3} - \tau h_{xx}\right) hu + \tau h_x (hu)_x,$$

with  $\mathscr{H}$  the approximation of the total energy and  $\mathscr{Q}$  the energy flux.

#### 3. Travelling wave solutions

In this Section we focus on a special class of solutions — the so-called travelling waves. The main simplifying trick is that the flow becomes steady in a judiciously chosen frame of reference. Thus, it allows to analyze Ordinary Differential Equations (ODEs) instead of working with Partial Differential Equations (PDEs), which are much more complex to analyze. Namely, we substitute the following *travelling wave ansatz* into all equations:

$$u(x, t) = u(\xi), \quad h(x, t) = h(\xi), \quad \xi \stackrel{\text{def}}{:=} x - c t,$$

where c > 0 is the wave speed (in other words we consider waves travelling to the right). Moreover, we focus on localized solutions of this type — the so-called solitary waves. Consequently, we assume additionally that the derivatives of the functions  $u(\xi)$  and  $h(\xi)$  vanish at infinity, *i.e.* 

$$h^{(n)}(\xi) \to 0, \qquad u^{(n)}(\xi) \to 0, \quad \text{as} \quad \xi \to \infty,$$

 $n = 1, 2, \ldots$  For the total depth and horizontal velocity profiles (*i.e.* n = 0) we have the following boundary conditions:

$$h(\xi) \to d$$
,  $u(\xi) \to -c$ , as  $\xi \to \infty$ .

In other words, we work in the frame of reference moving with the wave. Thanks to the GALILEAN invariance of SGN equations, we can choose the appropriate frame to our convenience.

The mass conservation equation (2.1) readily yields a relation between u and h:

$$u\left(\xi\right) = -\frac{c\,d}{h\left(\xi\right)}\,.\tag{3.1}$$

By substituting these relations into the conservation laws (2.3), (2.4) and taking a linear combination of these two equations leads to the following *implicit* ODE  $\mathcal{E}(h', h) = 0$  for the total water depth:

$$\mathcal{E}(h',h) \stackrel{\text{def}}{:=} \frac{\operatorname{Fr}(h')^2}{3} - \operatorname{Bo}(h')^2 \frac{h}{d} - \operatorname{Fr} + \frac{(2\operatorname{Fr} + 1)h}{d} - \frac{(\operatorname{Fr} + 2)h^2}{d^2} + \frac{h^3}{d^3} = 0, \quad (3.2)$$

where we introduced two dimensionless numbers:

Fr  $\stackrel{\text{def}}{:=} \frac{c^2}{gd}$ : the FROUDE (also known as Eötvös) number Bo  $\stackrel{\text{def}}{:=} \frac{\tau}{gd^2} \equiv \frac{\sigma}{\rho gd^2}$ : the BOND number.

The details on the derivation of the master equation (3.2) can be found in [5]. Let us compute the partial derivatives of the function  $\mathcal{E}(h', h)$ :

$$\frac{\partial \mathcal{E}}{\partial h} = -\frac{\operatorname{Bo}(h')^2}{d} + \frac{2\operatorname{Fr} + 1}{d} - \frac{2(\operatorname{Fr} + 2)h}{d^2} + \frac{3h^3}{d^3}$$
$$\frac{\partial \mathcal{E}}{\partial h'} = \frac{2\operatorname{Fr} h'}{3} - 2\operatorname{Bo} h'\frac{h}{d}.$$

In particular, one can see that the derivative  $\frac{\partial \mathcal{E}}{\partial h'}$  may vanish. It implies that singularities may exist [1]. Equation (3.2) can be seen as an algebraic relation between two variables hand h' which defines implicitly an algebraic curve in the phase plane (h, h'). A solitary wave necessarily 'lives' on this algebraic variety. Namely, it has to be a homoclinic orbit departing and returning to the point (d, 0) by respecting the orientation of branches (*i.e.* h is obviously increasing where h' > 0 and vice versa). For the case of full surface tension all possible topologies of these curves were analyzed in [5]. Here we repeat some parts of this analysis for the weak case. Just by looking at equation (3.2) we can infer several properties of solitary waves to the SGN equations:

- Solitary waves are symmetric with respect to the crest
- For solitary waves with a smooth crest the following speed-amplitude relation holds:

$$\mathsf{Fr} = 1 + \frac{a}{d}, \tag{3.3}$$

where a is the wave amplitude, *i.e.* h(0) = a + d

• By performing MCCOWAN's analysis [13] we obtain the following 'dispersion relation' for solitary waves:

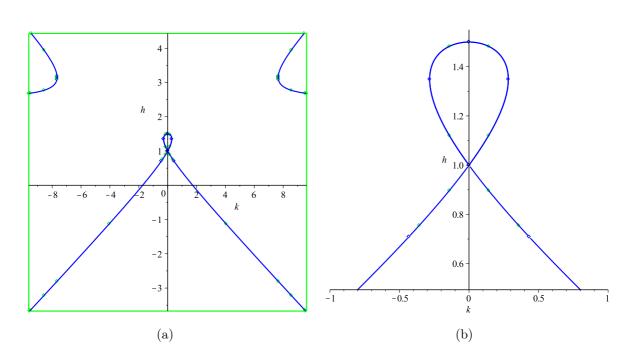
$$\mathsf{Fr} = \frac{3\left(1 - \mathsf{Bo}(\kappa \, d)^2\right)}{3 - (\kappa \, d)^2}, \qquad (3.4)$$

where  $\kappa$  is the solitary wave decay rate, *i.e.*  $h(\xi) \sim d + a e^{-\kappa \xi}$ .

We would like to comment on the last point. If  $Bo \equiv 1/3$  (the critical case) then we have necessarily that Fr = 1 or  $\kappa d = \sqrt{3}$ . Moreover, the critical case is necessarily non-dispersive.

#### 3.1. Phase plane analysis

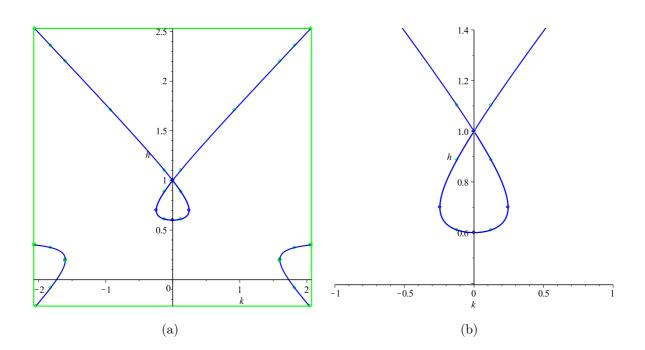
For fixed (meaningful) values of parameters Fr and Bo we can construct (and plot) the corresponding phase plane diagram using, for example, algcurves package from MAPLE, which offers tools for studying one-dimensional algebraic curves defined by multi-variate



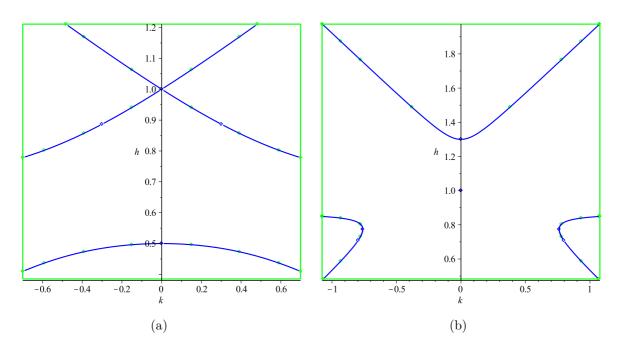
**Figure 1.** Subcritical case: the algebraic variety (a) and a zoom on the solitary wave (b) for parameters Fr = 1.5 > 1 and  $Bo = 0.2 < \frac{1}{3}$ . On this and all other phase plane diagrams  $k \equiv h'$ .

polynomials. This package detects all the branches and, thus, the results are certified. Travelling wave solutions (both solitary and periodic) to several two-component systems (including two-component CAMASSA-HOLM and modified GREEN-NAGHDI equations) were completely classified in [9] using similar phase plane considerations.

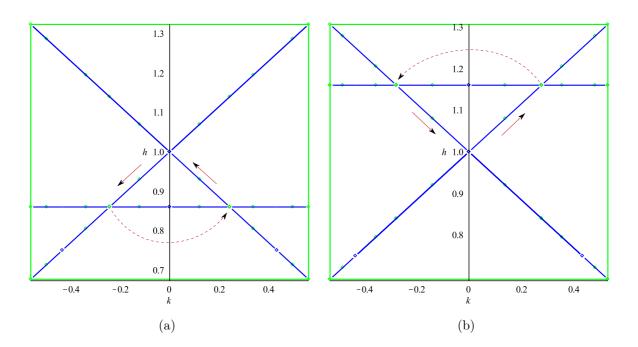
Consider various characteristic values of parameters sampled from the configuration plane (Fr, Bo). The case when Bo  $< \frac{1}{3}$  and Fr > 1 is depicted in Figure 1. It corresponds to classical solitary waves of elevation and we call it a subcritical case (since Bo is below the critical value). If Bo  $> \frac{1}{3}$  and Fr < 1 we have solitary waves of depression whose phase plane diagram is shown in Figure 2. This case is referred to as the supercritical case. On the other hand, if Bo  $< \frac{1}{3}$  and Fr < 1 or Bo  $> \frac{1}{3}$  and Fr > 1 no solitary waves exist as it can be clearly seen on corresponding phase plane diagrams shown in Figure 3. However, the most intriguing situation is the critical case Bo  $= \frac{1}{3}$ . The corresponding phase plane diagrams are depicted in Figure 4. These curves represent a new type of weakly singular solutions — the so-called peakons [2, 12]. The loop has to be discontinuous since there is a jump in the derivative at the wave crest. These jumps are indicated in Figure 4 with dashed arrows. The jump is possible since the derivative  $\frac{\partial \mathcal{E}}{\partial h'} = 0$  vanishes at the crest for Bo  $= \frac{1}{3}$  and since there Fr = 1 + a/d. The phase plane of a peakon of depression is depicted in the left panel 4(a) and a peakon of elevation in 4(b). The peakons to SGN equations will be studied below using the means of the direct numerical simulation.



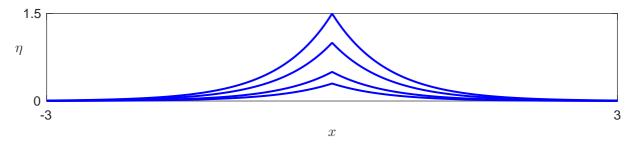
**Figure 2.** Supercritical case: the algebraic variety (a) and a zoom on the solitary wave (b) for parameters Fr = 0.6 < 1 and  $Bo = 0.5 > \frac{1}{3}$ .



**Figure 3.** Non-existence of solitary waves: (a) Fr = 0.5 < 1 and  $Bo = 0.25 < \frac{1}{3}$ ; (b) Fr = 1.3 > 1 and  $Bo = 0.5 > \frac{1}{3}$ .



**Figure 4.** Peakons in the critical case  $Bo = \frac{1}{3}$ : (a) Fr = 0.86 < 1; (b) Fr = 1.16 > 1. Arrows show the direction of motion along the branches and the dashed arrow represents a jump.



**Figure 5.** Peakons' profiles for Froude numbers Fr = 1.3, 1.5, 2.0 and 2.5.

Figure 5 shows the profiles of various peakons of elevation (since the analogous peakons of depression are the same but reflected about  $\eta = 0$ ) for different phase speeds. It can be observed that the decay rate of the pulses is the same.

#### 4. Numerical study

It is possible to derive analytically the free surface elevation corresponding to peakons discovered above using phase plane methods:

$$\eta(x,t) = a e^{-\sqrt{3}|\xi|/d}, \quad \xi = x - ct, \qquad (4.1)$$

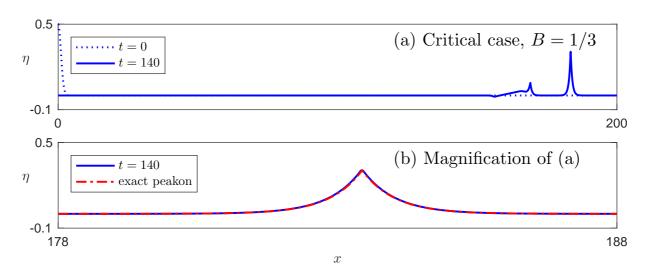


Figure 6. Emergence of a peakon from a smooth initial condition.

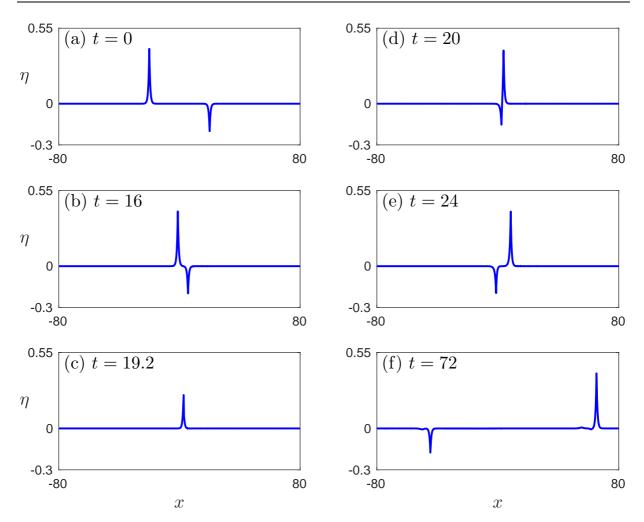
where  $c = \sqrt{1 + a/d}$  is defined in (3.3) and in this derivation we used the results of the dispersion relation analysis for solitary waves (3.4). The corresponding horizontal velocity field can be recovered from the mass conservation equation (3.1). We notice that the wave amplitude a > -d is a real free parameter and it is not necessarily positive. In agreement with the phase plane analysis, the peakons of depression are described by the same analytical expression with -d < a < 0 and the corresponding FROUDE number will be subcritical, *i.e.* Fr < 1. We would like to underline that peakons are known to appear in various dispersionless limits [7].

In order to solve numerically the SGN equations (2.1), (2.2) we use the standard Galerkin/Finite Element method with smooth splines for the spatial discretization (of fourth order of accuracy) combined with the classical four stage, fourth order, explicit Runge–Kutta method for the time stepping [14]. The boundary conditions are periodic in the simulations below. However, we took the domains sufficiently large in order to avoid interactions with the boundaries when possible. We mention also that the method degenerates to the first order of accuracy at the singular crest.

The first numerical experiment will consist in starting with a smooth initial condition in the critical case Bo = 1/3

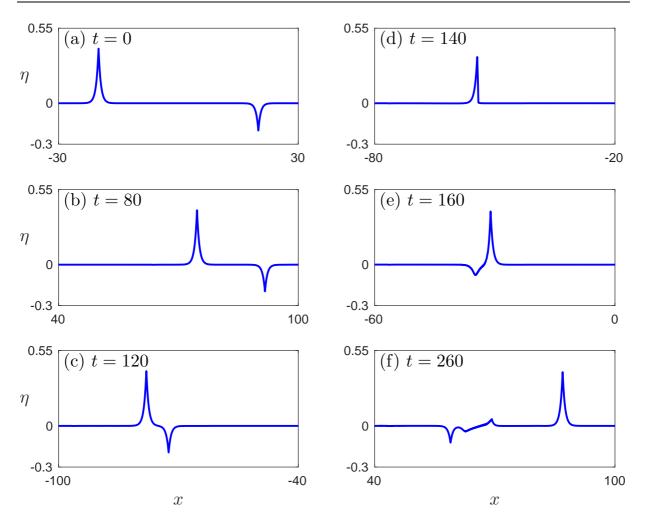
$$h(x, 0) = 1 + \frac{1}{2} e^{-\frac{1}{2}x^2}, \quad u(x, 0) = 0, \quad x \in [-200, 200].$$

The evolution of this initial condition is shown in Figure 6. One can see that a peakon emerges under the SGN dynamics in the critical regime. In order to support this claim, the lower panel of Figure 6 shows a magnification of the free surface with a peakon given by the analytical formula (4.1) superimposed on the numerical peakon. The amplitude of the emerged peakon is  $a/d \approx 0.3058$ . The spatial mesh used in this computation is  $\Delta x = 0.02$  and the time step was taken to be  $\Delta t = 0.002$ . If we start with a different initial condition, the generated peakon will have a different amplitude. For instance, if the initial displaced mass is negative (*i.e.* we start with a trough rather than a bump), we shall



**Figure 7.** A head-on collision of two peakons of elevation (a/d = 0.4) and depression (a/d = -0.2).

have a peakon of depression. Moreover, if the computations are continued for sufficiently long time and the initial displaced mass is sufficiently large, we can see the emergence of a finite number of peakons. Thus, in some sense the dynamics of SGN equations are similar to the Korteweg-de Vries (KdV) equation where smooth solitary waves (of elevation) emerge [10] and also similar to the Camassa-Holm (CH) equation where peakons emerge, [3]. However, there are important differences in the behaviour of the SGN, KdV and CH equations. The former in the critical case supports travelling waves of elevation and depression at the same time. The latter models are integrable. It is not the case of the SGN equations. For this reason we performed additional numerical experiments of head-on (see Figure 7) and overtaking (see Figure 8) collisions. We considered peakons of different polarities and very fine meshes ( $\Delta x = 0.004$ ,  $\Delta t = 0.0004$ ) to simulate this process very accurately. In particular, one can see that these collisions are inelastic, which certifies the non-integrability of SGN equations. It is noted that the head-on collision results to a new peakon of depression propagating with larger phase speed than the initial one and a



**Figure 8.** An overtaking collision of two peakons of elevation (a/d = 0.4) and depression (a/d = -0.2).

new peakon of elevation propagating with smaller phase speed. The small amplitude tails generated by the peakon of depression propagate faster than the peakon itself contrary to the small amplitude tails generated by the peakon of elevation. The overtaking collision is more effective to the small amplitude peakon, which is actually resolved into several waves including peakons of elevation and depression. The large amplitude peakon that emerges after the interaction is very similar to the initial one and remained stable. It is worth to mention that the trailing tails resulting from the interactions of peakons have the shape of a N-shaped wavelets rather than the usual form of a trailing dispersive tail. Similar results were observed when we considered the interactions between peakons of elevation. The overtaking collision though resulted in peakons of elevation of very similar amplitude with the initial pulses in addition to small amplitude trailing tails.

#### 5. Discussion

The physical pertinence of the proposed solutions has to be further investigated by studying the full Euler equations in the critical regime as well. The last problem is more complicated, since the variety of known travelling capillary-gravity waves is huge [4, 15]. Moreover, even if the employed model can be derived in a physical manner using elegant variational techniques, its pertinence is restricted due to the small-slope assumption. However, we presented enough evidence that the mathematical model under consideration admits a continuous family of peaked solitary waves both of elevation and depression. It is shown analytically that the decay rate of these peakons is universal and does not depend on the solution amplitude. Additionally, these solutions follow the traditional speed-amplitude relation (3.3), which coincides with the empirical relation of Scott Russel for smooth solitary waves. The dynamics of these waves were studied. Finally, we showed that these solutions are stable in the sense of dynamical systems, *i.e.* peakons emerge inevitably from 'arbitrary' smooth initial conditions after a short transient period of time. The amplitude of the emerged peakon seems to depend on the mass of the initial condition with respect to the still water level. As the main conclusion of this Letter we state that peakons are *emerging* coherent structures in the critical regime of the SGN equations (2.1)-(2.2).

#### **Acknowledgments**

The work of D. MITSOTAKIS was supported by the Marsden Fund administrated by the Royal Society of New Zealand. A. ASSYLBEKULY and D. ZHAKEBAEV acknowledge the support from Science Committee of MES of the Republic of Kazakhstan under the project N° 2018/GF4.

#### References

- V. I. Arnold. Geometrical Methods in the Theory of Ordinary Differential Equations. Springer-Verlag, New York, 1996. 7
- [2] J. P. Boyd. Peakons and coshoidal waves: Traveling wave solutions of the Camassa-Holm equation. Appl. Math. Comput., 81(2-3):173–187, feb 1997. 8
- [3] R. Camassa and D. Holm. An integrable shallow water equation with peaked solitons. *Phys. Rev. Lett.*, 71(11):1661–1664, 1993. 12
- [4] D. Clamond, D. Dutykh, and A. Durán. A plethora of generalised solitary gravity-capillary water waves. J. Fluid Mech., 784:664–680, 2015. 14
- [5] D. Clamond, D. Dutykh, and A. Galligo. Algebraic method for constructing singular steady solitary waves: a case study. Proc. R. Soc. Lond. A, 472(2191), 2016. 7
- [6] D. Clamond, D. Dutykh, and D. Mitsotakis. Conservative modified Serre–Green–Naghdi equations with improved dispersion characteristics. *Comm. Nonlin. Sci. Num. Sim.*, pages

1-15, 2016. 4, 5

- [7] A. Degasperis, D. D. Holm, and A. N. W. Hone. A New Integrable Equation with Peakon Solutions. *Theoretical and Mathematical Physics*, 133(2):1463–1474, 2002. 11
- [8] F. Dias and P. Milewski. On the fully-nonlinear shallow-water generalized Serre equations. *Phys. Lett. A*, 374(8):1049–1053, 2010. 5
- [9] D. Dutykh and D. Ionescu-Kruse. Travelling wave solutions for some two-component shallow water models. J. Diff. Eqns., 261(2):1099–1114, jul 2016. 8
- [10] J. L. Hammack and H. Segur. The Korteweg-de Vries equation and water waves. Part 2. Comparison with experiments. J. Fluid Mech., 65:289–314, 1974. 12
- [11] D. Lannes. The water waves problem: Mathematical analysis and asymptotics. American Mathematical Society, AMS, 2013. 5
- [12] Z. Liu and T. Qian. Peakons of the Camassa-Holm equation. Appl. Math. Model., 26(3):473–480, mar 2002. 8
- [13] J. McCowan. On the solitary wave. Phil. Mag. S., 32(194):45–58, 1891. 7
- [14] D. Mitsotakis, B. Ilan, and D. Dutykh. On the Galerkin/Finite-Element Method for the Serre Equations. J. Sci. Comput., 61(1):166–195, feb 2014. 11
- [15] J.-M. Vanden-Broeck. Gravity-Capillary Free-Surface Flows. Cambridge University Press, Cambridge, 2010. 14

VICTORIA UNIVERSITY OF WELLINGTON, SCHOOL OF MATHEMATICS, STATISTICS AND OPERATIONS RESEARCH, PO Box 600, Wellington 6140, New Zealand

*E-mail address*: dmitsot@gmail.com *URL*: http://dmitsot.googlepages.com/

LAMA, UMR 5127 CNRS, UNIVERSITÉ SAVOIE MONT BLANC, CAMPUS SCIENTIFIQUE, 73376 LE BOURGET-DU-LAC CEDEX, FRANCE

*E-mail address*: Denys.Dutykh@univ-savoie.fr *URL*: http://www.denys-dutykh.com/

KHOJA AKHMET YASSAWI INTERNATIONAL KAZAKH-TURKISH UNIVERSITY, FACULTY OF NATURAL SCIENCE, DEPARTMENT OF MATHEMATICS, 161200 TURKESTAN, KAZAKHSTAN *E-mail address*: asylbekuly@mail.ru

AL-FARABI KAZAKH NATIONAL UNIVERSITY, FACULTY OF MECHANICS AND MATHEMATICS, DEPART-MENT OF MATHEMATICAL AND COMPUTER MODELLING, 050000 ALMATY, KAZAKHSTAN

*E-mail address*: daurjaz@mail.ru