

A new formulation of the dispersion tensor in homogeneous porous media

Francisco J. Valdés-Parada, Didier Lasseux, Fabien Bellet

▶ To cite this version:

Francisco J. Valdés-Parada, Didier Lasseux, Fabien Bellet. A new formulation of the dispersion tensor in homogeneous porous media. Advances in Water Resources, 2016, 90, pp.70-82. 10.1016/j.advwatres.2016.02.012. hal-01297549

HAL Id: hal-01297549

https://hal.science/hal-01297549

Submitted on 31 Mar 2017

HAL is a multi-disciplinary open access archive for the deposit and dissemination of scientific research documents, whether they are published or not. The documents may come from teaching and research institutions in France or abroad, or from public or private research centers. L'archive ouverte pluridisciplinaire **HAL**, est destinée au dépôt et à la diffusion de documents scientifiques de niveau recherche, publiés ou non, émanant des établissements d'enseignement et de recherche français ou étrangers, des laboratoires publics ou privés.

Revised Manuscript ADWR-15-106: A new formulation of the dispersion tensor in homogeneous porous media

Francisco J. Valdés-Parada^a, Didier Lasseux^{b,*}, Fabien Bellet^c

^a Departamento de I.P.H., Universidad Autónoma Metropolitana-Iztapalapa. Av. San Rafael Atlixco 186, Col. Vicentina, 09340, México, D.F., Mexico

^bCNRS, UMR 5295, Univ. Bordeaux, Esplanade des Arts et Métiers, 33405 Talence, Cedex, France ^cLaboratoire EM2C, CNRS, CentraleSupélec, Université Paris-Saclay, Grande Voie des Vignes, 92295 Chatenay-Malabry Cedex, France

Abstract

Dispersion is the result of two mass transport processes, namely molecular diffusion, which is a pure mixing effect and hydrodynamic dispersion, which combines mixing and spreading. The identification of each contribution is crucial and is often misinterpreted. Traditionally, under a volume averaging framework, a single closure problem is solved and the resulting fields are substituted into diffusive and dispersive filters. However the diffusive filter (that leads to the effective diffusivity) allows passing information from convection, which leads to an incorrect definition of the effective medium coefficients composing the total dispersion tensor. In this work, we revisit the definitions of the effective diffusivity and hydrodynamic dispersion tensors using the method of volume averaging. Our analysis shows that, in the context of laminar flow with or without inertial effects, two closure problems need to be computed in order to correctly define the corresponding effective medium coefficients. The first closure problem is associated to momentum transport and needs to be solved for a prescribed Reynolds number and flow orientation. The second closure problem is related to mass transport and it is solved first with a zero Péclet number and second with the required Péclet number and flow orientation. All the closure problems are written using closure variables only as required by the upscaling method. The total dispersion tensor is shown to depend on the microstucture, macroscopic flow angles, the cell (or pore) Péclet number and the cell (or pore) Reynolds number. It is non-symmetric in the general case. The condition for quasi-symmetry is highlighted. The functionality of the longitudinal and transverse components of this tensor with the flow angle is investigated for a 2D model porous structure obtaining consistent results with previous studies.

Keywords: Dispersion, effective diffusion, volume averaging, closure problem.

Email address: didier.lasseux@ensam.eu (Didier Lasseux)

^{*}Corresponding author

1. Pore-scale model

Dispersion of a solute (species A) in porous media is a fundamental subject that has been largely studied over the past century and it remains as an interesting study field due to the wide range of applications that it encompasses. This transport mechanism is the result of diffusion, which is related to a pure mixing effect, and variations in the convective fluxes within the pores leading to both mixing and spreading. The governing pore-scale mass balance equation for a solute (species A) transported within the fluid phase (the β -phase) that saturates the porous medium is

$$\frac{\partial c_{A\beta}}{\partial t} + \nabla \cdot (c_{A\beta} \mathbf{v}_{\beta}) = \nabla \cdot (\mathcal{D}_{\beta} \nabla c_{A\beta}), \quad \text{in the } \beta\text{-phase}$$
(1)

Here $c_{A\beta}$ and \mathscr{D}_{β} respectively denote the pointwise species A concentration and the molecular diffusivity, the latter being considered as a constant in this work, whereas \mathbf{v}_{β} is the fluid velocity, which satisfies the total mass and momentum conservation equations at the pore-scale:

$$\nabla \cdot \mathbf{v}_{\beta} = 0$$
, in the β -phase (2a)

$$\rho_{\beta} \mathbf{v}_{\beta} \cdot \nabla \mathbf{v}_{\beta} = -\nabla p_{\beta} + \mu_{\beta} \nabla^{2} \mathbf{v}_{\beta}, \quad \text{in the } \beta\text{-phase}$$
 (2b)

Note that flow has been assumed to be steady, incompressible and Newtonian. Without loosing generality, gravity has been omitted in the momentum equation. In Eq. (2b), ρ_{β} and μ_{β} denote the fluid density and dynamic viscosity, respectively, which are assumed to be constants. Furthermore, for the sake of simplicity in the analysis, the porous medium is assumed to be rigid and homogeneous, so that intrinsic average properties (e.g. the porosity, the permeability, etc.) are position-invariant. In addition, the non-slip boundary condition is imposed at the solid-fluid interface $\mathcal{A}_{\beta\sigma}$

$$\mathbf{v}_{\beta} = \mathbf{0}, \quad \text{at } \mathscr{A}_{\beta\sigma} \tag{3}$$

and the solid phase (i.e., the σ -phase) is assumed impermeable to mass transfer, so that

$$-\mathbf{n} \cdot \mathcal{D}_{\beta} \nabla c_{A\beta} = 0, \quad \text{at } \mathcal{A}_{\beta\sigma} \tag{4}$$

Despite the simple form of the governing equations at the pore-scale, all the essential elements are contained to give rise to the well-known convection-dispersion equation for mass transport after an *upscaling* process is applied. The study of dispersion from different theoretical points of view is available in several references, a couple of examples being the works by Cushman *et al.* [1] and Chapter 11 of Sahimi [2]. In particular, the study of dispersion using the volume averaging method dates back to the classic paper of Whitaker in 1967 [3], in which the macroscopic model was derived from the pore-scale equations by means of an averaging process. However, no closure procedure was provided at that moment and thus the effective-medium coefficients involved in the model had to be estimated experimentally. The model derivation was

later improved by correctly defining the spatial decomposition of pore-scale variables as detailed by Grav [4]. The closure process, under a volume averaging approach, was presented in a series of works dealing with dispersion in pulsed systems. Firstly, transport of a solute in capillaries undergoing heterogeneous reaction and adsorption was presented by Paine et al. [5]. Their study showed the time dependence of the dispersion coefficient under different reactive conditions. As expected, under quasi-steady conditions, the well-known Taylor [6]-Aris [7] result was recovered. Following this approach, the closure problem for dispersion in porous media was derived by Carbonell and Whitaker [8] and it was subsequently solved in periodic unit cells by Eidsath et al. [9] obtaining good agreement with experimental data for particle Péclet number values below 1000 [see Fig. 13 in 9]. This type of analysis was soon extended to study heterogeneous porous materials by Plumb and Whitaker [10] and the corresponding closure problem was solved in spatially periodic unit cells for stratified porous media [11]. In a later work by Quintard et al. [12], a one-equation model, without involving large-scale mass equilibrium, was derived for studying mass dispersion in heterogeneous porous media. In addition, solutions to the closure problems have also been carried out for two-equation models in fissured media using the volume element method as shown by Caillabet, et al. [13]. It is worth mentioning that Wood et al. [14] proved that the closure problem solution for dispersion in heterogeneous porous media is equivalent to the one resulting from the ensemble averaging method.

The solution of the closure problem for homogeneous porous media was further investigated by Amaral Souto and Moyne [15] considering ordered and disoredered geometries for the solid phase in the unit cell as well as the flow orientation for particle Reynolds number values ranging in the laminar-inertial regime. The pertinence of using these geometries for the closure problem solution was validated by comparison with experiments in a subsequent work by Didierjean, et al. [16]. Later on, Wood [17] studied the role of inertial effects over dispersion in homogeneous porous media, finding that longitudinal dispersion was not dramatically affected by inertia, whereas transverse dispersion was enhanced by a factor of 40 with respect to creeping flow conditions. Recently, Aguilar-Madera et al. [18] reported that the flow direction is the main cause of anisotropy of the dispersion tensor, especially for the transverse component of the tensor.

Application of the volume averaging method has not been restricted to passive dispersion under one-phase flow condition; Quintard and Whitaker [19] studied active dispersion, which corresponds to the dissolution of trapped non-aqueous phase liquids (NAPL) in the water phase that saturates homogeneous porous media. These authors solved the corresponding closure problems in simple unit cells and later on Ahmadi *et al.* [20] carried out the computations in complex unit cells involving thousands of pores.

In all the above applications of the volume averaging method, the closure problem formulation follows essentially the same philosophy outlined by Carbonell and Whitaker [8]. In this approach, the closure problem requires knowledge of the pore-scale velocity fields and their deviations. In addition, the total dispersion tensor has been defined as the sum of an effective diffusivity tensor and a hydrodynamic dispersion

tensor, with both contributions being dependent on the flow rate. This is inconsistent with the definition of the effective diffusivity, which is an intrinsic effective medium coefficient that only depends of the porous medium geometry. Within this context, the purpose of the present work is twofold: firstly, we reformulate the closure problems in a way that they are only written in terms of closure variables, hence providing a fully upscaled closed form, and secondly, a new formulation of the total dispersion tensor, involving an effective diffusivity tensor and two hydrodynamic dispersion tensors is presented. The paper is organized as follows. In section 2, we provide some generalities about the upscaling process using the method of volume averaging and directly show the structure of the averaged model and the ancillary closure problems for mass and momentum transport, the latter corresponding to the inertial regime. In Section 3, we reformulate the effective medium coefficients and the closure problems to meet our goals. Symmetry of the total dispersion tensor is then investigated. Results of the closure problems, which were solved in unit cells of two-dimensional model porous media for several flow rates and orientations are reported in Section 4. Finally, the ensuing conclusions are presented in Section 5.

2. Averaging

In order to upscale the pore-scale governing equations by means of the volume averaging method, it is necessary to define an averaging domain $\mathscr V$ of norm V that contains both solid and fluid phases such as the one sketched in Fig. 1. In terms of this averaging domain, let us define the superficial and intrinsic averaging operators as [21]

$$\langle \psi_{\beta} \rangle = \frac{1}{V} \int_{\gamma_{\beta}} \psi_{\beta} \ dV \tag{5a}$$

$$\langle \psi_{\beta} \rangle = \frac{1}{V} \int_{\gamma_{\beta}} \psi_{\beta} \ dV$$

$$\langle \psi_{\beta} \rangle^{\beta} = \frac{1}{V_{\beta}} \int_{\gamma_{\beta}} \psi_{\beta} \ dV$$
(5a)

with ψ_{β} being a piece-wise smooth function defined in the β -phase occupying the region \mathscr{V}_{β} of norm V_{β} within \mathcal{V} . These two averaging operators are related by

$$\langle \psi_{\beta} \rangle = \varepsilon_{\beta} \langle \psi_{\beta} \rangle^{\beta} \tag{5c}$$

where $\varepsilon_{\beta} \equiv V_{\beta}/V$ is the volume fraction of the fluid phase contained in the averaging domain, i.e. the porosity in the present development.

The averaging process, as reported in [21], commences with the application of the superficial averaging operator to the pore-scale equations. While doing this, it is necessary to interchange spatial differentiation and integration and this is performed by means of the spatial averaging theorem [22]

$$\langle \nabla \psi_{\beta} \rangle = \nabla \langle \psi_{\beta} \rangle + \frac{1}{V} \int_{\mathscr{A}_{\beta\sigma}} \mathbf{n}_{\beta\sigma} \psi_{\beta} \, dA \tag{6}$$

where $\mathbf{n}_{\beta\sigma}$ is the unit normal vector at $\mathscr{A}_{\beta\sigma}$ pointing towards the σ -phase. The introduction of an interfacial integral resulting from the application of the spatial averaging theorem allows the interfacial boundary conditions of the pore-scale problem to be substituted when appropriate. However, at this stage, the resulting averaged equations contain both microscopic (ψ_{β}) and macroscopic $(\langle \psi_{\beta} \rangle)$ quantities. To progress towards a model involving macroscale variables only, it is necessary to express pointwise quantities in terms of their intrinsic averages and spatial deviations as proposed in [4]

$$\psi_{\beta} = \langle \psi_{\beta} \rangle^{\beta} + \tilde{\psi}_{\beta} \tag{7}$$

To carry out the development up to this stage where macroscopic equations are yet unclosed, it is not necessary to impose any length-scale constraint, as explained by Wood and Valdés-Parada [23]. Thus, the average model contains practically the same amount of information as its pore-scale counterpart. The systematic use of a set of time and length-scale constraints and assumptions in the form of scaling postulates is the essence of the upscaling procedure and allows filtering out unnecessary information at the macroscopic level. A careful and detailed explanation of the imposition of these postulates is available in ref. [23]. For the purposes of this work, it suffices to summarize that the characteristic size of the averaging domain, r_0 , is usually taken to be much larger than the characteristic size of the pores (ℓ_{β}) and, simultaneously, it must be much smaller than the characteristic length associated to the macroscale (L), i.e. [21]

$$\ell_{\beta} \ll r_0 \ll L \tag{8}$$

In addition, in many transport processes, there is a disparity between the characteristic time scales associated to pore-scale transport (say $t_{\psi_{\beta}}^*$) and to macroscopic transport (say $t_{\langle\psi_{\beta}\rangle^{\beta}}^*$) so that $t_{\psi_{\beta}}^* \ll t_{\langle\psi_{\beta}\rangle^{\beta}}^*$. Under these circumstances, averaged properties can be treated as if they were uniform, both in space and time, within the integration domains, equal to their values at the centroid. This is supported by the fact that non-local terms resulting from Taylor expansions of the averaged quantities away from the centroid can be neglected as far as the distances over which their successive gradients experience significant variations are much larger than r_0 (see [21], section 1.4.3 for instance). A direct corollary of this is the following average constraint for the deviations fields

$$\langle \tilde{\psi}_{\beta} \rangle^{\beta} = 0 \tag{9}$$

The final step of the volume averaging method is to derive expressions that relate $\tilde{\psi}_{\beta}$ with $\langle \psi_{\beta} \rangle^{\beta}$ and/or its derivatives, *i.e.*, to close the macroscale model. The closure process can be summarized by the three following main steps:

• derive the governing equations for the deviations by subtracting the unclosed averaged equations from the pore-scale equations;

- simplify the problem by imposing reasonable constraints and assumptions on the basis of orders of magnitude analyses (*i.e.*, scaling postulates). In particular, when the space and time constraints mentioned above are satisfied, a quasi-stationary closure problem can be obtained;
- formally solve the closure problem in terms of average quantities in simplified but still representative domains that represent the essential pore-scale geometry such as a periodic unit cell. This last step can be performed by using Green's functions as detailed by Wood and Valdés-Parada [23].

In this way, the spatial deviations can be related to average quantities and their derivatives by means of a linear superposition in terms of closure variables that can be shown to be integrals of the associated Green's functions. It is worth mentioning that without the separation of time and length scale constraints indicated above supporting the assumption that average quantities can be regarded as constants within the integration domain, it would not be possible to express the spatial deviations in the form of the superposition mentioned above.

These are the essential elements of the application of the volume averaging method to the pore-scale equations. A detailed description of the derivation of the upscaled model for mass and momentum transport is available elsewhere [cf. 8, 24, 21]. The resulting macroscopic mass transport model, for ε_{β} not necessarily constant, can be recalled as

$$\varepsilon_{\beta} \frac{\partial \langle c_{A\beta} \rangle^{\beta}}{\partial t} + \nabla \cdot \left(\varepsilon_{\beta} \langle \mathbf{v}_{\beta} \rangle^{\beta} \langle c_{A\beta} \rangle^{\beta} \right) = \nabla \cdot \left(\varepsilon_{\beta} \mathbf{D}_{\beta}^{*} \cdot \nabla \langle c_{A\beta} \rangle^{\beta} \right)$$
(10)

In Eq. (10), the total dispersion tensor \mathbf{D}_{β}^{*} is defined by

110

$$\mathbf{D}_{\beta}^{*} = \mathbf{D}_{eff}^{*} + \mathbf{D}_{\beta} = \mathcal{D}_{\beta} \left(\mathbf{I} + \frac{1}{V_{\beta}} \int_{\mathscr{A}_{\beta\sigma}} \mathbf{n}_{\beta\sigma} \mathbf{f}_{\beta} dA \right) - \underbrace{\langle \tilde{\mathbf{v}}_{\beta} \mathbf{f}_{\beta} \rangle^{\beta}}_{-\mathbf{D}_{\beta}}$$
(11)

Here \mathbf{D}_{eff}^* and \mathbf{D}_{β} denote an effective diffusivity tensor and a hydrodynamic dispersion tensor, respectively, while \mathbf{f}_{β} is a closure variable vector defined by

$$\tilde{c}_{A\beta} = \mathbf{f}_{\beta} \cdot \nabla \langle c_{A\beta} \rangle^{\beta} \tag{12}$$

that solves the following boundary-value problem

$$\tilde{\mathbf{v}}_{\beta} + \mathbf{v}_{\beta} \cdot \nabla \mathbf{f}_{\beta} = \mathcal{D}_{\beta} \nabla^{2} \mathbf{f}_{\beta}, \quad \text{in } \mathcal{V}_{\beta}$$
(13a)

$$-\mathbf{n}_{\beta\sigma} \cdot \nabla \mathbf{f}_{\beta} = \mathbf{n}_{\beta\sigma}, \quad \text{at } \mathscr{A}_{\beta\sigma}$$
 (13b)

$$\mathbf{f}_{\beta}(\mathbf{r} + \mathbf{l}_i) = \mathbf{f}_{\beta}(\mathbf{r}), \quad i = 1, 2, 3$$
 (13c)

$$\langle \mathbf{f}_{\beta} \rangle^{\beta} = \mathbf{0} \tag{13d}$$

As explained above, in order to arrive at the form of the closure problem reported in Eqs. (13), one also has to satisfy the time-scale constraint expressed by $t \ge t^0$ with

$$1 \ll \frac{\mathcal{D}_{\beta} t^0}{\ell_{\beta}^2} \tag{14}$$

as reported in [21], section 3.3.4.

For momentum transport, the resulting equation from the upscaling process is the Darcy-Forchheimer equation [24]

$$\langle \mathbf{v}_{\beta} \rangle = -\frac{\mathbf{K}_{\beta}}{\mu_{\beta}} \cdot \nabla \langle p_{\beta} \rangle^{\beta} - \mathbf{F}_{\beta} \cdot \langle \mathbf{v}_{\beta} \rangle \tag{15}$$

with \mathbf{K}_{β} and \mathbf{F}_{β} being the intrinsic permeability tensor and the Forchheimer correction tensor, respectively. Note that this expression does not include the Brinkman correction term and it is thus constrained to the homogeneous portions of the system where this term can be shown to be negligible. Certainly, the above expression can be rearranged in a more compact form that resembles to Darcy's law:

$$\langle \mathbf{v}_{\beta} \rangle = -\frac{\mathbf{H}_{\beta}}{\mu_{\beta}} \cdot \nabla \langle p_{\beta} \rangle^{\beta} \tag{16}$$

where the tensor \mathbf{H}_{β} may be regarded as an apparent permeability tensor, which is defined as

$$\mathbf{H}_{\beta}^{-1} = \mathbf{K}_{\beta}^{-1} \cdot (\mathbf{I} + \mathbf{F}_{\beta}) \tag{17}$$

In order to compute this tensor, it is necessary to solve the following closure problem [25]:

$$\nabla \cdot \mathbf{E}_{\beta} = 0, \quad \text{in } \mathcal{V}_{\beta} \tag{18a}$$

$$\left(\frac{\rho_{\beta}\mathbf{v}_{\beta}}{\mu_{\beta}}\right) \cdot \nabla \mathbf{E}_{\beta} = -\nabla \mathbf{e}_{\beta} + \nabla^{2}\mathbf{E}_{\beta} + \mathbf{I}, \quad \text{in } \mathscr{V}_{\beta} \tag{18b}$$

$$\mathbf{E}_{\beta} = \mathbf{0}, \quad \text{at } \mathscr{A}_{\beta\sigma} \tag{18c}$$

$$\mathbf{E}_{\beta}(\mathbf{r} + \mathbf{l}_{i}) = \mathbf{E}_{\beta}(\mathbf{r}), \quad i = 1, 2, 3 \tag{18d}$$

$$\mathbf{e}_{\beta}(\mathbf{r} + \mathbf{l}_i) = \mathbf{e}_{\beta}(\mathbf{r}), \quad i = 1, 2, 3$$
 (18e)

$$\langle \mathbf{e}_{\beta} \rangle^{\beta} = \mathbf{0} \tag{18f}$$

$$\langle \mathbf{E}_{\beta} \rangle = \mathbf{H}_{\beta} \tag{18g}$$

where the vector \mathbf{e}_{β} and the tensor \mathbf{E}_{β} are the closure variables that are defined by [24]

$$\tilde{p}_{\beta} = \varepsilon_{\beta} \mu_{\beta} \mathbf{e}_{\beta} \cdot (\mathbf{H}_{\beta})^{-1} \cdot \langle \mathbf{v}_{\beta} \rangle^{\beta} = -\mathbf{e}_{\beta} \cdot \nabla \langle p_{\beta} \rangle^{\beta}$$
(19a)

$$\tilde{\mathbf{v}}_{\beta} = \left(\varepsilon_{\beta} \mathbf{E}_{\beta} \cdot (\mathbf{H}_{\beta})^{-1} - \mathbf{I}\right) \cdot \langle \mathbf{v}_{\beta} \rangle^{\beta} = \frac{1}{\mu_{\beta}} \left(-\mathbf{E}_{\beta} + \langle \mathbf{E}_{\beta} \rangle^{\beta} \right) \cdot \nabla \langle p_{\beta} \rangle^{\beta} = -\frac{1}{\mu_{\beta}} \tilde{\mathbf{E}}_{\beta} \cdot \nabla \langle p_{\beta} \rangle^{\beta}$$
(19b)

with the obvious notation $\tilde{\mathbf{E}}_{\beta} = \mathbf{E}_{\beta} - \langle \mathbf{E}_{\beta} \rangle^{\beta}$.

As mentioned above, the domain in which the closure problems are solved is usually a periodic unit cell (of period l_i in the direction i = 1, 2, 3) that captures the essential features of the microscopic geometry, flow and mass transport, such as the one sketched in Figure 2 [15].

Directing the attention to the closure problem for mass transport, it is worth noting that \mathbf{f}_{β} depends on \mathscr{D}_{β} , the fluid velocity within the pores, \mathbf{v}_{β} , its deviations, and of the unit cell geometry. Similarly, the closure problem for momentum in Eqs. (18) depends on the cell geometry, \mathbf{v}_{β} and the fluid properties. Once the closure problem for \mathbf{f}_{β} is solved, the fields are substituted into the integral of Eq. (11) to compute the total dispersion tensor. These integrals play the role of *filters* of redundant information coming from the closure problem (see [21]). In this way, the surface integral term in Eq. (11) is regarded as a *diffusive filter* and it is contained in the effective diffusivity definition, whereas the volumetric integral in the third term is a *convective filter* and it constitutes the hydrodynamic dispersion term.

The structure of Eq. (11) nicely indicates that total dispersion is the sum of the effective diffusivity and hydrodynamic dispersion. However, as noted recently [26, see Section 6 therein], the diffusive filter in Eq. (11) allows passing some convective information, (\mathbf{f}_{β} is, in general, a function of the fluid velocity), so that \mathbf{D}_{eff}^* changes with the fluid velocity, which is unexpected for a diffusion coefficient. Furthermore, the fact that the closure problems' solutions require knowledge of the pointwise velocity field, seems inconsistent with the philosophy of the volume averaging method, in which the computation of effective medium coefficients requires solving closure problems and not problems for the pointwise physical variables. Indeed, under their current forms, boundary value problems in Eqs (13) and (18) appear to remain unclosed. From a practical point of view, this means that the determination of \mathbf{D}_{β}^* requires a prior computation of the pore scale flow problem over the unit cell (see Section 2 in [8]) for any combination of flow and/or mass transport regimes. Therefore, an alternative formulation that does not involve the pore scale velocity is highly desirable. In the following, these issues are carefully addressed so that the effective diffusivity is defined as an intrinsic coefficient and the closure problems are written only in terms of closure variables.

3. Effective coefficients and closure problems

140

In this section, a new formulation of the dispersion tensor in terms of the intrinsic effective diffusivity tensor and the hydrodynamic dispersion is presented. Furthermore, in section 3.2, the associated closure problems for mass and momentum transport, including both viscous and inertial effects, are reformulated using closure variables only. A symmetry analysis on \mathbf{D}_{β}^* is provided in section 3.3. Finally, simplifications in the case of creeping flow are presented in section 3.4.

3.1. Reformulation of the dispersion tensor

Let us start our derivations by noting that, in the absence of convection, Eqs. (13) reduce to

$$\nabla^2 \mathbf{f}_0 = \mathbf{0}, \quad \text{in } \mathcal{V}_\beta \tag{20a}$$

$$-\mathbf{n}_{\beta\sigma} \cdot \nabla \mathbf{f}_0 = \mathbf{n}_{\beta\sigma}, \quad \text{at } \mathscr{A}_{\beta\sigma}$$
 (20b)

$$\mathbf{f}_0(\mathbf{r} + \mathbf{l}_i) = \mathbf{f}_0(\mathbf{r}), \quad i = 1, 2, 3 \tag{20c}$$

$$\langle \mathbf{f}_0 \rangle^\beta = \mathbf{0} \tag{20d}$$

Here, $\mathbf{f}_0 = \mathbf{f}_{\beta}|_{\mathbf{v}_{\beta}=0}$ is intrinsic, *i.e.* is only a function of the unit cell geometry since it does not depend on \mathscr{D}_{β} nor \mathbf{v}_{β} . This closure problem corresponds to the one given by eqs. (1.4-58) in [21], the solution of which allows computing the intrinsic effective diffusivity tensor, \mathbf{D}_{eff} given by [see Eq. (1.4-62) in 21]

$$\mathbf{D}_{eff} = \mathscr{D}_{\beta} \left(\mathbf{I} + \frac{1}{V_{\beta}} \int_{\mathscr{A}_{\beta\sigma}} \mathbf{n}_{\beta\sigma} \mathbf{f}_0 dA \right)$$
 (21)

In this way, after a simple algebraic manipulation, we may write Eq. (11) as follows

$$\mathbf{D}_{\beta}^{*} = \mathbf{D}_{eff} + \mathbf{D}_{h} = \mathbf{D}_{eff} + \frac{\mathscr{D}_{\beta}}{V_{\beta}} \int_{\mathscr{A}_{\beta\sigma}} \mathbf{n}_{\beta\sigma} \left(\mathbf{f}_{\beta} - \mathbf{f}_{0} \right) dA - \langle \tilde{\mathbf{v}}_{\beta} \mathbf{f}_{\beta} \rangle^{\beta}$$
(22)

The last two terms in the above expression define the true hydrodynamic dispersion tensor, \mathbf{D}_h . Certainly, for highly convective conditions, *i.e.*, for conditions in which $\frac{\mathcal{D}_{\beta}}{V_{\beta}} \int_{\mathcal{D}_{\beta}} \mathbf{n}_{\beta\sigma} (\mathbf{f}_{\beta} - \mathbf{f}_{0}) dA \ll \langle \mathbf{f}_{\beta} \tilde{\mathbf{v}}_{\beta} \rangle^{\beta}$, one expects $\mathbf{D}_h \simeq \mathbf{D}_{\beta} \simeq \mathbf{D}_{\beta}^*$. Alternatively, when convective effects are insignificant, $\mathbf{D}_{\beta}^* \simeq \mathbf{D}_{eff}^* \simeq \mathbf{D}_{eff} \gg \mathbf{D}_h \simeq \mathbf{D}_{\beta}$. However, for cases in which convective mass transfer is comparable to or greater than diffusive transfer, one may expect different predictions for \mathbf{D}_h and \mathbf{D}_{β} (as well as \mathbf{D}_{eff}^* being significantly different from \mathbf{D}_{eff}). This has been discussed in [26, see section 6]. As will be shown below, under these conditions, transverse dispersion may be larger than longitudinal dispersion.

At this point, it may appear that once the flow problem is solved over the unit cell, two closure problems need to be solved in order to compute \mathbf{D}_{β}^{*} . Actually, it is only necessary to solve the closure problem given by Eqs. (13), firstly under non-convective conditions and secondly for the desired flow condition. Let us now rewrite the closure problems and effective medium coefficients for both momentum and mass transport in such a way that they do not require prior solution of the pore-scale flow problem.

3.2. Dispersion tensor determination from closure problems

185

We start with the reformulation of the closure problem for momentum given in Eqs. (18). Using the expressions for $\tilde{\mathbf{v}}_{\beta}$, $\langle \mathbf{v}_{\beta} \rangle$ and \mathbf{H}_{β} given in Eqs. (19b), (16) and (18g), yields $\mathbf{v}_{\beta} = -\frac{1}{\mu_{\beta}} \mathbf{E}_{\beta} \cdot \nabla \langle p_{\beta} \rangle^{\beta}$. As a consequence, the momentum-like equation (18b) can be rewritten as

$$-\frac{\rho_{\beta}}{\mu_{\beta}^{2}}\nabla\langle p_{\beta}\rangle^{\beta}\cdot\mathbf{E}_{\beta}^{T}\cdot\nabla\mathbf{E}_{\beta} = -\nabla\mathbf{e}_{\beta} + \nabla^{2}\mathbf{E}_{\beta} + \mathbf{I}$$
(23)

It is worth noting that, in the classical formulation, the pore-scale velocity must be solved every time the macroscopic pressure gradient changes, and in the current formulation, the link between \mathbf{v}_{β} and $\nabla \langle p_{\beta} \rangle^{\beta}$ is the closure variable, \mathbf{E}_{β} which is finally integrated in the closure problem. In this way, one needs to specify the macroscopic pressure gradient applied on the unit cell instead of providing the microscale velocity field.

Turning our attention to the mass transport closure problem, Eq. (13a) can be similarly reformulated as

$$-\mu_{\beta}^{-1} \left(\tilde{\mathbf{E}}_{\beta} \cdot \nabla \langle p_{\beta} \rangle^{\beta} + \mathbf{E}_{\beta} \cdot \nabla \langle p_{\beta} \rangle^{\beta} \cdot \nabla \mathbf{f}_{\beta} \right) = \mathscr{D}_{\beta} \nabla^{2} \mathbf{f}_{\beta}$$
 (24)

In the same way, the hydrodynamic dispersion tensor takes the form

$$\mathbf{D}_{h} = \frac{\mathscr{D}_{\beta}}{V_{\beta}} \int_{\mathscr{A}_{\beta\sigma}} \mathbf{n}_{\beta\sigma} \left(\mathbf{f}_{\beta} - \mathbf{f}_{0} \right) dA + \mu_{\beta}^{-1} \nabla \langle p_{\beta} \rangle^{\beta} \cdot \langle \mathbf{E}_{\beta}^{T} \mathbf{f}_{\beta} \rangle^{\beta}$$
(25)

While deriving this last expression, we have made use of the fact that, due to the constraint in (8), $\nabla \langle p_{\beta} \rangle^{\beta}$ can be assumed constant within the averaging domain and we have also considered Eq. (13d) which implies $\langle \tilde{\mathbf{E}}_{\beta}^T \mathbf{f}_{\beta} \rangle^{\beta} = \langle \mathbf{E}_{\beta}^T \mathbf{f}_{\beta} \rangle^{\beta}$.

A convenient dimensionless form, well adapted for numerical solution, may now be used based on the following dimensionless quantities: $V_{\beta}^* = V_{\beta}/\ell^3$, $A_{\beta\sigma}^* = A_{\beta\sigma}/\ell^2$, $\mathbf{f}_{\beta}^* = \mathbf{f}_{\beta}/\ell$, $\mathbf{f}_{0}^* = \mathbf{f}_{0}/\ell$, $\mathbf{e}_{\beta}^* = \mathbf{e}_{\beta}/\ell$ and $\mathbf{E}_{\beta}^* = \mathbf{E}_{\beta}/\ell^2$, where ℓ is the characteristic size of the unit cell (see figure 2). In addition, we introduce $\lambda = \nabla \langle p_{\beta} \rangle^{\beta} / \|\nabla \langle p_{\beta} \rangle^{\beta}\|$ the unit vector in the direction of the average pressure gradient. Using the same symbol ∇ for the nabla operator with or without dimension (the latter being the product of the former by ℓ) yields the following dimensionless closure problem for momentum transport

$$\nabla \cdot \mathbf{E}_{\beta}^* = 0, \quad \text{in } \mathcal{V}_{\beta} \tag{26a}$$

$$-Re^* \boldsymbol{\lambda} \cdot \mathbf{E}_{\beta}^{*T} \cdot \nabla \mathbf{E}_{\beta}^* = -\nabla \mathbf{e}_{\beta}^* + \nabla^2 \mathbf{E}_{\beta}^* + \mathbf{I}, \quad \text{in } \mathcal{V}_{\beta}$$
 (26b)

$$\mathbf{E}_{\beta}^* = \mathbf{0}, \quad \text{at } \mathscr{A}_{\beta\sigma} \tag{26c}$$

$$\mathbf{E}_{\beta}^{*}(\mathbf{r} + \mathbf{l}_{i}) = \mathbf{E}_{\beta}^{*}(\mathbf{r}), \quad i = 1, 2, 3$$
(26d)

$$\mathbf{e}_{\beta}^{*}(\mathbf{r} + \mathbf{l}_{i}) = \mathbf{e}_{\beta}^{*}(\mathbf{r}), \quad i = 1, 2, 3 \tag{26e}$$

$$\langle \mathbf{e}_{\beta}^* \rangle^{\beta} = \mathbf{0} \tag{26f}$$

from which the dimensionless apparent permeability can be deduced as $\mathbf{H}_{\beta}^{*} = \mathbf{H}_{\beta}/\ell^{2} = \langle \mathbf{E}_{\beta}^{*} \rangle$. In equation (26b), Re^{*} is the Reynolds number defined as $Re^{*} = \rho_{\beta}\ell^{3} \|\nabla \langle p_{\beta} \rangle^{\beta} \|/\mu_{\beta}^{2}$. It must be noted that λ and Re^{*} are the two parameters allowing to specify the pressure gradient direction and intensity, respectively.

Accordingly, the dimensionless closure problem for mass transport may be expressed as

$$-\frac{Pe}{\|\langle \mathbf{E}_{\beta}^* \rangle \cdot \boldsymbol{\lambda} \|} \boldsymbol{\lambda} \cdot \left(\tilde{\mathbf{E}}_{\beta}^{*T} + \mathbf{E}_{\beta}^{*T} \cdot \nabla \mathbf{f}_{\beta}^* \right) = \nabla^2 \mathbf{f}_{\beta}^*$$
(27a)

$$-\mathbf{n}_{\beta\sigma} \cdot \nabla \mathbf{f}_{\beta}^* = \mathbf{n}_{\beta\sigma}, \quad \text{at } \mathscr{A}_{\beta\sigma}$$
 (27b)

$$\mathbf{f}_{\beta}^*(\mathbf{r} + \mathbf{l}_i) = \mathbf{f}_{\beta}^*(\mathbf{r}), \quad i = 1, 2, 3 \tag{27c}$$

$$\langle \mathbf{f}_{\beta}^* \rangle^{\beta} = \mathbf{0} \tag{27d}$$

200

210

215

Note that in Eq. (27a), the fields of \mathbf{E}_{β} are now required in order to solve the closure problem for mass transport. They are obtained by solving Eqs. (26), which, contrary to the original formulation [24], do not require the solution of the pore scale velocity and can now be solved as an independent boundary-value problem. In Eq. (27a), Pe is the cell Péclet number defined as

$$Pe = \frac{\varepsilon_{\beta} \|\langle \mathbf{v}_{\beta} \rangle^{\beta} \|\ell}{\mathscr{D}_{\beta}}$$
 (28)

of In this way, the total dispersion tensor can be expressed as

$$\mathbf{D}_{\beta}^{*} = \mathscr{D}_{\beta} \left(\mathbf{I} + \frac{1}{V_{\beta}^{*}} \int_{\mathscr{A}_{\beta\sigma}} \mathbf{n}_{\beta\sigma} \mathbf{f}_{0}^{*} dA^{*} \right) + \mathscr{D}_{\beta} \left(\frac{1}{V_{\beta}^{*}} \int_{\mathscr{A}_{\beta\sigma}} \mathbf{n}_{\beta\sigma} \left(\mathbf{f}_{\beta}^{*} - \mathbf{f}_{0}^{*} \right) dA^{*} + \frac{Pe}{\|\langle \mathbf{E}_{\beta}^{*} \rangle \cdot \boldsymbol{\lambda} \|} \boldsymbol{\lambda} \cdot \langle \mathbf{E}_{\beta}^{*T} \mathbf{f}_{\beta}^{*} \rangle^{\beta} \right)$$
(29)

effective diffusivity \mathbf{D}_{eff} hydrodynamic dispersion \mathbf{D}_{h}

where \mathbf{f}_0^* is the solution of Eqs. (27) when Pe = 0.

At this point of the analysis, the following comments are in order:

- The effective diffusion coefficient, \mathbf{D}_{eff} , is only a function of the porous medium microstructure and it is no longer affected by convective effects. Although the diagonal terms of this tensor remain always positive, the surface integral part is a negative definite function that reflects the influence of the pore scale geometry.
- The components of the hydrodynamic dispersion tensor, \mathbf{D}_h , only depend on: 1) The porous medium microstructure, 2) The cell Péclet number, Pe, 3) The Reynolds number, Re^* and 4) The macroscopic pressure gradient orientation defined by λ .
- Closure problems, as expressed in Eqs. (26) and (27), are certainly different from their original formulations since they no longer require solving the pore scale flow field. In fact, for a given Re^* and λ , the closure problem for total mass and momentum transport can be solved once in order to obtain the fields of \mathbf{E}_{β}^* so that \mathbf{D}_h can then be computed for any required value of the Péclet number after solving the closure problem for mass transport.

The forms of the closure problems given by Eqs. (26) and (27) are convenient if one is willing to compute \mathbf{D}_{β}^{*} for a prescribed macroscopic pressure gradient applied to the structure, as reflected in the expression of Eq. (29). In some circumstances, it might also be of interest to determine \mathbf{D}_{β}^{*} for a specific mean flow direction that does not necessarily coincide with the corresponding pressure gradient. To do so, it is convenient to rewrite Eqs. (26b), (27a) and (29) in terms of the unit vector λ_{v} in the direction of $\langle \mathbf{v}_{\beta} \rangle$, which is defined as

$$\lambda_v = \frac{\langle \mathbf{v}_\beta \rangle}{\|\langle \mathbf{v}_\beta \rangle\|} = -\frac{\mathbf{H}_\beta^* \cdot \lambda}{\|\mathbf{H}_\beta^* \cdot \lambda\|}$$
(30)

When this is done, the momentum-like equation in the closure problem (26) takes the form

$$Re^* \frac{\boldsymbol{\lambda}_v \cdot \langle \mathbf{E}_{\beta}^{*T} \rangle^{-1}}{\|\langle \mathbf{E}_{\beta}^* \rangle^{-1} \cdot \boldsymbol{\lambda}_v \|} \cdot \mathbf{E}_{\beta}^{*T} \cdot \nabla \mathbf{E}_{\beta}^* = -\nabla \mathbf{e}_{\beta}^* + \nabla^2 \mathbf{E}_{\beta}^* + \mathbf{I}$$
(31)

while the transport equation in the closure problem (27) is given by

$$Pe\lambda_v \cdot \langle \mathbf{E}_{\beta}^{*T} \rangle^{-1} \cdot \left(\tilde{\mathbf{E}}_{\beta}^{*T} + \mathbf{E}_{\beta}^{*T} \cdot \nabla \mathbf{f}_{\beta}^* \right) = \nabla^2 \mathbf{f}_{\beta}^*$$
(32)

This yields the following expression for \mathbf{D}_{β}^{*}

220

225

$$\frac{\mathbf{D}_{\beta}^{*}}{\mathscr{D}_{\beta}} = \mathbf{I} + \frac{1}{V_{\beta}^{*}} \int_{\mathscr{A}_{\beta,\tau}} \mathbf{n}_{\beta\sigma} \mathbf{f}_{0}^{*} dA^{*} + \frac{1}{V_{\beta}^{*}} \int_{\mathscr{A}_{\beta,\tau}} \mathbf{n}_{\beta\sigma} \left(\mathbf{f}_{\beta}^{*} - \mathbf{f}_{0}^{*} \right) dA^{*} - Pe \boldsymbol{\lambda}_{v} \cdot \langle \mathbf{E}_{\beta}^{*T} \rangle^{-1} \cdot \langle \mathbf{E}_{\beta}^{*T} \mathbf{f}_{\beta}^{*} \rangle^{\beta}$$
(33)

Equations (31) and (32) hold a stronger degree of non linearity than the versions written in terms of λ and certainly feature closure problems that are more complex to solve, although in Eq. (31), the prefactor $1/\|\langle \mathbf{E}_{\beta}^* \rangle^{-1} \cdot \lambda_v\|$ might be lumped together with Re^* to form a cell Reynolds number given by $Re = Re^*/\|\langle \mathbf{E}_{\beta}^* \rangle^{-1} \cdot \lambda_v\| = Re^*\|\langle \mathbf{E}_{\beta}^* \rangle \cdot \lambda\| = \frac{\rho_{\beta}\|\langle \mathbf{v}_{\beta} \rangle\|\ell}{\mu_{\beta}}$.

While Re^* and Re conveniently measure the inertial to viscous forces ratio at the scale, ℓ , of the unit cell, for a prescribed pressure gradient and flow rate respectively, other definitions may be used when a different scaling is employed. In fact, one might use a Reynolds number based on \sqrt{k} , k being the magnitude of the intrinsic permeability tensor for an isotropic medium [25, 27], or, more commonly, a pore-scale Reynolds number, $Re_p = \frac{\rho_\beta \|\langle \mathbf{v}_\beta \rangle^\beta \|\ell_\beta}{\mu_\beta} = Re^* \frac{\ell_\beta \|\langle \mathbf{E}_\beta^* \rangle \cdot \lambda \|}{\varepsilon_\beta \ell}$. Accordingly, a pore Péclet number $Pe_p = \frac{\|\langle \mathbf{v}_\beta \rangle^\beta \|\ell_\beta}{\mathscr{D}_\beta} = Pe \frac{\ell_\beta}{\varepsilon_\beta \ell}$ is often employed [15, 28] and, for the sake of consistency with data reported in the literature, our results in section 4 will be presented in terms of Re_p and Pe_p .

3.3. Symmetry properties of the dispersion tensor

Our purpose in this section is to investigate the symmetry properties of \mathbf{D}_{β}^{*} . The starting point of the development is to form the dyadic product of Eq. (27a) with \mathbf{f}_{β}^{*} which gives

$$\frac{Pe}{\|\langle \mathbf{E}_{\beta}^* \rangle \cdot \boldsymbol{\lambda} \|} \boldsymbol{\lambda} \cdot \left(\langle \mathbf{E}_{\beta}^{*T} \rangle^{\beta} \mathbf{f}_{\beta}^* - \mathbf{E}_{\beta}^{*T} \cdot (\nabla \mathbf{f}_{\beta}^* + \mathbf{I}) \mathbf{f}_{\beta}^* \right) = (\nabla^2 \mathbf{f}_{\beta}^*) \mathbf{f}_{\beta}^*$$
(34)

The right hand side (rhs) of Eq. (34) can be rewritten in an equivalent form as

$$\left(\nabla^{2} \mathbf{f}_{\beta}^{*}\right) \mathbf{f}_{\beta}^{*} = \nabla \cdot \left(\left(\nabla \mathbf{f}_{\beta}^{*}\right) \mathbf{f}_{\beta}^{*}\right) - \left(\nabla \mathbf{f}_{\beta}^{*}\right)^{T} \cdot \nabla \mathbf{f}_{\beta}^{*}$$
(35)

and while taking the dimensionless superficial average of Eq. (34) in which the rhs is replaced by its expression in Eq. (35), we obtain

$$\frac{Pe}{\|\langle \mathbf{E}_{\beta}^{*} \rangle \cdot \boldsymbol{\lambda} \|} \boldsymbol{\lambda} \cdot \left(\langle \mathbf{E}_{\beta}^{*T} \rangle^{\beta} \langle \mathbf{f}_{\beta}^{*} \rangle - \langle \mathbf{E}_{\beta}^{*T} \cdot (\nabla \mathbf{f}_{\beta}^{*} + \mathbf{I}) \mathbf{f}_{\beta}^{*} \rangle \right) = \nabla \cdot \langle (\nabla \mathbf{f}_{\beta}^{*}) \mathbf{f}_{\beta}^{*} \rangle
+ \frac{1}{V^{*}} \int_{\beta_{\beta\sigma}} \mathbf{n}_{\beta\sigma} \cdot (\nabla \mathbf{f}_{\beta}^{*}) \mathbf{f}_{\beta}^{*} dA^{*} - \langle (\nabla \mathbf{f}_{\beta}^{*})^{T} \cdot \nabla \mathbf{f}_{\beta}^{*} \rangle$$
(36)

Due to periodicity, the first term in the rhs of this last expression is such that $\nabla \cdot \langle \left(\nabla \mathbf{f}_{\beta}^{*} \right) \mathbf{f}_{\beta}^{*} \rangle = 0$ while the second term in the rhs can be re-written as $\frac{1}{V^{*}} \int_{\mathscr{A}_{\beta\sigma}} \mathbf{n}_{\beta\sigma} \cdot \left(\nabla \mathbf{f}_{\beta}^{*} \right) \mathbf{f}_{\beta}^{*} dA^{*} = -\frac{1}{V^{*}} \int_{\mathscr{A}_{\beta\sigma}} \mathbf{n}_{\beta\sigma} \mathbf{f}_{\beta}^{*} dA^{*}$ upon making use of the boundary condition of Eq. (27b). Moreover, because of the zero average constraint of \mathbf{f}_{β}^{*} (see Eq (27d)), the first term in the left hand side of Eq. (36) is also zero, so that this equation can be written as

$$\frac{1}{V_{\beta}^{*}} \int_{\mathscr{A}_{\beta\sigma}} \mathbf{n}_{\beta\sigma} \mathbf{f}_{\beta}^{*} dA^{*} - \frac{Pe}{\|\langle \mathbf{E}_{\beta}^{*} \rangle \cdot \boldsymbol{\lambda}\|} \boldsymbol{\lambda} \cdot \langle \mathbf{E}_{\beta}^{*T} \mathbf{f}_{\beta}^{*} \rangle^{\beta} = \frac{Pe}{\|\langle \mathbf{E}_{\beta}^{*} \rangle \cdot \boldsymbol{\lambda}\|} \boldsymbol{\lambda} \cdot \langle \mathbf{E}_{\beta}^{*T} \cdot (\nabla \mathbf{f}_{\beta}^{*}) \mathbf{f}_{\beta}^{*} \rangle^{\beta} - \langle (\nabla \mathbf{f}_{\beta}^{*})^{T} \cdot \nabla \mathbf{f}_{\beta}^{*} \rangle^{\beta}$$
(37)

When this last result is introduced back into the expression of $\frac{\mathbf{D}_{\beta}^{*}}{\mathscr{D}_{\beta}}$ given by Eq. (29), we have

$$\frac{\mathbf{D}_{\beta}^{*}}{\mathscr{D}_{\beta}} = \mathbf{I} - \langle \left(\nabla \mathbf{f}_{\beta}^{*} \right)^{T} \cdot \nabla \mathbf{f}_{\beta}^{*} \rangle^{\beta} + \frac{Pe}{\|\langle \mathbf{E}_{\beta}^{*} \rangle \cdot \boldsymbol{\lambda}\|} \boldsymbol{\lambda} \cdot \langle \mathbf{E}_{\beta}^{*T} \cdot \left(\nabla \mathbf{f}_{\beta}^{*} + 2\mathbf{I} \right) \mathbf{f}_{\beta}^{*} \rangle^{\beta}$$
(38)

While the first two tensors in the rhs of Eq. (38) are symmetric, the last term is not symmetric, except when the unit cell is symmetric and λ is along one of its symmetry axis. This features a non-symmetric \mathbf{D}_{β}^{*} in general. Moreover, by taking Pe=0, it straightforwardly follows from Eq. (38) that \mathbf{D}_{eff} is a symmetric tensor. As a consequence, it is clear that asymmetry may only occur in \mathbf{D}_{h} . More specifically, a comparison between the expressions of \mathbf{D}_{β}^{*} in Eqs. (29)cand (38), taking Eq. (37) into account, indicates that asymmetry may originate from the volume average and/or the area integral parts of \mathbf{D}_{h} in the rhs of Eqs. (29).

A quick order of magnitude analysis to the formal solution of the closure problem given by eqs. (13) indicates that $\mathbf{f}_{\beta} = \mathbf{O}(\ell_{\beta})$ and hence that the second term in the *rhs* of Eq. (38) is $\mathbf{O}(1)$. Consequently, a sufficient condition for \mathbf{D}_{β}^{*} to be quasi-symmetric is when

$$\mathbf{O}\left(\frac{Pe}{\|\langle \mathbf{E}_{\beta}^* \rangle \cdot \boldsymbol{\lambda}\|} \boldsymbol{\lambda} \cdot \langle \mathbf{E}_{\beta}^{*T} \cdot \left(\nabla \mathbf{f}_{\beta}^* + 2\mathbf{I}\right) \mathbf{f}_{\beta}^* \rangle^{\beta}\right) \ll 1$$
(39)

Since ∇f_{β}^* can be estimated to be O(1), the above constraint for D_{β}^* to be quasi-symmetric is finally

$$Pe \ll \mathbf{O}\left(\frac{\varepsilon_{\beta}\ell}{\ell_{\beta}}\right)$$
 (40)

or, equivalently, in terms of the pore Péclet number, $Pe_p = \frac{\|\langle \mathbf{v}_{\beta} \rangle^{\beta} \|\ell_{\beta}}{\mathscr{D}_{\beta}}$

$$Pe_p \ll 1$$
 (41)

in agreement with some investigations reported in [29]. The sufficient constraint given above is independent of the Reynolds number, and this is an important feature of the symmetry properties of the dispersion tensor that requires a closer attention regarding the compatibility of symmetry with the existence of inertial effects. Since inertia becomes significant when $Re_p \gtrsim 10$, the sufficient condition (41) for symmetry would require, in that case, that the Schmidt number, Sc, is such that

$$Sc = \frac{Pe_p}{Re_p} = \frac{\mu_\beta}{\rho_\beta \mathcal{D}_\beta} \ll 0.1 \tag{42}$$

This condition is never met for conventional fluids as $Sc = \mathbf{O}(1)$ for gases while, for liquids, it is rather $\mathbf{O}(10^3)$. For porous structures in which the unit cell does not possess any specific geometrical symmetry or when the mean flow is not along a symmetry axis, this suggests that inertia is a potential mechanism that can certainly trigger asymmetry of \mathbf{D}_{β}^* .

Finally, one should note that the condition given in (41) is independent from (but compatible with) the time-scale constraint expressed in (14) that is required to treat the mass transport closure problem as quasi-steady.

3.4. Creeping flow regime

Special attention should be dedicated to situations in which the Reynolds number is such that the flow remains in the creeping regime, i.e. typically when $Re_p \ll 10$. In such circumstances, the closure problem for momentum transport does not depend on the Reynolds number nor on the macroscopic pressure gradient orientation and is hence intrinsic, yielding $\mathbf{H}_{\beta} = \mathbf{K}_{\beta}$. As a consequence, the computation of \mathbf{D}_{β}^* requires the momentum closure problem to be solved only once and the solution can be used for any Péclet number value and λ .

In the following sections, some computational results are provided in both the inertial and creeping flow regimes.

4. Results

275

280

The dimensionless closure problems given by Eqs. (26) and (27) were solved on periodic two-dimensional unit cells of model porous media using the finite element software Comsol Multiphysics 4.4 involving sufficient mesh elements to guarantee consistency in the numerical results. A mesh-convergence analysis showed that a dimensionless grid-block area of about 4×10^{-5} along with a dimensionless boundary element size of 0.01 were appropriate to achieve convergent numerical results. The solid phase was considered as parallel cylinders of square cross sections arranged on a square regular periodic pattern (see figure 2). Two different values of the porosity, namely $\varepsilon_{\beta} = 0.8$ and $\varepsilon_{\beta} = 0.4$, were considered.

Dispersion is studied in the plane orthogonal to cylinders axes as a function of Pe_p , without inertia $(Re_p = 0)$ and for $Re_p = 200$ while considering $\theta = 0$, $\pi/8$ and $\pi/4$. For the pore-length ℓ_{β} in the definition of Re_p and Pe_p a quantitative estimate, based on the hydraulic diameter and already proposed in [9] (see also [21] p. 144), is employed as $\ell_{\beta} \sim \ell_{\sigma} \frac{\varepsilon_{\beta}}{1-\varepsilon_{\beta}}$, ℓ_{σ} being the cylinder size (see figure 2). This yields $Re_p = Re^* \frac{\|\langle \mathbf{E}_{\beta}^* \rangle \cdot \lambda \|\ell_{\sigma}}{(1-\varepsilon_{\beta})\ell}$ and $Pe_p = Pe \frac{\ell_{\sigma}}{(1-\varepsilon_{\beta})\ell}$

Although closure problems are solved for a prescribed pressure gradient direction defined by λ , inclined of an angle θ on \mathbf{e}_x , it is more physically appealing to present the results in terms of the orientation of the average velocity, *i.e.* in the longitudinal and transverse directions λ_v (see Eq. (30)) and τ_v , τ_v being the unit vector directly orthogonal to λ_v . Note that, even for porous materials such that \mathbf{K}_{β} is a spherical tensor, as for the structure under consideration here, λ and λ_v are not necessarily aligned when $Re_p \neq 0$ (see [25]) and we denote by θ_v the macroscopic flow inclination on the horizontal x-direction. As a matter of fact, $\theta = \theta_v$ for $\theta = 0$ and $\pi/4$; however, for $\theta = \pi/8$ we obtained that $\theta_v = \pi/7$ for $\varepsilon_{\beta} = 0.4$ and $\theta_v \approx 0.1521$ for $\varepsilon_{\beta} = 0.8$, in both cases $Re_p = 200$.

The longitudinal (along λ_v) and transverse (along τ_v) components of the total dispersion tensor can be obtained from the components of \mathbf{D}_{β}^* in $(\mathbf{e}_x, \mathbf{e}_y)$ as follows,

$$\mathsf{D}_{\beta,\lambda_v\lambda_v}^* = \cos^2\theta_v \mathsf{D}_{\beta,xx}^* + \sin^2\theta_v \mathsf{D}_{\beta,yy}^* + \sin\theta_v \cos\theta_v (\mathsf{D}_{\beta,yx}^* + \mathsf{D}_{\beta,xy}^*) \tag{43a}$$

$$\mathsf{D}_{\beta,\tau_v\tau_v}^* = \sin^2 \theta_v \mathsf{D}_{\beta,xx}^* + \cos^2 \theta_v \mathsf{D}_{\beta,yy}^* - \sin \theta_v \cos \theta_v (\mathsf{D}_{\beta,yx}^* + \mathsf{D}_{\beta,xy}^*) \tag{43b}$$

When mass transport is strongly convection-dominated (i.e. when the Péclet number is large compared to unity), \mathbf{D}_{β}^{*} essentially depends on the volume average part of the hydrodynamic dispersion represented by the last term in Eq. (29) (or (33)). Examples of the fields of the $\lambda_v \lambda_v$ component of the corresponding tensor $\frac{\lambda \cdot \mathbf{E}_{\beta}^{*T} \mathbf{f}_{\beta}^{*}}{\|(\mathbf{E}_{\beta}^{*}) \cdot \lambda\|}$ are reported over a unit cell in figures 3 and 4 for $Pe_p = 10^3$, the three flow angles and the two Reynolds numbers $Re_p = 0$ and 200. Clearly, the flow orientation and the inertial effects have a determinant effect on these fields and consequently on the components of the total dispersion tensor as will be shown below. Although strongly correlated to the flow structure as indicated by the flow streamlines that are superimposed in Figs. 3 and 4, the dependence of the fields on Re_p and θ is complex as their magnitude varies non-monotonically with θ and increases or decreases with Re_p . This is reflected on the graphs of Fig. 5 and 6 where the dimensionless longitudinal and transverse dispersion coefficients are represented versus Pe_p for the different values of θ and Re_p . Regarding these results, the following comments are in order:

1. For $Pe_p \leq 1$, all the predictions of \mathbf{D}_{β}^* converge to the same value that is given by the effective diffusivity, which is insensitive to inertial effects and to the flow angle. As a matter of fact, under these conditions, \mathbf{D}_{β}^* reduces to \mathbf{D}_{eff} , which only requires solving the closure problem for \mathbf{f}_0 , given by eqs. (20).

315

320

2. For $Pe_p > 1$, the longitudinal dispersion increases when Re_p increases, whatever the flow angle, for a sufficiently large porosity (see Figs. 5i-iii for $\varepsilon_{\beta} = 0.8$). However, for a smaller porosity ($\varepsilon_{\beta} = 0.4$, see

Figs. 5a-c), the longitudinal dispersion may decrease or increase with Re_p . In particular, for $Pe_p \gtrsim 100$, $\mathsf{D}^*_{\beta,\lambda_n\lambda_n}$ increases in the presence of inertia when the flow is not aligned with the principal axes (see Fig. 5b and c) but decreases with Re_p when $\theta = 0$ (Fig. 5a). This surprising behavior contrasts with the case $\varepsilon_{\beta} = 0.8$ for the same range of Pe_p and the same flow angle (see Fig. 5i). A physical explanation can be given from the fields in Figs. 3a, 3i and 4a, 4i). On the one hand, for $\theta = 0$, $Re_p = 0$ and $\varepsilon_{\beta} = 0.4$, the vertical gaps between two adjacent cylinders in the direction of the flow are occupied by vortices taking place at small velocities. On the other hand, for $\varepsilon_{\beta} = 0.8$ and the same flow conditions, only two small vortices are present in these regions that are mainly filled with tortuous flow streamlines connected from the entrance to the exit of the unit cell. When $Re_p = 200$ and the same flow angle, the vortices pattern is not significantly modified in the unit cell with $\varepsilon_{\beta} = 0.4$ (only two additional vortices are produced and velocities remain extremely small) whereas streamlines are significantly straightened in the horizontal channels in the vicinity of the vertical gaps. The conjunction of these two coupled mechanisms yields a less efficient dispersion and a decrease of $\mathsf{D}^*_{\beta,\lambda_v\lambda_v}$ in the presence of inertia for $\theta = 0$ and $\varepsilon_{\beta} = 0.4$. Conversely, for $\varepsilon_{\beta} = 0.8$, when $Re_p = 200 \ (\theta = 0)$, large eddies with significant velocities are taking place in the vertical gaps. Although they induce straighter streamlines in the horizontal channels where spreading is however favored, the net result is a significant improvement of dispersion and hence a larger value of $D^*_{\beta,\lambda_{\nu}\lambda_{\nu}}$. These last two mechanisms, *i.e.* development of eddies with significant velocities allowing the development of spreading, are the main ones explaining the increase of the longitudinal dispersion with Re_p for all other flow angles and the two values of ε_{β} .

325

330

335

340

345

- 3. Keeping all other parameters the same, the longitudinal dispersion coefficient increases when porosity decreases. Moreover, the exponent of the power-law dependence of $D_{\beta,\lambda_v\lambda_v}^*$ on Pe_p , occurring at sufficiently large values of the Péclet number, is not modified by the presence of inertia, which however favors its emergence at smaller Pe_p .
- 4. The transverse dispersion coefficient also exhibits a complex dependence upon Pe_p , θ and Re_p . As for longitudinal dispersion, the transverse coefficient increases when porosity decreases for a given Pe_p , θ and Re_p .

In figures 7, we have reported the ratio $D_{\beta,\lambda_v\lambda_v}^*/D_{\beta,\tau_v\tau_v}^*$ versus Pe_p for the values of ε_{β} , θ and Re_p under consideration. As expected, for $Pe_p \leq 1$, mass transport is mainly driven by diffusion and consequently $D_{\beta,\lambda_v\lambda_v}^* = D_{\beta,\tau_v\tau_v}^*$. Interestingly, for $1 \lesssim Pe_p \lesssim 100$ and $\theta = \pi/4$, the transverse component is larger than its longitudinal counterpart, except for $\varepsilon_{\beta} = 0.8$, $Re_p = 200$. This observation is consistent with numerical results from Salles et~al.~[28] (see Table 5 therein). However, this effect is no longer present when flow is along the principal axes of the structure and for a large value of the porosity when inertia is significant. Certainly, for Pe_p larger than ~ 100 , the longitudinal component is larger than the transverse component, regardless of θ and the flow regime. Under these conditions, the longitudinal to transverse dispersion coefficients ratio

corresponding to $\theta = \pi/4$ is larger than the values corresponding to $\theta = \pi/8$ for cases involving (or not) inertial effects and for the two values of ε_{β} . These observations are in agreement with a previous study [see, Figs. 2 and 3 in ref. 15].

5. Conclusions

In this work, the effective diffusivity and hydrodynamic dispersion tensors that compose the total dispersion tensor have been redefined in a volume averaging context. In these reformulations, the effective diffusivity is no longer a function of the flow and the ancillary closure problem corresponds to the one typically found when studying passive diffusion in porous media. The hydrodynamic dispersion tensor was shown to depend on the Péclet number, the Reynolds number, the macroscopic flow angle and the geometry of the porous medium represented by the unit cell. It was shown that the dispersion tensor can be obtained from the solution of two closure problems, namely, one for momentum and one for mass transport. Both closure problems were formulated in terms of closure variables only, showing that the pore scale flow fields are not necessary. In this formulation, the mass transport closure problem needs to be solved twice, firstly with a zero Péclet number yielding the effective diffusivity and secondly for the desired Péclet number and flow angle. In the latter case, the solution of the closure problem for momentum, obtained with the required Reynolds number and flow angle, is needed. In the creeping flow regime, the closure problem for momentum is intrinsic and needs to be solved only once. This is a clear difference compared to the existing formulation in which the pore scale flow problem was a necessary input for both the momentum and mass transport closure problems. The benefits of this new formulation are at least twofold. Firstly, it provides a completely closed set of boundary value problems as intended in the volume averaging method. Secondly, since the closure problem for mass transport is now coupled to the one for momentum transport, for conditions in which $Re_p \gg 1$, the numerical solution of the latter is significantly less demanding in terms of computational resources in the current formulation.

Symmetry of the total dispersion tensor was analyzed and it was shown that \mathbf{D}_{β}^{*} is not symmetric in the general case. The condition for \mathbf{D}_{β}^{*} to be quasi-symmetric was investigated and a sufficient condition is when the pore Péclet number remains small compared to unity, a situation that is however not compatible with the existence of significant inertial effects for conventional fluids.

The ancillary closure problems were solved on periodic unit cells of 2D model structures made of parallel cylinders of square cross section arranged on a square regular pattern. The closure problem solutions were used to compute the longitudinal and transverse components of the total dispersion tensor. This was carried out considering three flow angles, with and without inertial effects. For the mass transport and flow conditions under consideration, the dispersion coefficients are highly sensitive to the flow rate and to the flow angle. Furthermore, it was shown that, for small enough values of the porosity, inertial effects may lead to a smaller

longitudinal dispersion coefficient compared to that in creeping flow conditions, specifically when flow is along a principal axis of the structure. For some particular flow orientations within the structure under consideration (namely $\theta = \pi/4$), and except for a large value of the porosity when inertia is significant, the transverse component may be larger than the longitudinal dispersion for $1 \lesssim Pe_p \lesssim 100$. For $Pe_p \gtrsim 100$, the longitudinal component is larger than the transverse component for any flow condition and porosity.

In essence, the methodology developed in the present work could be extended to broader situations such as heat transfer in homogeneous porous media involving convection in the fluid phase as studied in [30] or dispersion in heterogeneous porous media investigated in [12], among many others. In both cases, the transport equations that involve diffusion and convective mechanisms are formally the same as Eq. (1). Therefore, it is not hard to realize that the formulation of closure problems provided here can be straightforwardly applied to these and other similar situations.

Acknowledgments

FJVP is grateful to École CentraleSupélec, Châtenay-Malabry and to the Ecole Nationale Supérieure des Arts et Métiers for the visiting professor positions. The same author is thankful to Fondo Sectorial de Investigación para la Educación from CONACyT (Project number: 12511908; Arrangement number: 112087) for the financial aid provided.

Nomenclature

```
\mathscr{A}_{\beta\sigma}
               solid-fluid interface
A_{\beta\sigma}
               norm of the solid-fluid interface contained in the averaging domain, m<sup>2</sup>
               (=A_{\beta\sigma/\ell^2}) dimensionless area of the solid-fluid interface
A_{\beta\sigma}^*
               molar concentration of species A in the \beta-phase, mol/m<sup>3</sup>
c_{A\beta}
\langle c_{A\beta} \rangle^{\beta}
               intrinsic average of c_{A\beta}, mol/m<sup>3</sup>
               spatial deviations of c_{A\beta} with respect to \langle c_{A\beta} \rangle^{\beta}, mol/m<sup>3</sup>
\tilde{c}_{A\beta}
\mathscr{D}_{\mathcal{B}}
               species mixture diffusivity in the \beta-phase, m<sup>2</sup>/s
\mathsf{D}_{\beta}^*
               total dispersion tensor, m<sup>2</sup>/s
\mathbf{D}_{\beta}
               hydrodynamic dispersion tensor, m<sup>2</sup>/s
               intrinsic effective diffusion tensor, m<sup>2</sup>/s
D_{eff}
\mathsf{D}_{eff}^*
               effective diffusion tensor that depends of the flow rate, m<sup>2</sup>/s
              closure variable that maps \nabla \langle p_{\beta} \rangle^{\beta} onto \tilde{p}_{\beta}, m
\mathbf{e}_{\beta}
               (=\mathbf{e}_{\beta}/\ell) dimensionless version of \mathbf{e}_{\beta}
e_{\beta}^*
               closure variable associated to the spatial variations of the velocity, m<sup>2</sup>
\mathbf{E}_{\beta}
               (= \mathbf{E}_{\beta}/\ell^2) dimensionless version of \mathbf{E}_{\beta}
\mathsf{E}^*_\beta
               closure variable that maps \nabla \langle c_{A\beta} \rangle^{\beta} onto \tilde{c}_{A\beta}, m
\mathbf{f}_{\beta}
\mathbf{f}_{\beta}^*
               (=\mathbf{f}_{\beta}/\ell) dimensionless form of \mathbf{f}_{\beta}
              (=\mathbf{f}_{\beta}|_{\mathbf{v}_{\beta}=\mathbf{0}}) closure variable that maps \nabla \langle c_{A\beta} \rangle^{\beta} onto \tilde{c}_{A\beta} under purely diffusive conditions, m
\mathbf{f}_0
\mathbf{f}_0^*
               (=\mathbf{f}_0/\ell) dimensionless form of \mathbf{f}_0
F_{\beta}
               Forchheimer correction tensor
H_{\beta}
               apparent permeability tensor, m<sup>2</sup>
               (=\mathbf{H}_{\beta}/\ell^2) dimensionless version of \mathbf{H}_{\beta}
\mathsf{H}_\beta^*
               identity tensor
               intrinsic permeability tensor, m<sup>2</sup>
K_{\beta}
\mathbf{l}_i
               lattice vectors associates to the unit cell, i = 1, 2, 3, m
\ell
               characteristic length of the unit cell, m
\ell_{\beta}
               characteristic length associated to the fluid phase, m
L
               characteristic length associated to the macroscopic scale, m
               unit normal vector pointing from the fluid phase towards the solid phase
\mathbf{n}_{\beta\sigma}
               pressure of the \beta-phase, Pa
p_{\beta}
Pe
               cell Péclet number
Pe_p
               pore-scale Péclet number
               position vector, m
               characteristic size of the averaging domain, m
r_0
```

- Re^* Reynolds number based on the unit cell length and macroscopic pressure gradient
- Re Reynolds number based on the unit cell length and the macroscopic velocity magnitude
- Re_p Reynolds number based on the pore-size and interstitial velocity
- Sc Schmidt number
- t time, s
- t^0 characteristic time-scale associated to diffusion at the pore-scale, s
- \mathbf{v}_{β} velocity vector of the fluid phase, m/s
- $\langle \mathbf{v}_{\beta} \rangle^{\beta}$ intrinsic average of \mathbf{v}_{β} , m/s
- $\tilde{\mathbf{v}}_{\beta}$ spatial variations of the velocity with respect to $\langle \mathbf{v}_{\beta} \rangle^{\beta}$, m/s
- \mathscr{V} averaging domain
- V norm of the averaging domain, m^3
- \mathcal{V}_{β} domain occupied by the β -phase within \mathcal{V}
- V_{β} norm of \mathscr{V}_{β} , m³
- V_{β}^{*} (= V_{β}/ℓ^{3}) dimensionless form of V_{β}

Greek symbols

- ε_{β} volume fraction of the fluid phase contained in the averaging domain
- λ $(=\nabla \langle p_{\beta} \rangle^{\beta}/\|\nabla \langle p_{\beta} \rangle^{\beta}\|)$ unit vector in the direction of the macroscopic pressure gradient
- $\lambda_v = (=\langle \mathbf{v}_\beta \rangle / \|\langle \mathbf{v}_\beta \rangle\|)$ unit vector in the direction of the macroscopic velocity
- μ_{β} viscosity of the β -phase, Pa· s
- θ macroscopic pressure gradient inclination on \mathbf{e}_x rad
- θ_v macroscopic flow inclination on \mathbf{e}_x , rad
- ρ_{β} density of the β -phase, kg/m³

Figures captions

- Figure 1. Sketch of the system, including characteristic lengths and a sample of the averaging domain.
 - Figure 2. Sketch of a periodic representation of the porous medium geometry consisting of an in-line cylinders array with square cross-section and periodic unit cell of size ℓ .
 - Figure 3. Examples of the fields of the $\lambda_v \lambda_v$ component of the tensor $\mathbf{\lambda} \cdot \mathbf{E}_{\beta}^{*T} \mathbf{f}_{\beta}^{*} / \|\mathbf{H}_{\beta} \cdot \mathbf{\lambda}\|$ and velocity streamlines for three flow angles taking $\varepsilon_{\beta} = 0.4$ and $Pe_p = 1000$ for a) $\theta = 0$, $Re_p = 0$; b) $\theta = \pi/8$, $Re_p = 0$; c) $\theta = \pi/4$, $Re_p = 0$; i) $\theta = 0$, $Re_p = 200$; ii) $\theta = \pi/8$, $Re_p = 200$; iii) $\theta = \pi/4$, $Re_p = 200$.
 - Figure 4. Examples of the fields of the $\lambda_v \lambda_v$ component of the tensor $\mathbf{\lambda} \cdot \mathbf{E}_{\beta}^{*T} \mathbf{f}_{\beta}^* / \|\mathbf{H}_{\beta} \cdot \mathbf{\lambda}\|$ and velocity streamlines for three flow angles taking $\varepsilon_{\beta} = 0.8$ and $Pe_p = 1000$ for a) $\theta = 0$, $Re_p = 0$; b) $\theta = \pi/8$, $Re_p = 0$; c) $\theta = \pi/4$, $Re_p = 0$; i) $\theta = 0$, $Re_p = 200$; ii) $\theta = \pi/8$, $Re_p = 200$; iii) $\theta = \pi/4$, $Re_p = 200$.

Figure 5. Longitudinal component of the total dispersion tensor vs. Pe_p taking three different values of θ . Results are obtained from solving the associated closure problems in a 2D unit cell with the solid phase modeled as a square having porosities of 0.4 and 0.8. Black curves correspond to $Re_p = 0$ and blue curves correspond to $Re_p = 200$.

420

- Figure 6. Transverse component of the total dispersion tensor vs. Pe_p taking three different values of θ . Results are obtained from solving the associated closure problems in a 2D unit cell with the solid phase modeled as a square having porosities of 0.4 and 0.8. Black curves correspond to $Re_p = 0$ and blue curves correspond to $Re_p = 200$.
- Figure 7. Dependence of the ratio of the longitudinal and transverse components of the total dispersion tensor with Pe_p for three flow orientations taking $\varepsilon_{\beta} = 0.4$ and $\varepsilon_{\beta} = 0.8$. The results were obtained from solving the closure problems in unit cells with the solid phase represented by a square obstacle.

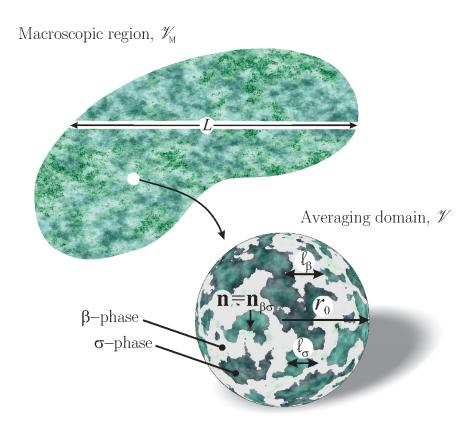


Figure 1: Sketch of the system, including characteristic lengths and a sample of the averaging domain.

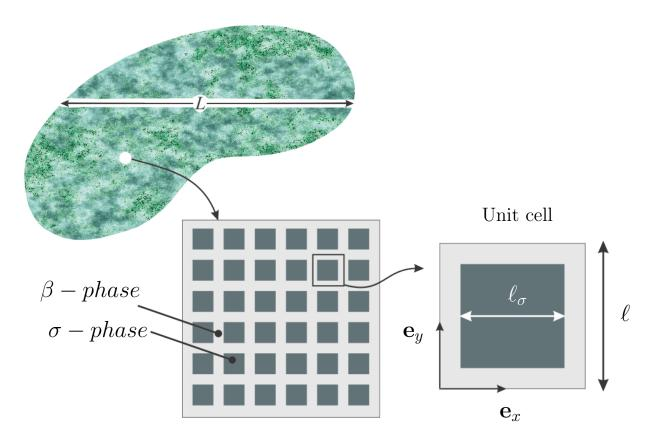


Figure 2: Sketch of a periodic representation of the porous medium geometry consisting of an in-line cylinders array with square cross-section and periodic unit cell of size ℓ .

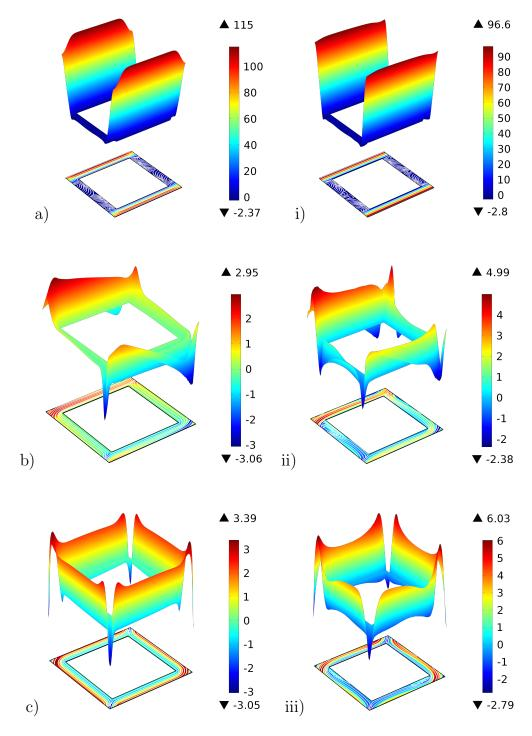


Figure 3: Examples of the fields of the $\lambda_v \lambda_v$ component of the tensor $\mathbf{\lambda} \cdot \mathbf{E}_{\beta}^{*T} \mathbf{f}_{\beta}^* / \|\mathbf{H}_{\beta} \cdot \mathbf{\lambda}\|$ and velocity streamlines for three flow angles taking $\varepsilon_{\beta} = 0.4$ and $Pe_p = 1000$ for a) $\theta = 0$, $Re_p = 0$; b) $\theta = \pi/8$, $Re_p = 0$; c) $\theta = \pi/4$, $Re_p = 0$; i) $\theta = 0$, $Re_p = 200$; ii) $\theta = \pi/8$, $Re_p = 200$; iii) $\theta = \pi/4$, $Re_p = 200$.

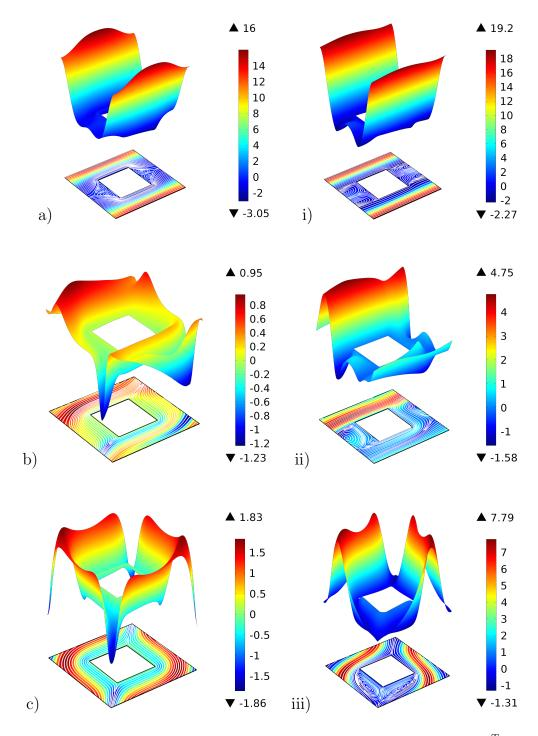


Figure 4: Examples of the fields of the $\lambda_v \lambda_v$ component of the tensor $\mathbf{\lambda} \cdot \mathbf{E}_{\beta}^{*T} \mathbf{f}_{\beta}^* / \|\mathbf{H}_{\beta} \cdot \mathbf{\lambda}\|$ and velocity streamlines for three flow angles taking $\varepsilon_{\beta} = 0.8$ and $Pe_p = 1000$ for a) $\theta = 0$, $Re_p = 0$; b) $\theta = \pi/8$, $Re_p = 0$; c) $\theta = \pi/4$, $Re_p = 0$; i) $\theta = 0$, $Re_p = 200$; ii) $\theta = \pi/8$, $Re_p = 200$; iii) $\theta = \pi/4$, $Re_p = 200$.

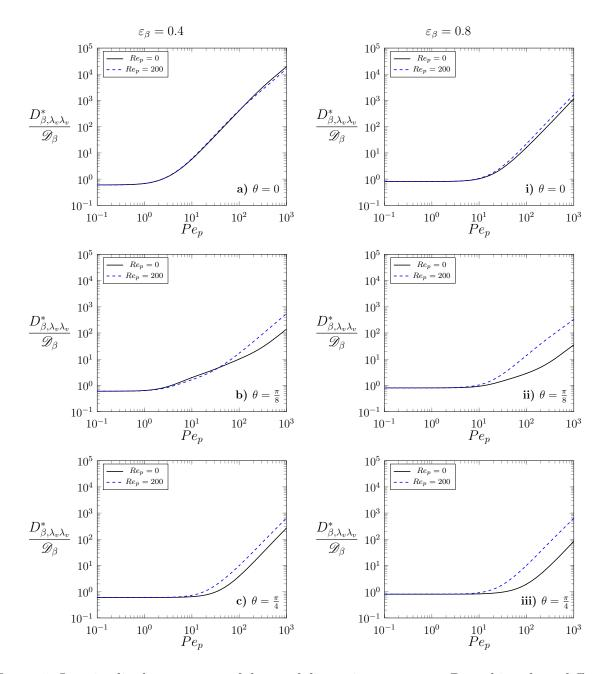


Figure 5: Longitudinal component of the total dispersion tensor vs. Pe_p taking three different values of θ . Results are obtained from solving the associated closure problems in a 2D unit cell having porosities of 0.4 and 0.8 with the solid phase modeled as a square. Black curves correspond to $Re_p = 0$ and blue curves correspond to $Re_p = 200$.

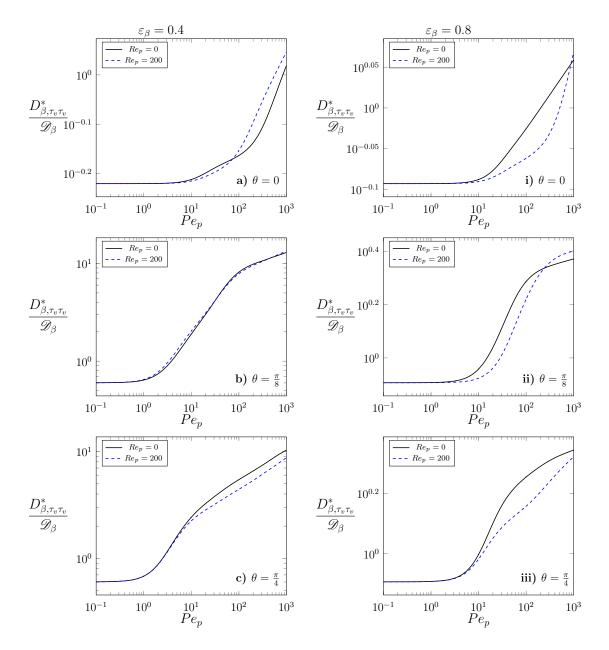


Figure 6: Transverse component of the total dispersion tensor vs. Pe_p taking three different values of θ . Results are obtained from solving the associated closure problems in a 2D unit cell having porosities of 0.4 and 0.8 with the solid phase modeled as a square. Black curves correspond to $Re_p = 0$ and blue curves correspond to $Re_p = 200$.

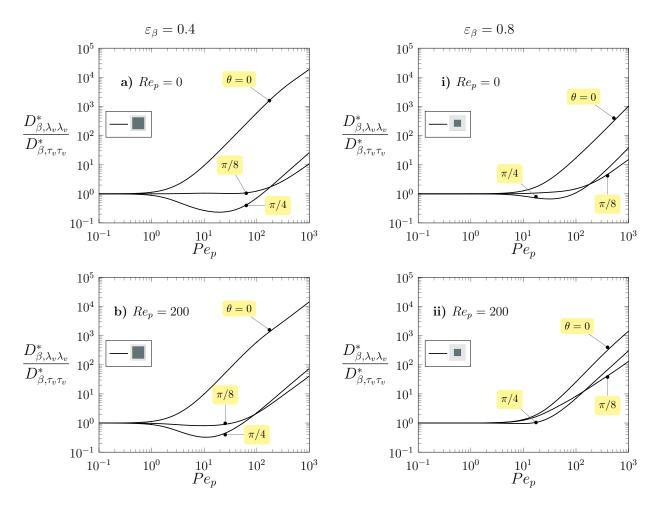


Figure 7: Dependence of the ratio of the longitudinal and transverse components of the total dispersion tensor with Pe_p for three flow orientations taking $\varepsilon_{\beta} = 0.4$ and $\varepsilon_{\beta} = 0.8$. The results were obtained from solving the closure problems in unit cells with the solid phase represented by a square obstacle.

References

- [1] J. H. Cushman, L. S. Bennethum, B. X. Hu, A primer on upscaling tools for porous media, Advances in Water Resources 25 (8–12) (2002) 1043 – 1067. doi:http://dx.doi.org/10.1016/S0309-1708(02) 00047-7.
- [2] M. Sahimi, Flow and Transport in Porous Media and Fractured Rock, 2nd Edition, Wiley, Weinheim, Germany, 2011. doi:10.1002/9783527636693.
 - [3] S. Whitaker, Diffusion and dispersion in porous media, AIChE Journal 13 (3) (1967) 420–427. doi: 10.1002/aic.690130308.
 - [4] W. Gray, A derivation of the equations for multiphase transport, Chemical Engineering Science 30 (1975) 229–233. doi:10.1016/0009-2509(75)80010-8.
- [5] M. Paine, R. Carbonell, S. Whitaker, Dispersion in pulsed systems I. Heterogeneous reaction and reversible adsorption in capillary tubes, Chemical Engineering Science 38 (1983) 1781–1793. doi: 10.1016/0009-2509(83)85035-0.
 - [6] G. Taylor, Dispersion of soluble matter in solvent flowing slowly through a tube, Proc. Roy. Soc. 219 (1953) 186–203. doi:10.1098/rspa.1953.0139.
- [7] R. Aris, On the dispersion of a solute in a fluid flowing through a tube, Proc. Roy. Soc. 235 (1956) 67–77. doi:10.1098/rspa.1956.0065.
 - [8] R. Carbonell, S. Whitaker, Dispersion in pulsed systems—II: Theoretical developments for passive dispersion in porous media, Chemical Engineering Science 38 (11) (1983) 1795 1802. doi:http://dx.doi.org/10.1016/0009-2509(83)85036-2.
- [9] A. Eidsath, R. Carbonell, S. Whitaker, L. Herrmann, Dispersion in pulsed systems—III: Comparison between theory and experiments for packed beds, Chemical Engineering Science 38 (11) (1983) 1803 1816. doi:http://dx.doi.org/10.1016/0009-2509(83)85037-4.
 - [10] O. Plumb, S. Whitaker, Dispersion in heterogeneous porous media: 1. Local volume averaging and large-scale averaging, Water Resources Research 24 (7) (1988) 913–926. doi:10.1029/WR024i007p00913.
- [11] O. Plumb, S. Whitaker, Dispersion in heterogeneous porous media: 2. Predictions for stratified and two-dimensional spatially periodic systems, Water Resources Research 24 (7) (1988) 927–938. doi: 10.1029/WR024i007p00927.
 - [12] M. Quintard, F. Cherblanc, S. Whitaker, Dispersion in heterogeneous porous media: One-equation non-equilibrium model, Transport in Porous Media 44 (1) (2001) 181–203. doi:10.1023/A:1010746011296.

- [13] Y. Caillabet, P. Fabrie, D. Lasseux, M. Quintard, Computation of large-scale parameters for dispersion in fissured porous medium using finite-volume method, Computational Geosciences 5 (2) (2001) 121–150. doi:10.1023/A:1013140922402.
 - [14] B. Wood, F. Cherblanc, M. Quintard, S. Whitaker, Volume averaging for determining the effective dispersion tensor: Closure using periodic unit cells and comparison with ensemble averaging, Water Resources Research 38 (8) (2003) 1210. doi:10.1029/2002WR001723.

465

470

475

- [15] H. Amaral-Souto, C. Moyne, Dispersion in two-dimensional periodic porous media. Part II. Dispersion tensor, Physics of Fluids 9 (8) (1997) 2253–2263. doi:http://dx.doi.org/10.1063/1.869365.
- [16] S. Didierjean, H. P. A. Souto, R. Delannay, C. Moyne, Dispersion in periodic porous media. Experience versus theory for two-dimensional systems, Chemical Engineering Science 52 (12) (1997) 1861 1874. doi:http://dx.doi.org/10.1016/S0009-2509(96)00518-0.
- [17] B. Wood, Inertial effects in dispersion in porous media, Water Resources Research 43 (2007) W12S16—. doi:10.1029/2006WR005790.
- [18] C. Aguilar-Madera, S. Baz-Rodríguez, R. Ocampo-Pérez, Effective mass diffusion and dispersion in random porous media, The Canadian Journal of Chemical Engineering 93 (2015) 756–765. doi:10.1002/cjce.22156.
- [19] M. Quintard, S. Whitaker, Convection, dispersion, and interfacial transport of contaminants: Homogeneous porous media, Advances in Water Resources 17 (4) (1994) 221 239. doi:http://dx.doi.org/10.1016/0309-1708(94)90002-7.
- [20] A. Ahmadi, A. Aigueperse, M. Quintard, Calculation of the effective properties describing active dispersion in porous media: from simple to complex unit cells, Advances in Water Resources 24 (3–4) (2001) 423 438. doi:http://dx.doi.org/10.1016/S0309-1708(00)00065-8.
 - [21] S. Whitaker, The Method of Volume Averaging, Kluwer Academic Publishers, 1999. doi:10.1007/978-94-017-3389-2.
- [22] F. Howes, S. Whitaker, The spatial averaging theorem revisited, Chemical Engineering Science 40 (1985)
 1387–1392.
 - [23] B. Wood, F. Valdés-Parada, Volume averaging: Local and nonlocal closures using a Green's function approach, Advances in Water Resources 51 (2013) 139–167.
 - [24] S. Whitaker, The Forchheimer equation: a theoretical development, Transport in Porous Media 25 (1996) 27–61. doi:10.1007/BF00141261.

- [25] D. Lasseux, A. A. Abbasian-Arani, A. Ahmadi, On the stationary macroscopic inertial effects for one phase flow in ordered and disordered porous media, Physics of Fluids 23 (2011) 073103. doi:10.1063/ 1.3615514.
 - [26] F. Valdés-Parada, M. Porter, B. Wood, The role of tortuosity in upscaling, Transport in Porous Media 88 (2011) 1–30. doi:10.1007/s11242-010-9613-9.
- ⁴⁹⁵ [27] T. D. Papathanasiou, B. Markicevic, E. D. Dendy, A computational evaluation of the Ergun and Forchheimer equations for fibrous porous media, Phys. Fluids 13 (10) (2001) 2795–2804.
 - [28] J. Salles, J.-F. Thovert, R. Delannay, L. Prevors, J.-L. Auriault, P. Adler, Taylor dispersion in porous media. determination of the dispersion tensor, Physics of Fluids 5 (1992) 2348. doi:10.1063/1.858751.
 - [29] J. L. Auriault, C. Moyne, H. P. Amaral Souto, On the asymmetry of the dispersion tensor in porous media, Transp. Porous Media 85 (2010) 771–783. doi:10.1007/s11242-010-9591-y.

500

[30] M. Quintard, M. Kaviany, S. Whitaker, Two-medium treatment of heat transfer in porous media: Numerical results for effective properties, Advances in Water Resources 20 (1997) 77–94. doi:10.1016/ S0309-1708(96)00024-3.