

Resolution of a large number of small random symmetric linear systems in single precision arithmetic on GPUs

Lokman A. Abbas-Turki, Stef Graillat

▶ To cite this version:

Lokman A. Abbas-Turki, Stef Graillat. Resolution of a large number of small random symmetric linear systems in single precision arithmetic on GPUs. Journal of Supercomputing, 2017, 73 (4), pp.1360-1386. 10.1007/s11227-016-1813-9. hal-01295549

HAL Id: hal-01295549 https://hal.science/hal-01295549

Submitted on 31 Mar 2016

HAL is a multi-disciplinary open access archive for the deposit and dissemination of scientific research documents, whether they are published or not. The documents may come from teaching and research institutions in France or abroad, or from public or private research centers. L'archive ouverte pluridisciplinaire **HAL**, est destinée au dépôt et à la diffusion de documents scientifiques de niveau recherche, publiés ou non, émanant des établissements d'enseignement et de recherche français ou étrangers, des laboratoires publics ou privés.

Resolution of a large number of small random symmetric linear systems in single precision arithmetic on GPUs

L. A. Abbas-Turki[†] and S. Graillat[‡]
 [†]Laboratoire de Probabilités et Modéles Aléatoires, UMR 7599, UPMC
 [‡]Sorbonne Universités, UPMC Univ Paris 06, CNRS, UMR 7606, LIP6
 4 place Jussieu, F-75252 Paris Cedex 05, France

Abstract

This paper focuses on the resolution of a large number of small symmetric linear systems and its parallel implementation on single precision on GPUs. The computations involved by each linear system are independent from the others and the number of unknowns does not exceed 64. For this purpose, we present the adaptation to our context of largely used methods that include: LDLt, Householder reduction to a tridiagonal matrix, parallel cyclic reduction that is not a power of two and the divide and conquer algorithm for tridiagonal eigenproblems. We not only detail the implementation and optimization of each method but we also compare the sustainability of each solution and its performance which include both parallel complexity and cache memory occupation. In the context of solving a large number of small random linear systems on GPU with no information about their conditioning, we show that the best strategy seems to be the use of Householder tridiagonalization + PCR followed if necessary by a divide & conquer diagonalization.

Keywords: GPU, LDLt, Householder reduction, parallel cyclic reduction, divide and conquer for tridiagonal eigenproblems.

1. Introdution

A quite few number of problems in physics can be divided into subproblems, solved locally and process communication steps to recover the global solution. This is also the case for simulations in mathematical finance, in particular for the challenging problem of Credit Valuation Adjustment (CVA). When American contracts are involved, the CVA can be simulated thanks to a nested Monte Carlo (NMC) that performs a Dynamic Programming Algorithm (DPA) on the inner trajectories. This procedure constitutes a straight extension of the square Monte Carlo presented in [1] as a benchmark method for CVA on European

contracts. Basically, the main ingredient of this extension relies on the resolution of a large number of small random symmetric linear systems.

The CVA simulation is rather the origin and not the purpose of this paper. In this contribution, we are really focused on the computational effort of adapting to our context some well known algorithms. Indeed, we are not aware of any work that deals with the resolution on GPUs of a large number of symmetric small linear systems whose size n = (number of knowns) does not exceed 64. The lack of research done in this direction could be due to the fact that large linear systems are more difficult to parallelize than smaller ones. Nevertheless, a good parallelization for small linear systems cannot be considered as straight simplifications of the work done for large systems.

Actually, when targeting performance, we have to be aware that the paradigm of the parallel implementation changes according to the size. When $n \ge 8$, we should be also aware that a SIMD parallelization in our context is far from optimality. Indeed, because of the size of the cached memory available per block of threads, associating one thread per linear system reduces significantly the number of threads that can be launched in parallel. Consequently, the parallelization that we propose is neither SIMD nor straight simplification of known libraries developed for large linear systems like MAGMA [29].

The solution that we propose is really adapted for the specific problem of solving large number of small symmetric linear systems. It is based on the dependence classification of threads: The class of threads that are independent because involved in different linear systems, noted $\mathfrak{T}_{\mathfrak{I}}$, and the class of those that communicate because involved in the same linear system, noted $\mathfrak{T}_{\mathfrak{C}}$. The biggest part of this paper is dedicated to the organization of communicating threads $\mathfrak{T}_{\mathfrak{C}}$ and their use of CUDA shared memory. Regarding the independent groups of threads $\mathfrak{T}_{\mathfrak{I}}$, their number will be chosen in order to saturate the use of the shared memory size available per block or at least to have a sufficient work per a streaming multiprocessors (SMs).

Our contribution can be summarized in the following points:

- We give the CUDA source code [30] associated to the adaptation of to each algorithm: LDLt, Householder reduction, parallel cyclic reduction that is not necessary a power of two and divide and conquer for eigenproblem. As one could expect, the adaptation of the divide and conquer was the trickiest since it requires some technicality due to: Choosing the right indices for the division part, implementing the right algorithm for the solution of the secular equation, tuning the deflation parameters to get sufficiently accurate results.
- We provide an in-depth description of each implementation.
- We compare the execution time of the different methods mentioned above.
- We propose an original method to further optimize the adaptation of LDLt to our context.

• We provide an original parallel cyclic reduction that can be used for any vector size and not only a power of two that requires a zero padding.

Although we are interested by small linear systems with $n \sim 32$, it is not reasonable to use LDLt for all situations. In fact, in Section 2.2, we show that even when n = 30 some random linear systems turn out to be ill-conditioned for single floating-point precision as the one used on our Geforce GPU. For this reason, we found ourselves obliged to develop both the Householder tridiagonal reduction as well as the divide & conquer diagonalization of tridiagonal matrices. Subsequently, one could ask the following legitimate question:

Must we systematically use Householder tridiagonalization with divide & conquer when we suspect the random linear systems to be ill-conditioned?

Our answer is: Perform Householder tridiagonalization and solve the linear systems cheaply using parallel cyclic reduction then take a decision according to the value of the residue error. If the residue error is small then we already have good solutions. Otherwise, we must perform divide & conquer diagonalizations and discard the smallest eigenvalues. The next time we solve this same kind of linear systems: If they used to be well-conditioned then we just process LDLt, otherwise we execute directly the combination of Householder tridiagonalization and divide & conquer diagonalization.

The answer above justifies the work detailed in this paper that is arranged as follows. In Section 2, we give a brief description of NMC for CVA and we show a realistic example where the linear systems are ill-conditioned. Afterwards, the presentation of each resolution algorithm is explained in a separate section: Section 3 for LDLt, Section 4 for Householder and parallel cyclic reductions and Section 5 for divide & conquer diagonalization. All sections 2, 3, 4 and 5 start with a subsection that describes the headlines of each problem and some references related to it. Section 6 concludes this paper with global remarks and the future work that is in preparation.

2. Brief description of NMC for CVA

2.1. Presentation of CVA and the references

The 2007 economic crisis raises the fear of systemic stability when the default of one financial institution could be the origin of a cascade of other defaults. To reduce this risk, several measures were established that include the calculation of the CVA as an important part of the Basel III prudential rules. Since the paper [6], the CVA can be viewed as an insurance contract that compensates for the no-recovered sum by the counterparty when it defaults.

For a comprehensive financial presentation of CVA, we refer to [5]. Regarding the mathematical aspects, the reference [9] can be viewed as the most recent and complete summary on the subject. However, little research has been dedicated to the development of numerical procedures that can be used to perform the computations. Book [7] is one of the first references that presents the industry practices in computing CVA. Among research papers, maybe the most devoted to computing CVA are [1], [14] and [21].

Due to both mathematical and computational complexity, none of the previous references provide a benchmark procedure to deal with CVA when American options are involved. This is despite the fact that American contracts are widely exchanged, especially in some markets. As it will be shown, simulating CVA on American options can be overcome thanks to an efficient way of parallelizing the resolution of a large number of small symmetric systems on GPUs. This latter point is really the heart of this work. Before detailing the background NMC algorithm in the next subsection, we introduce below the simplest formulation of the CVA

$$CVA_{0,T} = (1 - R)E\left(P_{\tau}^{+} \mathbf{1}_{t < \tau < T}\right), \tag{1}$$

where R is the recovery made by the counterparty when it defaults, E denotes the expectation operator, P_t is the process of the value exposure to the counterparty, τ is the random default time of the counterparty, T is the protection time horizon and the positive part function is denoted by ⁺.

As already explained in [1], one of the most important challenges of the CVA comes from the fact that the exposure P_t is generally the price of a basket of different contracts that are written with our counterparty. If these contracts can be priced by closed expressions, the CVA can be calculated thanks to a one-stage simulation using either the discretization of a partial differential equation or Monte Carlo method as in [10]. However, when the underlying contracts must be simulated, it is natural from expression (1) to perform a two-stage simulation: The inner stage to compute P_t and the outer stage for the CVA. This two-stage simulation leads to the square Monte Carlo simulation used in [1] as a benchmark algorithm.

The square Monte Carlo proposed in [1] is developed for an exposure P_t of European contracts which is a category of derivatives that can be exercised only at maturity (< T). Unlike the European case, the American derivatives allow an early exercise (< T) of the contract which can be solved using DPA. The most used implementation of this DPA is the Longstaff-Schwartz algorithm proposed in [23] and theoretically studied in [8]. For CVA simulation, this algorithm is implemented thanks to regressions performed on the inner trajectories providing a new NMC algorithm that extends the square Monte Carlo of [1].

2.2. Description of the matrices involved by our new NMC algorithm

As usual, expression (1) is discretized using a fixed number of time steps N that introduces the sequel $0 = t_0 < t_1 < ... < t_N = T$ and the estimation

$$CVA_{0,T} = \sum_{k=0}^{N-1} E\left(P_{t_{k+1}}^+ \mathbb{1}_{\tau \in (t_k, t_{k+1}]}\right).$$
 (2)

In order to approximate the expectation E in (2), we simulate M_0 outer stage trajectories of the underlying asset $S = (S^1, ..., S^d)$ on which the contracts are

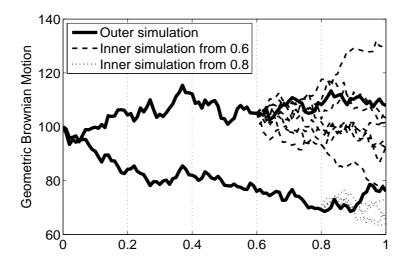


Figure 1: An example of a two-stage simulation with $M_0 = 2$, $M_6 = 8$ and $M_8 = 4$.

established. In order to compute the exposition P in (2) at each time t_k of the outer trajectories, we simulate M_k inner stage trajectories of the same underlying asset S. In these outer and inner simulations, the vector S is a given Markov process whose realisations could be drawn thanks to a given random number generator like those presented in [3]. An illustration of this NMC algorithm is given in Figure 1.

When the exposure P includes American contracts, we perform the Longstaff-Schwartz algorithm on the inner trajectories. This requires N-k-1 regressions at each time step $k \in \{1, ..., N-1\}$ and for each outer trajectory $l \in \{1, ..., M_0\}$. For a fixed couple (k, l), the regression is performed using a projection on the space generated by $\psi^l(S_{t_k}) = (\psi^l_1(S_{t_k}), ..., \psi^l_n(S_{t_k}))$. The choice of the latter family should obviously depend on the considered problem, but generally practitioners use some family of polynomials.

The regression matrix is the Monte Carlo approximation $\widehat{A}_{k,l}$ of $A_{k,l} = E(\psi^l(S_{t_k})\psi^l(S_{t_k})^t)$ given by

$$\widehat{A}_{k,l} = \frac{1}{M_k} \sum_{j=1}^{M_k} \psi^l(S_{t_k}^{(j)}) \psi^l(S_{t_k}^{(j)})^t$$
(3)

where $^{(j)}$ is the inner trajectory index and t is the transpose operator.

By definition, the correlation matrices $A_{k,l}$ are symmetric. Moreover, the family $\psi(S)$ is always chosen to make all $\{A_{k,l}\}_{1 \le k \le N-1, 1 \le l \le M_0}$ positive definite i.e. $\forall A \in \{A_{k,l}, 1 \le k \le N-1, 1 \le l \le M_0\}$

$$X^{t}AX > 0$$
, for every $X \in \mathbb{R}^{n} - \{(0, ..., 0)\}.$ (4)

However, the Monte Carlo approximations $\widehat{A}_{k,l}$, that are symmetric, do not

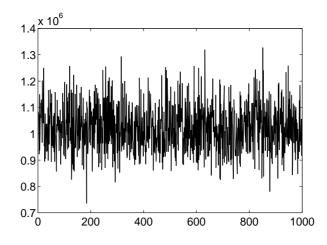


Figure 2: Condition numbers for linear regression associated to Black & Scholes model: $\sigma = 0.1, \mu = 0.1, S_0 = (1, ..., 1), t_k = 0.1, n = 30, M_k = 300$ and $l \in \{1, ..., 1000\}$.

necessary fulfill condition (4) since they depend on the convergence parameter M_k . Indeed, although the values taken by M_k can be sufficient to have a good overall convergence of NMC, some of the small values produce either numerical indefiniteness or even negativity.

As already introduced in [16] and adapted to CVA in [2], M_k should be of the order of $\sqrt{M_0}$. In Figure 2, we give some condition values for the benchmark model of Black & Scholes (d = 29) with independent coordinates. The parameters of this model are its volatility σ , interest rate μ and spot value S_0 . The regression performed in this figure are linear and includes the constant $\psi(S) = (1, S^1, ..., S^{29})$ which makes n = 30.

Although the value n = 30 could be considered high by some practitioners, it is possible to use it especially for sufficiently large expositions to the counterparty, for instance the exposition of a bank to another bank. Figure 2 shows then an example of matrices that can corrupt the DPA when implemented in a single precision. In fact, the number of trusted decimals is not sufficient to make a decision on the early exercise strategy computed by the DPA. When this kind of situation is confronted, one has to discard some smallest eigenvalues before resolving any linear system.

3. LDLt decomposition

3.1. Presentation of the algorithm and the references

The resolution of the linear system AX = Y with A symmetric is divided into two steps: The factorization of the matrix A that leads to $A = LDL^t$ and the resolution of LZ = Y as well as $DL^tX = Z$ where L^t is the transpose of L. The matrix D is diagonal and the matrix L is lower triangular with 1 on its diagonal. The factorization is performed thanks to the following expressions

$$A = LDL^{t}, \quad D_{j,j} = A_{j,j} - \sum_{k=1}^{j-1} L_{j,k}^{2} D_{k,k},$$

$$L_{i,j} = \frac{1}{D_{j,j}} \left(A_{i,j} - \sum_{k=1}^{j-1} L_{i,k} L_{j,k} D_{k,k} \right) \quad \text{if } i > j.$$
(5)

Because it prevents the computation of square roots, LDLt is generally considered as a better alternative to the Cholesky decomposition. Both methods share the same important stability for symmetric positive definite matrices Acharacterized by (4). Furthermore, when the positive definiteness is numerically questioned, one should avoid the use of either LDLt or Cholesky decomposition. Also, these two methods share the same complexity order and the same memory space occupation. Due to all these similarities and the fact that Cholesky's literature is larger than LDLt's, we will not distinguish between the references of each method.

To our knowledge, [26] is the first reference that implements Cholesky decomposition on GPUs. Paper [4] comes after and it theorizes the minimization of the communication cost involved in Cholesky factorization. Even though both papers are very interesting, the extent of the work developed their is adapted to large matrices $n \ge 64$. The same can be said on the Cholesky's code of MAGMA [29]. Indeed, MAGMA library is even dedicated to heterogeneous CPU/GPU implementations that are generally justified for sufficiently large sizes.

As said previously, the stability property of LDLt and Cholesky is quite important. In fact, when the correlation matrix is not numerically singular, these two methods are so stable that they do not need any pivoting like those performed for LU decomposition [25]. Escaping the pivoting phases makes a great advantage for the GPU implementation since it reduces communications between threads. Besides, LDLt and Cholesky are the most efficient methods of factorization with a complexity given by $O(n^3/6)$ where $n \times n$ is the size of the matrix. They are also the ones that use the least the memory space as they involve only n(n + 1)/2 values.

Once the LDLt factorization performed, the resolution of LZ = Y then of $DL^tX = Z$ are quite straightforward. These resolutions are even quadratic in complexity with respect to n.

3.2. Adaptation and optimization

We present three different versions of the LDLt factorization:

- 1. An SIMD version that requires only threads of $\mathfrak{T}_{\mathfrak{I}}$, one for each linear system.
- 2. A collaborative version that involves n threads of $\mathfrak{T}_{\mathfrak{C}}$ for each linear system with n unknowns.
- 3. An optimal hybrid solution that involves n^* $(n^* < n)$ threads of $\mathfrak{T}_{\mathfrak{C}}$ for each linear system with n unknowns.

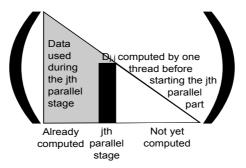


Figure 3: Standard LDLt parallel strategy.

The number of the $\mathfrak{T}_{\mathfrak{I}}$ -independent groups of threads is chosen in order to saturate the shared memory or at least to have a sufficient work per an SMs.

The SIMD version is straightforward and used only to convince the reader of its inefficiency. Regarding the collaborative and the hybrid versions, they are both based on a column after column processing. In fact, as shown on Figure 3, for a fixed value of j, the different coefficients $\{L_{i,j}\}_{j+1 \le i \le n}$ can be computed by at most n - j independent threads. Thus, $\{L_{i,1}\}_{2 \le i \le n}$ involves the largest number of possible independent threads equal to n-1. In the collaborative version, we use the maximum n-1 threads +1 additional thread that is involved in the copy from global to shared and in the solution of the linear system after factorization. This makes n threads for the collaborative version and one of these threads is also involved in the computation $D_{j,j}$ which needs a synchronization before calculating $L_{i,j}$. For j > n/2 in the collaborative version, more than the half number of threads are in a wait state. This is not a problem when n is large enough, because the shared memory is sufficiently filled which limits the possibility of launching independent threads $\mathfrak{T}_{\mathfrak{I}}$ on other linear systems. Nevertheless, when n is small, the communicating threads $\mathfrak{T}_{\mathfrak{C}}$ in a wait state prevent the schedular from the execution of independent threads $\mathfrak{T}_{\mathfrak{I}}$ even though there is a sufficient shared memory space for other linear systems. This situation motivates the use of an hybrid solution that either employs about the half number $n^*(n) \simeq n/2$ of maximum number of communicating threads or all of it $n^*(n) \simeq n$. As we will see in Figure 4 for some n, this hybrid solution is significantly better than the simple collaborative one.

Finally, we precise that we use n(n + 1)/2 memory space for the LDLt factorization +n for the resolution. In order to keep a coalesced access to the shared memory and reduce the bank conflicts, the matrices are also stored column after column and not row after row as it is generally done.

3.3. Comparison of the different versions

First, let us introduce the set of matrices used for the tests. The matrices introduced in sections 4.3 and 5.3 are related to the one presented here which

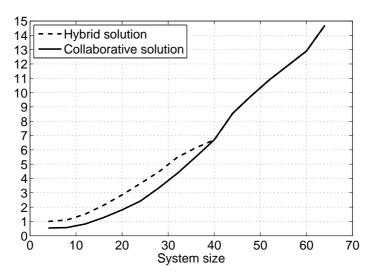


Figure 4: The speedup of the collaborative and the hybrid versions when compared to the SIMD implementation.

are positive definite. It is straightforward to show that matrices Ξ_{ρ} given by

$$\Xi_{\rho} = \begin{pmatrix} 1 & \rho & \cdots & \rho & \rho \\ \rho & 1 & \rho & \vdots \\ \rho & \ddots & \ddots & \ddots & \rho \\ \vdots & \rho & 1 & \rho \\ \rho & \rho & \cdots & \rho & 1 \end{pmatrix} \quad \text{with } 0 < \rho < 1 \tag{6}$$

are positive definite. Because these matrices are strongly structured, we prefer to use a randomized version given by $A = Q_{\Xi_{\rho}} R Q'_{\Xi_{\rho}}$, where R is a diagonally dominant tridiagonal symmetric random matrix and $Q_{\Xi_{\rho}}$ is the orthogonal matrix that results from the Householder tridiagonalization of Ξ_{ρ} . The components of R are set using uniform random variables and the multiplication of the diagonal elements by the appropriate factor to make R diagonally dominant.

We point out that all the results are obtained from an implementation on an NVIDIA Geforce 970.

From Figure 4, we notice that the hybrid solution outperforms the collaborative one when n < 40. Moreover, the SIMD version is clearly unsatisfactory for all sizes even when n = 4. The speedup obtained when using communicating threads gets relatively high according to the size n and it exceeds the speedup of 14 per linear system when n = 64.

The optimal number of communicating threads in the hybrid version depends on the GPU used. In Figure 5, we give the experimental values obtained for different sizes n when the implementation is performed on the Geforce 970. We

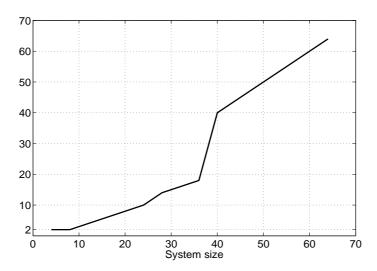


Figure 5: The optimal number of communicating threads in the hybrid version.

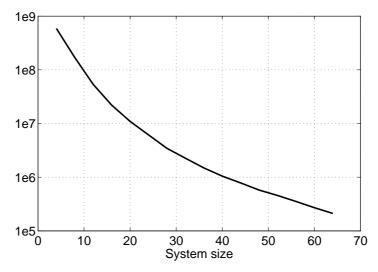


Figure 6: Number of linear systems that can be solved within a second.

distinguish two regimes,

$$n^*(n) \simeq \begin{cases} n/2 & \text{if } n < 40, \\ n & \text{otherwise.} \end{cases}$$
(7)

Using the LDLt hybrid implementation, we establish Figure 6 that shows the number of linear systems that can be solved per second. The curve obtained is almost proportional to n^{-3} which coincides with the theoretical result.

4. Householder and parallel cyclic reductions

4.1. Presentation of the algorithms and the references

Householder tridiagonalization

Similar to the method based on LDLt, we propose here to solve the linear system AX = Y, with A symmetric, through two steps:

- The tridiagonal Householder decomposition $A = QUQ^t$ where Q is orthogonal and U is symmetric tridiagonal.
- The Parallel Cyclic Reduction (PCR) associated to the problem $UZ = Q^t Y$ that allows to recover X thanks to X = QZ.

When the linear system is symmetric, the Householder tridiagonalization is generally used as the first step of a diagonalization algorithm which could employ: QR factorization, bisection method, multiple relatively robust representations or divide & conquer. We refer to [13] for a sequential comparison between these four algorithms according to speed and accuracy.

As advised in the introduction, we would like to use the Householder tridiagonalization with PCR and check the residue error before looking for a diagonalization of the system. This procedure is justified by the fact that PCR is less complex than any of the four algorithms cited above with a theoretical ratio equal at least to $n/\log_2(n)$ in favour of PCR. Moreover, as already shown in [28], PCR is quite stable for symmetric and positive definite matrices and is suited to parallel architectures like GPUs.

Without going through details that can be found for instance in [12, 25], let us present the main points of the Householder tridiagonalization. The basic ingredient is the Householder matrix H whose expression, for some vector udifferent from the zero vector, is given by

$$H = I - uu^t/b, \quad b = u^t u/2. \tag{8}$$

The idea then is to choose the right vectors $u_n, ..., u_3$ associated to $H_n, ..., H_3$. The product of these matrices yields to the orthogonal matrix $Q = H_n H_{n-1} ... H_3$ and their successive applications on A provide: $U = Q^t A Q = H_3^t ... H_n^t A H_n ... H_3$. In [27], the authors use a Level 3 BLAS that involves a reduction to intermediate banded and subsequent tridiagonal form.

Parallel Cyclic Reduction

Let us also give the highlights of PCR and refer to [20, 28] for more details on the subject. At this stage, we are interested by the resolution of the linear system $UZ = Q^t Y$ where the value of $V = Q^t Y = (v_1, ..., v_n)$ is known and U is tridiagonal and symmetric i.e.

$$U = \begin{pmatrix} d_1 & c_1 & & & \\ c_1 & d_2 & c_2 & & 0 & \\ & c_2 & d_3 & \ddots & & \\ & & \ddots & \ddots & \ddots & \\ & 0 & & \ddots & \ddots & c_{n-1} \\ & & & & c_{n-1} & d_n \end{pmatrix}.$$
 (9)

PCR comes from a simple modification of Cyclic Reduction (CR) which is schematized in Figure 7 where the linear equations $e_{1,...,e8}$ constitute the equality UZ = V when n = 8. Applied to this symmetric linear system of equations ($e_{1,...,e8}$), the first step of CR reduces the number of 8 equations to 4 equations defined by

$$\begin{cases} e2': \quad d'_{2}z_{2} + c'_{2}z_{4} = v'_{2} \\ e4':c'_{2}z_{2} + d'_{4}z_{4} + c'_{4}z_{6} = v'_{4} \\ e6':c'_{4}z_{4} + d'_{6}z_{6} + c'_{6}z_{8} = v'_{8} \\ e8': \quad c'_{6}z_{6} + d'_{8}z_{8} = v'_{8} \end{cases} \quad \text{with} \begin{cases} d'_{i} = d_{i} - \frac{c^{2}_{i-1}}{d_{i-1}} - \frac{c^{2}_{i}}{d_{i+1}} \\ c'_{i} = -c_{i}c_{i+1}/d_{i+1} \\ v'_{i} = d_{i} - \frac{c_{i-1}v_{i-1}}{d_{i-1}} - \frac{c_{i}v_{i+1}}{d_{i+1}} \end{cases}$$
(10)

On this new system, we perform another similar reduction that yields to a system of two equations that only involve z_4 and z_8 . The resolution of the latter system makes possible the backward stage of resolving (10) and finally the original system of 8 equations.

CR is specified by a forward reduction phase then a backward phase to recover the solution. CR suitability to GPU and its implementation was already studied in both [15, 28]. The authors of [15] propose a method to overcome shared memory bank conflicts during CR, but it uses 50% more on-chip storage. Because of this extra-storage, this trick must not be used in our case since it reduces the number of independent groups of threads involved on different linear systems.

Unlike CR, PCR requires only forward reductions. In Figure 7 for instance, the PCR version would apply two simultaneous reductions in Step 1: A reduction to obtain a new system involving (z_2, z_4, z_6, z_8) and another reduction that provides a new system involving (z_1, z_3, z_5, z_7) . Generally speaking, for a system of size n, PCR reduces the system of n equations to 2 systems of n/2 equations, then to 4 systems of n/4 equations and so on until reaching n/2 systems of 2

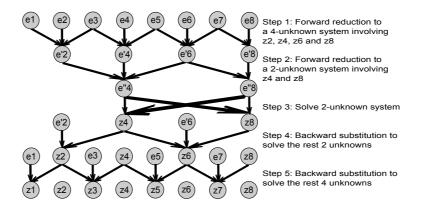


Figure 7: Cyclic Reduction for n = 8 unknowns: Communication pattern showing the dataflow between equations. Letters e' and e'' stand for updated equation.

equations that can be simply solved. This process makes PCR more suited to parallel architecture and prevent the bank conflicts of shared memory. Nevertheless, PCR can be improved for large systems n > 64 by a combination with CR as detailed in [28].

4.2. Adaptation and optimization

Householder tridiagonalization

We present two different versions of the Householder tridiagonal factorization.

- 1. An SIMD version that requires only threads of $\mathfrak{T}_{\mathfrak{I}}$, one for each linear system.
- 2. A collaborative version that involves n threads of $\mathfrak{T}_{\mathfrak{C}}$ for each linear system with n unknowns.

The number of the $\mathfrak{T}_{\mathfrak{I}}$ -independent groups of threads is taken to be the one that saturates the shared memory or that executes sufficient work per SMs.

The SIMD version is a single-threaded CUDA adaptation of the procedure proposed in [25]. The collaborative version is also based on [25], but it provides a multi-threaded implementation of independent tasks which makes it much more efficient than the SIMD version. We begin by explaining the algorithmic steps of the common procedure. The first stage is to compute the tridiagonal form U through successive zeroing of the columns of matrix $A = (A_{i,j})_{i,j=1,...,n}$. This stage is processed at each step i = n, ..., 3 beginning by the vector

$$u_i^t = (A_{i,1}, \dots, A_{i,i-1} \pm \sqrt{\sigma}, 0, \dots, 0), \quad \sigma = \sqrt{A_{i,1}^2 + \dots + A_{i,i-1}^2}, \tag{11}$$

then calculating the intermediary variables

$$b_i = \frac{u_i^t u_i}{2}, \quad p_i = \frac{U_{i+1} u_i}{b_i}, \quad B_i = \frac{u_i^t p_i}{2b_i}, \quad q_i = p_i - B_i u_i$$
 (12)

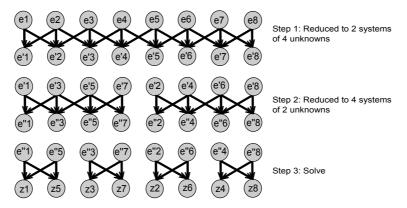


Figure 8: Modified Parallel Cyclic Reduction for n = 8: Communication pattern showing the dataflow and permutation of equations. Letters e' and e'' stand for updated equation.

which allow us to set

$$U = U_3 \text{ with } U_i = U_{i+1} - q_i u_i^t - u_i q_i^t \text{ and } U_{n+1} = A.$$
(13)

Now that we have the tridiagonal form U, the second stage is to compute the orthogonal matrix Q defined by $Q = H_n H_{n-1} \dots H_3$. Besides, we remind that a Householder matrix H_i is completely defined thanks to u_i . Consequently, during the first stage, the nonzero components of u_i are stored in the *i*th row of the shared memory space allocated for A and u_i/b_i in the *i*th column. Thus, the computation of Q is performed in the second stage using $Q = Q_n$ and the induction

$$Q_i = H_i Q_{i-1}$$
 for $i = 4, ..., n$ with $Q_3 = H_3$. (14)

By definition, Q_i is an identity matrix in the last *i* rows and columns and only its elements up to row and column i - 1 need to be computed. These then overwrite u_i and u_i/b_i stored in A in the first stage.

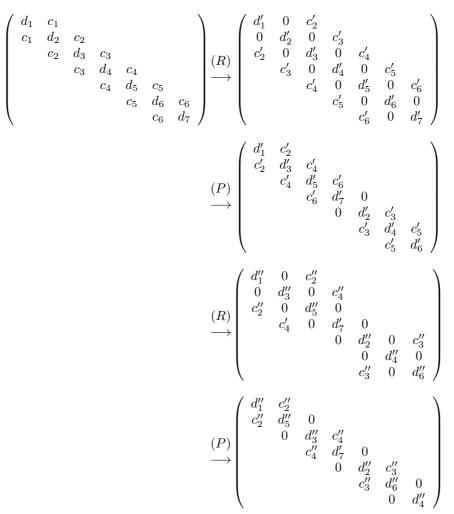
As far as the first stage is concerned, in addition to the $n \times n$ shared memory space allocated for A we need 2n + 1 extra shared memory space. The latter space is used to store the diagonal and the off-diagonal plus 1 value needed for the synchronization between phases where only one thread can be used and the other phases. Also, since p_i is of size i its components can be stored temporarily in the place of undetermined elements of the off-diagonal. Regarding q_i , it overwrites p_i in the off-diagonal.

Let us now take a look at the multi-threaded parts of the collaborative version. For the second stage, we can use i - 1 threads of type $\mathfrak{T}_{\mathfrak{C}}$ that need synchronization only when the calculation of Q_i is finished. As for the first stage, the computations of p_i and q_i in (12) and the induction performed in (13) are all parallelized using i - 1 threads. The other parts of this stage are executed using only one thread.

Parallel Cyclic Reduction

It is important to point out that CR and PCR implementations proposed in [15, 28] cannot be used directly for any system size. Indeed, the first reference requires a size that is equal to a power of two plus one and the versions of the second paper are done for a size equal to a power of two. The simplest way to use both implementations for any size would be to perform a zero padding. In our case, using this latter technique is not a good option since we fill a part of the shared memory with zeros instead of using it for the resolution of other systems. This fact motivates our version of the PCR presented bellow.

We propose to implement the PCR with permutations of equations in the way illustrated in Figure 8. The idea is to gather the equations involved in the same system and to separate those that are independent. Indeed, using this simple idea one can deal with any size. Let us take the example n = 7, the changes that occur on the matrix of the system are the following



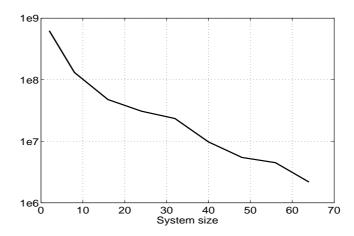


Figure 9: Number of PCRs + two matrix/vector multiplications that can be performed per second.

where (R) and (P) mean respectively Reductions and Permutations and the empty parts of the matrices represent the null part. Obviously, one should also set the same kind of reductions and permutations on the vector of unknowns Z as well as on the vector of values V. To reorder the final solution, we use an array of size n in addition to the usual 3n memory space needed for PCR.

4.3. Comparison of versions and comparison with LDLt

In this section, we reuse the matrices $A = Q_{\Xi_{\rho}} R Q'_{\Xi_{\rho}}$ introduced in Section 3.3. Unlike LDLt and PCR, the Householder factorization does not require A to be definite positive and thus one can even take R to be only tridiagonal symmetric random matrix and not diagonally dominant.

As stated before, we ought to tridiagonalize A: $A = QUQ^t$ then use the PCR as well as two matrix/vector multiplications $UZ = Q^tY$, X = QZ to recover the solution. The PCR and the multiplications are much faster than the tridiagonal factorization and, like for resolutions LZ = Y and $DL^tX = Z$ in LDLt, can be neglected when compared to the overall execution time.

To make the previous affirmation more quantitative, Figure 9 shows a huge numbers of PCRs and matrix/vector multiplications that can be computed per second. These numbers generally exceeds the number of systems solved using LDLt shown in Figure 6 of the previous section. However, they coincide for very small systems as we do much less computations on the shared memory compared to the time spent in the access to the GPU global memory.

Regarding the benefits of using the collaborative solution instead of the SIMD version of Householder tridiagonalization, the continuous line in Figure 10 shows a quite significant speedup that increases with respect to the size n. Besides, the dashed line in Figure 10 shows the execution time superiority of the LDLt hybrid solution when compared to the collaborative version of the Householder tridigonalization + PCR. Basically, the LDLt hybrid solution is

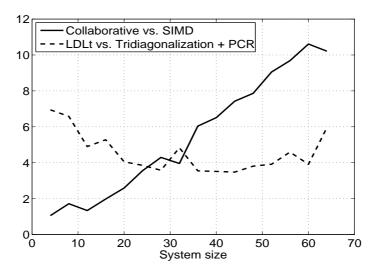


Figure 10: The execution time ratio of: SIMD/Collaborative and (tridiagonal + PCR)/LDLt

about 5 times faster than the collaborative Householder tridigonalization + PCR on our Geforce 970. Moreover, we already have a hybrid Householder factorization in our source code [30], but it does not perform better than the standard collaborative one.

5. Divide and conquer algorithm for tridiagonal eigenproblems

5.1. Presentation of the algorithm and the references

We reuse here the Householder tridiagonalization of Section 4 as a first stage for the resolution of AX = Y with A symmetric. This new resolution procedure is implemented through the following steps:

- We perform the tridiagonal Householder decomposition $A = QUQ^t$ where Q is orthogonal and U is symmetric tridiagonal.
- We use the divide & conquer algorithm for symmetric tridiagonal eigenproblems to establish the eigenvalues and eigenvectors of $U = ODO^t$ where O is orthogonal and D is diagonal. Consequently, we have $A = NDN^t$ where the orthogonal matrix N = QO.
- In the way that is usually done to solve a linear system with numerical singularities [25], we discard the smallest eigenvalues of D that provide a condition number larger than 10^5 .

Because the first step was already studied and the third step is quite standard, we are only interested by the divide & conquer part. This latter method goes back to the reference [11] and it became numerically sustainable since the work presented in [18, 19]. In [12], one can find a quite detailed presentation of divide & conquer algorithm for eigenproblems. As far as we are concerned, we study the important points that should be explored in our adaptation, which are:

- 1. Divide the diagonalization problem in two diagonalization subproblems with known diagonal factorization.
- 2. Solve the secular equation.
- 3. Use Löwner's Theorem [24, 12] for the stability of the overall procedure.
- 4. Perform a matrix multiplication to conquer the diagonalization problem from the diagonalized subproblems.

Let a matrix U given by (9), the first point would be to make the following division

$$U = \begin{pmatrix} d_{1} & c_{1} & & & \\ c_{1} & \ddots & \ddots & & \\ & \ddots & \ddots & c_{m-1} & & & \\ & & c_{m-1} & d_{m} - c_{m} & 0 & & \\ & & c_{m-1} & d_{m} - c_{m} & 0 & & \\ & & c_{m+1} & c_{m} & c_{m+1} & & \\ & & & c_{m+1} & \ddots & \ddots & \\ & & & c_{n-1} & d_{n} \end{pmatrix}$$
(15)

 $+c_m 1_{m,m+1} 1_{m,m+1}^t$

$$= \left(\begin{array}{c|c} U_1 & 0\\ \hline 0 & U_2 \end{array}\right) + c_m \mathbf{1}_{m,m+1} \mathbf{1}_{m,m+1}^t$$

where $1_{m,m+1} = (0, ..., 0, 1, 1, 0, ..., 0)$ with only the $(m)^{th}$ and $(m+1)^{th}$ coordinates equal to 1, all the other coordinates are null. As assumed, U_1 and U_2 have a known diagonal factorization i.e. there exists diagonal matrices D_1 , D_2 and orthogonal matrices O_1 , O_2 such that $U_1 = O_1 D_1 O_1^t$ and $U_2 = O_2 D_2 O_2^t$. Consequently, one can rewrite U as

$$U = \begin{pmatrix} O_1 & 0 \\ 0 & O_2 \end{pmatrix} \left(\begin{pmatrix} D_1 & 0 \\ 0 & D_2 \end{pmatrix} + c_m u u^t \right) \begin{pmatrix} O_1^t & 0 \\ 0 & O_2^t \end{pmatrix}$$

where

$$u = \begin{pmatrix} O_1^t & 0\\ 0 & O_2^t \end{pmatrix} \mathbf{1}_{m,m+1} = \begin{pmatrix} \text{last column of } O_1^t\\ \text{first column of } O_2^t \end{pmatrix}.$$

Denote now $\Lambda = \{\lambda_1, ..., \lambda_n\}$ the ordered family of eigenvalues of $\begin{pmatrix} D_1 & 0 \\ 0 & D_2 \end{pmatrix}$. One can show that if $c_m \neq 0$ and the eigenvalue λ of U satisfies $\lambda \notin \Lambda$, then its value is obtained as a solution of the secular equation

$$\sum_{i=1}^{n} \frac{u_i^2}{\lambda_i - \lambda} + \frac{1}{c_m} = 0.$$
(16)

The reference [22] provides a good summary on the different methods used for the solution of (16). It also proposes an hybrid procedure whose performances compete even with Gragg's scheme [17] that has a cubic convergence. The major advantage of the hybrid scheme comes from the fact that it prevents additional computations due to the second order differentiation of the left term of equality (16).

Once we fix an eigenvalue λ which is a solution of (16), the eigenvector V_{λ} of $\begin{pmatrix} D_1 & 0 \\ 0 & D_2 \end{pmatrix} + c_m u u^t$ can be computed by

$$V_{\lambda} = \left(\left(\begin{array}{cc} D_1 & 0\\ 0 & D_2 \end{array} \right) - \lambda I \right)^{-1} \widetilde{u}$$
(17)

where the vector \tilde{u} is defined in [18, 19] thanks to Löwner's Theorem. Replacing u by \tilde{u} is quite important in order to ensure stability and sustainability of the algorithm, especially when some eigenvalues are almost equal.

Let us assume now that all eigenvectors $W = (V_{\lambda})_{\lambda \text{ eigenvalue of } U}$ are known which brings us to the final point. To conquer, we need to compute the eigenvectors of U using the product $\begin{pmatrix} Q_1 & 0 \\ 0 & Q_2 \end{pmatrix} W$. This last step is the heaviest numerically in the whole algorithm.

Finally, we voluntarily did not present the deflation that appears when u_i or $\lambda_i - \lambda_{i+1}$ vanish numerically. This is due to the fact that deflation is already well presented in the references cited above and to the fact that deflation is not quite important when matrices are small.

5.2. Adaptation and optimization

Let us study how the steps $1.\rightarrow 4$. should be and are implemented in our source code [30]. Because 4. is the heaviest part, we start with it then we go decreasingly until the first step.

From step 3., we have at our disposal on the shared memory: the eigenvalues of U, the transpose matrix W^t as well as $\begin{pmatrix} Q_1 & 0 \\ 0 & Q_2 \end{pmatrix}$. Consequently, the computation of $\begin{pmatrix} Q_1 & 0 \\ 0 & Q_2 \end{pmatrix} W$, at step 4., is done using $W^t \begin{pmatrix} Q_1^t & 0 \\ 0 & Q_2^t \end{pmatrix}$ then processing a transpose operation. Nevertheless, we do not need to transpose $\begin{pmatrix} Q_1 & 0 \\ 0 & Q_2 \end{pmatrix}$ since $W^t \begin{pmatrix} Q_1^t & 0 \\ 0 & Q_2^t \end{pmatrix}$ involves the dot product of the rows of W^t with the rows of $\begin{pmatrix} Q_1 & 0 \\ 0 & Q_2 \end{pmatrix}$. Associating one thread for each row of the latter matrix, the memory access is coalescent during the successive multiplications. The result of the dot product performed by each thread is stored in the register memory then it is copied, after a synchronization, to the shared memory space of each row of W^t . The complexity of step 4. is then $O(n^3)$ and we use $2n^2$ of the shared memory to perform the matrix multiplication. Because of the zeros in $\begin{pmatrix} Q_1 & 0 \\ 0 & Q_2 \end{pmatrix}$, one can decrease further the memory occupation but to the detriment of the readability of the code.

From step 2., we have the eigenvalues of U and $\begin{pmatrix} Q_1 & 0 \\ 0 & Q_2 \end{pmatrix}$ at our disposal on the shared memory. We would like to use one thread for the computation of each eigenvector of $\begin{pmatrix} D_1 & 0 \\ 0 & D_2 \end{pmatrix} + c_m u u^t$ to be stored in the column of W. This is performed thanks to expression (17) and each resulted eigenvector is saved in a row-form to keep the coalescent access of each thread. Subsequently, we obtain W^t instead of W. The complexity of this step is $O(n^2)$ and it needs 3nshared memory space: n for the eigenvalues and 2n for both \tilde{u} and the diagonal (D_1, D_2) involved in (17).

From step 1., we have the diagonal (D_1, D_2) , u and $\begin{pmatrix} Q_1 & 0 \\ 0 & Q_2 \end{pmatrix}$ at our disposal on the shared memory. Before starting the resolution of (16), we need to sort (D_1, D_2) and build the ordered set $\Lambda = \{\lambda_1, ..., \lambda_2\}$. Although multi-threaded, this sorting does not need to be optimized because its complexity is at most $O(n^2)$. Moreover, the sorting result is stored in a new shared memory space of size n plus some variables stored temporarily in the memory space of W^t (Not used yet). Afterwards, we solve (16) using Gragg's scheme [17] that has the advantage of a cubic and monotonous convergence. The fact that this scheme requires a second order differentiation, of the left term of equality (16), is not an important drawback when the size n is small. Also, because n is small, the complexity of the iterative Gragg's scheme is rather $O(n^3)$ instead of $O(n^2)$, considered for big values of n.

Finally, we arrive to step 1. that represents the heart of the algorithm as it sets the division. One has then to choose a constant m and perform (15) such that U_1 and U_2 are already diagonalized. Otherwise, we have to reiterate the division (15) for U_1 and U_2 separately and so on till reaching a division that has a diagonal factorization. Assume now that for all $m \in \{2, ..., n-2\}$, we do not know yet the diagonal factorization of U_1 and the diagonal factorization of U_2 . What is then the best choice to do on the value of m?

There are two answers to the previous question depending on whether there exists m_0 such that $c_{m_0} = 0$ or not:

- If yes, then set $m = m_0$. Moreover, we re-apply directly (15) on the sub-matrices.
- If no, then set $m = \lfloor n/2 \rfloor$.

The yes case is obvious since the larger linear system can be decomposed, without conquering, in two independent systems. Regarding the no case, the choice

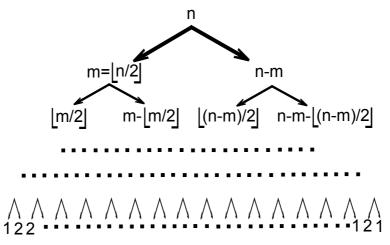


Figure 11: The division scheme.

is set in such a way that the computations induced by each subproblem is comparable to the other. To make this latter fact possible, the best way is to impose the same size (± 1) for both problems.

In order to simplify the comparison between the Householder tridiagonalization and the divide and conquer algorithm, we consider only matrices with $c_m \neq 0$ for all $m \in \{1, ..., n-1\}$. Our division is then performed using the scheme given in Figure 11 till reaching matrices of dimension 1×1 or 2×2 for which the diagonal form can be obtained easily. This division scheme requires an extra shared memory storage of size $2^{1+\lfloor \log_2(n-1) \rfloor}$, but it provides a pure divide and conquer algorithm (Not a combination of divide and conquer with another method like QR). In particular, this pure divide and conquer prevents to have eigenvalues of multiplicity bigger than two at each conquering step.

Thanks to what is explained above, it is not difficult to conclude that the overall shared memory occupation is given by $2n(n+2) + 2^{1+\lfloor \log_2(n-1) \rfloor}$. In addition, the complexity t of the proposed implementation can be computed thanks to the induction

$$t(m) = 2t(m/2) + \alpha(m)m^3, \quad m \in \{2, ..., n\}$$
(18)

with t(1) = 1 and $\alpha(m)$ is a decreasing sequence that is bigger than 2 for the sizes considered in this paper. Using (18), we check that $t(n) \leq \frac{\alpha(n)4}{3}n^3$.

5.3. Comparison with Householder tridiagonalization

The complexity of the divide and conquer algorithm is generally considered as similar to the one of Householder tridiagonalization for large matrices (see [12]). This is not the case in our examples because we deal with small ones (dimension of at most 64).

Moreover, the divide and conquer algorithm suffers from divergence problems when implemented on GPU. Indeed, the need for deflation in some cases can

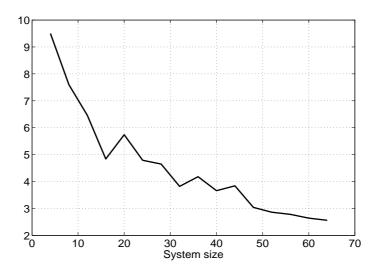


Figure 12: The execution time of the divide and conquer when compared to the Householder tridiagonalization.

lead numerous threads to wait. The necessary use of more synchronization in this algorithm also reduces the performance. For instance, the resolution of the secular equation is iterative and so makes some threads wait for the others.

All the facts related above justify the results obtained in Figure 12. In particular, we see that for the largest matrices, $48 \le n \le 64$, the divide and conquer takes at most three \times the execution time of a Householder factorization.

6. Conclusion and future work

In this work, we presented the adaptation of well-known methods to the resolution of large number of small symmetric linear systems on single precision GPUs. We also provided original ideas for further optimization using LDLt and PCR. Our goal was to know if the use of Householder tridiagonalization with divide & conquer is the best solution when we suspect the linear systems to be ill-conditioned.

We have shown that it is better to first check the residual using Householder tridiagonalization + PCR. If the really fast PCR is not sufficient, performing a divide & conquer diagonalizations and discard the smallest eigenvalues becomes mandatory.

If we are sure that the system is well-conditioned then we just process an LDLt decomposition. If we are sure of the converse, we execute directly a combination of Householder tridiagonalization and divide & conquer diagonalization.

The conclusion is definitely related to the context of the CVA computation. As we have to solve a large number of small random linear system, it is difficult to assert that all the systems will be well-conditioned. As a consequence, it would be naive to implement directly a simple LDLt or Cholesky decomposition.

As a future work, we plan to explore the accuracy of each method by studying the rounding errors and error propagation. For that, we aim to present a sufficiently consistent study of the residue errors as well as compare the results of CADNA [31] software obtained from the various solutions.

Acknowledgements

This work was funded by project ARRAND (ANR-15-CE39-0002-01) and partially supported by the project FastRelax (ANR-14-CE25-0018-01).

References

- L. A. Abbas-Turki, A. I. Bouselmi and M. A. Mikou (2014): Toward a coherent Monte Carlo simulation of CVA. *Monte Carlo Methods and Applications*, 20(3), 195–216.
- [2] L. A. Abbas-Turki and M. A. Mikou (2015): TVA on American Derivatives. Preprint: https://hal.archives-ouvertes.fr/hal-01142874
- [3] L. A. Abbas-Turki, S. Vialle, B. Lapeyre and P. Mercier (2014): Pricing derivatives on graphics processing units using Monte Carlo simulation. *Concurrency and Computation: Practice and Experience*, 26(9), 1679–1697.
- [4] G. Ballard, J. Demmel, O. Holtz and O. schwartz (2010): Communication-Optimal Parallel and Sequential Cholesky Decomposition. SIAM J. SCI. COMPUT., 32(6), 3495–3523.
- [5] D. Brigo, M. Morini and A. Pallavicini (2013): Counterparty Credit Risk, Collateral and Funding: With Pricing Cases For All Asset Classes. John Wiley and Sons.
- [6] D. Brigo and A. Pallavicini (2008): Counterparty Risk and Contingent CDS under correlation between interest-rates and default. *Risk Magazine*, February 84–88.
- [7] G. Cesari & al (2009): Modelling, Pricing and Hedging Counterparty Credit Exposure. Springer Finance.
- [8] E. Clément, D. Lamberton, and P. Protter (2002): An analysis of a least squares regression algorithm for American option pricing. *Finance and Stochastics*, 17, 448–471.
- [9] S. Crépey and T. R. Bielecki (2014): Counterparty Risk and Funding. A Tale of Two Puzzles CRC Press.

- [10] S. Crépey, Z. Grbac, N. Ngor and D. Skovmand (2014): A Lévy HJM multiple-curve model with application to CVA computation. Forthcoming in *Quantitative Finance*.
- [11] J. J. M. Cuppen (1981): A divide and conquer method for the symmetric tridi- agonal eigenproblem. Numer. Math., 36, 177–195.
- [12] J. W. Demmel (1997): Applied Numerical Linear Algebra. SIAM.
- [13] J. W. Demmel, O. A. Marques, B. N. Parlett and C. Vömel (2008): Performance and Accuracy of LAPACK's Symmetric Tridiagonal Eigensolvers. *SIAM J. SCI. COMPUT.*, 30(3), 1508–1526.
- [14] M. Fujii, A. Takahashi (2015): Perturbative expansion technique for nonlinear FBSDEs with interacting particle method. Asia-Pacific Financial Markets.
- [15] D. Goddeke and R. Strzodka (2010): Cyclic Reduction Tridiagonal Solvers on GPUs Applied to Mixed Precision Multigrid. *IEEE Trans. on Parallel* and Distributed Systems, 22(1), 22–32.
- [16] M. B. Gordy and S. Juneja (2010): Nested Simulation in Portfolio Risk Measurement. *Management Science*, 56(10), 1833–1848.
- [17] W. B. Gragg, J. R. Thornton, and D. D. Warner (1992): Parallel divide and conquer algorithms for the symmetric tridiagonal eigenproblem and bidiagonal singular value problem. *Modeling and Simulation*, 23(1), 49–56.
- [18] M. Gu and S. Eisenstat (1992): A stable algorithm for the rank-1 modification of the symmetric eigenproblem. *Computer Science Dept. Report YALEU/DCS/RR-916*, Yale University.
- [19] M. Gu and S. Eisenstat (1995): A divide-and-conquer algorithm for the symmetric tridiagonal eigenproblem. SIAM J. Matrix Anal. Appl., 16, 172– 191.
- [20] R. W. Hockney and C. R. Jesshope (1981): Parallel Computers: Architecture, Programming and Algorithms. Adam Hilger Ltd.
- [21] P. Henry-Labordère (2012): Cutting CVA's complexity, Risk Magazine, July.
- [22] R.-C. Li (1994): Solving Secular Equations Stably and Efficiently. Computer Science Dept. Technical Report CS-94-260, University of Tennessee, Knoxville, (LAPACK Working Note 89.)
- [23] F. A. Longstaff and E. S. Schwartz (2001): Valuing American options by simulation: A simple least-squares approach, *The Review of Financial Studies*, 14(1), 113–147.

- [24] K. Löwner (1934): Über monotone Matrixfunctionen. Math. Z., 38, 177– 216.
- [25] W. H. Press, S. A. Teukolsky, W. T. Vetterling and B. P. Flannery (2002): Numerical Recipes in C++: The Art of Scientific Computing. Cambridge University Press.
- [26] V. Volkov and J. Demmel (2008): LU, QR and Cholesky Factorizations using Vector Capabilities of GPUs, *Technical Report No. UCB/EECS-2008-*49, University of California, Berkeley.
- [27] C. Vömel, S. Tomov and J. Dongarra (2012): Divide & Conquer on Hybrid GPU-Accelerated Multicore Systems. SIAM J. SCI. COMPUT., 34(2), 70– 82.
- [28] Y. Zhang, J. Cohen and J. D. Owens (2010): Fast Tridiagonal Solvers on the GPU. Proceedings of the 15th ACM SIGPLAN Symposium on Principles and Practice of Parallel Programming, 127–136.
- [29] http://icl.cs.utk.edu/magma/
- [30] http://www.proba.jussieu.fr/~abbasturki/soft.htm http://www-pequan.lip6.fr/~graillat/cva.tar.gz

or

[31] http://www-pequan.lip6.fr/cadna/