

Public perceptions and behaviours related to the risk of infection with Aedes mosquito-borne diseases: a cross-sectional study in Southeastern France

Jocelyn Raude, Kimberly Chinfatt, Peiching Huang, Charles Olivier Betansedi, Kenneth Katumba, Nicole Vernazza-Licht, Daniel Bley

▶ To cite this version:

Jocelyn Raude, Kimberly Chinfatt, Peiching Huang, Charles Olivier Betansedi, Kenneth Katumba, et al.. Public perceptions and behaviours related to the risk of infection with Aedes mosquito-borne diseases: a cross-sectional study in Southeastern France. BMJ Open, 2012, 10.1136/bmjopen-2012-002094. hal-01294870

HAL Id: hal-01294870

https://hal.science/hal-01294870

Submitted on 29 Mar 2016

HAL is a multi-disciplinary open access archive for the deposit and dissemination of scientific research documents, whether they are published or not. The documents may come from teaching and research institutions in France or abroad, or from public or private research centers.

L'archive ouverte pluridisciplinaire **HAL**, est destinée au dépôt et à la diffusion de documents scientifiques de niveau recherche, publiés ou non, émanant des établissements d'enseignement et de recherche français ou étrangers, des laboratoires publics ou privés.

Open Access Research



Public perceptions and behaviours **Den** related to the risk of infection with Aedes mosquito-borne diseases: a cross-sectional study in Southeastern France

Jocelyn Raude, 1,2 Kimberly Chinfatt, Peiching Huang, Charles Olivier Betansedi, 1 Kenneth Katumba, ¹ Nicole Vernazza, ³ Daniel Blev³

To cite: Raude J, Chinfatt K, Huang P, et al. Public perceptions and behaviours related to the risk of infection with Aedes mosquito-borne diseases: a cross-sectional study in Southeastern France. BMJ Open 2012;2:e002094. doi:10.1136/bmjopen-2012-002094

Prepublication history and additional material for this paper are available online. To view these files please visit the journal online (http://dx.doi.org/10.1136/ bmjopen-2012-002094).

Received 11 September 2012 Accepted 29 October 2012

This final article is available for use under the terms of the Creative Commons Attribution Non-Commercial 2.0 Licence: see http://bmjopen.bmj.com

¹Department of Social and Behavioral Sciences, EHESP School of Public Health. Université Sorbonne Paris Cité, Rennes, France ²UMR190 'Emergence des Pathologies Virales', Aix-Marseille University-IRD French Institute of Research for Development—EHESP School of Public Health, Marseille, France 3UMR 7300 ESPACE, Aix-Marseille University-**CNRS French National Institute** of Scientific Research, Aix-en-Provence, France

Correspondence to

Dr Jocelyn Raude; Jocelyn.Raude@ehesp.fr

ABSTRACT

Objectives: To explore public perceptions and behaviours related to the risk of flavivirus and alphavirus infection in Southeastern regions of France following the recent colonisation of the Asian tiger mosquito, Aedes albopictus, and the identification of four autochthonous cases of dengue and chikungunya fever in these regions.

Design: Cross-sectional telephone survey using a proportional random digit dialling selection method. Setting: Interviews were conducted from 28 November 2011 to 29 January 2012 using a computer-assisted telephone interviewing system. Participants: 1506 French speaking adults aged 18 years or older residing in French Mediterranean regions.

Results: Protective health behaviours were found to be performed less frequently among men (AOR=0.65, 95% CI 0.52% to 0.80%), residents with lower educational status (AOR=0.61, 95% CI 0.43% to 0.85% for respondents with primary school education; AOR=0.69, 95% CI 0.53% to 0.90% for those with some secondary school education), and those living in regions where the Aedes mosquito is objectively rare (AOR=0.60, 95% CI 0.36% to 0.98% for Aude; AOR=0.63, 95% CI 0.44% to 0.89% for Herault; AOR=0.56, 95% CI 0.34% to 0.93% for Eastern Pyrenees). Empirical results also suggest that behavioural responses to infection risk are greater shaped by the perceived exposure to Aedes, notably the perceived frequency of mosquito bites (AOR=2.07, 95% CI 1.84% to 2.32%) and visual identification of Aedes mosquitoes in one's immediate environment (AOR=1.98, 95% CI 1.45% to 2.71%) rather than by other common predictors of protective behaviours.

Conclusions: These findings may help with the development of innovative instruments designed to make more visible and personal the threat of flavivirus and alphavirus infections induced by the presence of A albopictus in order to promote significant behavioural changes among populations at risk.

ARTICLE SUMMARY

Article focus

- This study examines public perceptions and behaviours related to the risk of flavivirus and alphavirus infections following the recent identification of autochthonous cases of dengue and chikungunya in Southeastern France.
- The aim of this research, which is one of the first empirical studies devoted to this issue within mainland Europe, is to inform the education and prevention efforts performed by public health authorities in the regions colonised by Aedes mosquitoes.

Kev messages

- Despite the considerable media coverage concerning the health threats related to the proliferation of Aedes mosquitoes, the frequency with which people perform behaviours recommended by public health authorities to reduce the risk of flavivirus and alphavirus infections remains low in Southeastern France.
- Overall, perceived exposure to the vector appears to be one of the most significant predictors of self-reported engagement in health-protective behaviours.
- Innovative prevention instruments designed to make more visible and personal the exposure to the health threat, such as inexpensive mosquito traps, may help promote significant behavioural changes in these regions.

Strengths and limitations of this study

- This study relies on observational data about health behaviours collected from telephone interviews known to be subject to several systematic biases such as selection bias, social desirability bias or recall bias, which may lead to measurement errors.
- Nevertheless, this study permits the identification of amendable factors associated with the engagement of a variety of protective behaviours, those of which could be considered in future intervention studies designed to promote behavioural change.

INTRODUCTION

During the last decade, Aedes albopictus, a tropical mosquito native to Southeast Asia, has successfully colonised the Mediterranean regions of Southeastern France. In 1999, the first sporadic identification of A albopictus in metropolitan France was detected in the region of Lower Normandy. From 2004 to 2007, the species has permanently established itself in the southern French departments of the Alpes-Maritimes (2004), Upper Corsica (2006), South Corsica and Var (2007). Most recently in 2010, A albopictus has settled in the departments of the Alpes-de-Haute-Provence and Bouches-du-Rhône, specifically in certain districts in the city of Marseille. A albopictus has also been observed and occasionally eliminated in a number of communes in the regions of Languedoc-Roussillon and Rhône-Alpes.² A albopictus plays an important role in a range of human arboviral diseases, including yellow fever and chikungunya, and is generally considered within the biomedical community to be a secondary vector for the transmission of dengue and West Nile Virus.³ In 2010, 87 suspected cases of flavivirus infection were reported in the region of Provence-Alpes-Côte d'Azur. Among these cases, in September 2010, two indigenous cases of dengue were confirmed in the city of Nice, and two cases of chikungunya were confirmed in the city of Fréjus.⁴ Given the absence of effective antiviral drugs and vaccines to treat and prevent dengue and chikungunya, these initial cases have provoked intense regional and national media coverage and have triggered strong concerns within medical and political communities, turning a bad dream into reality.⁵

To date, reducing the presence of the vector in the environment remains the main strategy being used to prevent and control the transmission of arboviruses. In this aim, the WHO has promoted an Integrated Vector Management (IVM) approach to vector control. The key elements of IVM include source reduction, pesticide application, biological control, education, public awareness and the promotion of personal protection.⁶ The collaboration of local communities (community-based approach) is thus recognised as essential to long-term vector control, especially for the management of domestic breeding points, in spite of limited evidence for the effectiveness of these strategies.^{8–10} Individual behaviour changes that contribute to controlling dengue include personal protection against mosquitoes, the assessment of dengue symptoms and treatment-seeking that lead to early diagnosis and intervention. In Southeastern France, through the dissemination of regular prevention communications, public health authorities encourage populations at risk to practise health-protective behaviours, including the use of insect repellents, mosquito nets, indoor and outdoor insecticide sprays as well as the regular elimination of standing water around the home.¹

ⁱFor a review of the interventions conducted by the mosquito control agencies in these regions, go to http://www.eid-med.org/FR/Missions/page_mission_e.htm

Nevertheless, several studies have shown that the success or failure of community collaboration and personal behaviour change rely to a large extent on lay perceptions of mosquito-borne diseases related to Aedes mosquitoes. ¹¹ ¹²

The main objective of this study was to examine how lay people perceive emerging health threats associated with the recent presence of Aedes mosquitoes in Southeastern regions of France, and to examine the association between public perceptions and protective behaviours aimed at reducing the risk of mosquito bites and mosquito-borne diseases. By characterising and assessing these lay perceptions and behaviours, and by identifying geographic and socioeconomic variations among populations exposed to Aedes mosquitoes, more effective public health services, programmes and policies related to the prevention and control of mosquito-borne diseases can be developed to prevent future sporadic arboviral outbreaks in the Southeastern regions of France, and elsewhere.

METHODS

Participants and procedures

Random digit dialling was used to select survey participants. To ensure regional representativeness of the sample, a stratified selection procedure based on administrative departments and communes was used. Participants were then selected based on a two-step probability sampling design, poststratified for age and gender so that the sample approximated the latest census data. An initial sample of households was randomly drawn from the telephone directory. Then, one eligible respondent per household was selected using the Kish method (also known as the 'next birthday method'). Survey professionals collected the data using computer-assisted telephone interviews. Survey participants had to be 18 years or older, as of January 2012, and residing in one of the three French Mediterranean (Languedoc-Roussillon, Provence-Alpes-Côte d'Azur and Corsica). There was a 46.7% response rate of households who agreed to take the interview. The survey was conducted according to the rules established by the National Data Protection Authority (Commission Nationale Informatique et Libertés), which is responsible for the ethical issue and protection of individual data collected in France. Informed consent of all participants was obtained verbally at the beginning of the interview. Questionnaire administration took an average of 19 min. In total, 1506 individuals completed the questionnaire, providing a maximum theoretical margin of error of ±2.4% with a CI of 95%.

Questionnaire and measures

The majority of the items found in the questionnaire were derived from existing literature devoted to protective health behaviours as well as from previous qualitative interviews conducted with potential survey participants

as part of an exploratory study in the city of Nice.¹³ Following a pilot study conducted in December 2011, some questionnaire items were revised to improve comprehensiveness, validity and questionnaire administration time.

Demographic and exposure variables

The questionnaire included a wide range of items aimed at collecting socioeconomic and demographic information such as age, gender, education, family income, marital status, work status, occupational status, size of household and housing conditions. In addition, participants were asked if (1) they had ever seen 'tiger mosquitoes' in their immediate environments (response options: 'Yes', 'No', or 'Not sure') and (2) how frequently were they bitten by mosquitoes during the summer season (response options: 'Often', 'Sometimes', 'Seldom' or 'Never'). These two items were then used to measure subjective exposure to potential vectors of infectious diseases.

Cognitive and emotional variables

Using an adapted version for mosquito-borne diseases, health threat perceptions were first assessed with the Brief Illness Perception Questionnaire. The brief illness perception questionnaire (B-IPQ), consisting of eight items, is designed to rapidly and reliably identify a limited set of proximal cognitive determinants of particular behaviours related to health threats and illnesses in large-scale studies. The questionnaire measures the following dimensions: causes, identity, timeline, consequences, understanding, personal control, treatment control and feelings of fear/worry (see table 1). Three

items were adapted from the methodological literature¹⁵ as complementary questions, to assess perceived exposure (*How exposed do you think you are to the tiger mosquito?*), perceived severity (*How serious do you think are mosquito-borne diseases?*) and perceived vulnerability (*How vulnerable do you think you are to the risk of contracting mosquito-borne diseases?*) to mosquito-borne diseases. With the exception of the cause and identity items, each item was rated on an 11-point Likert scale ranging from 0 to 10, in which the meaning of the end-points was explicitly indicated.

Behavioural variables

Precautionary behaviours in relation to reducing exposure to mosquitoes and mosquito-borne diseases can be grouped as chemical, physical or ecological. Participant behaviour was first assessed by asking whether they habitually protected themselves from mosquito bites (In summer, do you use the following means to protect yourself from mosquito bites?) for which possible options were 'Yes, often', 'Yes, sometimes', 'No, seldom' or 'No, never' to seven behavioural recommendations from public health authorities. Of the seven recommendations, three were related to chemical interventions: using insect repellent on skin, outdoor insecticide spray, and indoor insecticide spray. Two were related to physical interventions: sleeping under mosquito bed net and limiting outdoor activity during peak mosquito biting times. Two were related to ecological interventions: eliminating standing water containers, and covering water storage.

Data analysis

Current perceptions and behaviours related to mosquitoes were compared among different subgroups of

Items	Questions	Options
Causes	Do you think that all mosquitoes can transmit diseases?	Yes, No, Not sure
	Do you think that tiger mosquitoes can transmit diseases?	Yes, No, Not sure
	Do you believe that the following diseases can be transmitted by the tiger mosquito?	AIDS, chikungunya, dengue fever, influenza, malaria, meningitis & encephalitis
Identity	Do you believe that the following symptoms can be related to a mosquito-borne disease?	Nausea/headaches, sudden fever, muscle/joint pains, fatigue/loss of strength, sleep difficulties, abdominal pain/diarrhea, difficulty breathing, skin rashes
Timeline	How long do you think mosquito-borne disease would last?	0=a very short time, 10=forever
Consequences	How much do mosquito-borne diseases affect the quality of life of infected people?	0=no affect at all, 10=severely affect the quality of life
Understanding	How well do you think you understand mosquito-borne diseases?	0=don't understand at all, 10=understand very clearly
Personal control	How much personal control do you think you have over risk of mosquito-borne diseases?	0=absolutely no control, 10=extreme amount of control
Treatment control	How much do you think treatment can help with mosquito-borne diseases?	0=not at all, 10=extremely helpful
Worry	How worried are you about the risk of contracting mosquito-borne diseases?	0=not worried at all, 10=extremely worried

people by using descriptive statistics. The generalised linear model was used to explore the association between each of the aforementioned cognitive or sociocontextual variables and the number of protective behaviours reported by participants in reducing their exposure to mosquito bites and mosquito-borne diseases. The responses obtained from the behavioural variables were reduced to a nominal level by combining the positive options ('Yes, often', 'Yes, sometimes') into a 'Yes' category (coded as 1), and the negative options ('No, seldom', 'No, never' and 'Don't know') into a 'No' category (coded as 0). These values were then summed to generate a score (scale 0-7) that assessed selfreported frequency with which participants performed protective behaviours recommended public health authorities. In our multivariate regression models, variables significant at p Value higher than 0.25 in the univariate analysis were excluded.

RESULTS Perceived exposure to diseases transmitted by Aedes mosquitoes

Among the 1506 individuals questioned during the winter 2011–2012, about 20% reported that they had seen 'tiger mosquitoes'. Of this 20%, 80% further indicated they had seen these mosquitoes in their immediate environment. With respect to perceived exposure to Aedes mosquitoes, important geographical disparities can be observed. Indeed, as demonstrated in figure 1,

Figure 1 Map of self-reported observations of Aedes mosquitoes in Southern France (%).

more than one quarter of the participants located in the departments of the Alpes-Maritimes, Corsica and Var reported to have seen Aedes mosquitoes in their immediate environments, while less than 10% of the participants in other areas reported having seen the mosquito. Moreover, a majority of participants (77%) believed that Aedes mosquitoes can transmit infectious diseases. More specifically, participants most frequently identified (properly) chikungunya and (incorrectly) malaria as Aedes mosquito-borne diseases (74% and 72%, respectively). Of concern is that only 8% of the respondents correctly believed that meningitis and encephalitis could be communicated by these mosquitoes, while 11% erroneously but unsurprisingly believed that mosquitoes could communicate AIDS and influenza.

Perceived symptoms of common mosquito-borne diseases

Participants identified the different symptoms that they believed were linked to mosquito-borne diseases. As demonstrated in figure 2, more than two-thirds of participants reported that sudden fever, skin rashes, fatigue, muscle and joint pains could be attributed to an Aedes mosquito-borne disease, in accordance with the biomedical evidence on the clinical manifestation of these diseases. On the other hand, nausea and headache, which have long been recognised as typical symptoms, were only identified by 43% of participants. The remaining symptoms were identified as relevant Aedes mosquito-borne disease clinical manifestations by only about one-third of respondents, which suggests that the

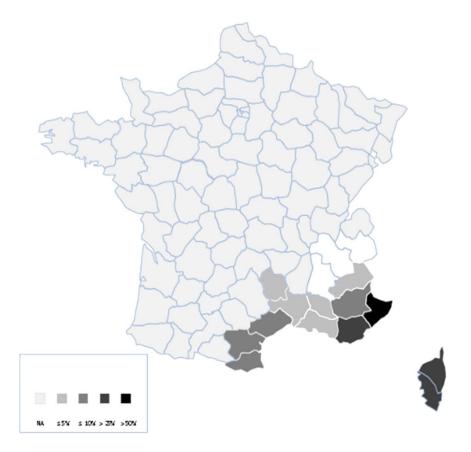
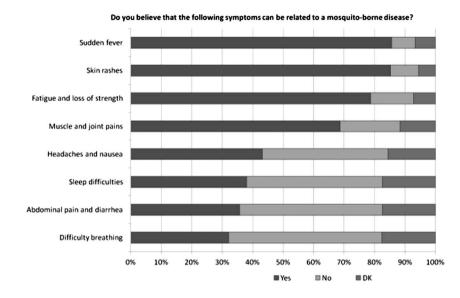


Figure 2 Perceptions of symptoms related to common mosquitoes-borne diseases (%).



vast majority of the population is uncertain, unaware or does not understand the symptoms associated with mosquito-borne diseases.

Perceived threat associated with Aedes mosquitoes

Mean threat perception scores (total and by region), which include perceived vulnerability to and perceived severity of the diseases transmitted by Aedes mosquitoes are reported in table 2. With the exception of feeling worried and perceived exposure to Aedes mosquitoes, the mean scores were all greater than the midpoint value on the response scale adapted from the B-IPQ. Significant differences were observed between regions. For example, participants living in the departments of Var and Corsica displayed significantly higher mean scores in relation to feeling worried, perceived vulnerability to, severity of mosquito-borne diseases and perceived exposure to the vector, than other participants.

Current protective behaviours related to mosquitoes

Although 56% of participants reported they were sometimes or often bitten during summer, only 40% of them were likely to take preventive measures aimed at reducing the risk of mosquito bites. Self-reported protective behaviours against mosquito bites are shown in figure 3. Approximately one-half of participants reported not practising any of the seven recommended behaviours, compared with approximately one-third of participants who reported they practised three or more protective behaviours. The most frequent preventive measures were using indoor insecticide spray (20.2%), eliminating standing water containers (17.7%) and applying insect repellent to the skin (17.4%).

Predictors of protective behaviours related to mosquitoes

As aforementioned, univariate and multivariate ordinal regressions were used to examine the association between the number of self-reported protective behaviours (the dependent variable) and a range of cognitive, personal and contextual characteristics. The results displayed in table 2 demonstrate that most of the factors were significantly associated with the number of preventive measures taken by participants. However, in a simultaneous multiple regression analysis, only a small number of variables were found to directly influence self-reported health protective behaviours, accounting for 31% of the variance. Adjusting for all significant variables, mosquito bite pressure and identification of Aedes mosquitoes were highly associated with self-reported frequency of recommended protective behaviours (AOR=2.07 and 1.98 respectively, p<0.001). Among all participants, males, less educated people and inhabitants from areas located in Languedoc-Roussillon were less likely to report protective behaviours than other participants. Among the cognitive variables, perceived exposure, perceived behavioural control and the feeling of worry remained significantly associated with practising a range of recommended behaviours against mosquitoes (table 3).

DISCUSSION

To the best of our knowledge, this is one of the first surveys conducted in continental Europe exploring public behaviours in response to perceived health threats associated with the recent colonisation of A albopictus among populations at risk of acquiring mosquito-borne diseases. One year following the first indigenous cases of dengue, this survey, which was conducted in the three Mediterranean regions of France, has allowed us to provide an estimate of the nature and scale of public health protective behaviours in avoiding mosquito bites and mosquito-borne diseases. Unsurprisingly, the frequency of the behaviours recommended by the public health authorities was found to vary considerably among different social groups and geographic areas. Residents in Southeastern departments of France such as the Alpes-Maritimes, Corsica and Var

Corporation Mass SD Mean SD Mean <t< th=""><th></th><th>1. Conse</th><th>I. Consequences</th><th>2. Timeline</th><th>i.</th><th>3. Person control</th><th>nal</th><th>4. Treatment control</th><th>nent</th><th>5. Under</th><th>5. Understanding</th><th>6. Worry</th><th></th><th>7. Exposure</th><th>sure</th><th>8. Vulne</th><th>8. Vulnerability</th><th>9. Severity</th><th>rity</th><th>10. Pro</th><th>10. Protection</th></t<>		1. Conse	I. Consequences	2. Timeline	i.	3. Person control	nal	4. Treatment control	nent	5. Under	5. Understanding	6. Worry		7. Exposure	sure	8. Vulne	8. Vulnerability	9. Severity	rity	10. Pro	10. Protection
Name SD Name Name Name SD Name Name SD Name Name SD Name Nam		(0-10 sc	ale)	(0−10 sc	ale)	(0-10 sc	(ale)	(0-10 sc	ale)	(0-10 sc	ale)	(0-10 s	ale)	(0–10 st	cale)	(0-10 s	cale)	(0-10 s	cale)	(0–7 sc	ale)
Haute Provence 6.59 (2.29) 6.37 (2.81) 6.58 (2.27) 6.89 (2.24) 5.52 (2.29) 6.39 (2.39) 4.87 (2.81) 6.55 (2.27) 6.89 (2.24) 5.24 (3.00) 4.09 (2.39) 3.09 (2.39) 4.33 (2.69) 6.37 (2.81) 6.55 (2.29) 6.37 (2.14) 5.72 (2.14) 5.72 (2.29) 5.24 (3.00) 4.09 (2.39) 3.09 (2.39) 4.33 (2.69) 6.05 (2.29) 7.77 (1.94) 7.24 (2.29) 6.88 (2.29) 6.37 (2.29) 6.30 (2.39) 4.39 (2.39) 6.39 (2.39) 7.77 (1.94) 7.24 (2.29) 6.89 (2.29) 6.37 (2.14) 5.59 (2.29) 6.29 (2.21) 6.89 (2.29) 6.30 (2.29) 6.3	Geographic area	Mean	SD	Mean	SD	Mean	SD	Mean	SD	Mean	SD	Mean	SD	Mean	SD	Mean	SD	Mean	SD	Mean	SD
Hautle Provence 6.59 (2.29) 6.37 (2.81) 6.55 (2.57) 6.83 (2.12) 5.24 (3.00) 4.09 (2.95) 3.09 (2.93) 4.33 (2.63) 6.05 (2.29) 6.07 (2.91) 7.77 (1.94) 7.20 (2.14) 5.72 (2.95) 6.83 (2.14) 5.73 (2.15) 6.83 (2.14) 5.73 (2.14) 6.62 (2.29) 6.84 (2.20) 6.86 (2.24) 6.86 (2.24) 6.86 (2.24) 6.86 (2.25) 6.25 (2.29) 6.89 (2.14) 6.25 (2.29) 6.89 (2.14) 6.85 (2.29) 6.89 (2.14) 6.85 (2.29) 6.89 (2.15) 6.80 (2.15) 6.80 (2.15) 6.80 (2.15) 6.89 (2.15) 6.	Corsica	7.33	(2.15)	6.33	(2.58)	7.28	(2.38)	7.28	(2.24)	5.52	(2.93)	5.29	(3.33)	4.87	(3.15)	5.42	(2.71)	7.27	(1.97)	2.15	(1.95
S Alpes 7.50 7.60 7.8	Alpes Haute Provence	6.59	(2.29)	6.37	(2.81)	6.55	(2.57)	6.83	(2.12)	5.24	(3.00)	4.09	(5.32)	3.09	(2.93)	4.33	(5.63)	90.9	(2:32)	0.79	(1.38)
Martitimes 7:62 (1.74) 6:62 (2.35) 7.11 (2.42) 6:86 (2.35) 6:17 (2.59) 5:59 (3.28) 6:17 (3.02) 6:50 (3.18) 6:02 (2.73) 7:02 (1.84) 2.29 (3.28) 6:17 (1.98) 6:74 (2.50) 7:33 (2.14) 7:24 (2.40) 5:59 (3.28) 6:11 (3.07) 3:82 (2.79) 5:05 (2.59) 6:77 (1.59) 6:56 (2.43) 6:86 (2.43) 6:89 (2.24) 6:99 (2.24) 6:99 (2	Hautes Alpes	7.50	(2.03)	6.93	(2.91)	7.77	(1.94)	7.20	(2.14)	5.73	(2.72)	4.03	(3.02)	2.29	(2.41)	4.03	(3.04)	6.47	(2.11)	0.91	(1.40)
Fig. 6.14 (1.98) 6.74 (2.50) 6.56 (2.48) 6.87 (2.49) 6.59 (3.24) 6.59 (3.29) 6.51 (3.07) 3.82 (2.79) 6.50 (2.59) 7.27 (1.99) 1.08 (3.29) 6.50 (2.29) 6	Alpes Maritimes	7.62	(1.74)	6.62	(2.35)	7.11	(2.42)	98.9	(2.35)	6.17	(2.59)	5.25	(3.02)	2.60	(3.18)	6.02	(2.73)	7.02	(1.84)	2.29	(1.87)
Bouches du Rhône 7.43 (2.02) 6.56 (2.61) 6.86 (2.89) (2.77) 5.06 (2.79) 5.05 (2.79) 5.05 (2.79) 5.05 (2.79) 5.05 (2.79) 5.05 (2.79) 5.06 (2.79) 5.06 (2.79) 7.27 (1.89) 1.44 (1.64) 4.66 (3.03) 3.65 (2.81) 5.06 (2.19) 7.11 (1.64) 4.58 (2.46) 3.21 (3.34) 2.32 (2.16) 3.42 (2.27) 7.05 (1.79) 6.68 (2.11) (2.64) 4.58 (2.46) 3.21 (3.34) 2.32 (2.16) 3.42 (2.27) 7.05 (1.79) 6.68 (2.11) (1.64) 4.58 (2.46) 3.24 (2.78) 4.49 (2.89) 4.75 4.81 4.58 4.29 4.49 4.59 4.59 4.49 4.59 4.59 4.49 4.59 4.59 4.49 4.59 4.59 4.59 4.49 4.59 4.59 4.49<	Aude	7.17	(1.98)	6.74	(5.50)	7.33	(2.14)	7.24	(5.40)	5.59	(3.28)	4.84	(3.40)	4.12	(2.82)	5.14	(5.85)	6.77	(1.70)	1.08	(1.6)
Gard 7.22 (1.79) 6.55 (2.28) (6.89) (2.33) 6.50 (2.71) 6.56 (2.49) 7.10 (2.44) 7.23 (2.79) 3.59 (2.81) 5.00 (2.81) 5.00 (2.81) 5.00 (2.81) 5.00 (2.81) 5.00 (2.81) 5.00 (2.81) 5.00 (2.81) 6.00 (2.81) 6.00 (2.81) 6.00 (2.81) 6.00 (2.81) 6.00 (2.81) 6.00 (2.81) 6.00 (2.81) 6.00 (2.81) 6.00 (2.81) 6.00 (2.81) 6.00 (2.81) 6.00 (2.81) 6.00 (2.81) 6.00 (2.81) 6.00 (2.81) 6.00 (2.81) 6.00 (2.81) 6.00 (2.81) 6.00 6.88 (1.92) 1.00 1.10 1.10 1.10 1.10 1.10 1.10 1.10 1.10 1.10 1.10 1.10 1.10 1.10 1.10 1.10 1.10 1.10 1.10	Bouches du Rhône	7.43	(2.02)	92.9	(2.61)	98.9	(5.48)	6.87	(2.17)	5.56	(2.79)	5.11	(3.07)	3.82	(5.79)	5.05	(5.59)	7.27	(1.93)	1.44	(1.6
Hérault 6.98 (2.19) 6.56 (2.43) 7.10 (2.48) 7.23 (2.14) 5.50 (2.67) 4.46 (2.78) 3.59 (2.89) 4.73 (2.82) 6.68 (2.11) 0.95 (1.72) 0.63 (1.72) 0.63 (1.72) 0.63 (1.72) 0.63 (1.72) 0.63 (1.72) 0.63 (1.72) 0.63 (1.72) 0.64 (1.72	Gard	7.22	(1.79)	6.55	(2.28)	6.89	(5.38)	6.58	(2.53)	5.03	(3.13)	4.66	(3.03)	3.65	(2.81)	2.00	(2.61)	7.15	(1.59)	1.69	(1.8
Lozère 7.42 (1.87) 6.47 (2.32) 6.16 (1.57) 7.11 (1.64) 4.58 (2.46) 3.21 (3.34) 2.32 (2.16) 3.42 (2.27) 7.05 (1.72) 0.63 (1.32) (1.32) Pyrénées Orientales 7.19 (1.56) 6.27 (2.59) 7.21 (2.09) 7.15 (1.96) 5.65 (2.65) 4.49 (2.94) 3.95 (3.37) 4.81 (2.60) 6.88 (1.92) 1.00 (1.55) (1.96) 6.89 (2.17) 7.40 (2.39) 7.06 (2.36) 5.59 (2.94) 3.95 (3.37) 4.81 (2.60) 6.88 (1.92) 1.00 (1.55) (1.95) (1.96) 6.89 (2.01) 1.91 (1.96) 6.99 (2.01) 1.91 (1.96)	Hérault	86.9	(2.19)	92.9	(2.43)	7.10	(2.48)	7.23	(2.14)	5.50	(2.67)	4.46	(2.78)	3.59	(5.83)	4.73	(2.82)	89.9	(2.11)	0.95	(1.4
Pyrénées Orientales 7.19 (1.76) 6.27 (2.59) 7.21 (2.09) 7.15 (1.96) 5.65 (2.65) 4.49 (2.94) 3.95 (3.37) 4.81 (2.60) 6.88 (1.92) 1.00 (1.5 (1.92) 1.00 (1.5 (1.92) 1.00 (1.5 (1.92) 1.00 (1	Lozère	7.42	(1.87)	6.47	(2:32)	6.16	(1.57)	7.11	(1.64)	4.58	(2.46)	3.21	(3.34)	2.32	(5.16)	3.42	(2.27)	7.05	(1.72)	0.63	(1.3
Var 7:62 (1.91) 6.69 (2.47) 7.40 (2.39) 7.06 (2.36) 5.59 (2.94) 5.06 (3.38) 4.55 (3.30) 5.41 (2.82) 7.45 (1.78) 1.91 (1.9 (1.94) (1.78) 1.91 (1.94) (1.78) Vaucluse 7.32 (2.17) 6.38 (2.62) 7.36 (2.39) 7.01 (2.24) 5.56 (2.85) 4.89 (3.15) 4.13 (3.07) 5.10 (2.72) 7.07 (1.94) 1.49 (1.78) 1.95 (1.94) 1.94 (1.78) 1.91 (1.94) 1.94 (1.78) 1.91 (1.94) 1.94 (1.94	Pyrénées Orientales	7.19	(1.76)	6.27	(5.59)	7.21	(5.09)	7.15	(1.96)	5.65	(2.65)	4.49	(5.94)	3.95	(3.37)	4.81	(5.60)	6.88	(1.92)	1.00	(1.5
Vaucluse 7.32 (2.17) 6.38 (2.28) 6.90 (2.10) 5.55 (2.86) 4.57 (3.19) 3.10 (2.60) 4.43 (2.50) 6.39 (2.01) 1.35 (1.5 Total 7.33 (2.02) 6.51 (2.52) 7.12 (2.39) 7.01 (2.24) 5.56 (2.85) 4.89 (3.15) 4.13 (3.07) 5.10 (2.72) 7.07 (1.94) 1.49 (1.7 Fvalue 1.56 0.38 1.51 1.07 11.25 2.23 9.94 4.59 2.99 1.053 p Value 0.304 0.304 0.001 0.001 0.000 0.001 0.001 1, How much do mosquito-borne diseases affect the quality of life of infected people? 2, How much do you think treatment can help with mosquito-borne diseases? 3, How well do you think treatment can help with mosquito-borne diseases? 5, How well do you think you understand mosquito-borne	Var	7.62	(1.91)	69.9	(2.47)	7.40	(5.33)	90.7	(5.36)	5.59	(2.94)	90.5	(3.38)	4.55	(3.30)	5.41	(2.82)	7.45	(1.78)	1.91	(1.9
Total 7.33 (2.02) 6.51 (2.52) 7.12 (2.39) 7.01 (2.24) 5.56 (2.85) 4.89 (3.15) 4.13 (3.07) 5.10 (2.72) 7.07 (1.94) 1.49 (1.7 F-value 1.56 0.38 1.51 0.00 2.99 10.53 10.53 10.53 10.53 10.53 10.50 10.50 2.39 10.53 10.53 10.53 10.53 10.53 10.53 10.53 10.53 10.53 10.53 10.54 10.40 much do mosquito-borne diseases affect the quality of life of infected people? 2, How more diseases? 5, How well do you think you have over risk of mosquito-borne diseases? 4, How much do you think treatment can help with mosquito-borne diseases? 5, How well do you think you understand mosquito-borne	Vaucluse	7.32	(2.17)	6.38	(2.62)	7.36	(2.38)	06.9	(2.10)	5.55	(2.86)	4.57	(3.19)	3.10	(5.60)	4.43	(5.50)	6.99	(2.01)	1.35	(1.69)
F-value 1.56 0.38 1.51 1.07 11.25 2.23 9.94 4.59 2.99 10.53 10.53 10.54 0.000 2.000 2.000 10.500 2.000 10.000 2.000 10.000 2.0000 2.00000 2.0000 2.0000 2.0000 2.0000 2.0000 2.0000 2.0000 2.0000 2.00000 2.0000 2.0000 2.0000 2.0000 2.0000 2.0000 2.0000 2.0000 2.00000 2.0000 2.0000 2.0000 2.0000 2.0000 2.0000 2.0000 2.0000 2.00000 2.0000 2.0000 2.0000 2.0000 2.0000 2.0000 2.0000 2.0000 2.00000 2.0000 2.0000 2.0000 2.0000 2.0000 2.0000 2.0000 2.0000 2.00000 2.0000	Total	7.33	(2.02)	6.51	(2.52)	7.12	(5.33)	7.01	(2.24)	5.56	(2.85)	4.89	(3.15)	4.13	(3.07)	5.10	(2.72)	7.07	(1.94)	1.49	(1.76)
p value 0.105 0.964 0.122 0.381 0.247 0.011 0.000 0.00	F-value	1.56		0.38		1.51		1.07		11.25		2.23		9.94		4.59		5.99		10.53	
1. How much do mosquito-borne diseases affect the quality of life of infected people? 2, How long do you think mosquito-borne diseases? 3, How much personal control do you think treatment can help with mosquito-borne diseases? 5, How well do you think you understand mosquito-borne	p Value	0.105		0.964		0.122		0.381		0.247		0.011		0.000		0.000	*	0.001		0.000	
think you have over risk of mosquito-borne diseases? 4, How much do you think treatment can help with mosquito-bome diseases? 5, How well do you think you understand mosquito-borne	1, How much do mo	osquito-bo	rne disea	ses affec	t the qua	lity of life	e of infe	cted peo	ole? 2, F	How long	do you th	nink most	uito-bor	ne disea	se would	last? 3,	How mu	sued yor	onal con	trol do y	no
	think you have over	risk of m	osquito-bc	orne dise	ases? 4,	How mr	ich do yc	ou think t	reatmen	t can hel	p with mo	squito-bo	ome dise	ases? 5	, How we	all do yo	u think y	on under	rstand m	osduito-	porne

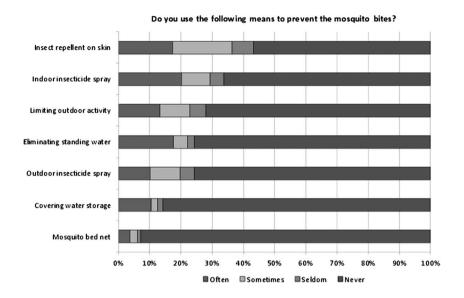
were significantly more likely to practise protective behaviours than residents in the Northern and Western departments of the country. This survey has also allowed us to identify a range of underlying factors leading to protective behaviours, those of which should be further examined and considered in the development and implementation of future large-scale mosquito-borne disease prevention programmes.

As discussed above, nearly all of the social and cognitive factors were significantly associated with selfreported frequency of protective behaviours aimed at reducing the risk of mosquito bites. In addition, previous studies analysing public responses to emerging infectious diseases demonstrate that these social and cognitive factors have consistently been found to influence health protective behaviours. 17-19 These factors were all highly intercorrelated, and a simultaneous multiple regression analysis demonstrated that a small number of factors proved to have a direct influence on health protective behaviours in the context of progressive colonisation in these regions by A albopictus. First, independent of personal experience with mosquito bites, it was found that people living in regions where Aedes mosquitoes are generally absent were less likely to perform a range of protective behaviours. Second, there is a social gradient in the behavioural response to the threat of mosquito-borne diseases; males and less advantaged participants were found to be significantly less likely to practice protective behaviours in avoiding mosquito bites. Third, the frequency of protective behaviours appears to vary as a function of both the perceived exposure to mosquitoes in general and more specifically to the Aedes mosquito. These three findings merit further discussion as each may have important implications on future prevention and control strategies related to mosquito-borne diseases.

The first finding regarding geographic location may be attributed to the fact that populations residing in these areas are objectively much less exposed to Aedes mosquitoes. Overall, with the noticeable exception of the area surrounding Marseille (~1 995 000 inhabitants) where the vector is more abundant, visual observations of Aedes mosquitoes reported by respondents fit relatively well with entomological data collected a few months prior by vector surveillance systems and on a variety of mosquito traps demonstrating the presence or absence of Aedes mosquitoes.²⁰ In line with previous empirical works, the geographic proximity of infectious diseases vectors appears to play a crucial role in the perceptions and behaviours related to an emerging health threat. 12 21 22 Thus, the relative absence of Aedes mosquitoes in these areas might contribute to a less immediate and personal perceived health threat with respect to the spread of Aedes mosquitoes.

The second finding regarding the effects of sociodemographic variables on protective behaviours were strongly congruent with existing literature in the field of health promotion and on the prevention of emerging infectious diseases. Women were found to be more likely

Figure 3 Self-reported protective behaviours aimed at reducing mosquito bites (%).



	Univariate models		Multivariate model	
Factors	Unadjusted OR	p Value	Adjusted OR	p Value
Geographic area				
Alpes de Haute Provence	0.49 (0.26 to 0.92)	0.013	0.54 (0.29 to 1.01)	0.054
Alpes Martimes	2.61 (1.76 to 3.85)	0.000	1.08 (0.76 to 1.53)	0.659
Aude	0.66 (0.38 to 1.14)	0.063	0.60 (0.36 to 0.98)	0.045
Corsica	2.25 (1.30 to 3.90)	0.000	1.30 (0.79 to 2.15)	0.289
Hérault	0.63 (0.41 to 0.96)	0.003	0.63 (0.44 to 0.89)	0.010
Pyrénées Orientales	0.66 (0.38 to 1.14)	0.059	0.56 (0.34 to 0.93)	0.025
Var	1.80 (1.18 to 2.73)	0.005	1.119 (0.78 to 1.59)	0.534
Bouches du Rhône	Referent		Referent	
Gender				
Male	0.52 (0.43 to 0.63)	0.000	0.65 (0.52 to 0.80)	0.000
Female	Referent		Referent	
Age group				
18–34	1.51 (1.10 to 2.07)	0.011	0.82 (0.57 to 1.17)	0.284
35–49	1.80 (1.38 to 2.34)	0.000	1.20 (0.89 to 1.61)	0.215
50–64	1.79 (1.41 to 2.28)	0.000	1.44 (1.11 to 1.88)	0.005
65 and older	Referent		Referent	
Education				
Primary school	0.62 (0.44 to 0.88)	0.008	0.61 (0.43 to 0.85)	0.004
Some secondary school	0.66 (0.51 to 0.85)	0.001	0.69 (0.53 to 0.90)	0.007
Completed high school	0.76 (0.59 to 0.96)	0.027	0.72 (0.55 to 0.94)	0.016
Some college and higher	Referent		Referent	
Observation of Aedes				
Yes	4.18 (3.26 to 5.38)	0.000	1.98 (1.45 to 2.71)	0.000
No/not sure	Referent		Referent	
Frequency of mosquito bites	2.57 (2.31 to 2.86)	0.000	2.07 (1.84 to 2.32)	0.000
Perceptions of the threat	- (,	
Perceived cause	1.61 (1.28 to 2.02)	0.000	1.28 (0.97 to 1.68)	0.072
Perceived symptoms	1.04 (0.99 to 1.09)	0.062	0.98 (0.93 to 1.03)	0.500
Perceived consequences	1.10 (1.04 to 1.15)	0.000	0.99 (0.92 to 1.06)	0.836
Perceived timeline	1.05 (1.00 to 1.09)	0.030	0.99 (0.95 to 1.05)	0.929
Perceived behavioural control	1.08 (1.03 to 1.12)	0.000	1.07 (1.02 to 1.12)	0.005
Perceived treatment control	1.04 (0.99 to 1.08)	0.092	1.01 (0.96 to 1.06)	0.637
Feeling of worry	1.16 (1.13 to 1.20)	0.000	1.11 (1.06 to 1.15)	0.000
Perceived exposure	1.24 (1.19 to 1.28)	0.000	1.07 (1.02 to 1.12)	0.005
Perceived vulnerability	1.16 (1.12 to 1.21)	0.000	0.97 (0.93 to 1.02)	0.318
Perceived severity	1.13 (1.07 to 1.19)	0.000	1.02 (0.95 to 1.09)	0.564

to take protective actions aimed at reducing the risk of mosquito bites and infection related to the spread of Aedes mosquitoes. This is not surprising as the 'gender gap' is one of the most documented phenomena of social and cultural influences in the field of public health.²³ ²⁴ Similarly, the level of formal education was significantly associated with the adoption of control and prevention measures, which may contribute to the development and maintenance of future novel socioeconomic inequalities in health. This corresponds with the growing public health evidence that the differences in the social pattern of health behaviours are a main cause of social gradients in most developed countries.²⁵ ²⁶

The third finding reveals that the perceived exposure to the threat plays a considerable role in the adoption of protective behaviours. After adjusting for other variables, self-reported protective behaviours were found to be directly and strongly influenced by participants' previous experiences with mosquitoes (being bitten, observing Aedes mosquitoes in the immediate environment). This suggests that the identification of Aedes mosquitoes may play a role in motivating people to engage in protective health behaviours, thus reducing risk of infection. From a psychological perspective, this finding can be interpreted as an effect of stimulus vividness on risk perception. There is growing evidence that vividness with which health threats can be imagined and mentally represented constitutes one of the most important determinants of actual behaviour change.²⁷ ²⁸ Therefore, one can deduce that the vividness of the health threat mediates, at least in part, the relationship between the participants' visual detection of Aedes mosquitoes in their immediate environment and their behavioural reaction to the risk of mosquito-borne diseases.

To conclude, we believe that these findings hold important implications for the prevention of mosquitoborne diseases. Motivating individuals to modify their behaviours is generally very difficult; therefore, it is important to determine the variables that can help to activate a range of health protective behaviours in order to reduce health risks. ²⁹ ³⁰ The periodic assessment of perceptions and behaviours related to mosquito-borne diseases may play an important role in the design and implementation of future prevention programmes by providing useful information about individuals and subgroups that are most likely to benefit from conventional health communication campaigns.³¹ However, as perceived exposure to the threat was found to be one of the most critical factors in promoting protective behaviours, future interventions should be targeted at altering these perceptions in order to ultimately promote significant behavioural changes among populations at risk of mosquito-borne diseases. Perhaps more interestingly, future research should examine the efficacy of interventions aimed at modifying the perceived exposure to the vector. Notably, a large distribution of inexpensive mosquito traps can provide to the population at risk of mosquito-borne diseases a more visible and thus personal indication of threat and exposure to Aedes mosquitoes.³² Intervention research is now needed to determine whether these instruments may be effective in improving the quality and quantity of health protective behaviours practised by individuals residing in areas currently colonised by Aedes mosquitoes.

Acknowledgements We are grateful to Pr Catherine Leport and to Dr Bernadette Murgue for her support of this research.

Contributors (1) JR, NV and DB conceived the idea of the study and were responsible for the design of the study. COB and KK were responsible for undertaking the data analysis and produced the tables and graphs. JR provided input into the data analysis. (2) The initial draft of the manuscript was prepared by JR, KC and PH and then circulated repeatedly among all authors for critical revision. JR, COB and KC contributed to the interpretation of the results. JR was the PI and lead writer. NV and DB were coinvestigators and responsible for the qualitative part of the study. (3) All authors helped to plan the study, evolve analysis plans, interpret data and critically revise successive drafts of the manuscript.

Funding This work was supported by the French National Institute of Prevention and Health Education (INPES) grant number 041/11-DAS, and the IMMI—French Institute of Microbiology and Infectious Diseases (IMMI).

Competing interests None.

Ethics approval Commission Nationale 'Informatique et Liberté'.

Provenance and peer review Not commissioned; externally peer reviewed.

Data sharing statement Data are available from the corresponding author upon request.

REFERENCES

- Mitchell CJ. Geographic spread of Aedes albopictus and potential for involvement in arbovirus cycles in the Mediterranean basin. J Vector Ecol 1995:20:44–58.
- Delaunay P, Jeannin C, Schaffner F, et al. News on the presence of the tiger mosquito Aedes albopictus in metropolitan France. Arch Pediatr 2009;16(Suppl 2):S66–71.
- Gubler DJ, Kuno G, eds. Dengue and dengue hemorrhagic fever. London: CAB International, 1997.
- La Ruche G, Souarès Y, Armengaud A, et al. First two autochthonous dengue virus infections in metropolitan France, September 2010. Euro Surveill 2010;15:19676. http://www.eurosurveillance.org/ ViewArticle.aspx?ArticleId=19676 (accessed 21 November 2012).
- Gould EA, Gallian P, de Lamballerie X, et al. First cases of autochthonous dengue fever and chikungunya fever in France: from bad dream to reality! Clin Microbiol Infect 2010;16:1702–4.
- 6. WHO. Global strategic framework for integrated vector management. Geneva: World Health Organization, 2004.
- Gubler DJ, Clark GG. Community-based integrated control of Aedes aegypti: a brief overview of current programs. Am J Tropical Med Hygiene 1994;50(Suppl):50–60.
- Reiter P, Lathrop S, Bunning M, et al. Texas lifestyle limits transmission of dengue virus. Emerg Infect Dis 2003;9:86–9.
- Spiegel J, Bennett S, Hattersley L, et al. Barriers and bridges to prevention and control of dengue: the need for a social–ecological approach. EcoHealth 2005;2:273–90.
- Gujral IB, Zielinski-Gutierrez EC, LeBailly A, et al. Behavioral risks for West Nile virus diseases, northern Colorado, 2003. Emerg Infect Dis 2007;13:419–25.
- Guha-Sapir D, Schimmer B. Dengue fever: new paradigms for a changing epidemiology. Emerg Themes Epidemiol 2005;2:1–10.
- Zielinski-Gutierrez EC, Hayden MH. A model for defining West Nile virus risk Pprception based on ecology and proximity. *EcoHealth* 2006;3:28–34.
- Vernazza N, Bley D, Raude J. Comment les professionnels de santé confrontés à l'émergence de nouvelles arboviroses gèrent l'interface santé/environnement. SHS Web of Conferences. In press 2012.
- Broadbent E, Petrie KJ, Main J, et al. The brief illness perception questionnaire (B-IPQ). J Psychosom Res 2006;60:631–7.
- Weinstein ND, Kwitel A, McCaul KD, et al. Risk perceptions: assessment and relationship to influenza vaccination. Health Psychol 2007;26:146–51.

- Dorland's illustrated medical dictionary. 30th edn. Philadelphia: Saunders, 2003.
- Gochman DS, eds. Handbook of health behavior research I: personal and social determinants. New York: Plenum Press, 1997.
- Petrie KJ, Weinman AW, eds. Perceptions of health & illness. Amsterdam: Harwood Academic Publishers, 1997.
- Raude J, Setbon M. The role of environmental and individual factors in the social epidemiology of chikungunya disease on Mayotte Island. *Health Place* 2009;15:659–69.
- European Center for Disease Control. Exotic mosquitoes: distribution map, March 2012. http://ecdc.europa.eu/en/activities/ diseaseprogrammes/emerging_and_vector_borne_diseases/Pages/ VBORNET_maps.aspx (accessed 21 November 2012).
- Woods J, Ten Eyck TA, Kaplowitz SA, et al. Terrorism risk perceptions and proximity to primary terrorist targets: how close is too close? Res Human Ecol 2008;15:63–70.
- Rudisill C, Costa-Font J, Mossialos E. Behavioral adjustment to avian flu in Europe during spring 2006: the roles of knowledge and proximity to risk. Soc Sci Med 2012;75:1362–71.
- 23. Verbrugge LM. Gender and health: an update on hypotheses and evidence. *J Health Soc Behav* 1985;26:156–82.

- 24. Byrnes JP, Miller DC, Schafer WD. Gender differences in risk taking: a meta-analysis. *Psychol Bull* 1999;125:367–83.
- Schroeder SA. We can do better—improving the health of the American people. N Engl J Med 2007;357:1221–8.
- Stringhini S, Sabia S, Shipley M, et al. Association of socioeconomic position with health behaviors and mortality. JAMA 2010;303:1159–66.
- Irish Findley L. Effects of stimulus vividness, mood, and mental imagery vividness on risk perception. Thesis (PhD). Boston University, 1993.
- Loewenstein GF, Weber EU, Hsee CK, et al. Risk as feelings. Psychol Bull 2001;127:267–86.
- 29. Hornik RC, ed. *Public health communication: evidence for behavior change.* Mahwah: Routledge, 2002.
- Glanz K, Rimer BK, Viswanath K, eds. Health behavior and health education: theory, research, and practice. 4th edn. San Francisco: Jossey-Bass, 2008.
- Noar ŚM, Benac CN, Harris MS. Does tailoring matter? Meta-analytic review of tailored print health behavior change interventions. *Psychol Bull* 2007;133:673–93.
- 32. Prior L, Wood F, Gray J, et al. Making risk visible: the role of images in the assessment of (cancer) genetic risk. Health Risk Soc 2002;4:241–58.



Public perceptions and behaviours related to the risk of infection with Aedes mosquito-borne diseases: a cross-sectional study in Southeastern France

Jocelyn Raude, Kimberly Chinfatt, Peiching Huang, et al.

BMJ Open 2012 2:

doi: 10.1136/bmjopen-2012-002094

Updated information and services can be found at:

http://bmjopen.bmj.com/content/2/6/e002094.full.html

These include:

References This article cites 22 articles

http://bmjopen.bmj.com/content/2/6/e002094.full.html#ref-list-1

Open Access This is an open-access article distributed under the terms of the

Creative Commons Attribution Non-commercial License, which permits use, distribution, and reproduction in any medium, provided the original work is properly cited, the use is non commercial and is otherwise in

compliance with the license. See:

http://creativecommons.org/licenses/by-nc/2.0/ and http://creativecommons.org/licenses/by-nc/2.0/legalcode.

Email alerting service

Receive free email alerts when new articles cite this article. Sign up in

the box at the top right corner of the online article.

Topic Collections

Articles on similar topics can be found in the following collections

Health policy (64 articles) Infectious diseases (90 articles) Public health (231 articles) Sociology (23 articles)

To request permissions go to: http://group.bmj.com/group/rights-licensing/permissions

To order reprints go to: http://journals.bmj.com/cgi/reprintform

To subscribe to BMJ go to: http://group.bmj.com/subscribe/

Notes

To request permissions go to: http://group.bmj.com/group/rights-licensing/permissions

To order reprints go to: http://journals.bmj.com/cgi/reprintform

To subscribe to BMJ go to: http://group.bmj.com/subscribe/