

Convex Super-Resolution Detection of Lines in Images

Kévin Polisano, Laurent Condat, Marianne Clausel, Valérie Perrier

▶ To cite this version:

Kévin Polisano, Laurent Condat, Marianne Clausel, Valérie Perrier. Convex Super-Resolution Detection of Lines in Images. EUSIPCO 2016 - 24th European Signal Processing Conference, Aug 2016, Budapest, Hungary. pp.336-340, 10.1109/EUSIPCO.2016.7760265. hal-01281979v2

HAL Id: hal-01281979 https://hal.science/hal-01281979v2

Submitted on 17 Jun 2016

HAL is a multi-disciplinary open access archive for the deposit and dissemination of scientific research documents, whether they are published or not. The documents may come from teaching and research institutions in France or abroad, or from public or private research centers.

L'archive ouverte pluridisciplinaire **HAL**, est destinée au dépôt et à la diffusion de documents scientifiques de niveau recherche, publiés ou non, émanant des établissements d'enseignement et de recherche français ou étrangers, des laboratoires publics ou privés.

Convex Super-Resolution Detection of Lines in Images

Kévin Polisano*, Laurent Condat[†], Marianne Clausel* and Valérie Perrier*

*Univ. Grenoble Alpes, Laboratoire Jean Kuntzmann, F-38000, Grenoble, France Email: Kevin.Polisano@imag.fr

†Univ. Grenoble Alpes, GIPSA-lab, F-38000, Grenoble, France Email: Laurent.Condat@gipsa-lab.grenoble-inp.fr

Abstract—In this paper, we present a new convex formulation for the problem of recovering lines in degraded images. Following the recent paradigm of super-resolution, we formulate a dedicated atomic norm penalty and we solve this optimization problem by means of a primal-dual algorithm. This parsimonious model enables the reconstruction of lines from lowpass measurements, even in presence of a large amount of noise or blur. Furthermore, a Prony method performed on rows and columns of the restored image, provides a spectral estimation of the line parameters, with subpixel accuracy.

I. INTRODUCTION

Many restoration or reconstruction imaging problems are ill-posed and must be regularized. So, they can be formulated as convex optimization problems formed by the combination of a data fidelity term with a norm-based regularizer. Typically, given the data $y = Ax^{\sharp} + \varepsilon$, for some unknown image x to estimate, known observation operator A and some noise ε , one aims at solving a problem like

Find
$$\tilde{x} \in \underset{x}{\operatorname{arg\,min}} \frac{1}{2} ||Ax - y||^2 + \lambda R(x),$$
 (1)

where λ controls the tradeoff between data fidelity and regularization and R is a convex functional, which favors some notion of low complexity. We place ourselves in the general framework of atomic norm minimization [1]: the sought-after image x is supposed to be a sparse positive combination of the elements, called atoms and of unit norm, of an infinite dictionary A, indexed by continuously varying parameters. Then, R is chosen as the atomic norm $||x||_{\mathcal{A}}$ of the image x, which is simply the sum of the coefficients, when the image is expressed in terms of the atoms. Indeed, by choosing the atoms as the kind of elements we want to promote in images, we can estimate them from degraded measurements in a robust way, even with infinite precision when there is no noise. Methods achieving this goal are qualified as *super-resolution* methods, because they uncover fine scale information, which was lost in the data, beyond the Rayleigh or Nyquist resolution limit of the acquisition system [2], [3]. In this paper, we consider the new setting, where the atoms are lines. This approach will provide a very high accuracy for the lines estimation, where the Hough and the Radon transforms fail, due to their discrete nature. Our motivation stems from the frequent presence in biomedical images, e.g. in microscopy, of elongated structures

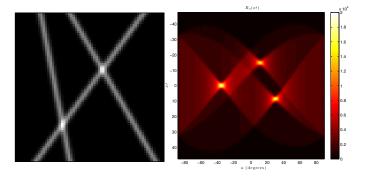


Fig. 1: The image b^{\sharp} of three blurred lines with $\kappa = 1$ (on the left) and the Radon transform of b^{\sharp} (on the right)

like filaments, neurons, veins, which are deteriorated when reconstructed with classical penalties.

II. AN IMAGE MODEL OF BLURRED LINES

Our aim is to restore a blurred image b^{\sharp} containing lines, and to estimate the parameters—angle, offset, amplitude—of the lines, given degraded data y. In this section, we formulate what we precisely mean by an image containing lines. In short, b^{\sharp} is a sum of perfect lines, which have been blurred and then sampled. Both processes are detailed in the following.

A. The Ideal Continuous Model and the Objectives

We place ourselves in the quotient space $\mathbb{P} = \mathbb{R}/(W\mathbb{Z}) \times \mathbb{R}$, corresponding to the 2-D plane with horizontal W-periodicity, for some integer $W \geq 1$. To simplify the notations, we suppose that W is odd and we set M = (W-1)/2.

A line of infinite length, with angle $\theta \in (-\pi/2, \pi/2]$ with respect to verticality, amplitude $\alpha > 0$, and offset $\gamma \in \mathbb{R}$ from the origin, is defined as the distribution

$$(t_1, t_2) \in \mathbb{P} \mapsto \alpha \delta(\cos \theta \, t_1 + \sin \theta \, t_2 + \gamma),$$
 (2)

where δ is the Dirac distribution. We define the distribution x^{\sharp} , which is a sum of K different such perfect lines, for some integer $K \geq 1$, as

$$x^{\sharp}: (t_1, t_2) \in \mathbb{P} \mapsto \sum_{k=1}^{K} \alpha_k \delta(\cos \theta_k t_1 + \sin \theta_k t_2 + \gamma_k).$$
 (3)

In this paper, to simplify the discussion, we suppose that the lines are rather vertical; that is, $\theta_k \in (-\pi/4, \pi/4]$, for every $k = 1, \dots, K$.

Since the ideal model x^{\sharp} is made up of Diracs, the horizontal Fourier transform $\hat{x}^{\sharp} = \mathcal{F}_1 x^{\sharp}$, is composed of a sum of exponentials. Our goal will be to reconstruct \hat{x}^{\sharp} through a known degradation operator \mathbf{A} and some noise, which is an illposed problem, by a super-resolution method. Then, spectral estimation of these exponentials will allow us to recover the line parameters. Let us first characterize the blur operator \mathbf{A} .

B. A Blur Model for an Exact Sampling Process

The image observed b^{\sharp} of size $W \times H$ is obtained by the convolution of the distribution x^{\sharp} with a blur function ϕ , following by a sampling with unit step:

$$b^{\sharp}[n_1, n_2] = (x^{\sharp} * \phi)(n_1, n_2),$$

$$\forall n_1 = 0, \dots, W - 1, \quad n_2 = 0, \dots, H - 1,$$
 (4)

We also consider that the point spread function ϕ is separable, that is the function $x^{\sharp} * \phi$ can be obtained by a first horizontal convolution with φ_1 and then a second vertical convolution with φ_2 . Formally, $x^{\sharp} * \phi = (x^{\sharp} * \phi_1) * \phi_2$ with $\phi_1(t_1, t_2) = \varphi_1(t_1)\delta(t_2)$ and $\phi_2(t_1, t_2) = \delta(t_1)\varphi_2(t_2)$.

In order to avoid any approximation passing from continuous to discrete formulation, we assume that ϕ has the following properties:

- the function $\varphi_1 \in L^1(0,W)$ is W-periodic, bounded, such that $\int_0^W \varphi_1 = 1$, and bandlimited; that is, its Fourier coefficients $(1/W) \int_0^W \varphi_1(t_1) e^{-j2\pi m t_1/W} dt_1$ are zero for every $m \in \mathbb{Z}$ with $|m| \geq (W+1)/2 = M+1$. The discrete filter $g[n] = \varphi_1(n)$, with these assumptions on φ_1 , has discrete Fourier coefficients which correspond to Fourier coefficients of φ_1 .
- $\varphi_2 \in L^1(\mathbb{R})$, with $\int_{\mathbb{R}} \varphi_2 = 1$. In addition, the discrete filter $(h[n] = (\varphi_2 * \operatorname{sinc})(n))_{n \in \mathbb{Z}}$, where $\operatorname{sinc}(t_2) = \operatorname{sin}(\pi t_2)/(\pi t_2)$, has compact support of length 2S+1, for some $S \in \mathbb{N}$, i.e. h[n] = 0 if $|n| \geq S+1$. Note that this assumption is not restrictive, and that if φ_2 is bandlimited, we simply have $h[n] = \varphi_2(n)$.

So, after the first horizontal convolution, we obtain the func-

$$x^{\sharp} * \phi_1 : (t_1, t_2) \mapsto \sum_{k=1}^K \frac{\alpha_k}{\cos \theta_k} \varphi_1 \Big(t_1 + \tan \theta_k \, t_2 + \frac{\gamma_k}{\cos \theta_k} \Big). \tag{5}$$

Let us define u^{\sharp} by sampling the function $x^{\sharp} * \phi_1$ with unit step $u^{\sharp}[n_1,n_2] = (x^{\sharp} * \phi_1)(n_1,n_2), \ \forall n_1 = 0,\ldots,W-1,$ $n_2 = -S,\ldots,H-1+S.$ With the above assumptions, we can express b^{\sharp} from u^{\sharp} using a discrete vertical convolution with the filter $h: \forall n_1 = 0,\ldots,W-1,\ n_2 = 0,\ldots,H-1,$

$$b^{\sharp}[n_1, n_2] = \sum_{p=-S}^{S} u^{\sharp}[n_1, n_2 - p]h[p]. \tag{6}$$

Altogether, we have completely and exactly characterized the sampling process, which involves a continuous blur, using

the discrete and finite filters $(g[n])_{n=0}^{W-1}$ and $(h[n])_{n=-S}^{S}$. We insist on the fact that no discrete approximation is made during this sampling process, due to the assumptions. An example of three blurred lines is depicted on Fig. 1, with the normalized filter h approximating a Gaussian function of variance κ , on the compact set [-S,S] with $S=\lceil 4\kappa \rceil-1$, and $g=\lceil \mathbf{0}_{M-S},h,\mathbf{0}_{M-S} \rceil$.

C. Toward an Inverse Problem in Fourier Domain

Let us further characterize the image b^{\sharp} in Fourier domain. We consider the image \hat{u}^{\sharp} obtained by applying the 1-D Discrete Fourier Transform (DFT) on every row of u^{\sharp} :

$$\hat{u}^{\sharp}[m, n_2] = \frac{1}{W} \sum_{n_1=0}^{W-1} u^{\sharp}[n_1, n_2] e^{-j2\pi m n_1/W},$$

$$\forall m = -M, \dots, M, \ n_2 \in \mathbb{Z}. \tag{7}$$

which coincide with the exact Fourier coefficients of the function $t_1\mapsto u(t_1,n_2)$. Consequently, from (5) and the computation of $\hat{u}^{\sharp}[m,n_2]=\frac{1}{W}\int_0^W u^{\sharp}(t_1,n_2)e^{-j2\pi mt_1/W}dt_1$, we obtain

$$\hat{u}^{\sharp}[m, n_2] = \hat{g}[m]\hat{x}^{\sharp}[m, n_2], \forall m = -M, \dots, M, \ n_2 \in \mathbb{Z},$$

$$\hat{x}^{\sharp}[m, n_2] = \sum_{k=1}^{K} \frac{\alpha_k}{\cos \theta_k} e^{j2\pi(\tan \theta_k \, n_2 + \gamma_k/\cos \theta_k)m/W}. \tag{8}$$

Applying a 1-D DFT on the first component of $b^{\sharp}[n_1,n_2]=u^{\sharp}[n_1,:]*h$, leads to the elements $\hat{b}^{\sharp}[m,n_2]=\hat{u}^{\sharp}[m,:]*h$. Since the image u^{\sharp} is real, then \hat{x}^{\sharp} is Hermitian, so we can only deal with the right part $\hat{x}^{\sharp}[0:M,:]$ and notice that the column corresponding to m=0 is real and equal to $\sum_{k=1}^{K}\frac{\alpha_k}{\cos\theta_k}$. We consider in the following the image $\hat{x}^{\sharp}[m,n_2]$ of size $(M+1)\times H_S$, with $H_S=H+2S$, due to the addition of S pixels beyond the borders for the convolution by the filter h. More precisely, $\hat{x}^{\sharp}\in\mathcal{X}$, where $\mathcal{X}=\{\hat{x}\in\mathcal{M}_{M+1,H_S}(\mathbb{C}):\operatorname{Im}(\hat{x}[0,:])=0\}$, endowed with the following inner product, and \cdot^* is complex conjugation:

$$\langle \hat{x}_1, \hat{x}_2 \rangle = \sum_{n_2=0}^{H_S - 1} \hat{x}_1[0, n_2] \hat{x}_2[0, n_2]^* + 2\text{Re} \left(\sum_{m=1}^{M} \sum_{n_2=0}^{H_S - 1} \hat{x}_1[m, n_2] \hat{x}_2[m, n_2]^* \right).$$
(9)

Let $\mathbf A$ denote the operator which multiplies each row vector $\hat x^{\sharp}[m,:]$ by the corresponding Fourier coefficient $\hat g[m]$ and convolves it with the filter h. Thus, we have $\mathbf A\hat x^{\sharp}=\hat b^{\sharp}$. The image b^{\sharp} of the blurred lines is affected by some noise ε , so that we observe the degraded image $y=b^{\sharp}+\varepsilon$, with $\varepsilon\sim \mathcal N(0,\zeta^2)$ and ζ is the noise level.

III. SUPER-RESOLUTION DETECTION OF LINES

A. Atomic Norm and Semidefinite Characterizations

Consider a complex signal $z \in \mathbb{C}^N$ represented as a K-sparse mixture of atoms from the set

$$\mathcal{A} = \left\{ a(\omega) \in \mathbb{C}^N : \omega \in \Omega \right\},\tag{10}$$

that is

$$z = \sum_{k=1}^{K} c_k a(\omega_k), \quad c_k \in \mathbb{C}, \omega_k \in \Omega.$$
 (11)

We consider atoms $a(\omega) \in \mathbb{C}^N$ that are continuously indexed in the dictionary A by the parameter ω in a compact set Ω . The atomic norm, first introduced in [4], is defined as

$$||z||_{\mathcal{A}} = \inf_{c'_k, \omega'_k} \left\{ \sum_k |c'_k| : z = \sum_k c'_k a(\omega'_k) \right\},$$
 (12)

enforcing sparsity with respect to a general atomic set A. From now on, we consider the dictionary

$$\mathcal{A} = \{ a(f, \phi) \in \mathbb{C}^{|I|}, f \in [0, 1], \phi \in [0, 2\pi) \},$$
 (13)

in which the *atoms* are the vectors of components $[a(f, \phi)]_i =$ $e^{j(2\pi f i + \phi)}, i \in I$, and simply $[a(f)]_i = e^{j2\pi f i}, i \in I$, if $\phi = 0$. The atomic norm writes:

$$||z||_{\mathcal{A}} = \inf_{\substack{c'_k \geqslant 0 \\ f'_k \in [0,1] \\ \phi'_k \in [0,2\pi)}} \left\{ \sum_k c'_k : z = \sum_k c'_k a(f'_k, \phi'_k) \right\}. \tag{14}$$

The Caratheodory theorem ensures that a vector z of length N=2P+1, with $z_0\in\mathbb{R}$, is a positive combination of $K \leqslant P+1$ atoms $a(f_k)$ if and only if $\mathbf{T}_N(z) \succcurlyeq 0$, where $\mathbf{T}_N:\mathbb{C}^N\to\mathcal{M}_N(\mathbb{C})$ is the Toeplitz operator

$$\mathbf{T}_{N}: (z_{0}, \dots, z_{N-1}) \mapsto \begin{pmatrix} z_{0} & z_{1}^{*} & \cdots & z_{N-1}^{*} \\ z_{1} & z_{0} & \cdots & z_{N-2}^{*} \\ \vdots & \vdots & \ddots & \vdots \\ z_{N-1} & z_{N-2} & \cdots & z_{0} \end{pmatrix},$$
(15)

and ≥ 0 denotes positive semidefiniteness. Moreover, this decomposition is unique, if $K \leq P$. We also have the above result improved from [5, Proposition II.1]:

Proposition 1: The atomic norm $||z||_{\mathcal{A}}$ can be characterized by the following semidefinite program SDP(z)

$$||z||_{\mathcal{A}} = \min_{q \in \mathbb{C}^N} \left\{ q_0 : \mathbf{T}'_N(z, q) = \begin{bmatrix} \mathbf{T}_N(q) & z \\ z^* & q_0 \end{bmatrix} \geqslant 0 \right\}.$$
 (16)

with $\mathbf{T}'_N:\mathbb{C}^{2N}\to\mathcal{M}_{N+1}(\mathbb{C})$. The proof is in the supplementary material, available on the webpage of the first author.

We also define the following set of complex matrices $Q = \{q \in \mathcal{M}_{M+1,H_S}(\mathbb{C}) : \operatorname{Im}(q[:,0]) = 0\}, \text{ endowed with}$ the inner product defined in (9), for the upcoming convex optimization problem.

B. Properties of the Model \hat{x}^{\sharp} with respect to the Atomic Norm

From (8), the rows l_m (resp. columns t_{n_2}) of the matrix \hat{x}^{\sharp} , with $I = \{-M, ..., M\}$ (resp. $I = \{0, ..., H_S - 1\}$), can be viewed as a sum of atoms

$$l_{n_2}^{\sharp} = \hat{x}^{\sharp}[:, n_2] = \sum_{k=1}^{K} c_k a(f_{n_2,k}),$$
 (17a)

$$\left(\text{resp.}\,t_m^{\sharp} = \hat{x}^{\sharp}[m,:] = \sum_{k=1}^{K} c_k a(f_{m,k}, \phi_{m,k})^T\right), (17b)$$

with

$$c_k = \frac{\alpha_k}{\cos \theta_k}, \quad f_{n_2,k} = \frac{\tan \theta_k \, n_2 + \gamma_k / \cos \theta_k}{W},$$
$$\phi_{m,k} = \frac{2\pi \gamma_k m}{\cos \theta_k W}, \quad f_{m,k} = \frac{\tan \theta_k m}{W}. \tag{18}$$

We define for later use, the horizontal offset $\eta_k = \gamma_k/\cos\theta_k$, the frequency $\nu_k = \eta_k/W$ and the coefficients $d_{m,k} =$ $c_k e^{j\phi_{m,k}},\, e_{m,k} = e^{j\phi_{m,k}}.$ The vectors $l^\sharp_{n_2}$ of size W=2M+1are positive combinations of K atoms $a(f_{n_2,k})$, with $K \leq M$ since we can reasonably assume that the number of lines Kis smaller than half of the number of pixels M. Thus, the Caratheodory theorem ensures that the decomposition (17a) is unique, hence

$$||l_{n_2}^{\sharp}||_{\mathcal{A}} = \sum_{k=1}^{K} c_k = \hat{x}^{\sharp}[0, n_2], \quad \forall n_2 = 0, \dots, H_S - 1, \quad (19)$$

whereas, since the $d_{m,k}$ are complex in (17b), the Caratheodory theorem no longer holds, we simply have from Proposition 1:

$$||t_m^{\sharp}||_{\mathcal{A}} = \text{SDP}(t_m^{\sharp}) \leqslant \sum_{k=1}^{K} c_k, \quad \forall m = -M, \dots, M.$$
 (20)

C. Minimization Problem with Atomic Norm Regularization

Given $\hat{y} = \hat{b}^{\sharp} + \hat{\varepsilon}$ and the filters g and h, we are looking for an image $\hat{x} \in \mathcal{X}$ which minimizes $\|\mathbf{A}\hat{x} - \hat{y}\|$, for the norm derived from the inner product (9), and satisfies properties (19)–(20). We fixed a constant c greater than the oracle c^{\sharp} = $\sum_{k=1}^{K} c_k$. Consequently, the following optimization problem provides an estimator of (8):

$$\tilde{x} \in \operatorname*{arg\,min}_{\hat{x}, q \in \mathcal{X} \times \mathcal{Q}} \frac{1}{2} \|\mathbf{A}\hat{x} - \hat{y}\|^2, \tag{21}$$

$$s.t \begin{cases} \forall n_2 = 0, ..., H_S - 1, \forall m = 0, ..., M, \\ \hat{x}[0, n_2] = \hat{x}[0, 0] \leqslant c, & (22a) \\ q[m, 0] \leqslant c, & (22b) \\ \mathbf{T}'_{H_S}(\hat{x}[m, :], q[m, :]) \geqslant 0, & (22c) \end{cases}$$

$$t \quad \begin{cases} q[m,0] \leqslant c, \\ \mathbf{T}'_{-c}(\hat{x}[m::], q[m::]) > 0 \end{cases} \tag{22b}$$

$$\mathbf{T}'_{H_S}(\hat{x}[m,:], q[m,:]) \geq 0,$$
 (22c)

$$\mathbf{T}_{M+1}(\hat{x}[:,n_2]) \succcurlyeq 0, \tag{22d}$$

Let denote $\mathcal{H} = \mathcal{X} \times \mathcal{Q}$ the Hilbert space in which the variable of optimization $X=(\hat{x},q)$ lies. Let us define $L_m^{(1)}(X)=\mathbf{T}'_{H_S}(\hat{x}[m,:],q[m,:])$ and $L_{n_2}^{(2)}(X)=\mathbf{T}_{M+1}(\hat{x}[:,n_2]),\ \iota$ be the indicator function of a set, $\mathcal{B} \subset \mathcal{H}$ the set corresponding to the boundary constraints (22a)–(22b), and C the cone of positive semidefinite matrices. Then, the optimization problem (21)–(22) can be rewritten in this way:

$$\tilde{X} = \underset{X=(\hat{x},q) \in \mathcal{H}}{\arg \min} \left\{ \frac{1}{2} \|\mathbf{A}\hat{x} - \hat{y}\|^2 + \iota_{\mathcal{B}}(X) + \sum_{m=0}^{M} \iota_{\mathcal{C}}(L_m^{(1)}(X)) + \sum_{n_2=0}^{H_S-1} \iota_{\mathcal{C}}(L_{n_2}^{(2)}(X)) \right\}.$$
(23)

D. Algorithm Design

The optimization problem (23) can be viewed in the framework above, involving Lipschitzian, proximable and linear composite terms [6]:

$$\tilde{X} = \underset{X \in \mathcal{H}}{\operatorname{arg \, min}} \left\{ F(X) + G(X) + \sum_{i=0}^{N-1} H_i(L_i(X)) \right\}, \quad (24)$$

with $F(X) = \frac{1}{2} \|\mathbf{A}\hat{x} - \hat{y}\|^2$, $X = (\hat{x}, q)$, ∇F a 1-Lipschitz gradient ($\|\mathbf{A}\| = 1$), $G = \iota_{\mathcal{B}}$, which is proximable, and N = $M+1+H_S$ linear composite terms where $H_i=\iota_{\mathcal{C}}$ and $L_i \in \{L_m^{(1)}, L_{n_2}^{(2)}\}$. We define the real $0 \le \mu \le M + H_S$. Let $\tau > 0$ and $\sigma > 0$ such that

$$\frac{1}{\tau} - \sigma \mu = \frac{1}{1.9}.$$
 (25)

Then the primal-dual Algorithm 1 converges to a solution $(\tilde{X}, \tilde{\xi}_0, ..., \tilde{\xi}_{N-1})$ of the problem (24) [6, Theorem 5.1].

Algorithm 1 Primal–dual splitting algorithm for (24)

Input: \hat{y} 1D FFT of the blurred and noisy data image y**Output:** \tilde{x} solution of the optimization problem (21)–(22)

- 1: Initialize all primal and dual variables to zero
- 2: **for** n = 1 **to** Number of iterations **do**

2: In
$$h=1$$
 to remark of netations to $X_{n+1}=\operatorname{prox}_{\tau G}(X_n-\tau \nabla F(X_n)-\tau \sum_{i=0}^{N-1}L_i^*\xi_{i,n}),$ 4: for $i=0$ to $N-1$ do

- 4:
- $\xi_{i,n+1} = \text{prox}_{\sigma H^*}(\xi_{i,n} + \sigma L_i(2X_{n+1} X_n)),$ 5:
- end for 6:
- 7: end for

We detail below the terms in step 3 and 4. For $X = (\hat{x}, q)$, the gradient of F is

$$\nabla F(X) = (\mathbf{A}^* (\mathbf{A}\hat{x} - \hat{y}), \mathbf{0})^T. \tag{26}$$

Set $\overline{x_0} = \frac{1}{H_S} \sum_{n_2=0}^{H_S-1} \hat{x}[0, n_2]$, we get $\forall m, n_2$:

$$\operatorname{prox}_{\tau G}(\hat{x},q) = \begin{cases} \hat{x}[0,n_2] = \overline{x_0}, & \text{if } \overline{x_0} \leqslant c, \\ \hat{x}[0,n_2] = c, & \text{otherwise}, \\ q[m,0] = c, & \text{if } q[m,0] > c. \end{cases}$$
 (27)

Let be $M^{(1)} \in \mathcal{M}_{H_S+1}(\mathbb{C})$ and $M^{(2)} \in \mathcal{M}_{M+1}(\mathbb{C})$. We give the expression of the vectors resulting from these adjoints $\mathbf{T}'^*_{H_S+1}M^{(1)}=(\hat{x}^{(1)},q^{(1)})\in\mathbb{C}^{2H_S},\mathbf{T}^*_{M+1}M^{(2)}=\hat{x}^{(2)}\in\mathbb{C}^{M+1}$:

$$\hat{x}^{(1)}[k] = \frac{1}{2} (M_{k,H_S+1}^{(1)} + M_{H_S+1,k}^{(1)})^*, \tag{28}$$

$$q^{(1)} = \mathbf{T}_{H_S+1}^* M^{(1)}, \quad \hat{x}^{(2)} = \mathbf{T}_{M+1}^* M^{(2)},$$
 (29)

where \mathbf{T}_N^* the adjoint of \mathbf{T}_N , applied to $M^{(\ell)}$, $\ell \in \{1,2\}$, is

$$(\mathbf{T}_N^* M^{(\ell)})[k] = \left\{ \begin{array}{l} \frac{1}{2} \mathrm{Re} \left\{ \sum_{i=1}^N M_{ii}^{(\ell)} \right\} \ \ \mathrm{if} \ k = 1, \\ \\ \frac{1}{2} \sum_{i=1}^{N-k} (M_{i,k+i-1}^{(\ell)} + M_{k+i-1,i}^{(\ell)}) \ \ \mathrm{if} \ k > 1. \end{array} \right.$$

Let $P_{\mathcal{C}}$ be the projection operator onto \mathcal{C} , by Moreau identity:

$$\operatorname{prox}_{\sigma H_{i}^{*}}(v) = v - \sigma \operatorname{prox}_{\frac{H_{i}}{\sigma}}\left(\frac{v}{\sigma}\right) = v - \sigma P_{\mathcal{C}}\left(\frac{v}{\sigma}\right). \tag{31}$$

Notice that in the Algorithm 1, τ must be smaller than 1.9, which is a limitation in terms of convergence speed. To overcome this issue, we subsequently developed a second algorithm, similar to Algorithm 1, but with the data fidelity term $\|\mathbf{A}\hat{x}-\hat{y}\|$ activated through its proximity operator, instead of its gradient. We use this second algorithm, which is detailed in the supplementary material, in the experiments below, since it turned out to be faster than Algorithm 1.

E. Recovering Line Parameters by a Prony-Like Method

Finally, the goal is to estimate the parameters $(\theta_k, \alpha_k, \eta_k)$, which characterize the K lines, from the solution of the minimization problem \tilde{x} , symmetrized to $m = -M, \ldots, -1$ beforehand. Let $z = (z_0, \dots, z_{|I|-1})$ be a complex vector, we rearrange the elements z_i in a Toeplitz matrix $\mathbf{P}_K(z)$ of size $(|I|-K)\times (K+1)$ and rank K as follows

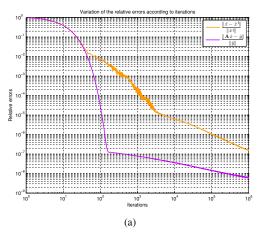
$$\mathbf{P}_{K}(z) = \begin{pmatrix} z_{K} & \cdots & z_{0} \\ \vdots & \ddots & \vdots \\ z_{|I|-1} & \cdots & z_{|I|-K-1} \end{pmatrix}. \tag{32}$$


We describe the recovering procedure hereafter, based on [7]. - From m = 1, ..., M,

- 1) Compute $\tilde{f}_{m,k} = -\arg(\chi_{m,k})/(2\pi)$, where $(\chi_{m,k})_k$ are roots of the polynomial $\sum_{k=0}^K h_{m,k} z^k$ with $\mathbf{h}_m = [h_{m,0},\ldots,h_{m,K}]^T$ being the right singular vector of $\mathbf{P}_K(\tilde{x}[m,:])$ with $I = \{0, \dots, H_S - 1\}$. It corresponds to the singular value zero (the smallest value in practice).
- 2) Compute $\tilde{\theta}_{m,k} = \arctan(W\tilde{f}_{m,k}/m)$ from (18).
- 3) Form the matrix $\tilde{U}_m = [a(\tilde{f}_{m,1}) \cdots a(\tilde{f}_{m,K})]$, and compute $\tilde{\mathbf{d}}_m = [\tilde{d}_{m,1}, \dots, \tilde{d}_{m,K}]^T$ by solving the least-squares linear system $U_m^H U_m \tilde{\mathbf{d}}_m = U_m^H \tilde{x}[m,:]$.
- 4) Compute $\tilde{c}_{m,k} = |\tilde{d}_{m,k}|$ and $\tilde{\alpha}_{m,k} = \tilde{c}_{m,k} \cos(\tilde{\theta}_{m,k})$.
- 5) Compute $\tilde{e}_{m,k} = \tilde{d}_{m,k}/|\tilde{d}_{m,k}|$.
- For k = 1, ..., K
 - 1) Compute the mean of all estimated angles $\hat{\theta}_k$ =
 - $\frac{1}{M}\sum_{m=1}^{M}\tilde{\theta}_{m,k}$ and amplitudes $\tilde{\alpha}_{k}=\frac{1}{M}\sum_{m=1}^{M}\tilde{\alpha}_{m,k}$ 2) Compute the frequency $\tilde{\nu}_{k}$ as previously from $\mathbf{P}_{K}(\tilde{e}_{k})$ with $\tilde{e}_k = (\tilde{e}_{m,k})_m$ and $I = \{-M, \dots, M\}$.
 - 3) Compute the horizontal offset $\tilde{\eta}_k = W \tilde{\nu}_k / (2\pi)$

IV. EXPERIMENTAL RESULTS

The reconstruction procedure described in Section 3, was implemented in Matlab code, available on the webpage of the first author. We consider an image of size W=H=65, containing 3 lines of parameters: $(\theta_1, \eta_1, \alpha_1) = (-\pi/5, 0, 255)$, $(\theta_2, \eta_2, \alpha_2) = (\pi/16, -15, 255), (\theta_3, \eta_3, \alpha_3) = (\pi/6, 10, 255)$ The first experiment consists in the reconstruction of the lines from \tilde{x} in absence of noise, (1) by applying the operator A on this solution, possibly with others kernels g and h, and then taking the 1D inverse Fourier transform; and (2) by applying the Prony method to recover parameters of the lines, in the aim to display these one as vectorial lines. We run the algorithm for 10^6 iterations. Results of relative errors for the solution \tilde{x} and the estimated parameters are given Fig. 2 (a) and Table I, where $\Delta_{\theta_i}/\theta_i = |\theta_i - \hat{\theta}_i|/|\theta_i|$, $\Delta_{\alpha_i}/\alpha_i = |\alpha_i - \tilde{\alpha}_i|/|\alpha_i|$








Fig. 2: (a) Decrease of the relative errors $\frac{\|\hat{x} - \hat{x}^{\sharp}\|}{\|\hat{x}^{\sharp}\|}$ and $\frac{\|\mathbf{A}\hat{x} - \hat{y}\|}{\|\hat{y}\|}$ for the first experiment, (b) Lines affected by a strong noise level ($\zeta = 200$) for the second experiment, (c) Lines degraded by a strong blur ($\kappa = 8$) for the third experiment. In red, the recovered lines by the Prony Method.

TABLE I: Errors on line parameters recovered by the proposed method.

	Experiment 1	Experiment 2	Experiment 3
Δ_{θ}/θ	$(10^{-7}, 3.10^{-6}, 7.10^{-7})$	$(10^{-2}, 6.10^{-2}, 9.10^{-2})$	$(6.10^{-7}, 9.10^{-5}, 8.10^{-6})$
Δ_{α}/α	$(10^{-7}, 10^{-7}, 10^{-7})$	$(10^{-2}, 9.10^{-2}, 2.10^{-1})$	$(4.10^{-5}, 2.10^{-5}, 2.10^{-5})$
Δ_{η}	$(4.10^{-6}, 7.10^{-6}, 7.10^{-6})$	$(5.10^{-2}, 4.10^{-2}, 3.10^{-2})$	$(5.10^{-5}, 10^{-4}, 3.10^{-4})$

and $\Delta_{\eta_i} = |\eta_i - \tilde{\eta}_i|$. Although the algorithm is quite slow to achieve high accuracy, we insist on the fact that convergence to the exact solution \hat{x}^{\sharp} is guaranteed, when the lines are not too close to each other. The purpose of the second experiment is to highlight the robustness of the method in presence of a strong noise level. With c = 700 and only 2.10^3 iterations, we are able to completely remove noise and to estimate the line parameters with an error of 10^{-2} . For both first experiments, we do not depict the estimated images, because it is strictly identical to the one in Fig. 1. Finally, the last experiment for 10⁵ iterations, illustrates the efficiency of the method even in presence of a large blur, yielding an error of 10^{-4} . We emphasize that our algorithm has an accuracy which could not be achieved by detecting peaks of the Hough or Radon transform (see Fig. 1). These methods are relevant for giving a coarse estimation of line parameters. They are robust to strong noise, but completely fail with a strong blur, which prevents peaks detection (see supplementary material).

V. CONCLUSION

We provided a new formulation for the problem of recovering lines in degraded images using the framework of atomic norm minimization. A primal—dual splitting algorithm has been used to solve the convex optimization problem. We applied it successfully to the deblurring of images, recovering lines parameters by the Prony method, and we showed the robustness of the method for strong blur and strong noise level. We insist on the novelty of our approach, which is to estimate lines with parameters (angle, offset, amplitude) living in a continuum, with perfect reconstruction in absence

of noise, without being limited by the discrete nature of the image, nor its finite size. In a future work, we will study the separation conditions under which perfect reconstruction can be guaranteed, we will extend the method with no angle and periodicity restriction, and we will apply it, for instance, to inpainting problems.

ACKNOWLEDGMENT

The authors acknowledge the support of the French Agence Nationale de la Recherche (ANR) under reference ANR-13-BS03-0002-01 (ASTRES). The second author has been supported by the ERC project AdG-2013-320594 (DECODA).

REFERENCES

- B. N. Bhaskar, G. Tang, and B. Recht, "Atomic norm denoising with applications to line spectral estimation," vol. 61, no. 23, pp. 5987–5999, Dec. 2013.
- [2] C. Fernandez-Granda, "Super-resolution and compressed sensing," SIAM News, vol. 46, no. 8, Oct. 2013.
- [3] E. J. Candès and C. Fernandez-Granda, "Towards a mathematical theory of super-resolution," *Communications on Pure and Applied Mathematics*, vol. 67, no. 6, pp. 906–956, 2014.
- [4] V. Chandrasekaran, B. Recht, P. A. Parrilo, and A. S. Willsky, "The convex geometry of linear inverse problems," *Foundations of Computational mathematics*, vol. 12, no. 6, pp. 805–849, 2012.
- [5] G. Tang, B. N. Bhaskar, P. Shah, and B. Recht, "Compressed sensing off the grid," *Information Theory, IEEE Transactions on*, vol. 59, no. 11, pp. 7465–7490, 2013.
- [6] L. Condat, "A primal–dual splitting method for convex optimization involving lipschitzian, proximable and linear composite terms," *Journal* of Optimization Theory and Applications, vol. 158, no. 2, pp. 460–479, 2013.
- [7] M. Rahman and K.-B. Yu, "Total least squares approach for frequency estimation using linear prediction," Acoustics, Speech and Signal Processing, IEEE Transactions on, vol. 35, no. 10, pp. 1440–1454, 1987.