

Purple moor grass induces a rapid decrease of photosynthesis in young oak after forest clear-cutting

Antoine Vernay, Philippe Malagoli, Ludivine Guinard, Thierry Ameglio, Philippe Balandier

► To cite this version:

Antoine Vernay, Philippe Malagoli, Ludivine Guinard, Thierry Ameglio, Philippe Balandier. Purple moor grass induces a rapid decrease of photosynthesis in young oak after forest clear-cutting. 3rd International Symposium on Plant Signaling and Behavior 2015, Jun 2015, Paris, France. PSB2015, 134 p., 2015, International Symposium on Plant Signaling and Behavior 2015. hal-01269279

HAL Id: hal-01269279 https://hal.science/hal-01269279

Submitted on 2 Jun2020

HAL is a multi-disciplinary open access archive for the deposit and dissemination of scientific research documents, whether they are published or not. The documents may come from teaching and research institutions in France or abroad, or from public or private research centers. L'archive ouverte pluridisciplinaire **HAL**, est destinée au dépôt et à la diffusion de documents scientifiques de niveau recherche, publiés ou non, émanant des établissements d'enseignement et de recherche français ou étrangers, des laboratoires publics ou privés.

Purple moor grass induces a rapid decrease of U.M.R. PIAF photosynthesis in young oak after forest clear-cutting



Vernay^{1,2} A., Malagoli^{1,2} P., Guinard^{1,2} L., Améglio^{2,1} T. and P. Balandier³

¹ Clermont Université, Université Blaise Pascal, UMR547 PIAF, BP 10448, F-63000 Clermont-Ferrand, France

² INRA, UMR547 PIAF, F-63100 Clermont-Ferrand, France

³ Irstea, Research Unit on Forest Ecosystems (EFNO), Domaine des Barres, F-45290 Nogent-sur-Vernisson, France

Introduction

The purple moor grass (*Molinia caerulea* (L.) Moench) is a well-known resource competitor to the detriment of tree regeneration in many boreal or temperate forests of the Northern hemisphere. This study aimed at investigating to what extent soil nitrogen capture in interaction with light availability drives the early establishment of competition between oak (*Quercus petraea* (Matt.) Liebl.) and *Molinia* seedlings.

Experimental design

Two-year-old oaks were grown in 20 L pots, alone or in combination with *Molinia*, for two levels of light availability (11 and 55% of incident photosynthetically active radiations) in a greenhouse. Leaf photosynthesis measurements and soil ¹⁵N-labelling were used to monitor changes in carbon assimilation and soil nitrogen uptake between and within species under well-watered conditions during early time of growth (Fig. 1).

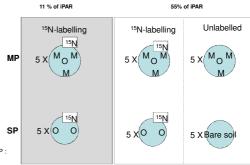


Fig. 1 Experimental set-up. O : oak ; M : Molinia ; ^{15}N : pot labeled with K $^{15}NO_3.$ SP sole-grown; MP : mixed plants receiving either 11% or 55% iPAR

Results

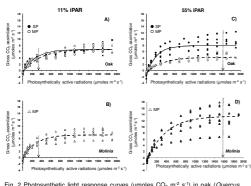



Fig. 2 Photosynthetic light response curves (µmoles $CO_2 m^2 s^{-1}$) in oak (*Quercus petraea* (Matt) Liebl) seedlings (A and C) and *Molinia (Melinia caerulea* (L) Moench) (B and D) leaves when oak was sole-grown (SP) or grown with *Molinia (MP)* under 11% or 55% iPAR. Points and lines correspond to experimental measurements and fitted equations, respectively. Doted arrows indicate the levels of PAR reaching the canopy under 11% or 55% iPAR growing conditions

Presence of *Molinia* had no significant effect on short-term oak seedling growth regardless of the light availability. However, increase in incident light resulted in strongly decreased photosynthesis capacity in oak. Meanwhile, photosynthesis capacity strongly increased in *Molinia* (Fig. 2).



 In both species, all parameters characterizing photosynthesis were positively correlated to ¹⁵N atomic excess in leaf (Fig. 3 A, B, C, D), except for QY_a in oak under 11% iPAR (Fig. 3C).

Fig. 3 Relationships between maximum gross assimilation (A_{max}), apparent quantum yield (QY_a) and atomic excess ¹⁵N (%) in leaves in oak (*Ouercus petraea* (Matt.) Liebl.) seedlings and *Molinia (Molinia caerulea* (L.) Moench) when oak was sole-grown (SP) or grown with *Molinia* (MP) under 11% (A and C) or 55% iPAR (B and D). Regression equations and coefficients for each species are listed into figures.

Conclusion

A response model to explain such a behavior of oak grown with *Molinia* under unbalanced light resource may fit supply/demand theory (Davis et al. 1998). In our experimental design, there is a switch from a competition for light to a competition for belowground resources. As *Molinia* can easily grow under a wide range of irradiance, growth in *Molinia* was strongly improved when light availability increased due to a larger photosynthetic capacity (especially A_{max}). Improved photosynthesis increased shoot and root growth that, in turn, increased both N demand and subsequent N capture by *Molinia*. Relationships between parameters characterizing photosynthesis (maximal gross CO₂ assimilation (A_{max}), apparent quantic yield (QY_a)) and ¹⁵N atomic excess (*i.e.* newly N taken up) in leaf in both species suggests that soil N availability as well as capacity to efficiently capture soil inorganic nitrogen might be one of the key-players among soil resources in driving the short-term establishment of dominance of species in an oak-*Molinia* mixture in the early phase of the regeneration, ultimately driving success or not of oak trees.

For more details : Philippe.MALAGOLI@univ-bpclermont.fr