

Impact of BaB 2 O 4 growth method on frequency conversion to the deep ultra-violet

Loic Deyra, Alain Maillard, R Maillard, D Sangla, F Salin, François Balembois, A.E. Kokh, Patrick Georges

▶ To cite this version:

Loic Deyra, Alain Maillard, R Maillard, D Sangla, F Salin, et al.. Impact of BaB 2 O 4 growth method on frequency conversion to the deep ultra-violet. Solid State Sciences, 2015, 50, pp.97-100. 10.1016/j.solidstatesciences.2015.10.019. hal-01227105

HAL Id: hal-01227105

https://hal.science/hal-01227105

Submitted on 10 Nov 2015

HAL is a multi-disciplinary open access archive for the deposit and dissemination of scientific research documents, whether they are published or not. The documents may come from teaching and research institutions in France or abroad, or from public or private research centers.

L'archive ouverte pluridisciplinaire **HAL**, est destinée au dépôt et à la diffusion de documents scientifiques de niveau recherche, publiés ou non, émanant des établissements d'enseignement et de recherche français ou étrangers, des laboratoires publics ou privés.

Accepted Manuscript

Impact of BaB2O4 growth method on frequency conversion to the deep ultra-violet

L. Deyra, A. Maillard, R. Maillard, D. Sangla, F. Salin, F. Balembois, A.E. Kokh, P. Georges

PII: \$1293-2558(15)30076-5

DOI: 10.1016/j.solidstatesciences.2015.10.019

Reference: SSSCIE 5226

To appear in: Solid State Sciences

Received Date: 5 March 2015

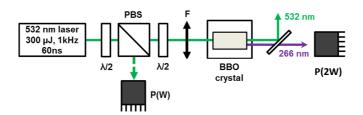
Revised Date: 18 September 2015

Accepted Date: 28 October 2015

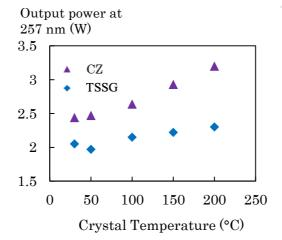
Please cite this article as: L. Deyra, A. Maillard, R. Maillard, D. Sangla, F. Salin, F. Balembois, A.E. Kokh, P. Georges, Impact of BaB₂O₄ growth method on frequency conversion to the deep ultra-violet, *Solid State Sciences* (2015), doi: 10.1016/j.solidstatesciences.2015.10.019.

This is a PDF file of an unedited manuscript that has been accepted for publication. As a service to our customers we are providing this early version of the manuscript. The manuscript will undergo copyediting, typesetting, and review of the resulting proof before it is published in its final form. Please note that during the production process errors may be discovered which could affect the content, and all legal disclaimers that apply to the journal pertain.





Czochralski and TSSG β -BBO crystals are compared for high power UV (266nm) in second harmonic generation. Impurities from flux decrease the efficiency of harmonic generation at high power (40%).



Impact of BaB₂O₄ growth method on frequency conversion to the deep ultra-violet.

L. Deyra^a, A. Maillard^b, R. Maillard^b, D. Sangla^c, F. Salin^c, F. Balembois^a, A.E.Kokh^d, P. Georges^a,

- a. Laboratoire Charles Fabry, Institut d'Optique, CNRS, Univ Paris-Sud, 91127 Palaiseau, France
- b. Laboratoire Matériaux Optiques Photonique et Systèmes, Université de Lorraine, CentraleSupelec 57070 Metz, France
- c. EOLITE Systems, Cité de la Photonique, 11 avenue canteranne, 33600 Pessac, France
- d. Sobolev Institute of Geology and Mineralogy SB RAS, 630090, Novosibirsk, Russia

Corresponding author: A Maillard, alain.maillard@univ-lorraine.fr

Abstract: In this article, we report how the growth method used for barium beta-borate β -BaB₂O₄ (BBO) impacts its high power second harmonic generation properties in the deep-UV. We compared a BBO crystal grown by flux (Top Seeded Solution Growth or TSSG) and a BBO crystal grown by the Czochralski (CZ) method. We first characterized their transparency properties, then we measured their single-pass second harmonic conversion efficiencies with both a low average power and a high average power nanosecond pulsed lasers. We show that both crystals have comparable linear absorption and conversion efficiencies at low power, whereas in a high power experiment, the CZ-grown BBO yields higher conversion efficiency than the TSSG grown BBO. With a 30 W, 150 kHz, 8ns green laser, the use of a CZ BBO led at best to a 40% increase in available average output power at 257 nm.

Keywords: Borates, Nonlinear optical, Czochralski growth, Solution growth, Second harmonic generation.

1. Introduction

The material machining industry has continuously looked to process more and more types of materials efficiently. For some of them such as silicon, glass, sapphire, the ultraviolet lasers (UV) were developed in order to increase the material absorption [1,2]. While UV lasers around 350 nm obtained by third harmonic generation (THG) are now commonly used in material processing, deep-UV lasers obtained by fourth harmonic generation (FHG) around 260 nm are still challenging to realize. The nonlinear material quality is a key parameter in order to reach high and stable conversion efficiency by reducing thermal dephasing and degradation effects. Beta-barium borate β-BaB₂O₄ (BBO) is a nonlinear crystal that has good properties for frequency conversion to the UV, such as a high nonlinearity or a short cut-off wavelength in the UV around 190nm [3]. It is available commercially, and is usually grown by top-seeded solution growth (TSSG) assisted with either a Na2O or NaF flux [4]. BBO can be also grown without flux by the Czochralski (CZ) method, but it is more difficult and produces smaller crystal boules [5]. Several previous works argued that the CZ-grown BBO had better properties when used for frequency conversion to the UV. Umezu and all reported in 1998 that CZ-BBO lead to an improved laser lifetime, but without showing any material characterization [6]. In 2012, Bandhari and al reported a 3 MW peak power 266nm microchip laser based on fluxless-grown BBO. They showed a comparison between flux-grown and CZ BBO, and demonstrated that a CZ-grown BBO had a significantly lower linear absorption than fluxgrown BBO, which led to an improvement in the final conversion efficiency [7]. Nonetheless, the flux grown BBO had an unusually high absorption value at 266 nm of $\alpha = 0.143$ cm⁻¹. Moreover, the improvement of the BBO transparency was explained by a combination of several factors not only linked to the CZ growth method.

In this paper, we investigate if the CZ growth of BBO intrinsically leads to an improved crystal quality, and if this improved quality can lead to enhance performances during high-power fourth harmonic generation to the deep-UV at 257 nm.

2. Crystals considerations.

Two crystals have been investigated during this experiment. A flux-grown BBO was purchased (TSSG). The Czochralski BBO (CZ) was grown at the LMOPS laboratory (Metz). We synthesized BaB_2O_4 by the following solid phase chemical reaction from standard purity raw materials, $BaCO_3$ (Alfa Aesar 99.95%) and B_2O_3 (Alfa Aesar 99.98%):

$$BaCO_3 + B_2O_3 \rightarrow BaB_2O_4 + CO_2 \uparrow$$

A standard Czochralski type crystal growing apparatus with radio frequency (RF) heated furnace and without automatic diameter control was employed. The melt had to be super-cooled near 1050°C for the nucleation of the β -phase. In our apparatus the radial temperature gradient was measured to be about 28°/cm. The vertical temperature gradient was adjusted to 550°/cm at the surface of the melt. The seed was oriented along the c axis and its bottom surface

was polished and etched with ortho-phosphoric acid at 100°C for 1mn to eliminate stress on the surface [5]. A 50 mm high platinum crucible with a diameter of 50 mm was used. The typical rotation speed is 4 rpm. With a pulling rate of 0.5 mm/h, a 58 g bowl was obtained as shown Figure 1.






Figure 1: Czochralski □-BBO grown in super cooled melt (left). Samples are sawn from clear and less stress part of the bowl. Oriented and polished sample (right).

The two BBO crystals samples had a section 3x3 mm and a length of 3.155 mm, and were cut for critical type-I second harmonic generation from 532 nm to 266 nm at a cut angle of θ =47.4°. Their optical facets have been polished with the same setup to a roughness below 8 Å, and were not AR coated. The crystals have been kept under dry air until the experiment.

3. Absorption and second harmonic generation measurements.

Their linear absorptions were measured from 190 nm to 700 nm using a Perkin Elmer Lambda 900 spectrometer. Their transmittances are displayed in Figure 2. The UV cut-off is located at 189 nm for both crystals, and no major differences between the different transmission curves are observed. From the transmittance values, the absorption coefficients were calculated. Their values near the cut-off wavelength are displayed in the inset of Figure 2.

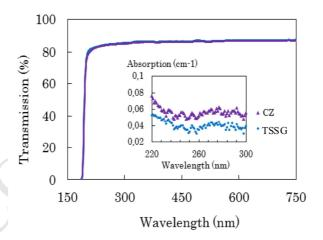


Figure 2: Transmission curves for CZ and TSSG crystals; inset: absorption curves near 257 nm for TSSG (blue circles) and CZ (purple triangles)

From these calculations, we extracted the absorption coefficient of both crystals at 257 nm, which is equal to 0.033 cm⁻¹ and 0.050 cm⁻¹ for crystals TSSG and CZ respectively. We can notice several things from these measurements. First, both these values are below 0.06 cm⁻¹, which is low compared to the 0.143 cm⁻¹ previously reported for flux-grown BBO [7]. In high power experiments even a small absorption can induce a thermal dephasing strong enough to lower the conversion efficiency significantly [8]. A second remark is that the CZ BBO has a slightly higher linear absorption than the flux-grown crystal, which indicates that CZ growth itself is not enough to guarantee a lower absorption than a flux

grown BBO. At these levels of absorption, parameters such as the base materials purity or growing environments strongly influence the final crystal transparency significantly. These parameters can vary a lot between a commercial grown crystal and a lab-grown one.

In order to confirm that both BBO crystals have similar nonlinear properties, a second harmonic generation experiment at low average power was conducted. The experimental set-up is displayed in Figure 3.

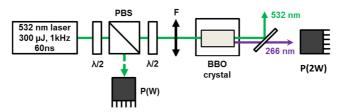


Figure 3: Experimental setup for SHG.

A low average power pulsed laser at 532 nm was used as the fundamental source. The laser has an average power of 300 mW at 532 nm, at 1 kHz, and a pulse width of 60 ns. It corresponds to a pulse energy of 300 μ J and peak power of 5kW. The laser output was focused into the nonlinear crystal at a beam waist of w_0 =60 μ m. The crystals were controlled in temperature at 20° C and placed on a rotation mount. The output beams were separated using a prism and an interferential filter is placed in front of detector. All the displayed values correspond to the corrected powers at the entrance and at the output of the crystal. For a maximum input power of 300 mW at 532 nm, output powers of 16.6 mW and 16.3 mW were respectively measured for crystals TSSG and CZ, which represent second harmonic conversion efficiencies of 5.5% and 5.4% respectively. The results are presented in Figure 4.

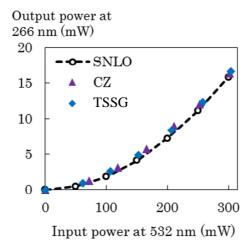


Figure 4: Output power at 266 nm versus input power at 532 nm for the low power SHG experiment. Blue diamonds: TSSG crystal; purple triangles: CZ crystal; black circles: SNLO simulations

They have been fitted with the simulation software SNLO [9]. As expected, the conversion efficiencies are extremely similar between the different crystals. At this average power level, the linear absorption doesn't induce thermal dephasing. Therefore, for low power SHG in the UV, there seem to be no advantages of using Czochralski-grown BBO.

There is a great demand in the micromachining industry for reliable, high repetition rate, pulsed deep-UV lasers around 260 nm, which are not available commercially yet. Therefore, in order to explore our BBO crystal's potential for this application, we used a green nanosecond Yb-fiber laser at 515 nm from EOLITE SYSTEMS. The laser has an average power of 30 W at 515 nm, at a repetition rate of 150 kHz and a pulse width of 8 ns. It corresponds to pulse energy of 200 μ J and a peak power of 25 kW. The laser output has a Gaussian beam profile with a measured beam quality M² below 1.2. The laser pulses have a spectral width of 0.2 nm. The spectral acceptance of a 3 mm long, type I BBO cut at θ =47.4° can be calculated to be about 0.46 nm, which is larger than our fundamental spectral bandwidth [9]. The experimental set-up is similar to the one displayed in Figure 2, except that the fundamental laser is now replaced with a powerful nanosecond pulsed laser. The fundamental green laser was focused inside the nonlinear crystal with a lens of focal length f = 300 mm to obtain a 1/e² beam waist of ψ_0 =51 μ m inside the nonlinear crystal. We choose this beam

waist size so the conversion efficiency could be maximized without damaging the crystal surface: it corresponds to a surface fluence in the green of 2.5 J/cm². The nonlinear crystal was placed inside an oven and heated at 100°C. Since the phase matching angle for SHG of 515 nm is slightly different from the angle at 532 nm, the crystal was rotated accordingly. The input 515 nm laser beam profile and output 257 nm beam profile are displayed in Figure 5.

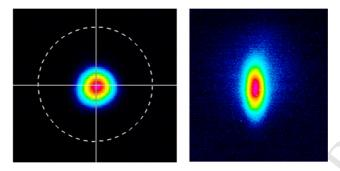


Figure 5: Beam profiles for 515 nm (left) and 257 nm (right)

The 257 nm beam profile was taken using a UV-beam converter, and is elliptical due to the narrow acceptance angle and large walk-off of BBO. The average output power at 257 nm for both crystals in function of the incident 515 nm average power is displayed in Figure 6. The theoretical results calculated with the simulation software SNLO are also included [9]. This software models the full 3D Gaussian profile, but doesn't model thermal effects. For a maximum input power of 30 W at 515 nm, output powers of 2.15 W and 2.65 W were respectively measured for crystals TSSG and CZ, which represent second harmonic conversion efficiencies of 7%, and 9%. Errors bars of 5% were added on the experimental output powers values to account for the power measurement fluctuation.

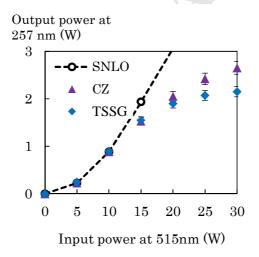


Figure 6: Output power at 257 nm versus input power at 515 nm for high power SHG. Blue diamonds: TSSG crystal; purple triangles: CZ crystal; black circles: SNLO simulation

The crystal alignment was optimized for each input power value. The theoretical prediction with SNLO is that without thermal dephasing, an output power of 6.26 W should be reached. We can notice first that the theoretical model agrees very well with the measurements until 10 W of incident green average power. In order to see the differences between the different crystals, the theoretical points after the divergence with the experiment are not displayed. Then, we see with these measurements that the CZ-grown BBO gives a 20% higher output power at 257 nm than both flux-grown BBO. This feature cannot be explained by linear absorption, as we measured that the CZ BBO had a slightly higher absorption than the flux-grown crystal. This result is very interesting, as all the previous works argued that the improved linear absorption of the CZ growth method was responsible for the better performances demonstrated in the UV.

One feature of BBO that could play a role in the observed experimental results is its high two-photon absorption coefficient. A two-photon absorption coefficient for flux-grown BBO of 8=25 cm/GW at 266 nm, 10

kHz and ambient temperature have been reported [10]. One way to verify this hypothesis is to simply change the operating temperature of the BBO crystals. Indeed, the two photon absorption coefficient can be strongly reduced with a higher temperature [11,12]. We did the experiment again with the TSSG and CZ crystal, and studied the maximum UV power obtainable by frequency conversion for operating temperatures of 30°C, 50°C, 100°C, 150°C and 200°C and input power of 25W. The results are displayed in Figure 7. We can see that when the BBO temperature rises, the output UV power increases. Between 30°C and 200°C, the maximum UV output power increases from 2 W to 2.3 W with the TSSG crystal, and from 2.4 to 3.2 W with CZ crystal. With the temperature increase, the CZ-grown BBO now yields 40% more average UV power than the flux-grown BBO. A decreasing nonlinear absorption coefficient would reduce the thermal dephasing and increase the conversion efficiency. The crystal conductivity could also change slightly depending on the crystal growth condition, but such results have not been reported yet. The most convenient explanation of this effect is that the BBO crystals grown by TSSG contain sodium cations impurities since fluxes based on Na₂O and NaF are used in growth processes. The article [13] showed correlation pattern between Na+ value and observed laser beam scattering in TSSG BBO. The appearance of scattering centers in the crystals correlates with the high content of sodium whose critical concentration is about 0.021 wt %. This article state that he effective distribution coefficient of sodium is 2.5–4.4 x 10⁻³. That means that even highest quality TSSG BBO crystals have sodium impurity even if it's amount is less than detection limit of modern quantitative chemical methods. Thus, the effect of lower increasing of UV output power during the temperature rising in TSSG BBO unlike Cz-grown BBO we correspond to sodium impurities in TSSG BBO crystals.

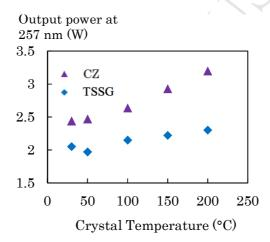


Figure 7: Evolution of maximum output power at 257 nm depending on the crystal temperature. Blue diamonds: TSSG crystal; purple triangles: CZ crystal.

4 Conclusion.

In conclusion, we report a comparative study between the conversion efficiency to 266 and 257 nm of flux-grown BBO crystals and Czochralski grown BBO in two different pulsed regimes. We first characterize their linear absorption, and show that they were low for all crystals. Then, a low power SHG experiment was realized, and shows no differences between the different growth methods. Finally, a high power conversion experiment was realized with a 515 nm nanosecond green laser, we found that the CZ BBO yield a 40% higher UV output power than the flux-grown BBO when the crystals were heated at 200 °C. For the first time to the best our knowledge, we show that the enhanced performances of CZ-grown BBO are not directly linked to linear absorption, and that a detailed investigation on its nonlinear absorption properties is needed.

Acknowledgement

Loïc Deyra thanks Philippe Villeval for the BBO crystals polishing.

Loïc Deyra thanks the DGA for the funding of his PhD. This work is supported by the French ANR agency (ANR UV-Challenge, N° ANR: 12-B504-0014-01)

References

- [1] T.-C. Chen and R. B. Darling, "Parametric studies on pulsed near ultraviolet frequency tripled Nd:YAG laser micromachining of sapphire and silicon," J. Mater. Process. Technol. **169** (2005) 214–218.
- [2] T. Otani, L. Herbst, M. Heglin, S. V. Govorkov, and A. O. Wiessner, "Microdrilling and micromachining with diodepumped solid-state lasers," Appl. Phys. A 79, (2004).
- [3] C. Chen, B. Wu, A. Jiang, and G. You, "A new type ultraviolet SHG crystal 6-BaB₂O₄," Sci. Ser. B 28 (1985) 235–248.
- [4] D. Perlov, S. Livneh, P. Czechowicz, A. Goldgirsh, and D. Loiacono, "Progress in growth of large 6-BaB₂O₄ single crystals," Cryst. Res. Technol. **46** (2011) 651–654.
- [5] H. Kouta, Y. Kuwano, K. Ito, and F. Marumo, "\(B\)-BaB₂O₄ single crystal growth by Czochralski method. II," J. Cryst. Growth 114 (1991) 676–682.
- [6] N. Umezu, T. Fukui, T. Okamoto, H. Wada, K. Tatsuki, K. Kondo, and S. Kubota, "Reliability of Czochralski-grown beta-BBO devices.pdf," in *SPIE* (1998).
- [7] R. Bhandari, T. Taira, A. Miyamoto, Y. Furukawa, and T. Tago, "3 MW peak power at 266 nm using Nd: YAG / Cr 4 +: YAG microchip laser and fluxless-BBO," Opt. Mater. Express 2 (2012) 907–913.
- [8] M. Takahashi, A. Osada, A. Dergachev, P. F. Moulton, M. Cadatal-raduban, T. Shimizu, and N. Sarukura, "Improved fourth harmonic generation in BBO by tight elliptical focusing perpendicular to walk-off plane.pdf," J. Cryst. Growth **318** (2011) 606–609.
- [9] A. V. Smith, "Computer code SNLO (available from the authors at no charge)," (1997).
- [10] M. Takahashi, A. Osada, A. Dergachev, P. F. Moulton, M. Cadatal-Raduban, T. Shimizu, and N. Sarukura, "Effects of Pulse Rate and Temperature on Nonlinear Absorption of Pulsed 262-nm Laser Light in 6-BaB₂O₄," Jpn. J. Appl. Phys. **49** (2010) 080211.
- [11] M. Takahashi, G. Masada, I. Sekine, M. Cadatal, T. Shimizu, N. Sarukura, C. Byeon, V. Fedorov, S. Mirov, A. Dergachev, and P. F. Moulton, "Reduction of Nonlinear Absorption in Li₂B₄O₇ by Temperature- and Repetition Rate-Control," Jpn. J. Appl. Phys. **48** (2009).112502
- [12] N. Kondratyuk and A. Shagov, "Nonlinear absorption at 266 nm in BBO crystal and its influence on frequency conversion," in *Laser Optics* (2002) 1–5.
- [13] A.E. Kokh, N.G. Kononova, P.P. Fedorov, V.S. Boyarkov, R.M. Zakalyukin, and V.A. Chubarenko. Incorporation of alkali impurities into single crystals of barium metaborate β-BaB₂O₄ // Crystallography Reports, Vol. 47, No. 4, 2002, pp. 559–565. (Translated from Kristallografiya, Vol. 47, No. 4, 2002, pp. 616–622.)

1.

Hightlights

For deep UV λ < 260 nm barium borate β -BBO is major optical non linear material. Crystal is produced in Na flux with Top seeding Solution Growth Process. A high purity b-BBO crystals are grown, by Czochralsky technics in a supercool melt. At low power incident intensity, both materials have similar efficiency. At high power intensity the Czochralski BBO presents 40% more efficiency. The temperature dependance of the output power shows the relation with non linear absorption effect . The interest for Cz-BBO crystal is started again.