

Study of Extracellular functional system in soil fungi: fungal enzymes as exposure biomarkets to metals

Jérémie D. Lebrun, Nathalie Demont-Caulet, Isabelle Gattin, Karine Laval, Christian Mougin

▶ To cite this version:

Jérémie D. Lebrun, Nathalie Demont-Caulet, Isabelle Gattin, Karine Laval, Christian Mougin. Study of Extracellular functional system in soil fungi: fungal enzymes as exposure biomarkets to metals. 14th International Symposium on Toxicity Assessment –Ecotoxicology for Environmental Health, Aug 2009, Metz, France. 2009. hal-01203985

HAL Id: hal-01203985

https://hal.science/hal-01203985

Submitted on 14 Mar 2023

HAL is a multi-disciplinary open access archive for the deposit and dissemination of scientific research documents, whether they are published or not. The documents may come from teaching and research institutions in France or abroad, or from public or private research centers.

L'archive ouverte pluridisciplinaire **HAL**, est destinée au dépôt et à la diffusion de documents scientifiques de niveau recherche, publiés ou non, émanant des établissements d'enseignement et de recherche français ou étrangers, des laboratoires publics ou privés.









Study of extracellular functional system in soil fungi: Fungal enzymes as exposure biomarkers to metals

Jérémie Lebrun^{1,2}, Nathalie Demont-Caulet², Isabelle Gattin³, Karine Laval³ and Christian Mougin¹ ¹ INRA, UR251: PESSAC - Physicochemistry and Ecotoxicology of SoilS from Contaminated Agrosystems, Versailles, FRANCE; ² INRA, UR501: Cellular Biology, Versailles, FRANCE; ³ ESITPA, BioSol, Mont-St-Aignan, FRANCE

1- INTRODUCTION

The release of metals into soils has led to their important accumulation in biota and often alters biological systems. By their ability to secrete enzymes and adapt their metabolism to various nutriment sources, fungi are key colonizers in terrestrial ecosystems. They play a major role in the biogeochemical cycles and soil functioning. Since fungi represent one of the largest biomass in soils, the response of their extracellular functional systems to metals offers promising perspectives for ecotoxicological assessment. However, the functional diversity of fungi and the metal effect on their functional systems are not well known, limiting the predictive interest of such fungal biomarkers.

2- OBJECTIVE

The present study aims at investigating the impact of Cu and Cd on the functional system at enzymatic and protein levels in soil fungi.

For that purpose, two main families of enzymes involved in soil functioning (hydrolases and oxidases) were monitored to assess the functional diversity in 12 soil fungi in the absence of metal. Then, we assessed the response of functional systems after metal exposure.

3- METHODS

SOIL FUNGI and CULTURE CONDITIONS

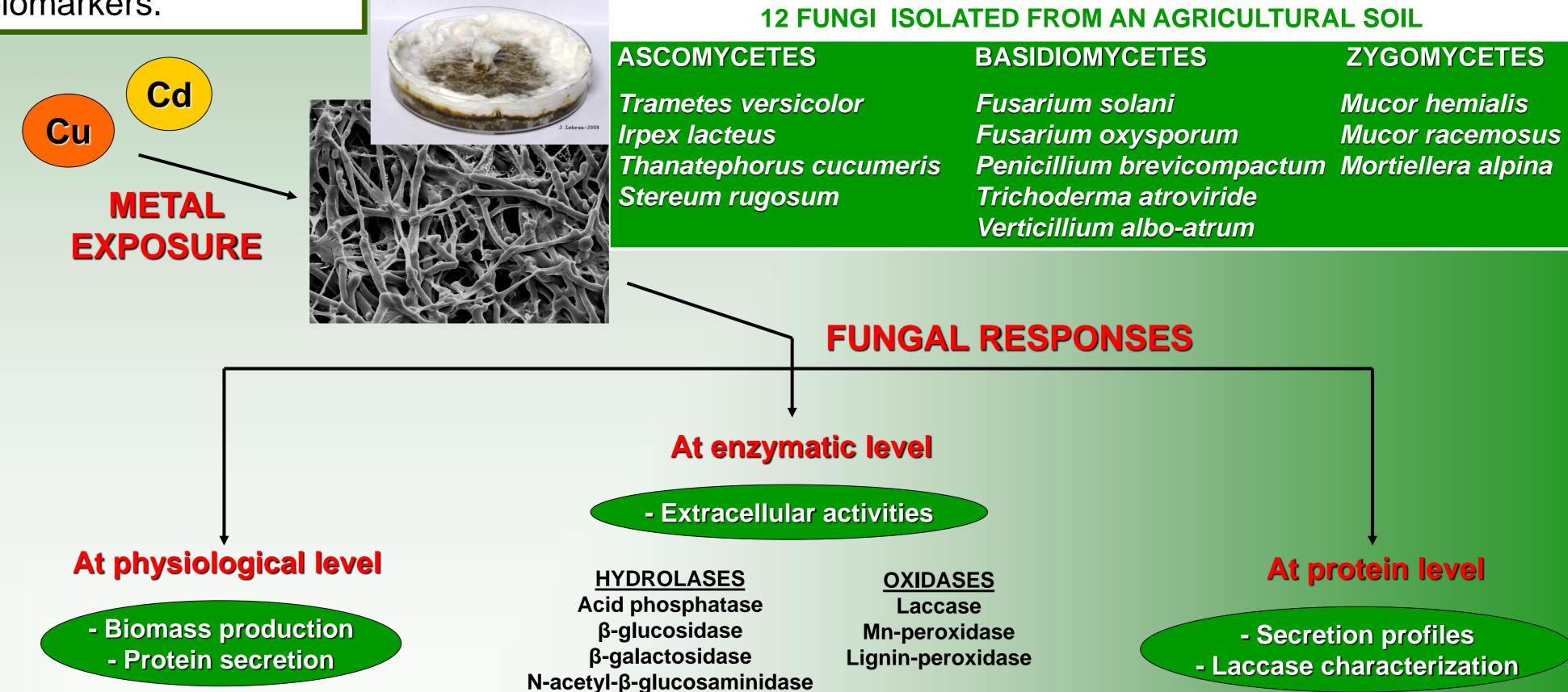
- Culture of 12 fungi isolated from an agricultural soil in liquid medium for one week (MIAE collection, INRA, Dijon)
- Addition of Cu or Cd at 0.1, 1 and 3 mM in the culture medium

FUNGAL RESPONSES A. PHYSIOLOGICAL RESPONSES

- Determination of dry biomass used as a toxicity indicator
- Quantification of total secreted proteins

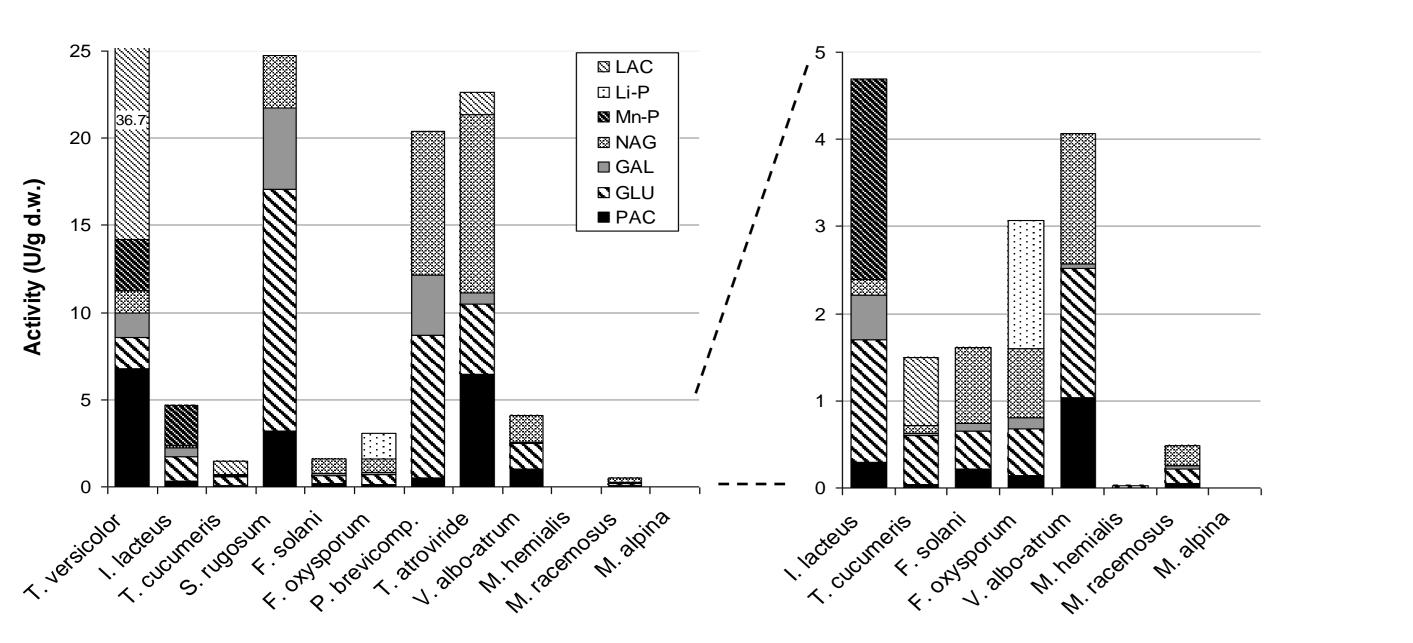
B. FUNCTIONAL RESPONSES

- Measurements of extracellular activities in liquid media
- Analysis of secretomes by electrophoresis (SDS-PAGE)
- Characterization of the laccase secretion by Western-blot and by mass spectrometry (LC-MS/MS)



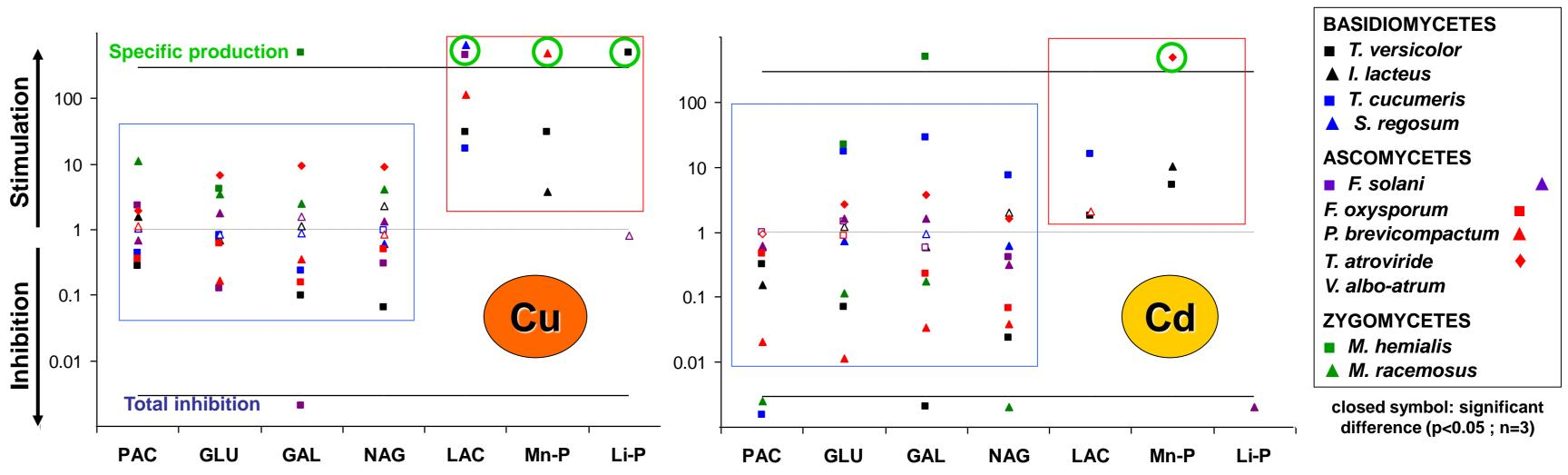
4- RESULTS

III. RESPONSES OF EXTRACELLULAR ACTIVITIES TO METALS (1 mM) I. FONCTIONAL DIVERSITY IN SOIL FUNGI



- Soil fungi secreted most tested hydrolases (except *M. alpina*) but in variable amounts according to the fungus
- 50 % of fungi had an extracellular oxidative system

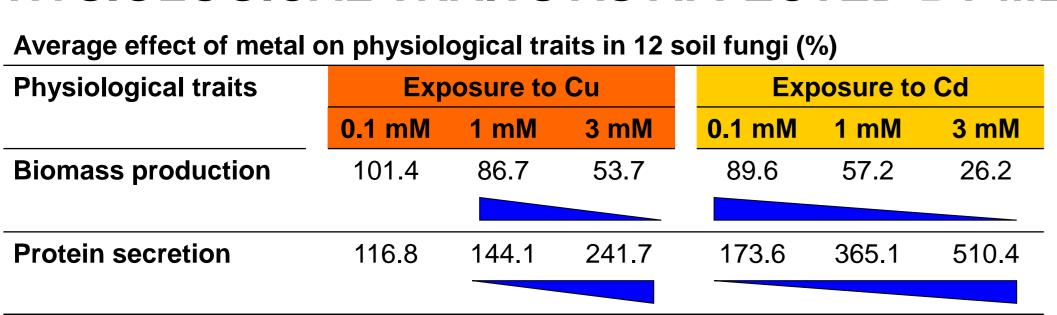
Soil fungi have extracellular systems involved in the nutriment cycles and degradation of natural polymers



- In the presence of metals, a great variability of hydrolase activities was observed . : the enzymatic responses depended on metal, enzyme and fungus considered
- Oxidase activities were stimulated by Cu and Cd whatever the strain
- In some fungi, oxidases were specifically produced in the presence of metal O

Metals modify the expression of extracellular activities in soil fungi

II. PHYSIOLOGICAL TRAITS AS AFFECTED BY METALS




(n=3; the protein secretion was related to dry biomass)

- In all fungi, the average production of fungal biomass is affected by Cu from 1 mM and by Cd from 0.1 mM
- Inversely, the average secretion of proteins is stimulated by Cu from 1 mM and by Cd from 0.1 mM

Despite metal toxicity, protein secretion is stimulated by metals in soil fungi: Cd > Cu

IV. SECRETION PROFILES AS AFFECTED BY METALS (Case of T. versicolor)



- In the presence of metals, the electrophoretic profiles of secretomes were modified by Cu and Cd compared to the control
- 2 laccase isoenzymes were characterized in western-blot and identified by mass spectrometry: LacA (50 kDa) and LacB (59 kDa)
- The stimulation of laccase activity by metals was correlated with the increase in the amount of secreted laccase isoenzymes

Metals modify the secretion profiles at protein level

5- CONCLUSION

Soil fungi produce both extracellular hydrolases and oxidases involved in the nutriment cycles and degradation of cellulose, chitin or lignin. This functional system is modified by Cu and Cd at enzymatic and protein level. The responses

the production of oxidases whatever the considered fungus. Our results confirm that functional traits of fungi can be used as tools for metal ecotoxicity assessment. Thus, enzymatic actors of soil functioning as fungal oxidases can be exposure biomarkers of hydrolases to metals are complex and contrasted. By contrast, metals in soil. Studies are now necessary to validate these functional tools in soil.