

Status of stripe (yellow) rust in Syria in 2010-2011

R. El Amil, K. Nazary, Claude C. Pope de Vallavieille, Sajid S. Ali, A. Yahyaoui, D. Hodson, M. M. Hovmøller

▶ To cite this version:

R. El Amil, K. Nazary, Claude C. Pope de Vallavieille, Sajid S. Ali, A. Yahyaoui, et al.. Status of stripe (yellow) rust in Syria in 2010-2011. BGRI Technical workshop, Sep 2012, Beijing, China. 2012. hal-01190827

HAL Id: hal-01190827 https://hal.science/hal-01190827v1

Submitted on 3 Jun2020

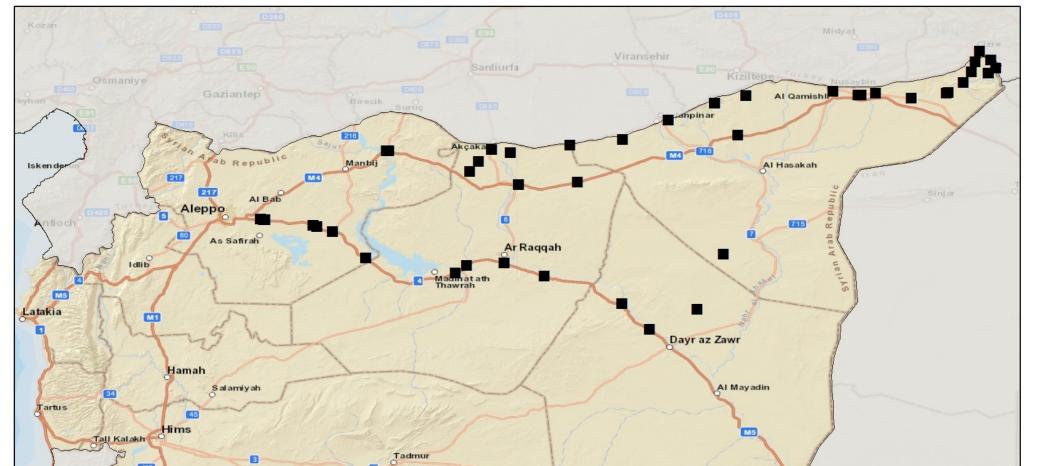
HAL is a multi-disciplinary open access archive for the deposit and dissemination of scientific research documents, whether they are published or not. The documents may come from teaching and research institutions in France or abroad, or from public or private research centers. L'archive ouverte pluridisciplinaire **HAL**, est destinée au dépôt et à la diffusion de documents scientifiques de niveau recherche, publiés ou non, émanant des établissements d'enseignement et de recherche français ou étrangers, des laboratoires publics ou privés.

Status of stripe (yellow) rust in Syria in 2010-2011

R. El Amil¹, K. Nazari², C. de Vallavieille-Pope³, S. Ali³, A. Yahyaoui⁴, D. Hodson⁴ and M. Hovmøller⁵ ¹Lebanese Agricultural Research Institute (LARI), 287 Zahleh, Bekaa, Lebanon; ²ICARDA, P.O. Box 5466, Aleppo, Syria; ³INRA, UR1290 BIOGER-CPP, BP01, F-78850 Thiverval-Grignon, France; ⁴CIMMYT, Apdo. Postal 06600, Mexico D.F., Mexico; ⁵Aarhus University, Department of Agroecology, Forsøgsvej 14200, Slagelse, Denmark **E-mail: ramil@lari.gov.lb**

Context and Objectives

Puccinia striiformis f. sp. *tritici* (*Pst*) has become the most devastating widespread disease of wheat and could threaten food security in many countries of the CWANA region. In 2010-2011, an epidemic occurred in Syria causing 20 to 70% yield loss in wheat; important losses were also recorded in Algeria, Azerbaijan, Ethiopia, Morocco, Uzbekistan. Current study aimed to assess the evolution and changes in Pst virulence dynamics; the present work was thus to compare the genetic diversity of the Syrian *Pst* population with the previously described worldwide populations of the wheat yellow rust pathogen (Ali *et al.*, in prep. and Walter *et al.*, in prep.).



CIMMY

AARHUS UNIVERSITY

Materials and Methods

Extensive field surveys were conducted in major bread and durum wheat areas in Syria in 2011 using the BGRI surveillance protocols. In total, 223 samples were collected from 44 fields (Fig. 1) from which 48 isolates were pathotyped using 16 differential lines at the seedling stage and a sub-set of Avocet-based differential lines Avocet *Yr1,Yr2,Yr3,Yr4,Yr5,Yr6,Yr7,Yr8,Yr9,Yr10,Yr15,Yr27,Yr32;* Kalyansona, Suwon 92/Omar and TP1295 were used as source of *Yr2,YrSu and Yr25* respectively. The 48 isolates were genotyped with 20 SSR markers in three multiplexes (Ali et *al.*, 2011).

Results and Discussion

Stripe rust was prevalent in wheat growing areas in northern, northeastern, and eastern parts of the country. A total of 24 races were identified prevalent in different frequency across Syria (Fig.2) where 6E0 had the highest frequency (22.90%). A group of twenty virulence phenotypes were identified from 48 isolates (Table1). The virulence profile corresponding to the phenotyped PstS2 (- (2) - - 6 7 8 9 - - (Sd) - -; Hovmøller et *al.*,2008) was found in 25% of the samples. Microsatellite genotyping of the 48 isolates revealed very low diversity with the SSR profile closely related to the SSR profile of PstS2 (Walter *et al.*, in prep.) and specific to the Middle-East genetic group (Ali *et al.*, in prep.).

Tab. 1 : Virulence profile and SSR results

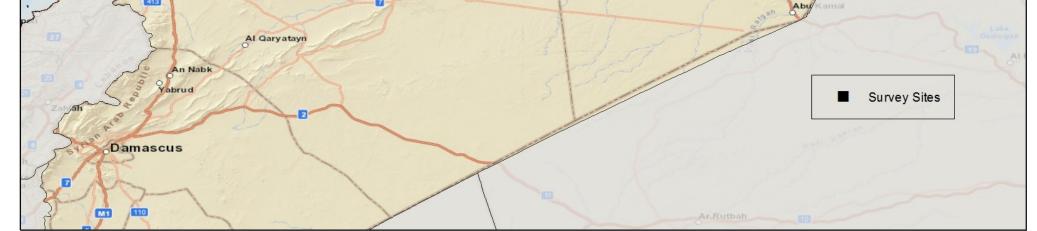


Fig. 1 : Map of 44 PST surveyed sites in Syria

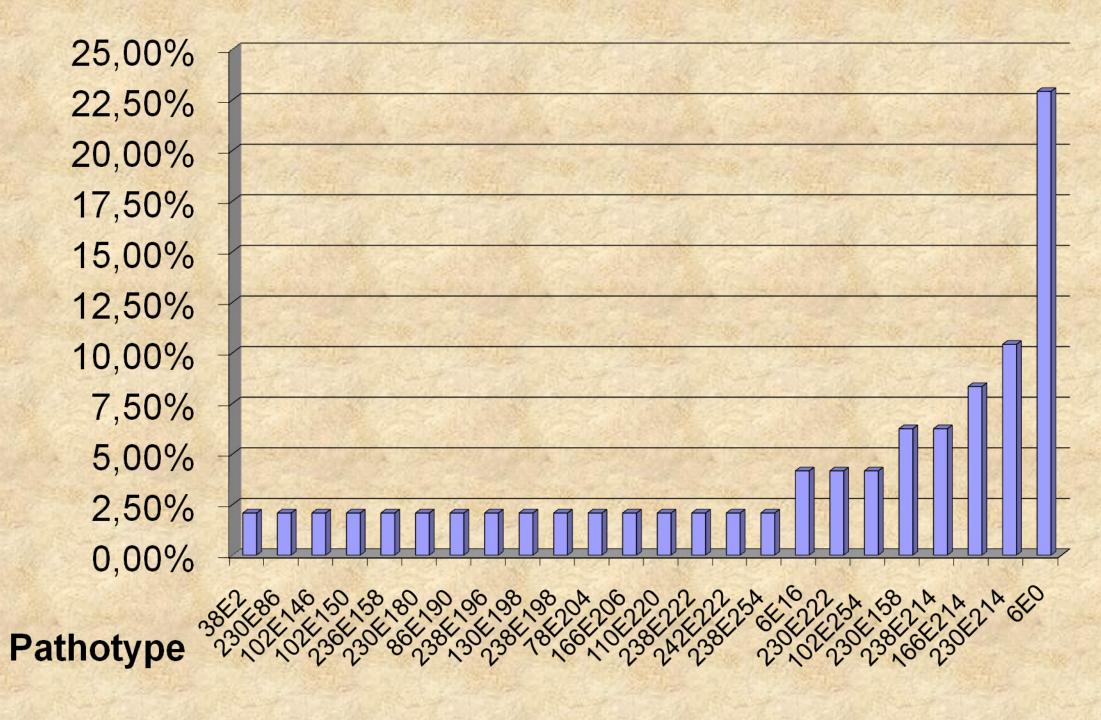


Fig. 2 : Distribution of races in percentage

	Virulence phenotype(a)	Host Origin			Total of	PstS2 phenotyped	PstS2 Variant genotyped
	1,2,3,4,5,6,7,8,9,10,15,25,27,32,Sd,Su,Sp				Isolates		
		BW	DW	Volunteer			
V2,7,9,25	-,2,-,-,7,-,9,-,-,25,-,-,-,-	4	2	0	6		+
V2,7,9,25,27	-,2,-,-,7,-,9,-,-,25,27,-,-,-	1	0	0	1		The Files
V2,7,8,9	-,2,-,-,-,7,8,9,-,-,-,-	0	1	0	1		+
V2,7,9,25,Sp	-,2,-,-,7,-,9,-,-,25,-,-,Sp	4	0	0	4		+
V2,6,7,8,9,25,Sp	-,2,-,-,-,6,7,8,9,-,-,25,-,-,Sp	1	0	0	1		
V2,7,9,25,27,Sp	-,2,-,-,7,-,9,-,-,25,27,-,-,Sp	1	1	0	2		+
V2,7,9,25,27	-,2,-,-,7,-,9,-,-,25,27,-,-,-	2	0	0	2		- +
V2,6,7,,9,25,27	-,2,-,-,(6),*,-,9,-,-,25,27,-,-,-	0	0	1	1		+
V2,7,8,9,25,27	-,2,-,-,7,8,9,-,-,25,27,-,-,-	4	2	0	5		+
V2,6,7,9,27,	-,2,-,-,6,7,-,9,-,-,27,-,(Sd),-,-	0	1	0	1		+ Alera
V2,6,7,8,9,25,27,Sd,Sp	-,2,-,-,6,7,8,*,-,-,25,*-,Sd,-,Sp	0	0	1	1		+
V2,6,7,8,9,25,27,Sd,Sp	-,2,-,-,6,7,8,9,-,-,25,27,-,Sd,-,(Sp)	8	2	1	12	+	alles + Halles
V2,6,7,9,25,27	-,2,-,-,6,7,-,9,-,-,25,27,-,-,-	3	1	0	4		+ Ala +
V2,6,7,9,25,27,Su	-,2,-,-,6,7,-,9,-,-,25,27,-,(Sd),Su,-	2	0	0	2		· · · · · · · · · · · · · · · · · · ·
V2,6,7,9,25,Su	-,2,-,-,6,7,-,9,-,-,25,-,-,(Sd),Su,-	0	1	0	1 1		
V2,7,8,9,25,27,Sp	-,2,-,-,7,*,9,-,-,25,27,-,-,(Sp)	1	0	0	1		+
V2,7,8,9,25,27,Sp	-,2,-,-,7,8,9,*,-,25,27,-,-,Sp	1	0	0	1		+
V2,6,7,9,25,27,Sd	-,2,-,-,6,7,-,9,-,-,25,27,-,Sd,-,-	1	0	0	1		+ · · · ·
V2,6,7,9,25,27,Su	-,2,-,-,6,7,-,9,-,-,25,27,-,(Sd),Su,-	1	0	0	1		+
a car and an an an an an		34	11	3	48		

(a) Numbers correspond to yellow rust resistance genes. Sd, Su and Sp designate resistance in Strubes Dickkopf, Suwon92/Omar and Spaldings Prolific respectively.
Avirulence is shown by '----' and parenthesis indicate intermediate reaction.
*Asterisk refers to missing data
BW, DW refers respectively to Breadwheat and Durum Wheat

(+) refers to positive result

Conclusio

Resistance genes *Yr*1,*Yr*3,*Yr*4,*Yr*5,*Yr*10, *Yr*15 and *Yr*32 were still effective against all Syrian isolates whereas the virulences for almost all the widely used resistance genes *Yr*2, *Yr*6, *Yr*7, *Yr*9, *Yr*25 and *Yr*27 were found among the 48 isolates. But virulence for *Yr*8, *Yr*Su, *Yr*Sd and *Yr*Sp occurred at various frequencies. The microsatellite analyses confirmed the prevalence of PstS2 type strain in the Syrian population with very low genotypic diversity.

References

n

Ali, S., A. Gautier, Leconte M., Enjalbert J., de Vallavieille-Pope C., 2011. A rapid genotyping method for an obligate fungal pathogen, Puccinia striiformis f.sp. tritici, based on DNA extraction from infected leaf and Multiplex PCR genotyping. BMC Research Notes, 240.

Ali S., Enjalbert J., Gladieux P., Le conte M., Gautier M., Justesen A.F., Hovmoller M.H., de Vallavieille-Pope C. Origin, migration routes and genetic structure of worldwide populations of the wheat yellow rust pathogen (in prep.). Ali S., Leconte M., Walker A.S., Enjalbert J, de Vallavieille-Pope C., 2010. Reduction in the sex aptitude of worldwide clonal populations of *Puccinia striiformis f.sp. tritici*. Fungal Genetics and Biology, 47, 828-838. Johnson R., R. W. Stubbs, E. Fuchs, and N. H. Chamberlain, 1972 : Nomencalture for physiologic races of Puccinia striiformis infecting wheat. Trans. Br. Mycol. Soc. 58, 475—480. Hovmøller M. S., Yahyaoui A.H., Milus E. A., and A. F. Justesen A. F., 2008. Rapid global spread of two aggressive strains of a wheat rust fungus. Molecular Ecology 17:3818–3826. Walter S., Justesen A. F., Nazari K., Enjalbert J, de Vallavieille-Pope C. and Hovmøller M. S., 2012 : Strain specific SCAR and microsatellite markers (in prep.).

BGRI Meeting, 1-4 September 2012, Beijing, China