





Energy Efficiency Analysis in Relay Assisted Hybrid-ARQ Communications

Mohamad Maaz

Jeudi de la com'

20th September 2012

Outline

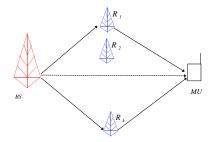
Introduction

- Motivations and system model
- 3 Related works and contributions
 - Theoretical energy efficiency in relay assisted network
 - Simulation results
- 6 Conclusions and future works

Relay assisted cellular networks

Intermediate relays between the base station (BS) and users leads to several gains:

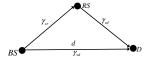
- Coverage enhancement
- Higher data rates
- High cell capacity (number of users)



Motivations and system model

Aim: Energy efficiency analysis in relay assisted HARQ schemes

$$\eta_E = \frac{(1 - PER) \cdot N_b}{\bar{E}_{pkt}} \quad (bits/joule)$$



System protocol

- BS broadcasts the packet to RS and D
- If RS has received the packet and D not yet, RS starts retransmitting the packet
- Each receiving node combines the retransmitted packet with the previous ones by means of Chase combining
- The number of retransmissions is limited to Nmax

Related works

- In [1], the authors studied the energy efficiency for cooperative and non cooperative HARQ schemes for users constrained in outage probability. In contrast, our analysis takes into account the PER
- In [2], the authors studied the end-to-end throughput and the energy efficiency of opportunistic and multi-hop routing protocols without considering the Chase combining technique
- In [3], the throughput of HARQ-CC protocol with cooperation has been analyzed. However, this analysis is complex in comparison to our analysis

Contributions

- New simple analytical model of PER in relay-assisted HARQ-CC schemes
- Energy efficiency analysis in HARQ-CC for relay-assisted schemes with direct link

[1]- I. Stanojev, O. Simeone, Y. Bar-Ness, and K. Dong Ho, "Energy efficiency of non-collaborative and collaborative hybrid-ARQ protocols," IEEE Transactions on Wireless Communications, vol. 8, pp. 326-335, Jan. 2009.

[2]- D. Chiarotto, O. Simeone, and M. Zorzi, "Throughput and Energy Efficiency of Opportunistic Routing with Type-I HARQ in Linear Multihop Networks," in IEEE Global Telecommunications Conference (GLOBECOM 2010), pp. 1-6, Dec. 2010.

[3]- X. Lagrange, "Performance of Chase-Combining HARQ protocol with Cooperation," tech. rep., TRITA - ICT - COS - 1006 ISSN 1653 - 6347 ISRN KHT/COS/R-10/06-SE, 2010.

Delay theoretical model

The average delay in cooperative scheme is:

$$\bar{N}_{t_{coop}} = \bar{N}_{t_s} + \bar{N}_{t_r} \tag{1}$$

御 と く き と く き とし

• The average delay when the source is transmitting:

$$\bar{N}_{t_{s}} = \sum_{n=1}^{N_{max}-1} n \left(Q_{sd}(n) P_{sr}(n-1) + P_{sd}(n) Q_{sr}(n) \right) + N_{max} \left(Q_{sd}(N_{max}) P_{sr}(N_{max}-1) \right) + N_{max} \left(P_{sr}(N_{max}-1) P_{sd}(N_{max}) \right)$$
(2)

where $Q_{sd}(n) = P_{sd}(n-1) - P_{sd}(n)$ and $Q_{sr}(n) = P_{sr}(n-1) - P_{sr}(n)$.

• \bar{N}_{t_r} can be expressed as:

$$\bar{N}_{tr} = \sum_{n'=1}^{N_{max}-1} Q_{sr}(n') \left(\sum_{n=n'+1}^{N_{max}} (n-n') Q_{rd}(n,n') + (N_{max}-n') \cdot P_{rd}(N_{max},n') \right)$$
(3)

Probability of error (1)

• The packet error rate using HARQ-CC is defined as follows:

$$PER_{coop} = 1 - \left(\sum_{n=1}^{N_{max}} Q_s(n) + \sum_{n'=1}^{N_{max}} \sum_{n=n'+1}^{N_{max}} Q_r(n,n')\right)$$
(4)

• $Q_r(n, n')$ is as follows:

$$Q_{r}(n,n') = Q_{sr}(n') \left(P_{rd}(n-1,n') - P_{rd}(n,n') \right)$$
(5)

Q_s(n) is calculated as:

$$Q_{s}(n) = P_{sr}(n-1) \Big(P_{sd}(n-1) - P_{sd}(n) \Big)$$
(6)

• The error probability P(n) can be calculated by:

$$P(n) = \int_{0}^{\infty} \int_{0}^{\infty} \dots \int_{0}^{\infty} f(\gamma_{1}) f(\gamma_{1} + \gamma_{2}) \cdots f(\gamma_{1} + \gamma_{2} + \dots \gamma_{n}) \times p_{\gamma_{sd}}(\gamma_{1}) \cdot p_{\gamma_{sd}}(\gamma_{2}) \cdots p_{\gamma_{sd}}(\gamma_{n}) d\gamma_{1} d\gamma_{2} \dots d\gamma_{n}$$
(7)

Equation (7) can be approximated by:

$$P(n) \approx \underbrace{\int_{0}^{\infty} \int_{0}^{\infty} \dots \int_{0}^{\infty}}_{n \text{ folds}} f(\gamma_{1} + \gamma_{2} + \dots \gamma_{n}) \times p_{\gamma_{sd}}(\gamma_{1}) \cdot p_{\gamma_{sd}}(\gamma_{2}) \cdots p_{\gamma_{sd}}(\gamma_{n}) d\gamma_{1} d\gamma_{2} \dots d\gamma_{n}$$
(8)

Probability of error (2)

• The packet error rate $f(\gamma)$ can be fitted by:

$$f(\gamma) = \begin{cases} a \cdot \exp(-g\gamma) & \text{if } \gamma \ge \gamma_M \\ 1 & \text{otherwise} \end{cases}$$
(9)

where a, g and γ_M depend on the packet length, modulation and coding schemes.

P(n) can be split into three parts as [4]:

$$P(n) = A_n + \sum_{m=1}^{n-1} B_{n,m} + C_n$$
(10)

where A_n , $B_{n,m}$ and C_n can be proved to be:

$$A_n = 1 - \exp\left(-\frac{\gamma_M}{\bar{\gamma}_{sd}}\right) \sum_{k=0}^{n-1} \frac{1}{k!} \left(\frac{\gamma_M}{\bar{\gamma}_{sd}}\right)^k \tag{11}$$

$$B_{n,m} = \left(\frac{\gamma_M}{m!}\right) \left[\frac{1}{1+g\bar{\gamma}_{sd}}\right]^{n-m} \left(\frac{1}{\bar{\gamma}_{sd}}\right)^m \exp\left(-\frac{\gamma_M}{\bar{\gamma}_{sd}}\right)$$
(12)

$$C_n = \left\lfloor \frac{1}{1 + g\bar{\gamma}_{sd}} \right\rfloor'' \exp\left(-\frac{\gamma_M}{\bar{\gamma}_{sd}}\right)$$
(13)

[4] - X. Lagrange, "Throughput of HARQ protocols on a block fading channel," IEEE Communications Letters, vol. 14, pp. 257-259, March 2010.

• $P_{rd}(n, n')$ can be expressed as:

$$P_{rd}(n,n') = \underbrace{\int_{0}^{\infty} \cdots \int_{0}^{\infty}}_{n' \text{ folds}} \underbrace{\int_{0}^{\infty} \cdots \int_{0}^{\infty}}_{n-n' \text{ folds}} f(\gamma_{1})f(\gamma_{1}+\gamma_{2})\cdots$$

$$f(\gamma_{1}+\gamma_{2}+\dots\gamma_{n}) \times p_{\gamma_{s}}(\gamma_{1})\cdots p_{\gamma_{s}}(\gamma_{n'})$$

$$p_{\gamma_{r}}(\gamma_{n'+1})\cdots p_{\gamma_{r}}(\gamma_{n})d\gamma_{1}d\gamma_{2}\dots d\gamma_{n}$$
(14)

• $P_{rd}(n, n')$ can be approximated by:

$$P_{rd}(n,n') \approx \underbrace{\int_{0}^{\infty} \cdots \int_{0}^{\infty}}_{n' \text{ folds}} \underbrace{\int_{0}^{\infty} \cdots \int_{0}^{\infty}}_{n-n' \text{ folds}} f(\gamma_{1} + \gamma_{2} + \dots + \gamma_{n})$$

$$\times p_{\gamma_{s}}(\gamma_{1}) \cdots p_{\gamma_{s}}(\gamma_{n'}) p_{\gamma_{r}}(\gamma_{n'+1}) \cdots p_{\gamma_{r}}(\gamma_{n})$$

$$d\gamma_{1} d\gamma_{2} \dots d\gamma_{n}$$
(15)

個 とくきとくきとう

크

Simulation results: System model parameters

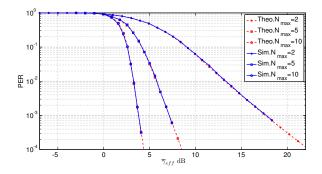
Parameters	B Description	value
P _{txElec}	transmitter circuitry power	20 dBm
No	power spectral density of the noise	-155 dBm/Hz
N _b	number of bits in data packet	1080
R_b	transmission bit rate	150 kbps
R_c	coding rate	1
P _{rxElec}	receiver circuitry power	20 dBm
f _c	carrier frequency	2.4 GHz
au	ACK ratio	0.08125
а	curve fitting parameter	67.7328
g	curve fitting parameter	0.9819
γ_M	SNR fitting parameter	6.3281 dB

Table: System model parameters [5-6]

[5]- Q. Liu, S. Zhou, and G. Giannakis, "Cross-Layer combining of adaptive modulation and coding with truncated ARQ over wireless links," IEEE Transactions on Wireless Communications, vol. 3, pp. 1746-1755, September 2004.

[6]- Z. Ruifeng, J.-M. Gorce, and K. Jaffres-Runser, "Low Bound of Energy- Latency Trade-Off of Opportunistic Routing in Multi-Hop Networks," in ICC'09. IEEE International Conference on Communications, 2009, pp. 1-6, June 2009.

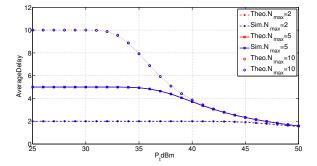
Simulation results: PER versus effective SNR



• The average effective SNR is defined as $\bar{\gamma}_{eff} = \bar{\gamma}_{sd} \cdot \bar{N}_{t_{coop}}$

- The angle between the line joining BS to D and BS to RS is $\pi/6$ radians
- N_{max} = 2, 5 and 10
- Propagation model: COST 231-Hata 139.90 + 34.41. log₁₀(d_l) dB in each link

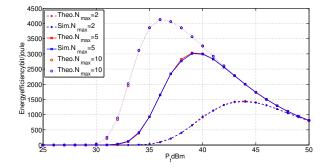
Simulation results: Average delay versus P_t



N_{max} = 2, 5 and 10

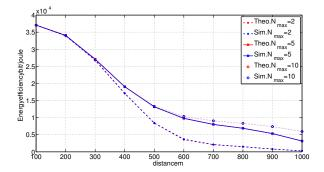
The theoretical approximation matches perfectly the simulated one

Simulation results: Energy efficiency versus P_t



- As N_{max} increases, η_E increases
- There is an optimal power that maximizes η_E

Simulation results: Energy efficiency versus distance



- *P_t* = 35 dBm
- BS, RS and D are collinear
- Higher number of retransmissions is energy efficient

Conclusions

- A simple theoretical analysis for energy efficiency in relay network
- Higher number of allowed retransmissions leads to higher energy efficiency communications
 - · Gain is assessed precisely with our model

Future works

- Resource allocation for OFDMA relay-assisted system for delay constrained users is under investigation
- This resource allocation takes into account the random distribution of users, the retransmission mechanisms and the coding scheme (LDPC)