

On the estimation of Pareto fronts from the point of view of copula theory

Mickaël Binois, Didier Rullière, Olivier Roustant

▶ To cite this version:

Mickaël Binois, Didier Rullière, Olivier Roustant. On the estimation of Pareto fronts from the point of view of copula theory. Information Sciences, 2015, 324, pp.270 - 285. 10.1016/j.ins.2015.06.037. hal-01097403v2

HAL Id: hal-01097403 https://hal.science/hal-01097403v2

Submitted on 23 Jun 2015

HAL is a multi-disciplinary open access archive for the deposit and dissemination of scientific research documents, whether they are published or not. The documents may come from teaching and research institutions in France or abroad, or from public or private research centers. L'archive ouverte pluridisciplinaire **HAL**, est destinée au dépôt et à la diffusion de documents scientifiques de niveau recherche, publiés ou non, émanant des établissements d'enseignement et de recherche français ou étrangers, des laboratoires publics ou privés.

On the estimation of Pareto fronts from the point of view of copula theory

Mickaël Binois †‡ Didier Rullière § Olivier Roustant ‡

Abstract

Given a first set of observations from a design of experiments sampled randomly in the design space, the corresponding set of non-dominated points usually does not give a good approximation of the Pareto front. We propose here to study this problem from the point of view of multivariate analysis, introducing a probabilistic framework with the use of copulas. This approach enables the expression of level lines in the objective space, giving an estimation of the position of the Pareto front when the level tends to zero. In particular, when it is possible to use Archimedean copulas, analytical expressions for Pareto front estimators are available. Several case studies illustrate the interest of the approach, which can be used at the beginning of the optimization when sampling randomly in the design space.

Keywords: Multi-objective optimization, Pareto front, copulas, Archimedean copulas

1 Introduction

Multi-objective optimization (MOO) received a lot of attention recently, including in particular developments on scalarization [22], hybrid approaches [25], evolutionary optimization (see e.g. [7], [10], [52]) or surrogate-based optimization [48]. Since no solution usually minimizes every objective at once, the definition of a solution for a multi-objective optimization problem is generally defined as a compromise: a solution is said to be optimal in the Pareto sense if there exists no other solution which is better for every component. All the optimal points in the objective space form the Pareto front. As a result, optimizers provide a set of non-dominated points to approximate the Pareto front. Methods are then

[†]Renault S.A.S., 78084 Guyancourt, France

[‡]Mines Saint-Étienne, UMR CNRS 6158, LIMOS, F-42023 Saint-Étienne, France, firstname.lastname@mines-stetienne.fr

[§]Université de Lyon, Université Lyon 1, ISFA, Laboratoire SAF, EA2429, 50 avenue Tony Garnier, 69366 Lyon, France, didier.rulliere@univ-lyon1.fr

designed to seek some properties for these sets, such as uniformity and coverage.

Usually an optimization process starts with random sampling, either to generate an initial population or as a basis to construct a metamodel. The current Pareto front estimated from this first sample may be highly variable, especially when only a small number of function evaluations is available, corresponding to time-consuming functions. This is illustrated in Figure 1 for the bi-objective problem ZDT1 [53], with five 50-points initial samples. However, the stochastic nature of sampling provides a probabilistic framework that can be exploited to quantify this variability and to give a better initial localization of the Pareto front. More precisely, if $\mathbf{X} = (X_1, \dots, X_d)$ is a d-dimensional random vector representing the inputs, and f_1, \dots, f_m the objective functions, then the Pareto front should be connected to the extreme level lines of the distribution of $\mathbf{Y} = (f_1(\mathbf{X}), \dots, f_m(\mathbf{X}))$. To investigate such connection is the aim of the paper.

In the mono-objective situation, a similar probabilistic connection is studied by [46] to estimate the value of the extremum. Considering a small sample of n observations (y_1, \ldots, y_n) of \mathbf{Y} , the minimum of \mathbf{Y} is approximated using concepts from extreme order statistics. In multi-objective optimization, the connection seems to be new. Uncertainty quantification around the Pareto front has been recently considered by [4], using conditional simulations of Kriging metamodels and concepts from random sets theory. Whereas such approach is relevant in a sequential algorithm, it may be inappropriate in the initial stage that we consider here, due to a potentially large model error in metamodeling.

In this paper, we give a theoretical framework in which the Pareto front appears as a zero level line of the multivariate distribution $F_{\mathbf{Y}}$ of \mathbf{Y} . This problem is known in the probabilistic literature as support curve estimation (see e.g. [23], [26], [28]). However, the existing methods rely on assumptions, such as domain of attraction or polynomial rate of decrease, that can hardly be checked in an optimization context. As an alternative, we propose to take advantage of copulas [41] which are multivariate probability distributions with uniform marginals, allowing to consider separately the estimation of the marginals and the dependence structure. This allows estimating extreme level lines, without making specific assumptions about domain of attractions. Copulas have already been used in optimization, mainly in the variable space to estimate distribution in evolutionary algorithms, see e.g. [18], [19], [49], while here we focus on the objective space. We propose a first estimation of the Pareto front relying on the empirical copula. Then, we consider the case where the copula belongs to the class of Archimedean copulas, parameterized by a function. This assumption can be checked visually or statistically with specific tests of the literature. If relevant, a better localization of the Pareto front is found. Furthermore, a parametric expression of the approximated Pareto front is available.

The paper is structured as follows. Section 2 proposes alternative definitions of the Pareto front from the point of view of the cumulative distribution function, presents some background about copulas and describes the estimation procedure in the Archimedean case. Section 3 discusses the applicability of the model and more specifically the consequences of the Archimedean copula model. Section 4 illustrates in several configurations the application of the proposed approach to Pareto front localization. Section 5 concludes and describes possibilities for further improvements.

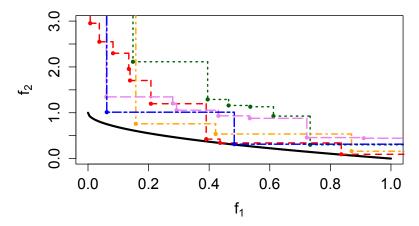


Figure 1: Non-dominated points obtained with 5 different random samples (one color and type of line per sample) of 50 points for the bi-objective problem ZDT1. The true Pareto front is the black solid line.

2 Methodology

The present section describes the interest of using a probabilistic framework in multi-objective optimization by establishing the link between both domains. Based on the resulting theorem, the expression of level lines of the multivariate cumulative distribution functions $F_{\mathbf{Y}}$ using copulas is described as well as a procedure for their estimation. Empirical and parametric model are discussed, with emphasis on Archimedean models.

2.1 Link between Pareto front and level curves

For a variety of methods ranging from evolutionary optimization [10] to surrogate-based methods [45], optimization starts with random sampling in the design space, with uniform sampling or with a random Latin Hypercube. In this case, it is possible to study the resulting observations in the objective space as a set of points.

Specifically, assuming that the outputs can be considered as independent and identically distributed (i.i.d.) random variables, they enter the scope of multivariate analysis.

Let us start with definitions of Pareto dominance and Pareto front, in a minimization context. For two points $\mathbf{y} = (y_1, \dots, y_m)$ and $\mathbf{z} = (z_1, \dots, z_m)$ of \mathbb{R}^m , $m \geq 2$, we first define the respective weak, strict and strong dominance operators \leq , \leq and \leq as:

$$\begin{cases} \mathbf{z} \preceq \mathbf{y} & \Leftrightarrow \quad \forall i = 1, \dots, m, \ z_i \leq y_i, \\ \mathbf{z} \preceq \mathbf{y} & \Leftrightarrow \quad \forall i = 1, \dots, m, \ z_i \leq y_i \text{ and } \exists i \in \{1, \dots, k\}, \ z_i < y_i, \\ \mathbf{z} \prec \mathbf{y} & \Leftrightarrow \quad \forall i = 1, \dots, m, \ z_i < y_i. \end{cases}$$

The expression weak dominance is used here as in [54], section 14.2, or [36], strict dominance as in [8], Definition 2.1, and strong dominance as in [9], section 2.4.5. Strict dominance is usually referred simply as dominance or Pareto dominance. Notice that the terminology or symbols employed differ among authors.

Consider a subset \mathbf{G} of \mathbb{R}^m . We define here the Pareto front \mathcal{P} of the set \mathbf{G} as the subset of \mathbf{G} of all points that are weakly dominated only by themselves:

$$\mathbf{y} \in \mathcal{P} \iff \{\mathbf{z} \in \mathbf{G}, \, \mathbf{z} \preccurlyeq \mathbf{y}\} = \{\mathbf{y}\}\$$
 (1)

This definition coincides with the more classical definition of Pareto front using strict dominance. The Pareto front is the set of Pareto optimal points, that are not strictly dominated:

$$\mathbf{y} \in \mathcal{P} \iff \forall \mathbf{z} \in \mathbf{G}, \neg (\mathbf{z} \leq \mathbf{y}) ,$$
 (2)

where \neg is the logical not operator. The link with Equation (1) can be shown using the fact that from Equation (2), if $\mathbf{y} \in \mathcal{P}$, $\{\mathbf{z} \in \mathbf{G}, \mathbf{z} \leq \mathbf{y}\} = \emptyset$ and using $\mathbf{z} \leq \mathbf{y} \Leftrightarrow (\mathbf{z} \leq \mathbf{y} \text{ and } \mathbf{z} \neq \mathbf{y})$. This link has also been noticed, e.g. in [50]. Definitions of weak Pareto front exist in the literature, using strong dominance, where $\mathbf{y} \in \mathcal{P}_{\text{weak}} \Leftrightarrow \forall z \in \mathbf{G}, z \not\prec y$, implying that $\mathcal{P} \subset \mathcal{P}_{\text{weak}}$.

Now assume that $\mathbf{G} = \mathbf{f}(\mathbf{E})$ is the image of a set $\mathbf{E} \subseteq \mathbb{R}^d$ by a vector-valued objective function $\mathbf{f} : \mathbf{E} \to \mathbb{R}^m$, with $\mathbf{f}(\mathbf{x}) = (f_1(\mathbf{x}), \dots, f_m(\mathbf{x})), \mathbf{x} \in \mathbf{E}$. Then, the Pareto front of \mathbf{f} is defined as the Pareto front of the image set \mathbf{G} . In this case we retrieve the usual interpretation that a solution in the objective space is Pareto-optimal if there exists no other solution which is better in every component: for $\mathbf{y} \in \mathbf{G}$, there exists no $\mathbf{z} \in \mathbf{G}$ such that $\mathbf{z} \preccurlyeq \mathbf{y}$ and $\mathbf{z} \neq \mathbf{y}$.

Assume that **X** is a random vector with values in **E** and denote $\mathbf{Y} = (Y_1, \dots, Y_m)$ with $Y_i = f_i(\mathbf{X})$. Then if **Y** has an absolutely continuous distribution with respect

to the Lebesgue measure in \mathbf{G} , one easily gets $\mathbf{y} \in \mathcal{P} \Rightarrow \mathbb{P}\left[\mathbf{Y} \in \{\mathbf{z} \in \mathbf{G}, \mathbf{z} \leq \mathbf{y}\}\right] = 0$. As a direct consequence, denoting $F_{\mathbf{Y}}(\mathbf{y}) = \mathbb{P}\left[\mathbf{Y} \leq \mathbf{y}\right]$ the multivariate cumulative distribution function of \mathbf{Y} ,

$$\mathbf{y} \in \mathcal{P} \Rightarrow F_{\mathbf{Y}}(\mathbf{y}) = 0.$$
 (3)

The Pareto front thus belongs to the zero level set of $F_{\mathbf{Y}}$, $\{\mathbf{y} \in \mathbf{G}, F_{\mathbf{Y}}(\mathbf{y}) = 0\}$, which enlightens the connection between Pareto front and level sets of $F_{\mathbf{Y}}$.

Define the upper level set $L_{\alpha}^F = \{\mathbf{y} \in \mathbb{R}^m, F_{\mathbf{Y}}(\mathbf{y}) \geq \alpha\}$ with $\alpha \in (0,1)$, and the corresponding level line $\partial L_{\alpha}^F = \{\mathbf{y} \in \mathbb{R}^m, F_{\mathbf{Y}}(\mathbf{y}) = \alpha\}$. The following main result is that the upper level set L_{α}^F converges towards the area dominated by the Pareto front, when α tends to 0. This seems quite natural, as illustrated in Figure 2. However, the rigorous proof involves topological arguments that are different in the continuous and discrete case. Some pitfalls are that for $\alpha > 0$, L_{α}^F is not necessarily included in \mathcal{Y} , as illustrated in Figure 2, and that all points of \mathcal{Y} are not necessarily dominated by the Pareto front, as when $\mathcal{Y} = \mathbb{R}^m$ for some unbounded objective functions.

Theorem 2.1. Consider a random vector \mathbf{Y} which admits a probability density function $f_{\mathbf{Y}}$ with respect to the Lebesgue measure on \mathbb{R}^m , and denote by \mathcal{Y} its support (i.e. the essential support of the function $f_{\mathbf{Y}}$). Let \mathcal{P} be the Pareto front of the set \mathcal{Y} . Define the respective weakly and strongly dominated sets:

$$\mathcal{P}^{\succcurlyeq} = \bigcup_{\mathbf{y} \in \mathcal{P}} \left\{ \mathbf{z} \in \mathbb{R}^m \, , \, \mathbf{y} \preccurlyeq \mathbf{z} \right\} \ \text{and} \ \mathcal{P}^{\succ} = \bigcup_{\mathbf{y} \in \mathcal{P}} \left\{ \mathbf{z} \in \mathbb{R}^m \, , \, \mathbf{y} \prec \mathbf{z} \right\} \, .$$

If all points of \mathcal{Y} are dominated by the Pareto front, i.e. $\mathcal{Y} \subseteq \mathcal{P}^{\triangleright}$, then the dominated area is obtained as the union of all upper level sets:

$$\mathcal{P}^{\succ} = \bigcup_{\alpha > 0} L_{\alpha}^{F}.$$

As a consequence we have $\lim_{\alpha \to 0} \mathbb{P}\left[\mathbf{Y} \in L_{\alpha}^{F}\right] = \mathbb{P}\left[\mathbf{Y} \in \mathcal{P}^{\succ}\right] = 1.$

Proof. We want to prove that the dominated area is equal to the area dominated by the set $L_0 = \bigcup_{\alpha>0} L_{\alpha}^F$.

- $L_0 \subseteq \mathcal{P}^{\succ}$: It is sufficient to prove that if $\mathbf{y} \notin \mathcal{P}^{\succ}$, then $F_{\mathbf{Y}}(\mathbf{y}) = 0$.
 - Assume first that $\mathbf{y} \notin \mathcal{P}^{\triangleright}$, $F_{\mathbf{Y}}(\mathbf{y}) = \mathbb{P}\left[\mathbf{Y} \preccurlyeq \mathbf{y}\right] = \mathbb{P}\left[\mathbf{Y} \in \left\{\mathbf{z} \in \mathcal{Y}, \mathbf{z} \preccurlyeq \mathbf{y}\right\}\right]$. One can show that if $\mathbf{y} \notin \mathcal{P}^{\triangleright}$ and if $\mathbf{z} \preccurlyeq \mathbf{y}$ then $\mathbf{z} \notin \mathcal{P}^{\triangleright}$, so that $\left\{\mathbf{z} \in \mathbb{R}^{m}, \mathbf{z} \preccurlyeq \mathbf{y}\right\} \cap \mathcal{Y} = \emptyset$, since by assumption $\mathcal{Y} \subseteq \mathcal{P}^{\triangleright}$, and $F_{\mathbf{Y}}(\mathbf{y}) = \mathbb{P}\left[\mathbf{Y} \in \emptyset\right] = 0$.

- Now assume that $\mathbf{y} \in \mathcal{P}^{\triangleright} \setminus \mathcal{P}^{\triangleright}$. One can show that the Lebesgue measure $\mu(\mathcal{P}^{\triangleright} \setminus \mathcal{P}^{\triangleright}) = 0$: Otherwise, there would exist an hypercube $\prod_{i=1}^{m} [a_i, b_i]$ included in $\mathcal{P}^{\triangleright} \setminus \mathcal{P}^{\triangleright}$ such that for all $i = 1, ..., m, b_i > a_i$; This would be in contradiction with $\mathbf{b} = (b_1, ..., b_m) \in \mathcal{P}^{\triangleright}$. Now, $F_{\mathbf{Y}}(\mathbf{y}) = \mathbb{P}[\mathbf{Y} \preceq \mathbf{y}] = \mathbb{P}[\mathbf{Y} \preceq \mathbf{y} \text{ and } \mathbf{Y} \in \mathcal{P}^{\triangleright}]$ since by assumption $\mathcal{Y} \subseteq \mathcal{P}^{\triangleright}$. This probability is equal to $\mathbb{P}[\mathbf{Y} \preceq \mathbf{y} \text{ and } \mathbf{Y} \in \mathcal{P}^{\triangleright} \setminus \mathcal{P}^{\triangleright}]$ because $\mathbf{y} \notin \mathcal{P}^{\triangleright}$ and $\mathbf{Y} \preceq \mathbf{y} \Rightarrow \mathbf{Y} \notin \mathcal{P}^{\triangleright}$. Thus this probability is 0 by absolute continuity of \mathbf{Y} since $\mu(\mathcal{P}^{\triangleright} \setminus \mathcal{P}^{\triangleright}) = 0$.
- $\mathcal{P}^{\succ} \subseteq L_0$: Recall that the complementary set \mathcal{Y}^C of the support \mathcal{Y} is defined as the union of all open sets Ω such that $f_{\mathbf{Y}}(.) = 0$ almost everywhere on Ω . Let $\mathbf{y} \in \mathcal{P}^{\succ}$, $\exists \mathbf{y}^* \in \mathcal{P}$ such that $\mathbf{y}^* \prec \mathbf{y}$. Denote $D_{\mathbf{y}} = \{\mathbf{z} \in \mathbb{R}^m, \mathbf{z} \preccurlyeq \mathbf{y}\}$. There exists an open set $B_{\mathbf{y}^*} \subseteq D_{\mathbf{y}}$ which contains \mathbf{y}^* . Now, we show that we cannot have $\mathbb{P}[\mathbf{Y} \preccurlyeq \mathbf{y}] = 0$. Otherwise, by assumption of absolute continuity of \mathbf{Y} , this would imply that almost everywhere $f_{\mathbf{Y}}(.) = 0$ on $D_{\mathbf{y}}$. Then $B_{\mathbf{y}^*}$ would be an open set belonging to \mathcal{Y}^C . This would be in contradiction with $\mathcal{P} \subseteq \mathcal{Y}$, by definition of \mathcal{P} , which implies that the non-empty set $\mathcal{P} \cap B_{\mathbf{y}^*} \subseteq \mathcal{Y}$. Thus necessarily $\mathbb{P}[\mathbf{Y} \preccurlyeq \mathbf{y}] > 0$, and there exists $\alpha > 0$ such that $\mathbf{y} \in L^F_{\alpha}$. Therefore $\mathcal{P}^{\succ} \subseteq L_0$.

Given that $\mathbb{P}[\mathbf{Y} \in \mathcal{P}^{\triangleright}] = 1$ and $\mathbb{P}[\mathbf{Y} \in \mathcal{P}^{\triangleright} \setminus \mathcal{P}^{\triangleright}] = 0$, the last part of the proposition is obtained by considering a decreasing sequence α_n and $L_{\alpha_n}^F$ and using Proposition 1.27 in [5].

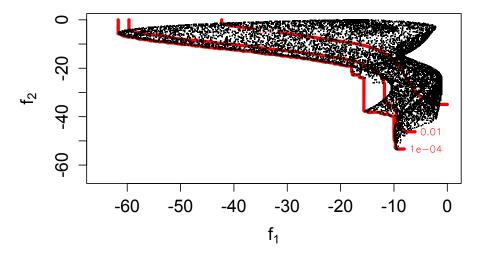


Figure 2: Level lines ∂L_{α}^{F} with $\alpha = 0.0001$, 0.01, 0.1 of the empirical cumulative distribution function of $\mathbf{f}(\mathbf{X})$ obtained with sampled points (in black), showing the link between the level line of level α and the Pareto front \mathcal{P} (apart from the vertical and horizontal components), as α tends to zero.

The case when G is discrete is also of practical interest and the corresponding result is detailed in Remark 1, slightly differing from Theorem 2.1.

Remark 1. Let \mathbf{Y} be a discrete random vector with support \mathcal{Y} . Let \mathcal{P} be the Pareto front of the set \mathcal{Y} . Assume that all points of the support \mathcal{Y} are dominated, i.e., $\mathcal{Y} \subseteq \mathcal{P}^{\succeq}$. Then

$$\mathcal{P}^{\succcurlyeq} = \bigcup_{\alpha > 0} L_{\alpha}^{F}.$$

Proof. Denote $L_0 = \bigcup_{\alpha>0} L_\alpha^F$. As **Y** is a discrete random vector, for any $\mathbf{y} \in \mathcal{Y}$, by definition of the support $\mathbb{P}[\mathbf{Y} = \mathbf{y}] > 0$. Now let us show that $\mathcal{P}^{\succeq} = L_0$.

- $\mathcal{P}^{\succcurlyeq} \subseteq L_0$: For any $\mathbf{z} \in \mathcal{P}^{\succcurlyeq}$, there exists $\mathbf{y} \in \mathcal{P}$ such that $\mathbf{y} \leq \mathbf{z}$. Now for any $\mathbf{y} \in \mathcal{P}$, as $\mathcal{P} \subseteq \mathcal{Y}$ by definition of the Pareto front, then $\mathbb{P}[\mathbf{Y} = \mathbf{y}] > 0$. Then $\mathbb{P}[\mathbf{Y} \leq \mathbf{z}] \geq \mathbb{P}[\mathbf{Y} \leq \mathbf{y}] > 0$ and $\mathcal{P}^{\succcurlyeq} \subseteq L_0$.
- $L_0 \subseteq \mathcal{P}^{\triangleright}$: Let $\mathbf{y} \in L_{\alpha}^F$, $\alpha > 0$, then $\mathbb{P}[\mathbf{Y} \preceq \mathbf{y}] \geq \alpha$. As $\mathbb{P}[\mathbf{Y} \preceq \mathbf{y}] = \sum_{\mathbf{y}_0 \in \mathcal{Y}, \mathbf{y}_0 \preceq \mathbf{y}} \mathbb{P}[\mathbf{Y} = \mathbf{y}_0] > 0$, there exists $\mathbf{y}_0 \in \mathcal{Y}$ such that $\mathbf{y}_0 \preceq \mathbf{y}$. Since by assumption $\mathcal{Y} \subseteq \mathcal{P}^{\triangleright}$, $\mathbf{y}_0 \in \mathcal{P}^{\triangleright}$ and since $\mathbf{y}_0 \preceq \mathbf{y}$, one gets $\mathbf{y} \in \mathcal{P}^{\triangleright}$.

2.2 Expression of level curves using copulas

The m-dimensional distribution function $F_{\mathbf{Y}}$ contains all the information about the problem at hand, in particular about the Pareto front. The copula framework offers the possibility to study the dependence on the level lines separately from the univariate marginal distributions. Furthermore, under a particular Archimedean hypothesis detailed hereafter, the level lines have a parametric expression. To distinguish between the objective space and the copula space, we denote by $\mathbf{y} = (y_1, \ldots, y_m) \in \mathbb{R}^m$ vectors in the objective space and by $\mathbf{u} = (u_1, \ldots, u_m) \in [0, 1]^m$ vectors in the copula space.

2.2.1 Short summary on copulas

Consider some continuous random variables $Y_1, ..., Y_m$, and write $F_i(y_i) = \mathbb{P}[Y_i \leq y_i]$ the univariate cumulative distribution functions (cdf) of Y_i , i = 1, ..., m.

For independent random variables, the joint distribution of (Y_1, \ldots, Y_m) is $F_{\mathbf{Y}}(y_1, \ldots, y_m) = \mathbb{P}[Y_1 \leq y_1, \ldots, Y_m \leq y_m] = \mathbb{P}[Y_1 \leq y_1] \cdot \ldots \cdot \mathbb{P}[Y_m \leq y_m]$, so that $F_{\mathbf{Y}}(y_1, \ldots, y_m) = C_{\perp}(F_1(y_1), \ldots, F_m(y_m))$, where the product function $C_{\perp}(u_1, \ldots, u_m) = u_1 \ldots u_m$ is called the independence copula.

More generally, for possibly dependent random variables, Sklar's theorem [47] states that for any continuous multivariate distribution function $F_{\mathbf{Y}}$, there is a unique copula function C such that:

$$F_{\mathbf{Y}}(y_1,\ldots,y_m) = C(F_1(y_1),\ldots,F_m(y_m)).$$

Copulas are essential tools for separating the univariate marginal distributions and the dependence structure of a random vector: first, a random vector has independent components if and only if $C = C_{\perp}$ (See [16], Th. 2.5), making copulas more reliable than other dependence measures such as linear correlation coefficients. Moreover, strictly increasing transformations g_1, \ldots, g_m of the underlying random variables Y_1, \ldots, Y_m do not change the copula of the joint random vector $(g_1(Y_1), \ldots, g_m(Y_m))$ (See [16], Th. 2.6). At last, by Sklar's theorem, a copula uniquely determines the joint distribution with given margins.

There naturally exist some constraints on copula functions. For continuous distributions, a function $C:[0,1]^m \to [0,1]$ is a m-dimensional copula if C is a joint cumulative distribution function of a m-dimensional random vector on the unit cube $[0,1]^m$ with uniform marginals, i.e. if there exist random variables U_1, \ldots, U_m , uniformly distributed on [0,1], such that

$$C(u_1,\ldots,u_d) = \mathbb{P}\left[U_1 \le u_1,\ldots,U_m \le u_m\right].$$

Other classical properties like bounds on $C(u_1, \ldots, u_d)$ are given in [41].

2.2.2 Level curve expressions

Consider the Pareto front associated with the vector-valued objective function $\mathbf{f}: \mathbf{E} \to \mathbb{R}^m$, with $\mathbf{f}(\mathbf{x}) = (f_1(\mathbf{x}), \dots, f_m(\mathbf{x})), \mathbf{x} \in \mathbf{E}$. We have seen in Theorem 2.1 that it was directly linked with level curves of the random vector $\mathbf{Y} = (Y_1, \dots, Y_m)$ where $Y_i = f_i(\mathbf{X}), i = 1, \dots, m$. We now use the copula framework to express these level curves.

From now on, we consider that the F_i 's are continuous and invertible functions. Recall that the marginal distribution of Y_i is denoted F_i and that from Sklar's theorem [47], there is a unique copula function C such that:

$$F_{\mathbf{Y}}(y_1,\ldots,y_m) = C(F_1(y_1),\ldots,F_m(y_m)),$$

thus we can write for $\mathbf{u} \in [0,1]^m$:

$$C(u_1,\ldots,u_m) = F_{\mathbf{Y}}(F_1^{-1}(u_1),\ldots,F_m^{-1}(u_m)).$$

Let $\alpha \in (0,1)$. The α -level lines of C, i.e. $\{\mathbf{u} \in [0,1]^m, C(u_1,\ldots,u_m) = \alpha\}$ are denoted ∂L_{α}^C . They are connected to the level lines ∂L_{α}^F of $F_{\mathbf{Y}}$ by the following relationship:

$$\partial L_{\alpha}^{F} = \left\{ (y_{1}, \dots, y_{m}) = (F_{1}^{-1}(u_{1}), \dots, F_{m}^{-1}(u_{m})) \in \mathbb{R}^{m}, \mathbf{u} \in \partial L_{\alpha}^{C} \right\}.$$

It follows that given a model of the copula and given the marginals, the levels lines of $F_{\mathbf{Y}}$ are obtained without additional effort. We describe next a specific

model of copula which allows a parametric expression of those level lines. The methods to estimate both the copula model and the marginals will be detailed in Section 2.3.

2.2.3 Parametric form in the Archimedean case

A parametrization of the Pareto front has sometimes been proposed based on a metamodel of one output in function of the others [24] or using B-splines [2]. It seems that in both cases the results do not necessarily follow the Pareto dominance, which might cause problems when dealing with Pareto fronts. Here we propose a method usable with any number of points, after sampling randomly in the design space, and respecting (weak) Pareto dominance for the proposed results.

Among other available parametric models of copulas (see e.g. [42]), a practical class of copula is the class of Archimedean copula, see e.g. [39]. The family of Archimedean copulas is a flexible family that depends on a real function $\phi : \mathbb{R}^+ \to [0,1]$, called the generator of the copula. An Archimedean copula is defined by

$$C_{\phi}(u_1,\ldots,u_m) = \phi\left(\phi^{-1}(u_1) + \ldots + \phi^{-1}(u_m)\right),$$

where the function ϕ^{-1} is the generalized inverse of the generator ϕ :

$$\phi^{-1}(t) = \inf \left\{ x \in \mathbb{R}^+, \phi(x) \le t \right\}$$
.

Note that depending on the author, ϕ and ϕ^{-1} are sometimes swapped. The generator ϕ is supposed to be continuous, m-monotone (see [39], which implies convexity), strictly decreasing on $[0, \phi^{-1}(0)]$ with $\phi(0) = 1$ and $\lim_{x \to +\infty} \phi(x) = 0$. If $\phi(x) > 0$ for all $x \in \mathbb{R}^+$, the generator and the corresponding Archimedean copula are said to be *strict*, otherwise they are called *non-strict*.

Also ϕ can be seen as a particular univariate survival function, so that in the following we will say that $\psi_0 = \phi^{-1}(0)$ is the *end-point* of the generator, with $\psi_0 < +\infty$ for non-strict generators, and $\psi_0 = +\infty$ for strict generators. Examples of generators of Archimedean copula models are given in Table 1. Clayton, Gumbel and Frank families are respectively numbered No. 1, No. 4 and No. 5 in [41], along with more examples of strict and non-strict copulas.

The interest of representing C with an Archimedean copula (or a transformed copula [12]) is that we know how to express parametrically the level curves of such copulas, and consequently those of $F_{\mathbf{Y}}$.

	$\phi(t)$	Θ	strict
Independent	$\exp(-t)$		yes
Clayton	$(1+\theta t)^{-1/\theta}$	$[-1,\infty)\backslash\{0\}$	$\theta > 0$
Gumbel	$\exp\left(-t^{1/ heta}\right)$	$[1,\infty)$	yes
Frank	$-\frac{1}{\theta} \log(1 + \exp(-t)(\exp(-\theta) - 1))$	$\mathbb{R} \setminus \{0\}$	yes
No. 2 in [41]	$1-t^{1/\theta}$	$[1,\infty)$	no

Table 1: Example of generators of classical Archimedean copulas from [35, 41], with Θ the definition domain of the parameter θ .

Proposition 2.1 (Level curves for an Archimedean copula). Let S denotes the simplex $S = \{ \mathbf{s} \in [0,1]^m, s_1 + \ldots + s_m = 1 \}$. If C_{ϕ} is an Archimedean copula with generator ϕ then for all $\alpha \in (0, \psi_0)$, we have

$$\partial L_{\alpha}^{C_{\phi}} = \left\{ \mathbf{u} \in [0, 1]^m, \ u_i = \phi \left(s_i \phi^{-1}(\alpha) \right), \ 1 \le i \le m, \ \mathbf{s} \in \mathcal{S} \right\}, \tag{4}$$

and the level lines of $F_{\mathbf{Y}}$ are expressed as:

$$\partial L_{\alpha}^{F} = \left\{ \mathbf{y} \in \mathbb{R}^{m}, y_{i} = F_{i}^{-1}(u_{i}), u_{i} = \phi\left(s_{i}\phi^{-1}(\alpha)\right), 1 \leq i \leq m, \mathbf{s} \in \mathcal{S} \right\}$$
 (5)

Proof. For an Archimedean copula with generator ϕ , the level curve of level $\alpha > 0$ is $\partial L_{\alpha}^{C_{\phi}} = \{ \mathbf{u} \in [0,1]^m, C_{\phi}(u_1,\ldots,u_m) = \alpha \}$. Let $\mathbf{u} \in [0,1]^m, \mathbf{u} \in \partial L_{\alpha}^{C_{\phi}} \Leftrightarrow C_{\phi}(u_1,\ldots,u_m) = \alpha \Leftrightarrow \phi\left(\phi^{-1}(u_1) + \ldots + \phi^{-1}(u_m)\right) = \alpha$.

Suppose that in addition $\alpha \in (0, \psi_0)$, then $\mathbf{u} \in \partial L_{\alpha}^{C_{\phi}} \Leftrightarrow \frac{\phi^{-1}(u_1) + \ldots + \phi^{-1}(u_m)}{\phi^{-1}(\alpha)} = 1$.

By re-parameterizing with $s_i = \phi^{-1}(u_i)/\phi^{-1}(\alpha)$, $1 \le i \le m$ (equivalent to $u_i = \phi(s_i\phi^{-1}(\alpha))$), we obtain that those s_i belongs to the simplex \mathcal{S} . Hence $\partial L_{\alpha}^{C_{\phi}} = \{\mathbf{u} \in [0,1]^m, u_i = \phi(s_i\phi^{-1}(\alpha)), 1 \le i \le m, \mathbf{s} \in \mathcal{S}\}$.

The expression of ∂L^F_{α} follows from the connection between ∂L^F_{α} and $\partial L^{C_{\phi}}_{\alpha}$.

Other parameterizations of level curves of $F_{\mathbf{Y}}$ can be found in the literature (see e.g. [12], Proposition 2.4.).

A difference between strict and non-strict generators lies in the behavior of the level lines when α tends to 0:

Definition 2.1 (zero set, from [35, 41], extended to $m \ge 2$). The zero set of a copula C is the set

$$S_0 = \{ \mathbf{u} \in [0,1]^m, C(u_1, \dots, u_m) = 0 \}.$$

The Lebesgue measure on \mathbb{R}^m of this zero set S_0 will be denoted m_{S_0} .

As recalled in [35], based on [41], the zero set is of Lebesgue measure zero if and only if the copula is strict. In the other case, for non-strict generators, the boundary of the zero set, $\{\mathbf{u} \in [0,1]^m, \phi^{-1}(u_1) + \ldots + \phi^{-1}(u_m) = \psi_0\}$ is called the zero curve of C_{ϕ} . For such a non-strict Archimedean copula and with m=2, the zero curve can be expressed with

$$\partial L_0^{C_\phi} = \left\{ (u_1, u_2) \in [0, 1]^2, u_2 = \phi(\phi^{-1}(0) - \phi^{-1}(u_1)) \right\}.$$

This form can be extended to any dimension m by writing the m^{th} output as a function of the m-1 first ones. Still when m=2, setting $\psi=\phi^{-1}$, the probability mass of the zero curve is equal to $-\frac{\psi(0)}{\psi'(0^+)}$ (cf. Theorem 4.3.3. in [41]).

Figure 3 illustrates the different cases described on the level lines of the copulas. With strict generators, the level lines converge towards the axis $[0, \infty) \times \{0\}$ and $\{0\} \times [0, \infty)$ as α tends to zero. This is not the case for non-strict generators, where zero sets have a strictly positive Lebesgue measure m_{S_0} , as visible on lower left corners of center and right panels of Figure 3.

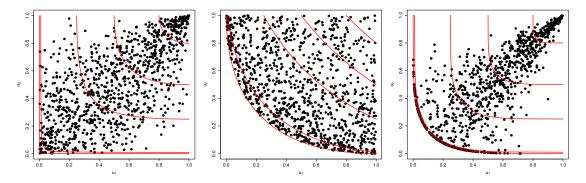


Figure 3: Scatterplots of samples of a thousand points $\mathbf{U}^1, \dots, \mathbf{U}^{1000}$ from Archimedean copulas with different generators and level lines with $\alpha = \{0, 0.01, 0.25, 0.5, 0.8\}$. Left: strict generator (Gumbel copula with $\theta = 2$). Center: non-strict generator (Clayton copula with $\theta = -0.8$). Right: non-strict generator with a probability mass on the zero curve (copula No.2 from [41] with $\theta = 5$).

As a summary, the Archimedean family of copulas has the advantage to be very flexible (it is indexed by a whole real function), to provide simple parametric expressions of the level curves, and to distinguish naturally degenerated or non degenerated Pareto front (via strict or non-strict generators). Note that other quantities related to the level curves, such as Kendall distributions, are derivable in the Archimedean case ([40], Section 2). In the next section, we explain how to get an approximation of the Pareto front \mathcal{P} from this parametric expression of $\partial L_{\alpha}^{C_{\phi}}$. The relevance of this Archimedean model in practice is the subject of Section 3.

2.3 Estimation of the level lines

When working with black-box functions in order to find Pareto optimal solutions, the marginal distribution functions and copulas of the output \mathbf{Y} must be estimated from the data. In the general case, only empirical estimation is possible while supposing that the copula is Archimedean gives parametric expressions for the level lines.

We aim here at proposing estimators of the level lines ∂L_{α}^{F} for small values of α . In particular, when α tends to 0, ∂L_{α}^{F} is directly related to the Pareto front \mathcal{P} (see Theorem 2.1). As shown in Section 2.2.2, ∂L_{α}^{F} can be expressed as a function of ∂L_{α}^{C} and F_{1}, \ldots, F_{m} . For $\alpha \in (0,1)$, the proposed plug-in estimators of the α -level lines are thus of the form

$$\widehat{\partial L}_{\alpha}^{F} = \left\{ (y_1, \dots, y_m) = (\widehat{F}_1^{-1}(u_1), \dots, \widehat{F}_m^{-1}(u_m)) \in \mathbb{R}^m, \mathbf{u} \in \partial L_{\alpha}^{\widehat{C}} \right\}, \tag{6}$$

where \hat{C} and $\hat{F}_1, \dots, \hat{F}_m$ are respective estimators of C and F_1, \dots, F_m , and where $\hat{F}_1^{-1}, \dots, \hat{F}_m^{-1}$ are generalized pseudo inverse of $\hat{F}_1, \dots, \hat{F}_m$.

The proposed estimator of the Pareto front will be

$$\widehat{\mathcal{P}} = \widehat{\partial L}_{\alpha^*}^F$$

where $\alpha^* \in [0,1)$ is a small level value whose choice will be discussed hereafter. In the following, we first investigate the case where \hat{C} is an empirical copula, and then the case where \hat{C} is an Archimedean copula with generator ϕ .

2.3.1 Empirical copula

Several estimators of an empirical copula can be proposed, see e.g. [11] and [43]. Consider a set of n observations in \mathbb{R}^m : $\left\{\mathbf{Y}^k=(Y_1^k,\ldots,Y_m^k)\right\}_{k=1,\ldots,n}$. Corresponding pseudo-observations are defined as $\left\{\mathbf{U}^k=(U_1^k,\ldots,U_m^k)\right\}_{k=1,\ldots,n}$, with

$$U_i^k = \frac{1}{n+1} \sum_{i=1}^n \mathbb{1}_{\{Y_i^j \le Y_i^k\}}, \quad i \in \{1, \dots, m\},$$
 (7)

where $\mathbb{1}$ is the indicator function such that $\mathbb{1}_A = 1$ if the event A occurs and $\mathbb{1}_A = 0$ otherwise. The empirical copula can be estimated using the following formula:

$$\hat{C}_n(u_1, \dots, u_m) = \frac{1}{n} \sum_{k=1}^n \mathbb{1}_{\left\{U_1^k \le u_1, \dots, U_m^k \le u_m\right\}}.$$
 (8)

This is in fact the empirical distribution of the (normalized) ranks of the data. More details can be found in [11] and [43].

The empirical copula \hat{C}_n being a step function, we mostly consider its level sets: $L_{\alpha}^{\hat{C}_n} = \left\{ \mathbf{u} \in [0,1]^m, \hat{C}_n(u_1,\ldots,u_n) \geq \alpha \right\}$. In this case, different values of α may lead to the same level sets. An estimator of the level lines can be obtained by considering the frontiers of these upper level sets. This operation may be computationally costly, especially in large dimension. Furthermore, no simple analytical expression is available for these frontiers, justifying the use of parametric models when they are relevant.

2.3.2 Estimation in the Archimedean case

We consider here the case where the copula C is estimated by an Archimedean copula \hat{C}_{ϕ} , having a generator ϕ . There exists a vast literature on the estimation of Archimedean copulas, see for example [20] or [33]. In the case of parametric estimation, methods to fit an Archimedean copula C_{ϕ} rely for instance on Maximum Likelihood estimation or on dependence measures. A review of these methods and associated parameters estimators can be found e.g. in [34].

An important option is to consider a non-strict Archimedean copula, for which one has to estimate the end-point of the generator $\psi_0 = \phi^{-1}(0) = \inf\{x \in \mathbb{R}^+, \phi(x) = 0\}$. In parametric estimation, a recent method has been proposed in [35]. Among admissible parameters leading the zero curve to dominate all pseudo-observations, the choice is based on the functional form of the zero curve of the copula. The selected parameter is the one giving the closest zero curve to the pseudo-observations, under the assumption that the Lebesgue measure of the zero set is monotone with respect to the parameter. More formally, considering that the generator depends on ψ_0 and other parameters $\theta \in \Theta$, selected parameters are:

$$(\psi_0^*, \theta^*) = \underset{(\psi_0, \theta) \in \mathbb{R}^{*+} \times \Theta}{\operatorname{argmax}} m_{S_0}(\psi_0, \theta) \ s.t. \ \mathbf{U}^k \notin S_0, 1 \le k \le n,$$

$$(9)$$

where $m_{S_0}(\psi_0, \theta)$ represents the Lebesgue measure of the zero set S_0 of the copula (see Definition 2.1).

In the case of non-parametric estimation, among other different possible estimation procedures, one can cite [14] or [21]. Under what is called Frank's condition (see [17]), the Archimedean copula is uniquely determined by its diagonal section $\delta(u) = C(u, \ldots, u), \ u \in [0, 1]$. For more details about the diagonal section of a copula, we refer to [32]. In this paper, for strict generators, we use a non-parametric estimator of the generator ϕ , based on an initial estimator of the diagonal section of the empirical copula, as detailed in Algorithm 2 in [13].

We summarize in Algorithm 1 a possible framework for estimating an Archimedean copula. One assumes that a catalog of methods is available along with the corresponding estimation procedures of the generators from the data. It may

include parametric strict and non-strict estimators, and non-parametric strict estimators. In our applications examples, we used strict generators Clayton, Gumbel, Frank, non-strict generators of copula No. 1 and No. 2 (see Table 1) with parametric estimation and in addition the non-parametric generator estimation from [13]. As discussed above, for each method an estimation procedure giving parameters from a data is available. The user has to select methods he wants to try. In order to select the best candidate model, it is possible to estimate a distance between the empirical copula \hat{C}_n and a fitted copula C_ϕ , based on an integrated mean squared error (IMSE): $\int_{[0,1]^m} (\hat{C}_n(\mathbf{u}) - C_\phi(\mathbf{u}))^2 du_1 \dots du_m \text{ or with}$

a root mean squared error (RMSE): $\sqrt{\frac{1}{n}\sum_{i=1}^{n}(\hat{C}_{n}(\mathbf{U}^{i})-C_{\phi}(\mathbf{U}^{i}))^{2}}$. Notice that if the resulting distance is too high or if the Archimedean assumption seems irrelevant (see further Section 3), one may keep the empirical copula.

Algorithm 1 Estimation of the Archimedean copula

Input: Select candidates methods among a given catalog of generators (e.g. parametric strict and non strict, non-parametric).

- 1: Compute the pseudo-observations $\left\{\mathbf{U}^{k}\right\}_{k=1,\dots,n}$ from the data, using Equation (7).
- 2: Compute the empirical copula \hat{C}_n as in Equation (8).
- 3: for each selected candidate method do
- 4: Estimate parameters of the candidate method (see the corresponding literature).
- 5: Compute distance to empirical copula (e.g. RMSE).
- 6 end for

Output: Copula candidate \hat{C}_{ϕ} having smallest computed distance and corresponding distance.

Note that the storage of the copula is depending on the chosen method. A parametric copula can be characterized by a function for the generator and the value of its parameter whereas a non-parametric copula may be defined from a set of values of the generator together with an interpolation function.

2.3.3 Choice of the level α^*

Depending on the copula model: empirical copula or Archimedean with strict/nonstrict generator, the behavior of L^C_{α} when α tends to zero differs. Consider an estimator \hat{C} of the copula C. Notice that any admissible level α^* for the Pareto front estimator $\hat{\mathcal{P}}$ should dominate all pseudo-observations (i.e. be such that $\forall k \in \{1, \ldots, n\}$, $\mathbf{U}^k \in L^{\hat{C}}_{\alpha^*}$). Otherwise, pseudo-observations of the data would have a zero likelihood. Inspired by the method in [35], we also want to select the level α giving the closest zero curve to the pseudo-observations:

$$\alpha^* = \sup \left\{ \alpha \in [0, 1] : \forall k \in \{1, \dots, n\}, \mathbf{U}^k \in L_{\alpha}^{\hat{C}} \right\}.$$

It follows directly that:

Lemma 2.1 (conservative threshold α^*). Let us consider the threshold $\alpha^* = \sup \left\{ \alpha \in [0,1] : \forall k \in \{1,\ldots,n\}, \mathbf{U}^k \in L_{\alpha}^{\hat{C}} \right\}$, then $\alpha^* = \min_{k=1,\ldots,n} \hat{C}(\mathbf{U}^k)$.

Proof. Let $\alpha_1 \leq \alpha_2$, for any $\mathbf{u} \in L_{\alpha_2}^{\hat{C}}$, \mathbf{u} is also in $L_{\alpha_1}^{\hat{C}}$ by definition of the upper level sets. Hence by taking $\alpha = \min_{i=1...n} \hat{C}(\mathbf{U}^i)$, all $\mathbf{U}^k \in L_{\alpha}^{\hat{C}}$, $k \in \{1, ..., n\}$. Furthermore, there exists $k^* \in \{1, ..., n\}$ such that $\hat{C}(\mathbf{U}^{k^*}) = \alpha$, so that for any $\alpha' > \alpha$, $\mathbf{U}^{k^*} \notin L_{\alpha'}^{\hat{C}}$.

We discuss here consequences of this choice of the level α^* on the estimated copulas considered in this paper:

- For empirical copulas, the conservative threshold is almost surely $\alpha^* = \frac{1}{n}$ since any inferior value results in a zero set included in the axis $[0, \infty) \times \{0\}$ and $\{0\} \times [0, \infty)$.
- For strict Archimedean copulas, this choice leads to $\alpha^* > 0$ as soon as pseudo-observations are all strictly positive. It thus avoids setting $\alpha^* = 0$ which would lead to a degenerated zero set included in the axis $[0, \infty) \times \{0\}$ and $\{0\} \times [0, \infty)$.
- For non-strict Archimedean copulas, the choice of ψ_0^* as in Equation (9) leads to $\alpha^* = 0$ by construction. It would be possible to set smaller values of ψ_0^* leading to admissible parameter $\alpha^* \geq 0$, but for the sake of simplicity, we have considered here only the case where ψ_0^* was given by Equation (9).

2.3.4 Estimation of the marginals

The univariate marginals and their inverses also need to be estimated. This can be performed with the empirical quantiles or any method using truncated or non-truncated kernel density estimation. In some experiments with scarce data, we use the method proposed in [46] to estimate the support of the cumulative distribution function and its inverse, based on a catalog of beta distributions.

We summarize in Algorithm 2 a general methodology for estimating a marginal distribution: one assumes that a catalog of classical parametric and non-parametric estimators is available. The user has to select the estimators he wants to try, the algorithm selecting the best one using a chosen distance to the empirical distribution, e.g. Kolmogorov-Smirnov (K.-S.) distance.

Algorithm 2 Estimation of one marginal

Input: Select candidates estimators among a given catalog (including classical parametric or kernel-based estimators).

- 1: Compute empirical distribution function of selected marginal from data.
- 2: for each selected candidate do
- Estimate parameters (e.g. by maximum likelihood estimation).
- Compute distance to empirical marginal distribution (e.g. K.-S. distance). 4:
- 5: end for

Output: Candidate distribution having smallest computed distance and corresponding distance.

Notice that if the resulting distance is too high, the user can try other members of the catalog or keep the empirical distribution function (thus losing the ability of smoothing and extrapolating).

Increasing the number of objectives usually implies to sample more points in the variable space to cover the objective space, providing more points to estimate each of the univariate marginals.

At last, the expression of the estimated level lines of the multivariate distribution also depends on the inverse functions of the marginal distributions, see Equation (6). Some parametric methods has been proposed in order to fit univariate distributions and to obtain straightforward simple expressions for their inverse functions, see e.g. [3].

2.3.5 General algorithm

We recapitulate the general procedure for estimating level lines of an Archimedean copula in Algorithm 3. If one would rather use the empirical copula, as discussed in the next Section, it is sufficient to compute the empirical copula and to estimate level lines from Equations (6) and (8).

Algorithm 3 Estimation of the level curves of $F_{\mathbf{Y}}$ and of the Pareto front with an Archimedean copula

Input: Set of levels $A = \{\alpha_1, \dots, \alpha_n\}$.

- 1: Get estimation of the Archimedean copula, \hat{C}_{ϕ} , from Algorithm 1.
- 2: Compute threshold α^* as prescribed in Section 2.3.3.
- 3: Compute levels lines of the copula, $\partial L_{\alpha}^{\hat{C}_{\phi}}$, $\alpha \in A \cup \alpha^*$, with Equation (4).
- 4: Get estimations of univariate marginal distributions by Algorithm 2.
- 5: Compute levels lines of the cdf of $F_{\mathbf{Y}}$, ∂L_{α}^{F} , $\alpha \in A \cup \alpha^{*}$, with Equation (5). **Output:** Pareto front estimation $\widehat{\mathcal{P}} = \partial L_{\alpha^{*}}^{F}$ and levels lines ∂L_{α}^{F} , $\alpha \in A$.

3 Pertinence of the Archimedean model

The interest of such a model, if appropriate, lies in the fact that if the dependency is accurately modeled, every observation gives information about the whole Pareto front, providing a continuous and smooth estimation. The parametric expression for the level curve of $F_{\mathbf{Y}}$, written in Proposition 2.1, requires the assumption that the copula describing the dependency structure can be approximated by an Archimedean copula. This section provides a discussion of the associated restrictions in practice and about the choice of an Archimedean copula model from the alternatives presented in Section 2.3.2.

3.1 Properties of Archimedean copulas: convexity, symmetry and associativity

The Archimedean model is convenient and tractable even with many objectives, but it imposes symmetry and associativity. This corresponds, when m=2, to $C(u_1, u_2) = C(u_2, u_1)$ and $C(C(u_1, u_2), u_3) = C(u_1, C(u_2, u_3))$ for any $(u_1, u_2, u_3) \in [0, 1]^3$. In addition the level lines of the copula are convex.

Proposition 3.1 (Convexity of $\partial L_{\alpha}^{C_{\phi}}$). The level curves of an Archimedean copula of dimension m are convex.

Proof. This proposition is demonstrated in the case m=2 in [41]. In the case m>2, the result is still valid.

Given $\mathbf{u} = (u_1, \dots, u_m)$ and $\mathbf{v} = (v_1, \dots, v_m)$ two points of $\partial L_{\alpha}^{C_{\phi}}$. Given $\lambda \in [0, 1]$, we denote $\mathbf{w} = \lambda \mathbf{u} + (1 - \lambda)\mathbf{v}$. In dimension m, the generator ϕ is a m-monotone function, implying in particular that ϕ^{-1} is a decreasing convex function. Hence for all $i \in \{1, \dots, m\}$, $\phi^{-1}(w_i) = \phi^{-1}(\lambda u_i + (1 - \lambda)v_i) \leq \lambda \phi^{-1}(u_i) + (1 - \lambda)\phi^{-1}(v_i)$. Then

 $\phi^{-1}(w_1) + \ldots + \phi^{-1}(w_m) \le \lambda \left(\phi^{-1}(u_1) + \ldots + \phi^{-1}(u_m)\right) + (1 - \lambda) \left(\phi^{-1}(v_1) + \ldots + \phi^{-1}(v_m)\right).$ Since **u** and **v** belongs to $\partial L_{\alpha}^{C_{\phi}}$,

$$\left(\phi^{-1}(u_1) + \ldots + \phi^{-1}(u_m)\right) = \left(\phi^{-1}(v_1) + \ldots + \phi^{-1}(v_m)\right) = \phi^{-1}(\alpha).$$

Then
$$\phi^{-1}(w_1) + \ldots + \phi^{-1}(w_m) \leq \phi^{-1}(\alpha)$$
, which is equivalent to $\mathbf{w} \in L_{\alpha}^{C_{\phi}}$.

Note that having convex level lines does not imply that the level lines in the objective space will also be convex since it depends on the marginals. In the case when it is known that the Pareto front is convex, a sufficient condition to ensure the convexity of the Pareto front is to have concave marginals with an Archimedean copula.

Proposition 3.2 (Convexity of ∂L_{α}^{F}). If the marginals F_{1}, \ldots, F_{d} are concave, then the level lines of ∂L_{α}^{F} are convex.

Proof. Given $\mathbf{y} = (y_1, \dots, y_m)$ and $\mathbf{z} = (z_1, \dots, z_m)$ two points of ∂L_{α}^F . Given $\lambda \in [0, 1]$, we denote $\mathbf{w} = \lambda \mathbf{y} + (1 - \lambda)\mathbf{z}$. The F_i 's are concave, hence for all $i \in (1, \dots, m)$, $\lambda F_i(y_i) + (1 - \lambda)F_i(z_i) \leq F_i(w_i)$. Since the generator ϕ^{-1} is a decreasing convex function, $\lambda \phi^{-1}(F_i(y_i)) + (1 - \lambda)\phi^{-1}(F_i(z_i)) \geq \phi^{-1}(F_i(w_i))$. And thus by summation $\lambda(\phi^{-1}(F_1(y_1)) + \dots + \phi^{-1}(F_m(y_m))) + (1 - \lambda)(\phi^{-1}(F_1(z_1)) + \dots + \phi^{-1}(F_m(z_m))) \geq \phi^{-1}(F_1(w_1)) + \dots + \phi^{-1}(F_m(w_m))$. Now, ϕ is a decreasing function:

 $\phi\Big(\lambda(\phi^{-1}(F_1(y_1)) + \dots + \phi^{-1}(F_m(y_m))) + (1 - \lambda)(\phi^{-1}(F_1(z_1)) + \dots + \phi^{-1}(F_m(z_m)))\Big)$ $\leq \phi\left(\phi^{-1}(F_1(w_1)) + \dots + \phi^{-1}(F_m(w_m))\right) = F_{\mathbf{Y}}(\mathbf{w}).$

Since \mathbf{y} and \mathbf{z} are in ∂L_{α}^{F} , $\phi^{-1}(F_{1}(y_{1})) + \cdots + \phi^{-1}(F_{m}(y_{m})) = \phi^{-1}(F_{1}(z_{1})) + \cdots + \phi^{-1}(F_{m}(z_{m})) = \phi^{-1}(\alpha)$. Then $F_{\mathbf{Y}}(\mathbf{w}) \geq \alpha$, which means that $\mathbf{w} \in \partial L_{\alpha}^{F}$. \square

If the level curves must be concave, then the use of survival copulas (associated with $1 - F_{\mathbf{Y}}$) can be a solution.

It is important to mention that even if the hypothesis of Archimedeanity is restrictive, it can still cover a great variety of situations, as illustrated in Figure 4 with varying copulas and marginals. The assessment of this hypothesis is detailed in the next paragraph.

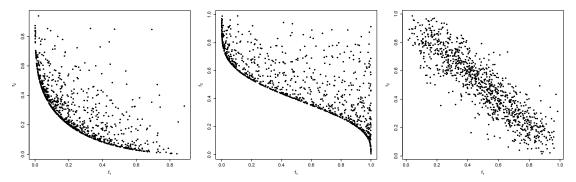


Figure 4: Scatterplots with a thousand of sample points $\mathbf{Y}^1, \dots, \mathbf{Y}^{1000}$ generated from Archimedean copulas models and further applying inverse of beta distribution functions as univariate marginals. Left: Clayton copula, $\theta = -0.8$, $F_1 = Beta(1,3)$ and $F_2 = Beta(1.5,3.5)$. Center: Clayton copula, $\theta = -0.8$, $F_1 = Beta(0.5,0.5)$ and $F_2 = Beta(2.5,2.5)$. Right: Frank copula, $\theta = -12$, $F_1 = Beta(2,2)$ and $F_2 = Beta(2,2)$.

3.2 Archimedeanity tests—choosing between the different options

An immediate solution is to test whether the hypothesis of Archimedeanity holds or not. Recent works exist in the bivariate case, see e.g. [6]. Otherwise a simple

test is to compare visually the level curves of the empirical copula with those of the fitted Archimedean copula in the same spirit as the normal probability plot in dimension one.

It remains to decide which Archimedean model is the best to estimate the Pareto front, by trying the different possibilities: parametric strict and non-strict models or non-parametric strict models. Non-strict parametric models seem best suited to estimate Pareto fronts due to the presence of the zero set but in certain circumstances non-parametric strict models perform better. For parametric families with analytical strict generator function, one can mention for instance the Clayton family ($\theta > 0$), Gumbel family or Frank families of Archimedean copulas. The parameters are evaluated using Maximum Likelihood.

Estimating a non-parametric generator from the data gives more flexibility when the Archimedean hypothesis is too strong, as illustrated in the applications. Even if it cannot capture the dissymmetry of the empirical copula, the fitted model is often more accurate with this non-parametric generator.

Non-strict Archimedean copulas play a particular role for modeling the Pareto front, due to their non degenerated zero-sets. A generator of such a copula can be linked to a non-observable univariate random variable (e.g. the radial part of the copula, see [39]). The maximum value of such random variable is directly related to the location of the Pareto front, and using *end-point* probabilistic literature would be an interesting perspective (see e.g. [23], [27], [37], [38], and references therein).

4 Applications

To illustrate the benefits of the approach proposed in Algorithm 3 we take three classical bi-objective f_1 , f_2 problems from the MOO literature: the ZDT1, ZDT6 [53] and Poloni [44] test problems. They have respectively convex, concave and disconnected Pareto fronts. The variable dimension is two in all the examples, but it could be much higher since the estimation procedure only deals with the objective space. Note that with an increasing variable dimension, it becomes necessary to increase the sample size. We use R packages copula [29, 30, 34, 51] for estimating strict Archimedean copulas and ks [15] for kernel density estimation.

4.1 Estimation of the Pareto front for the ZDT1 test problem

The first test problem, ZDT1, is a relatively simple benchmark problem:

ZDT1. Let $\mathbf{x} \in [0,1]^d$ and $g(\mathbf{x}) = 1 + \frac{9}{d-1} \sum_{i=2}^d x_i$. Consider:

$$f_1(\mathbf{x}) = x_1, \qquad f_2(\mathbf{x}) = g(\mathbf{x}) \left(1 - \sqrt{\frac{f_1(\mathbf{x})}{g(\mathbf{x})}} \right).$$

Here we choose d=2 and draw a sample of size n=100, uniformly in $[0,1]^2$.

The first step is to estimate the marginals. As one can see from Figure 5, the parametric estimation based on beta distribution gives a good fit of the empirical inverse of the marginals while non-parametric estimation is clearly too optimistic on the range of the ZDT1 test problem: [0,1] for f_1 and [0,10] for f_2 . Then we select the model with the best fit for the copula, which is the non-parametric copula model in this case, based on Figure 6. Here several models would be acceptable, since all the other Archimedean models look close to the empirical copula, except the non-strict model No. 2. However, the RMSE error on the pseudo-observations is the lowest with the non-parametric generator.

Finally we obtain the estimation of the position of the Pareto front, cf. Figure 7. While being slightly too optimistic on the right side, it is more accurate than the Pareto front approximation from the non-dominated points of the observations. Also a comparison with what would have been obtained using only the empirical copula illustrates that the Archimedean hypothesis brings a smoother and better localization.

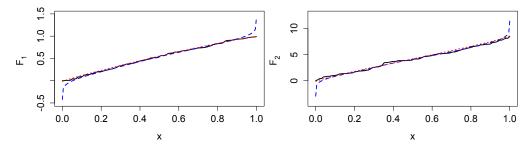


Figure 5: ZDT1 test problem: comparison between three estimation methods of the marginals F_1 and F_2 – empirical (black solid line), kernel density (blue dashed line) and fit of a generalized beta distribution (red dotted line) – for the objectives f_1 (left) and f_2 (right).

4.2 Estimation of the Pareto front for the ZDT6 test problem

The second test problem has a concave Pareto front and is harder due to a very low density around the Pareto optimal area:

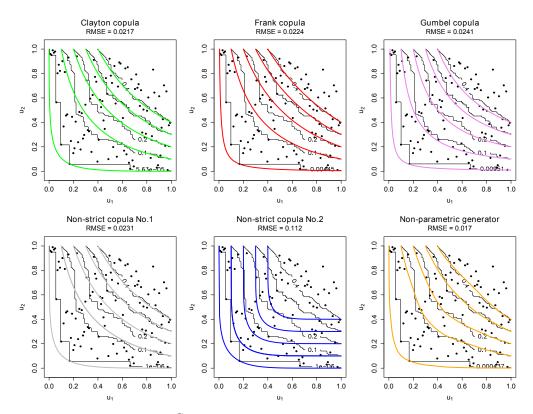


Figure 6: Levels lines $\partial L_{\alpha}^{C_{\phi}}$ of the different fitted Archimedean models based on the pseudo-data \mathbf{U}^{k} , $k=1,\ldots,n$, from test problem ZDT1. The level lines correspond in each case to α^{*} , 0.1, 0.2, 0.3 and 0.4.

ZDT6. Let
$$\mathbf{x} \in [0, 1]^d$$
 and $g(\mathbf{x}) = 1 + 9 \left(\sum_{i=2}^d \frac{x_i}{i} \right)^{1/4}$. Consider: $f_1(\mathbf{x}) = 1 - \exp(-4x_1) \sin^6(6\pi x_1), \qquad f_2(\mathbf{x}) = g(\mathbf{x}) \left(1 - \left(\frac{f_1(\mathbf{x})}{g(\mathbf{x})} \right)^2 \right).$

Again, we choose d = 2 and we draw a sample of size n = 100 uniformly in $[0, 1]^2$, giving observations farther away from the true Pareto front.

This time kernel-based estimation gives the best fit of the marginal distributions, see Figure 8. The best copula model is given by the non-parametric copula model, see Figure 9. Here again only the non-strict model No.2 is clearly not relevant. For all the models the level lines with α^* closely approximate the corresponding level line of the empirical copula, indicating that the Archimedean hypothesis is acceptable. Note that the lowest RMSE error is also in this case obtained with the non-parametric generator, taking advantage of the higher flexibility offered by this option.

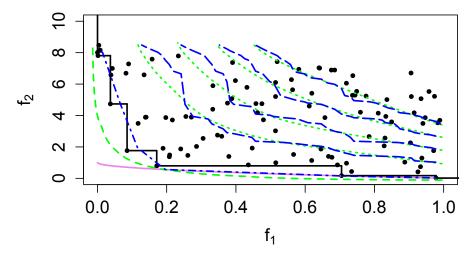


Figure 7: Estimated level line $\partial L_{\alpha^*}^F$ with the best C_{ϕ} for the ZDT1 test problem (green dashed line), compared to the Pareto front approximation from the observations \mathcal{P}_n (black line), the result with the empirical copula \hat{C}_n (blue dashed-dotted line) and the true Pareto front \mathcal{P} (violet solid line). Other level lines with levels 0.1, 0.2, 0.3 and 0.4 are also displayed with thinner lines.

The estimation of the position of the Pareto front is presented in Figure 10, showing that the model can extend the information of the extremal observations to improve estimation in the center of the attainable image space, where no observations are available. In this case, knowing the range of the objectives, for instance by minimizing each objective separately would help selecting the best estimation of marginals.

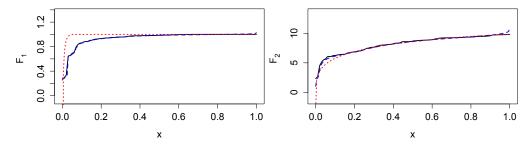


Figure 8: ZDT6 test problem: comparison between three estimation methods of the marginals F_1 and F_2 – empirical (black solid line), kernel density (blue dashed line) and fit of a generalized beta distribution (red dotted line) – for the objectives f_1 (left) and f_2 (right).

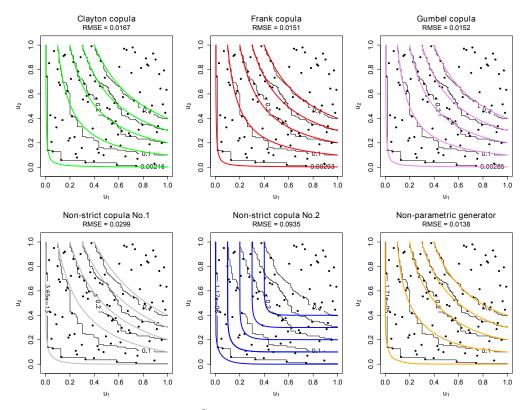


Figure 9: Levels lines $\partial L_{\alpha}^{C_{\phi}}$ of the different fitted Archimedean models based on the pseudo-data \mathbf{U}^{k} , $k=1,\ldots,n$, from test problem ZDT6. The level lines correspond in each case to α^{*} , 0.1, 0.2, 0.3 and 0.4.

4.3 Estimation of the Pareto front for the Poloni test problem

This last problem has a disconnected Pareto front with concave and convex parts. A mathematical description of the problem can be found in [44].

The estimation of marginals suggest the use of non-parametric estimation for f_1 and the estimation from the catalog of beta distribution for f_2 , as visible in Figure 11. Concerning the copula model, it appears in Figure 12 that the level lines α^* from the Archimedean models do not approximate well the shape of the Pareto front. In particular, the lowest level of the empirical level lines are highly non-symmetric. Thus we discard the Archimedean assumption and we keep the empirical copula, getting the extrapolation from the marginals.

The estimation of the position of the Pareto front is shown in Figure 13, showing that the proposed approach is also suited when the Archimedean model hypothesis does not hold. Even if the approximation cannot be improved on the lowest part of the Pareto front due to the absence of observations in this area, it

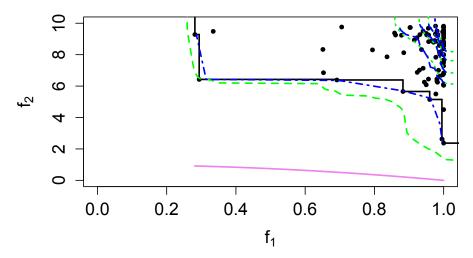


Figure 10: Estimated level line $\partial L_{\alpha^*}^F$ with the best C_{ϕ} for the ZDT6 test problem (green dashed line), compared to the Pareto front approximation from the observations \mathcal{P}_n (black line), the result with the empirical copula \hat{C}_n (blue dashed-dotted line) and the true Pareto front \mathcal{P} (violet solid line). Other level lines with levels 0.1, 0.2, 0.3 and 0.4 are also displayed with thinner lines.

effectively gives a better estimation of the Pareto front in the other parts.

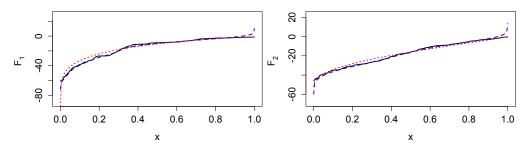


Figure 11: Poloni test problem: comparison between three estimation methods of the marginals F_1 and F_2 – empirical (black solid line), kernel density (blue dashed line) and fit of a generalized beta distribution (red dotted line) – for the objectives f_1 (left) and f_2 (right).

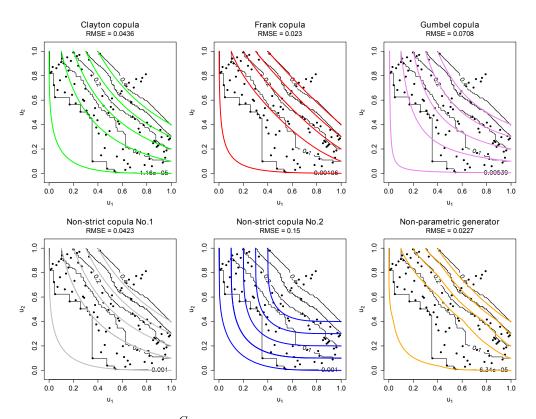


Figure 12: Levels lines $\partial L_{\alpha}^{C_{\phi}}$ of the different fitted Archimedean models based on the pseudo-data \mathbf{U}^k , $k=1,\ldots,n$, from test problem Poloni. The level lines correspond in each case to α^* , 0.1, 0.2, 0.3 and 0.4.

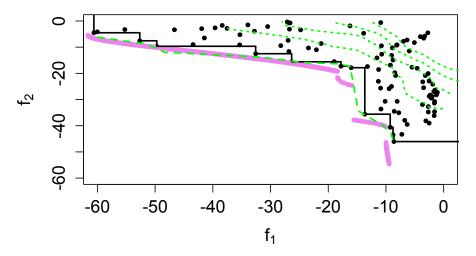


Figure 13: Estimated level line $\partial L_{\alpha^*}^F$ for the Poloni test problem (green dashed line), compared to the Pareto front approximation from the observation \mathcal{P}_n (black line) and the true Pareto front \mathcal{P} (violet solid line). Other level lines with levels 0.1, 0.2, 0.3 and 0.4 are also displayed with thinner lines.

5 Conclusions and perspectives

In this paper, we addressed the problem of estimating the Pareto front in an initial phase of multiobjective problems when an i.i.d. sample is available.

At the theoretical level, we established a connection between Pareto fronts and upper level lines of the outputs sample. The approximation of these level lines can be done with very few natural assumptions by using the theory of copulas. An interesting particular case is for Archimedean copulas, for which analytical expressions are available. This assumption can be checked visually or statistically with specific tests of the literature.

The benefits of this methodology are illustrated on some common bi-objective problems from multi-objective optimization literature.

There are several perspectives of this research. Though the Archimedean assumption corresponds to a large range of copulas, it is sometimes inappropriate. As an intermediate solution to the general alternative proposed here – i.e. usage of empirical copula –, it may be interesting to consider nested Archimedean copulas, see e.g. [29] and references therein, or other families of copulas. Further developments about non-strict generators have also been evocated in Section 3. Secondly, the restriction to i.i.d. samples can be mitigated since in some particular cases random search performs relatively well, see e.g. [1], and has convergence properties [36]. However, it might be possible to extend the approach of [31] to deal with non independent observations.

Finally, this methodology relies on the estimated distribution of the outputs. In the context of time-consuming objective functions, such estimation could be improved by using surrogate models.

Acknowledgements

Part of this work has been conducted within the frame of the ReDice Consortium, gathering industrial (CEA, EDF, IFPEN, IRSN, Renault) and academic (Ecole des Mines de Saint-Etienne, INRIA, and the University of Bern) partners around advanced methods for Computer Experiments. One author thanks the ANR research project Lolita. The authors would also like to thank the anonymous reviewers for their constructive comments.

References

- [1] J. Bergstra and Y. Bengio. Random search for hyper-parameter optimization. *The Journal of Machine Learning Research*, 13:281–305, 2012.
- [2] P. Bhardwaj, B. Dasgupta, and K. Deb. Modeling Pareto-optimal set using B-spline basis functions. Technical report, Tech. Rep. 2012008, Indian Institute of Technology Kanpur, Kanpur, India, 2012.

- [3] A. Bienvenüe and D. Rullière. Iterative adjustment of survival functions by composed probability distortions. *The Geneva Risk and Insurance Review*, 37(2):156–179, 2012.
- [4] M. Binois, D. Ginsbourger, and O. Roustant. Quantifying uncertainty on Pareto fronts with Gaussian process conditional simulations. to appear in the European Journal of Operational Research, +2014.
- [5] L. Breiman. Probability. Society for Industrial and Applied Mathematics, Philadelphia, PA, USA, 1992.
- [6] A. Bücher, H. Dette, and S. Volgushev. A test for Archimedeanity in bivariate copula models. *Journal of Multivariate Analysis*, 110:121–132, 2012.
- [7] Y. Chen and X. Zou. Runtime analysis of a multi-objective evolutionary algorithm for obtaining finite approximations of pareto fronts. *Information Sciences*, 262:62–77, 2014.
- [8] P. Dasgupta, P.P. Chakrabarti, and S.C. DeSarkar. *Multiobjective heuristic search: An introduction to intelligent search methods for multicriteria optimization*. Springer Science & Business Media, 1999.
- [9] K. Deb. Multi-objective optimization using evolutionary algorithms, volume 16. John Wiley & Sons, 2001.
- [10] K. Deb. Introduction to evolutionary multiobjective optimization. In J. Branke et al., editors, *Multiobjective Optimization*, volume 5252 of *LNCS*, page 59–96. Springer, 2008.
- [11] P. Deheuvels. La fonction de dépendance empirique et ses propriétés. Acad. Roy. Belg. Bull. Cl. Sci., 65(5):274–292, 1979.
- [12] E. Di Bernardino and D. Rullière. Distortions of multivariate distribution functions and associated level curves: Applications in multivariate risk theory. *Insurance: Mathematics and Economics*, 53(1):190 205, 2013.
- [13] E. Di Bernardino and D. Rullière. On certain transformations of Archimedean copulas: Application to the non-parametric estimation of their generators. *Dependence Modeling*, 1: 1–36, 2013.
- [14] D.S. Dimitrova, V.K. Kaishev, and S.I. Penev. Ged spline estimation of multivariate archimedean copulas. *Computational Statistics & Data Analysis*, 52(7):3570–3582, 2008.
- [15] T. Duong. ks: Kernel smoothing, 2014. R package version 1.9.2.
- [16] P. Embrechts, F. Lindskog, and A. McNeil. Modelling dependence with copulas and applications to risk management. *Handbook of heavy tailed distributions in finance*, 8(1): 329–384, 2003.
- [17] A. Erdely, J.M. González-Barrios, and M.M. Hernández-Cedillo. Frank's condition for multivariate Archimedean copulas. Fuzzy Sets and Systems, In press(Available online), 2013.
- [18] Y. Gao, L. Peng, F. Li, M. Liu, and X. Hu. Estimation of distribution algorithm with multivariate t-copulas for multi-objective optimization. *Intelligent Control and Automation*, 4:63, 2013.

- [19] Y. Gao, L. Peng, F. Li, M. Liu, and W. Liu. Archimedean copula-based estimation of distribution algorithm for multi-objective optimisation. *International Journal of Trust Management in Computing and Communications*, 1(3):200-211, 2013.
- [20] C. Genest and L.-P. Rivest. Statistical inference procedures for bivariate Archimedean copulas. *Journal of the American statistical Association*, 88(423):1034–1043, 1993.
- [21] C. Genest, J. Nešlehová, and J. Ziegel. Inference in multivariate Archimedean copula models. TEST, 20(2):223–256, 2011.
- [22] I. Giagkiozis and P.J. Fleming. Methods for multi-objective optimization: An analysis. *Information Sciences*, 293(0):338 350, 2015.
- [23] S. Girard, A. Guillou, and G. Stupfler. Estimating an endpoint with high-order moments. test, 21(4):697–729, 2012.
- [24] T. Goel, R. Vaidyanathan, R.T. Haftka, W. Shyy, N.V. Queipo, and K. Tucker. Response surface approximation of Pareto optimal front in multi-objective optimization. *Computer Methods in Applied Mechanics and Engineering*, 196(4):879–893, 2007.
- [25] C. Grosan and A. Abraham. Approximating pareto frontier using a hybrid line search approach. *Information Sciences*, 180(14):2674 2695, 2010. Including Special Section on Hybrid Intelligent Algorithms and Applications.
- [26] P. Hall. On estimating the endpoint of a distribution. *The Annals of Statistics*, pages 556–568, 1982.
- [27] P. Hall and J.Z. Wang. Estimating the end-point of a probability distribution using minimum-distance methods. *Bernoulli*, pages 177–189, 1999.
- [28] P. Hall, M. Nussbaum, and S.E. Stern. On the estimation of a support curve of indeterminate sharpness. *Journal of Multivariate Analysis*, 62(2):204–232, 1997.
- [29] M. Hofert and M. Mächler. Nested Archimedean copulas meet R: The nacopula package. Journal of Statistical Software, 39(9):1–20, 2011.
- [30] M. Hofert, I. Kojadinovic, M. Maechler, and J. Yan. copula: Multivariate Dependence with Copulas, 2014. R package version 0.999-10.
- [31] J. Hüsler. On applications of extreme value theory in optimization. In *Experimental Methods for the Analysis of Optimization Algorithms*, pages 185–207. Springer, 2010.
- [32] P. Jaworski. On copulas and their diagonals. Information Sciences, 179(17):2863–2871, 2009.
- [33] G. Kim, M. J. Silvapulle, and P. Silvapulle. Comparison of semiparametric and parametric methods for estimating copulas. *Computational Statistics & Data Analysis*, 51(6):2836–2850, 2007.
- [34] I. Kojadinovic and J. Yan. Comparison of three semiparametric methods for estimating dependence parameters in copula models. *Insurance: Mathematics and Economics*, 47(1): 52–63, 2010.

- [35] S. König, H. Kazianka, J. Pilz, and J. Temme. Estimation of nonstrict Archimedean copulas and its application to quantum networks. Applied Stochastic Models in Business and Industry, 2014.
- [36] M. Laumanns and R. Zenklusen. Stochastic convergence of random search methods to fixed size pareto front approximations. *European Journal of Operational Research*, 213(2):414 421, 2011.
- [37] D. Li, L. Peng, and X. Xu. Bias reduction for endpoint estimation. *Extremes*, 14(4): 393–412, 2011.
- [38] W.-Y. Loh. Estimating an endpoint of a distribution with resampling methods. *The Annals of Statistics*, pages 1543–1550, 1984.
- [39] A.J. McNeil and J. Nešlehová. Multivariate Archimedean copulas, d-monotone functions and l_1 -norm symmetric distributions. The Annals of Statistics, 37(5B):3059–3097, 2009.
- [40] G. Nappo and F. Spizzichino. Kendall distributions and level sets in bivariate exchangeable survival models. *Information Sciences*, 179(17):2878–2890, 2009.
- [41] R.B. Nelsen. An introduction to copulas, volume 139 of Lecture Notes in Statistics. Springer-Verlag, New York, 1999.
- [42] R.B. Nelsen, J.J. Quesada-Molinab, J.A. Rodriguez-Lallenac, and M. Úbeda-Floresc. Kendall distribution functions. *Statistics and Probability Letters*, 65:263–268, 2003.
- [43] M. Omelka, I. Gijbels, and N. Veraverbeke. Improved kernel estimation of copulas: weak convergence and goodness-of-fit testing. *The Annals of Statistics*, 37(5B):3023–3058, 2009.
- [44] C. Poloni, A. Giurgevich, L. Onesti, and V. Pediroda. Hybridization of a multi-objective genetic algorithm, a neural network and a classical optimizer for a complex design problem in fluid dynamics. *Computer Methods in Applied Mechanics and Engineering*, 186(2):403–420, 2000.
- [45] W. Ponweiser, T. Wagner, D. Biermann, and M. Vincze. Multiobjective optimization on a limited budget of evaluations using model-assisted S-metric selection. In G. Rudolph et al., editors, *PPSN X*, volume 5199 of *LNCS*, page 784–794. Springer, 2008.
- [46] N. Queipo, S. Pintos, E. Nava, and A. Verde. Setting targets for surrogate-based optimization. *Journal of Global Optimization*, pages 1–19, 2010.
- [47] M. Sklar. Fonctions de répartition à n dimensions et leurs marges. Université Paris 8, 1959.
- [48] I. Voutchkov and A. Keane. Multi-objective optimization using surrogates. *Computational Intelligence in Optimization*, pages 155–175, 2010.
- [49] L.-F. Wang and J.-C. Zeng. Estimation of distribution algorithm based on copula theory. In Exploitation of linkage learning in evolutionary algorithms, pages 139–162. Springer, 2010.
- [50] A.R. Warburton. Quasiconcave vector maximization: connectedness of the sets of pareto-optimal and weak pareto-optimal alternatives. *Journal of optimization theory and applications*, 40(4):537–557, 1983.

- [51] J. Yan. Enjoy the joy of copulas: with a package copula. *Journal of Statistical Software*, 21(4):1–21, 2007.
- [52] A. Zhou, B.-Y. Qu, H. Li, S.-Z. Zhao, P. N. Suganthan, and Q. Zhang. Multiobjective evolutionary algorithms: A survey of the state of the art. *Swarm and Evolutionary Computation*, 1(1):32–49, 2011.
- [53] E. Zitzler, K. Deb, and L. Thiele. Comparison of multiobjective evolutionary algorithms: Empirical results. *Evolutionary computation*, 8(2):173–195, 2000.
- [54] E. Zitzler, J. Knowles, and L. Thiele. Quality assessment of pareto set approximations. In *Multiobjective Optimization*, pages 373–404. Springer, 2008.