

An Exact Rescaling Velocity Method for some Kinetic Flocking Models

Thomas Rey, Changhui Tan

▶ To cite this version:

Thomas Rey, Changhui Tan. An Exact Rescaling Velocity Method for some Kinetic Flocking Models. SIAM Journal on Numerical Analysis, 2016, 54 (2), pp.641-664. 10.1137/140993430 . hal-01078298v2

HAL Id: hal-01078298 https://hal.science/hal-01078298v2

Submitted on 29 Dec 2015 $\,$

HAL is a multi-disciplinary open access archive for the deposit and dissemination of scientific research documents, whether they are published or not. The documents may come from teaching and research institutions in France or abroad, or from public or private research centers. L'archive ouverte pluridisciplinaire **HAL**, est destinée au dépôt et à la diffusion de documents scientifiques de niveau recherche, publiés ou non, émanant des établissements d'enseignement et de recherche français ou étrangers, des laboratoires publics ou privés.



Distributed under a Creative Commons Attribution - NonCommercial 4.0 International License

AN EXACT RESCALING VELOCITY METHOD FOR SOME KINETIC FLOCKING MODELS

THOMAS REY AND CHANGHUI TAN

ABSTRACT. In this work, we discuss kinetic descriptions of flocking models, of the so-called Cucker-Smale [5] and Motsch-Tadmor [12] types. These models are given by Vlasov-type equations where the interactions taken into account are only given long-range bi-particles interaction potentials. We introduce a new exact rescaling velocity method, inspired by the recent work [8], allowing to observe numerically the flocking behavior of the solutions to these equations, without a need of remeshing or taking a very fine grid in the velocity space. To stabilize the exact method, we also introduce a modification of the classical upwind finite volume scheme which preserves the physical properties of the solution, such as momentum conservation.

Contents

1. Kinetic Description of Flocking Models	
2. Scaling on Velocity	3
2.1. A Spatially "Homogeneous" System	4
2.2. The Full Rescaled System	5
3. Numerical Schemes	7
3.1. Evolution of the Macroscopic Velocity	8
3.2. Discretization of the Flocking Terms	9
3.3. Evolution of the scaling factor	9
4. A Momentum Preserving Correction of the Upwind Scheme	10
4.1. A Toy Model	10
4.2. Application to Flocking Models	13
5. Numerical Simulation	15
5.1. Test 1 - The Anti-Drift Equation	15
5.2. Test 2 - One Dimensional Motsch-Tadmor	16
5.3. Test 3 - One Dimensional Cucker-Smale	17
Acknowledgments	19
References	19

1. KINETIC DESCRIPTION OF FLOCKING MODELS

We are interested in this paper with numerical simulations of Vlasov-type kinetic description of flocking models

(1.1)
$$\begin{cases} \frac{\partial f}{\partial t} + v \cdot \nabla_x f + \nabla_v \cdot \mathcal{Q}(f) = 0, \ \forall x \in \Omega \subset \mathbb{R}^d, \ v \in \mathbb{R}^d, \\ f(0, x, v) = f_0(x, v). \end{cases}$$

Date: Final version.

²⁰¹⁰ Mathematics Subject Classification. Primary: 82C40, Secondary: 65N08,

Key words and phrases. flocking models, kinetic equations, rescaling velocity methods, finite volume methods, upwind scheme, large time behavior.

T. REY AND C. TAN

The distribution function f = f(t, x, v) describes the probability to find an individual at time t > 0 at the infinitesimal position of the phase space dx dv. The set Ω will be either \mathbb{T}^d or \mathbb{R}^d . The integral operator \mathcal{Q} , the flocking operator, characterizes the nonlocal interactions. Typical examples are given by the so-called *Cucker-Smale* [5] model and *Motsch-Tadmor* [12] model, where the operators (See *e.g.* the paper from Tadmor and Ha [15] for details about the derivation) are given by

(1.2) Cucker-Smale model:
$$\mathcal{Q}_{CS}(f) = \iint \phi(|x-y|)(v^*-v)f(y,v^*)f(x,v)\,dv^*\,dy$$

(1.3) Motsch-Tadmor model: $\mathcal{Q}_{MT}(f) = \left[\iint \phi(|x-y|)f(y,v^*)\,dv^*\,dy\right]^{-1} Q_{CS}(f).$

The function ϕ is the *influence function*, and characterizes the strength of the interactions between individuals. It is natural to set ϕ as a bounded decreasing function of the distance between individuals.

The flocking phenomenon describes asymptotic velocity alignment, namely all individuals move by the same asymptotic velocity towards the same direction. In the kinetic representation, it means the equilibrium states f_{∞} of the system are *monokinetic*: they have the form

$$f_{\infty}(x,v) = \rho(x)\delta(v-c),$$

where $c \in \mathbb{R}^d$ is a constant velocity which depends on the initial condition¹ and ρ is the macroscopic *density* of the system:

$$\rho(x) = \int_{\mathbb{R}^d} f(x, v) \, dv.$$

It has been shown in [3, 17] that if ϕ satisfies the slow decay condition

$$\int_{0}^{\infty} \phi(r) dr = \infty, \quad \text{if } \Omega = \mathbb{R}^{d}; \quad \phi(\text{diam}(\mathbb{T}^{d})) > 0, \quad \text{if } \Omega = \mathbb{T}^{d},$$

then given any initial data, (1.1) converges to a flock, under both Cucker-Smale and Motsch-Tadmor setups. In particular, denote

$$S(t) := \sup_{(x,v),(y,v^*) \in \text{supp}(f(t))} |x - y|, \quad V(t) := \sup_{(x,v),(y,v^*) \in \text{supp}(f(t))} |v - v^*|$$

to be respectively the largest variation in position and velocity for the system at time t. Then, S(t) is uniformly bounded in all time, and V(t) decays to 0 exponentially in time.

With such exponentially fast creation of δ -singularities, when designing a numerical method for (1.1), one cannot expect to achieve a correct accuracy for large time (and this is particularly true when using a high accuracy spectral method², because of Gibbs phenomenon [2]). It is then challenging to design a numerical scheme which captures the blow-up correctly.

In [17], schemes based on discontinuous Galerkin method are derived to deal with δ -singularities (flocking and clustering). In this paper, as we mentioned earlier, we shall only focus on the flocking case. To this end, we shall introduce a technique based on the information provided by the hydrodynamic fields computed from a macroscopic model corresponding to the original kinetic equation. Then by rescaling the kinetic equation using the knowledge of its qualitative flocking behavior, we will solve another equation which does not exhibit concentration. The original solution will finally be obtained by reverting the rescaling.

Velocity scaling method has been used on various types of spatially homogeneous kinetic equations [1, 4, 7, 9]. The idea is mainly based on the self-similar behavior of the solution to the kinetic equation. However for spatially inhomogeneous case, the situation is much more complicated and this method have not been applied since the transport operator and the boundary conditions break down this self-similar behavior. Then, F. Filbet and the first author proposed in [8] an extension of this method to the space inhomogeneous case using an approximate closure of the macroscopic

¹If the flocking operator is symmetric, as in the Cucker-Smale case, this quantity is given by the initial average velocity of the system.

²This is a natural choice of approximation of the flocking operator, because of its convolution structure.

equations based on the knowledge of the hydrodynamic limit of the system. This is particularly well suited to the study of granular media. Similar to all previous work, the scaling factor is chosen as the square root of temperature, which does not necessarily provide the precise scaling.

In this work, we propose a velocity scaling method to solve kinetic flocking equations (1.1), with a new choice of scaling factor, which captures the *exact* scaling of the system. We also design a numerical scheme to efficiently solve the coupled evolutions of the kinetic equation together with the rescaling function. It is based on a new modification of the classical upwind fluxes (see *e.g.* [10] for a complete introduction on the topic) allowing to take into account some of the physical properties of the equation. To follow the flock during time, we will also introduce a shift in velocity for the rescaling function. Besides capturing the correct flocking behavior of the model, the rescaled equation is also local in the velocity variable, and hence computationally cheaper than the original nonlocal equation for f.

2. Scaling on Velocity

This section is devoted to the presentation of the scaling for equation (1.1) allowing to follow the change of scales in velocity. It is an extension to the space-dependent setting of the method first introduced in [9], using the relative kinetic energy as a scaling function. This method is similar to the work of A. Bobylev, J.A. Carrillo, and I. Gamba [1] about Enskog-like inelastic interactions models. Indeed, in one section of this work, the authors scaled the solution of the spatially homogeneous collision equation by its thermal velocity, in order to study a drift-collision equation, where no blow-up occurs. The same technique was also used by S. Mischler and C. Mouhot in [11] to prove the existence of self-similar solutions to the granular gases equation.

For a given positive function $\omega : \mathbb{R}^+ \times \Omega \mapsto \mathbb{R}^+$, we introduce a new distribution $g(t, x, \xi)$ by setting

(2.1)
$$f(t, x, v) = \omega(t, x)^d g(t, x, \xi), \quad \xi = \omega(v - \boldsymbol{u}),$$

where the function ω (or more precisely ω^{-1}), the scaling factor, is assumed to be an accurate measure of the "support" or scale of the distribution f in velocity variables. Then according to this scaling, the distribution g should naturally "follow" either the concentration or the spreading in velocity of the distribution f. The function \boldsymbol{u} is the usual macroscopic velocity, defined inside the support of ρ as

$$\boldsymbol{u}(t,x) = \frac{1}{\rho(t,x)} \int_{\mathbb{R}^d} v f(t,x,v) \, dv$$

Moreover, it is straightforward using (2.1) to see that g has the following qualitative properties:

(1) Its local density is the same as the one of the original distribution:

(2.2)
$$\rho(t,x) := \int_{\mathbb{R}^d} g(t,x,\xi) \, d\xi = \int_{\mathbb{R}^d} f(t,x,v) \, dv$$

(2) Due to the shift in velocity, its local momentum is everywhere 0:

(2.3)
$$M(t,x) := \int_{\mathbb{R}^d} g(t,x,\xi) \,\xi \, d\xi = 0, \,\,\forall t \ge 0, \, x \in \Omega.$$

The question now is to find an appropriate scaling factor ω so that g neither vanishes nor becomes singular in all time.

Remark 1. The variation in velocity V(t) decays exponentially fast in time. Since this quantity is essentially the support of f, in order for the support of g to remain bounded, we expect that ω should grow exponentially in time.

2.1. A Spatially "Homogeneous" System. We first consider the dynamics without the free transport term:

(2.4)
$$\frac{\partial f}{\partial t} + \nabla_v \cdot \mathcal{Q}(f) = 0,$$

since the flocking operator Q is the main driving force towards velocity concentration. Note that here, the system is not completely spatially homogeneous, as Q is a nonlocal operator in space.

Plugging the expression of the scaling function (2.1) into the flocking equation (2.4), we have for the first term

$$\partial_t f = d\omega^{d-1} \partial_t \omega g + \omega^d \left[\partial_t g + \nabla_{\xi} g \cdot \left(\partial_t \omega (v - \boldsymbol{u}) - \omega \partial_t \boldsymbol{u} \right) \right] \\ = \omega^d \left[\partial_t g + \frac{\partial_t \omega}{\omega} \nabla_{\xi} \cdot (\xi g) \right] - \omega^{d+1} \partial_t \boldsymbol{u} \cdot \nabla_{\xi} g.$$

Moreover, concerning the flocking operator, one has to distinguish between Cucker-Smale and Motsch-Tadmor. The former one yields

$$\begin{aligned} \mathcal{Q}_{CS}(f) &= \omega^d \iint \phi(|x-y|) \left(\frac{\xi^*}{\omega(y)} + u(y) - \frac{\xi}{\omega(x)} - u(x) \right) g(x,\xi) \, g(y,\xi^*) \, d\xi^* \, dy \\ &= \omega^d g(x,\xi) \int \phi(|x-y|) (u(y) - u(x)) \rho(y) \, dy - \omega^{d-1} \xi \, g(x,\xi) \int \phi(|x-y|) \rho(y) \, dy, \end{aligned}$$

whereas the latter one yields

$$\mathcal{Q}_{MT}(f) = \left[\int \phi(|x-y|)\,\rho(y)\,dy\right]^{-1}\mathcal{Q}_{CS}(f)$$

= $\omega^d g(x,\xi) \frac{\int \phi(|x-y|)(\boldsymbol{u}(y)-\boldsymbol{u}(x))\rho(y)\,dy}{\int \phi(|x-y|)\rho(y)\,dy} - \omega^{d-1}\xi\,g(x,\xi).$

Gathering everything and using the chain rule, we obtain the following equation for g:

(2.5)
$$\frac{\partial g}{\partial t} + \left[\frac{\partial_t \omega}{\omega} - \mathcal{A}(t, x)\right] \nabla_{\xi} \cdot (\xi g) - \omega \left[\partial_t \boldsymbol{u} - \mathcal{B}(t, x)\right] \cdot \nabla_{\xi} g = 0,$$

where the operators \mathcal{A} and \mathcal{B} are functions of the macroscopic quantities and the influence function only, and depend on the model considered. More precisely, we have for the Cucker-Smale model (1.2)

(2.6)
$$\mathcal{A}_{CS}(t,x) := \int \phi(|x-y|)\rho(t,y) \, dy, \quad \mathcal{B}_{CS}(t,x) := \int \phi(|x-y|)(u(t,y) - u(t,x))\rho(t,y) \, dy,$$

and for the Motsch-Tadmor model (1.3)

(2.7)
$$\mathcal{A}_{MT}(t,x) = 1, \quad \mathcal{B}_{MT}(x) = \frac{\int \phi(|x-y|)(u(t,y) - u(t,x))\rho(t,y) \, dy}{\int \phi(|x-y|)\rho(t,y) \, dy}$$

Computing the zeroth and first moments in velocity of equation (2.4), we get the following evolutions for the macroscopic quantities:

$$\frac{d}{dt}\rho(t,x) = \frac{d}{dt}\int f(t,x,v)\,dv = 0,$$
$$\frac{d}{dt}(\rho(t,x)\boldsymbol{u}(t,x)) = \frac{d}{dt}\int f(t,x,v)\,v\,dv = \int \mathcal{Q}(f)\,dv = \rho(t,x)\mathcal{B}(t,x).$$

It implies that the mass $\rho(t, x) = \rho(x)$ is constant in time, and that the following evolution law holds

(2.8)
$$\begin{cases} \partial_t \boldsymbol{u} - \mathcal{B}(t, x) = 0, \\ \boldsymbol{u}(0, x) = \frac{1}{\rho(x)} \int_{\mathbb{R}^d} f_0(x, v) \, v \, dv. \end{cases}$$

Moreover, \mathcal{A} is independent in time for both models, since it does not depend on u.

We have now enough information to define the scaling function. Let us set

(2.9)
$$\omega(t,x) = \omega_0(x) \exp\left[t\mathcal{A}(x)\right], \ \forall t \ge 0, \ x \in \Omega,$$

for any measurable, positive function ω_0 . Note that such an ω behaves as expected, namely grows exponentially in time to compensate the concentration, as \mathcal{A} is nonnegative. This is particularly true for the Motsch-Tadmor model (1.3), where we have according to (2.7) the explicit form

(2.10)
$$\omega(t,x) = \omega_0(x) e^t, \ \forall t \ge 0, \ x \in \Omega.$$

Then, plugging both (2.8) and (2.9) in (2.5), one obtains that

$$\frac{\partial g}{\partial t} = 0.$$

This provides a perfect scaling of the system, and since g is constant in time, the whole dynamics of f is given by the dynamics of the scaling function ω and the macroscopic velocity u. More precisely, we have for f using (2.1)

$$\begin{split} f(t,x,v) &= \omega(t,x)^d g\left(t,x,\omega(t,x)(v-\boldsymbol{u}(t,x))\right) \\ &= \omega(t,x)^d g(0,x,\omega(t,x)(v-\boldsymbol{u}(t,x))) \\ &= \frac{\omega(t,x)^d}{\omega_0(x)^d} f\left(0,x,\frac{\omega(t,x)}{\omega_0(x)}(v-\boldsymbol{u}(t,x)) + \boldsymbol{u}(0,x)\right) \\ &= \exp\left[dt\mathcal{A}(x)\right] f_0\left(x,\exp\left[t\mathcal{A}(x)\right]v + \boldsymbol{u}(0,x) - \exp\left[t\mathcal{A}(x)\right]\boldsymbol{u}(t,x)\right), \end{split}$$

the momentum \boldsymbol{u} being a solution to (2.8). Such an f is a solution to (2.4).

Remark 2. Note that the integral term \mathcal{B} has a convolution structure in x, and a spectral method could be used to propagate u with no difficulty and high accuracy.

2.2. The Full Rescaled System. We are now ready to go back to the full system (1.1). Applying the scaling ω introduced in the last section, we have that:

$$v \cdot \nabla_x f = \left(\frac{\xi}{\omega} + u\right) \cdot \left[d\omega^{d-1} \nabla_x \omega \ g + \omega^d \left(\nabla_x g + \frac{\nabla_x \omega}{\omega} \ (\xi \cdot \nabla_\xi) g - \omega \sum_i \partial_{\xi_i} g \nabla_x u_i \right) \right].$$

With the transport term, the rescaled g will not be constant anymore as time goes by. A direct computation using (2.5) yields the following dynamics for g:

$$(2.11) \qquad \frac{\partial g}{\partial t} + \left[\frac{\partial_t \omega}{\omega} + \boldsymbol{u} \cdot \frac{\nabla_x \omega}{\omega} - \mathcal{A}(t, x)\right] \nabla_{\xi} \cdot (\xi g) - \omega \left[\partial_t \boldsymbol{u} + \boldsymbol{u} \cdot \nabla_x \boldsymbol{u} - \mathcal{B}(t, x)\right] \cdot \nabla_{\xi} g + \boldsymbol{u} \cdot \nabla_x g \\ + \frac{\xi}{\omega} \cdot \left[\frac{\nabla_x \omega}{\omega} \nabla_{\xi} \cdot (\xi g) + \nabla_x g - \omega \sum_i \partial_{\xi_i} g \nabla_x u_i\right] = 0.$$

After some computations, one can rewrite this equation on the following form:

$$(2.12) \quad \frac{\partial g}{\partial t} + \nabla_{\xi} \cdot \left\{ \left[-\omega \left(\partial_{t} \boldsymbol{u} + \boldsymbol{u} \cdot \nabla_{x} \boldsymbol{u} - \mathcal{B} \right) - \xi \cdot \nabla_{x} \boldsymbol{u} + \frac{1}{\omega} \left(\partial_{t} \omega - \omega \mathcal{A} + \left(\boldsymbol{u} + \frac{\xi}{\omega} \right) \cdot \nabla_{x} \omega \right) \xi \right] g \right\} + \nabla_{x} \cdot \left[\left(\boldsymbol{u} + \frac{\xi}{\omega} \right) g \right] = 0.$$

Multiplying the original flocking equation (1.1) by respectively 1 and v and integrating in the velocity variable, we obtain by using the definition of g (2.1) the evolution of the macroscopic quantities:

(2.13)
$$\begin{cases} \partial_t \rho + \nabla_x \cdot (\rho \boldsymbol{u}) = 0, \\ \partial_t (\rho \boldsymbol{u}) + \nabla_x \cdot (\rho \boldsymbol{u} \otimes \boldsymbol{u}) + \nabla_x \cdot \int \frac{\xi \otimes \xi}{\omega^2} g \, d\xi = \rho \mathcal{B}(t, x). \end{cases}$$

In particular, assuming that the couple (ρ, \mathbf{u}) remains smooth³ and that ρ is nonzero, we have the following equation for the evolution of \mathbf{u} :

(2.14)
$$\begin{cases} \partial_t \boldsymbol{u} + \boldsymbol{u} \cdot \nabla_x \boldsymbol{u} + \frac{1}{\rho} \nabla_x \cdot \left(\frac{1}{\omega^2} P\right) = \mathcal{B}, \\ \boldsymbol{u}(0, x) = \frac{1}{\rho(0, x)} \int_{\mathbb{R}^d} f_0(x, v) \, v \, dv, \end{cases}$$

where we defined P as a "pressure" of g, namely

$$P = \int_{\mathbb{R}^d} \xi \otimes \xi \, g(\xi) \, d\xi$$

We can now choose the definition of ω . As in section 2.1, we want this quantity to be a good indicator of the support of f, and for the sake of simplicity we also want its definition to yield a simpler equation for g. Using the same arguments, we define ω as the solution to

(2.15)
$$\begin{cases} \partial_t \omega + \boldsymbol{u} \cdot \nabla_x \omega - \omega \mathcal{A} = 0, \\ \omega(0, x) = \omega_0(x). \end{cases}$$

Plugging (2.14) and (2.15) in (2.12), we obtain the general system giving the evolution of (g, u, ω) , namely

$$(2.16) \qquad \begin{cases} \partial_t g + \nabla_x \cdot \left[\left(\boldsymbol{u} + \frac{\xi}{\omega} \right) g \right] + \nabla_{\xi} \cdot \left[\left(-\xi \cdot \nabla_x \boldsymbol{u} + \frac{\xi \cdot \nabla_x \omega}{\omega^2} \xi + \frac{\omega}{\rho} \nabla_x \cdot \left(\frac{1}{\omega^2} P \right) \right) g \right] = 0, \\ \partial_t \boldsymbol{u} + \boldsymbol{u} \cdot \nabla_x \boldsymbol{u} + \frac{1}{\rho} \nabla_x \cdot \left(\frac{1}{\omega^2} P \right) = \mathcal{B}(t, x), \\ \partial_t \omega + \boldsymbol{u} \cdot \nabla_x \omega - \omega \mathcal{A} = 0, \end{cases}$$

the initial condition for this system being given by

(2.17)
$$\begin{cases} \boldsymbol{u}(0,x) = \frac{1}{\rho(0,x)} \int_{\mathbb{R}^d} f_0(x,v) \, v \, dv, \quad \omega(0,x) = \omega_0(x) > 0, \\ g(0,x,\xi) = \frac{1}{\omega(0,x)^d} f_0\left(\boldsymbol{u}(0,x) + \frac{\xi}{\omega(0,x)}\right). \end{cases}$$

Note that the equation for g is in a conservative form, which is of great interest for numerical purposes.

Remark 3. An important feature of the system (2.16) is that it is nonlocal only in x, through the equation for u, whereas the equation (1.1) for f is nonlocal both in x and v. This provides huge gains in computational time for the new rescaled model.

Remark 4. We can also write the g equation in (2.16) as

(2.18)
$$\partial_t g + \nabla_x \cdot (\boldsymbol{u}g) - \nabla_{\xi} \cdot (\xi \cdot \nabla_x \boldsymbol{u} \ g) + \frac{1}{\omega} R = 0,$$

where the "remainder" term R is given by

$$R = \frac{\omega^2}{\rho} \left(\nabla_x \cdot \frac{P}{\omega^2} \right) \cdot \nabla_{\xi} g + \xi \cdot \left[\frac{\nabla_x \omega}{\omega} \nabla_{\xi} \cdot (\xi g) + \nabla_x g \right].$$

Because ω grows exponentially in time, and R is of order 1, the last term on the previous equation on g can be neglected for large time.

³This is the case at least for short times, and we believe that this can be extended to larger time using the dissipative structure of the right hand side of the equation on ρu . See related discussion in [16] for the pressureless system.

Remark 5. The coupled system (2.16) is in some sense easier to deal with numerically than if one had to use the uncoupled approach introduced in [8]. Indeed, this previous work required the knowledge of a closed macroscopic description of the system. If this is manageable for the Boltzmann equation or for the granular gases equation, here it is more difficult. Indeed, the equilibria of equation (1.1) being monokinetic

$$f(x,v) = \rho(x)\delta(v - \boldsymbol{u}(x)),$$

plugging such a function into equation (1.1) and computing the zeroth and first moments, one obtain the following dynamics for ρ and u:

(2.19)
$$\begin{cases} \partial_t \rho + \nabla_x \cdot (\rho \boldsymbol{u}) = 0, \\ \partial_t (\rho \boldsymbol{u}) + \nabla_x \cdot (\rho \boldsymbol{u} \otimes \boldsymbol{u}) = \rho \mathcal{B}. \end{cases}$$

When $\mathcal{B} = 0$, the equation is usually known as the pressureless Euler system, and exhibits some complicated behavior such as the creation of δ -singularity in finite time [6]. With the alignment force \mathcal{B} , the solution is less singular. The system has been studied in [16], where a critical threshold phenomenon is addressed: subcritical initial data leads to global smooth solution, while supercritical initial data drives to finite time generation of δ -shock.

We end this section by verifying that the zero momentum property (2.3) on g is embedded in system (2.17), which is an important feature of the equation and will be needed when designing the numerical method.

Proposition 2.1. Assume $g = g(t, x, \xi)$ is a smooth solution of (2.16) with zero initial momentum

$$M(0,x) = \int \xi g(0,x,\xi) \, d\xi = 0, \ \forall x \in \Omega.$$

Then, M(t, x) = 0 for all t > 0 and all $x \in \Omega$.

Proof. Multiplying (2.18) by ξ and integrating with respect to ξ , we have after integration by part that

$$\partial_t M = -\nabla_x \cdot (uM) - M \cdot \nabla_x \boldsymbol{u} - \frac{1}{\omega} \int_{\mathbb{R}^d} \xi R \, d\xi$$

As initial momentum is everywhere zero, it then suffices to check that

$$\int_{\mathbb{R}^d} \xi \, R \, d\xi = 0.$$

Indeed, we have componentwise that

$$\int_{\mathbb{R}^d} \xi_k R \, d\xi = \sum_{i,j} \left[\frac{\omega^2}{\rho} \partial_{x_j} \left(\frac{P_{ij}}{\omega^2} \right) \int_{\mathbb{R}^d} \xi_k \partial_{\xi_i} g \, d\xi + \int_{\mathbb{R}^d} \left(\frac{\partial_{x_j} \omega}{\omega} \partial_{\xi_i} (\xi_i g) + \partial_{x_j} g \right) \xi_j \xi_k \, d\xi \right]$$
$$= \sum_{i,j} \left[-\frac{\omega^2}{\rho} \partial_{x_j} \left(\frac{P_{ij}}{\omega^2} \right) \delta_{ik} \rho - \frac{\partial_{x_j} \omega}{\omega} (\delta_{ij} P_{ki} + \delta_{ik} P_{ji}) + \partial_{x_j} P_{kj} \right]$$
$$= \sum_j \left[-\left(\partial_{x_j} P_{kj} - \frac{2\partial_{x_j} \omega}{\omega} P_{kj} \right) - \frac{\partial_{x_j} \omega}{\omega} (P_{kj} + P_{kj}) + \partial_{x_j} P_{kj} \right] = 0.$$

3. Numerical Schemes

In this section, we present the numerical implementation of the equations for \boldsymbol{u} and $\boldsymbol{\omega}$ in the rescaled dynamics (2.16).

T. REY AND C. TAN

3.1. Evolution of the Macroscopic Velocity. We shall solve the dynamics of u through the conservative form (2.13). More generally, we shall focus on the space discretization of the system of n conservation laws

(3.1)
$$\begin{cases} \frac{\partial U}{\partial t} + \nabla_x \cdot G(U) = \mathcal{H}(t, x, U), \ \forall (t, x) \in \mathbb{R}_+ \times \Omega, \\ U(0, x) = U_0(x), \end{cases}$$

for a smooth function $G : \mathbb{R}^n \to M_{n \times d}(\mathbb{R})$ and a Lipschitz-continuous domain $\Omega \subset \mathbb{R}^d$. The source term \mathcal{H} will be problem dependent, and be treated separately. Indeed, this equation covers the systems of conservation laws of type (2.13) with n = d + 1, $U = (\rho, \rho u)^{\mathsf{T}}$ and G non linear, or the equation (2.15) (n = 1, G linear) describing the evolution of ω for the Cucker-Smale case. Our approach of the problem will be made in the framework of finite volume schemes, using central Lax Friedrichs schemes with slope limiters (see *e.g.* Nessyahu and Tadmor [13]). We shall present the spatial discretization of (3.1) in one space dimension for simplicity purposes. The extension for Cartesian grid in the multidimensional case will then be straightforward.

In the one dimensional setting, the domain $\Omega = (a, b)$ is a finite interval of \mathbb{R} . We define a mesh of Ω , not necessarily uniform, by introducing a sequence of N_x control volume $K_i := \left(x_{i-\frac{1}{2}}, x_{i+\frac{1}{2}}\right)$ for $i = 1, \dots, N_x$ with $x_i := \left(x_{i-\frac{1}{2}} + x_{i+\frac{1}{2}}\right)/2$ and $a = x_{\frac{1}{2}} < x_1 < \dots < x_{i-\frac{1}{2}} < x_i < x_{i+\frac{1}{2}} < \dots < x_{N_x} < x_{N_x+\frac{1}{2}} = b.$

The Lebesgue measure of the control volume is then simply $\operatorname{mes}(K_i) = x_{i+\frac{1}{2}} - x_{i-\frac{1}{2}}$. Let $u_i = u_i(t)$ be an approximation of the mean value of u over a control volume K_i . By integrating the transport equation (3.1) over K_i , we get the semi-discrete equations

(3.2)
$$\begin{cases} \max(K_i)\frac{\partial u_i}{\partial t}(t) + F_{i+\frac{1}{2}} - F_{i-\frac{1}{2}} = \mathcal{H}_i(t), \ \forall t \in \mathbb{R}_+, \ i = 1, \cdots, N_x, \\ u_i(0) = \frac{1}{\max(K_i)} \int_{K_i} u_0(x) \, dx. \end{cases}$$

In the Cauchy problem (3.2), the quantity $\left(F_{i+\frac{1}{2}}\right)_i$, the numerical flux, is an approximation of the flux function $x \mapsto G(u(t,x))$ at the cell interface $x_{i+\frac{1}{2}}$. We choose to use the so-called Lax-Friedrichs fluxes with the second order Van Leer's slope limiter [18]. In this setting, the slope limited flux is given by

$$F_{i+\frac{1}{2}} = \frac{1}{2} \left(G\left(u_{i+\frac{1}{2},-}\right) + G\left(u_{i+\frac{1}{2},+}\right) \right) - \frac{\lambda_{i+\frac{1}{2}}}{2} \left(u_{i+\frac{1}{2},-} - u_{i+\frac{1}{2},+}\right)$$

where we have set

$$\lambda_{i+\frac{1}{2}} := \max_{\lambda \in \operatorname{Sp}(\mathcal{G}'(\mathcal{U}_{\mathbf{i}}))} |\lambda|,$$

and $u_{i+\frac{1}{2},\pm}$ is the slope limited reconstruction of u at the cell interface, namely, componentwise,

$$\begin{cases} u_{i+\frac{1}{2},-} = u_i + \frac{1}{2} \phi(\theta_i) (u_{i+1} - u_i), \\\\ u_{i+\frac{1}{2},+} = u_i - \frac{1}{2} \phi(\theta_i) (u_{i+2} - u_{i+1}). \end{cases}$$

In this last expression, θ_i is the *slope* for each component u_k of u:

$$\theta_{i,k} = \frac{u_{i,k} - u_{i-1,k}}{u_{i+1,k} - u_{i,k}}, \quad \forall k \in \{1, \dots, n\}$$

and ϕ is the so-called Van Leer's limiter

$$\phi(\theta) := \frac{\theta + |\theta|}{1 + \theta}.$$

We notice that this second order method uses a 2 points stencil, and we will then have to define the value of the solution on the *ghost cells*

$$\left\{x_{-\frac{3}{2}}, x_{-\frac{1}{2}}, x_{N_x+\frac{3}{2}}, x_{\frac{5}{2}}\right\}.$$

This value will be set according to the boundary conditions chosen for the problem at hand.

3.2. Discretization of the Flocking Terms. Since we are only dealing with first order schemes for the transport parts in (2.16), we shall not use a high order spectral method for the discretization of the flocking terms \mathcal{A} and \mathcal{B} . We then simply approximate these terms using a first order quadrature rule. On an uniform grid $x_i = i\Delta x$ and $\xi_j = j\Delta\xi$ for $\Delta x > 0$ and $\Delta\xi$, we have for the Cucker-Smale model 2.6:

$$\mathcal{A}_{CS,i} = \Delta x \sum_{j} \phi\left(|x_{i} - x_{j}|\right) \rho_{i}, \quad \mathcal{B}_{CS,i} = \Delta x \sum_{j} \phi\left(|x_{i} - x_{j}|\right) \left(\boldsymbol{u}_{j} - \boldsymbol{u}_{i}\right) \rho_{i},$$

where we set

$$\rho_i = \Delta \xi \sum_j g_{ij}, \quad \rho_i \boldsymbol{u}_i = \Delta \xi \sum_j \xi_j g_{ij}.$$

The Motsch-Tadmor model is then simply given by

$$\mathcal{A}_{MT,i} = 1, \quad \mathcal{B}_{MT,i} = \frac{\mathcal{B}_{CS,i}}{\mathcal{A}_{CS,i}}$$

3.3. Evolution of the scaling factor. Let us recall the dynamics of the scaling factor ω

$$\partial_t \omega + \boldsymbol{u} \cdot \nabla_x \omega - \omega \mathcal{A} = 0.$$

In the Motsch-Tadmor setup, we have seen that

$$\mathcal{A}_{MT} \equiv 1.$$

If one pick the initial scaling $\omega_0 = 1$, then there is an explicit spatially homogeneous solution for ω , given by:

$$\omega(x,t) = e^t.$$

In the Cucker-Smale setup, ω is spatially dependent. Along the characteristic flow,

$$\omega' = \omega \mathcal{A}_{CS}, \quad \text{where } ' = \partial_t + \boldsymbol{u} \cdot \nabla_x.$$

If $\mathcal{A}_{CS} = \phi \star \rho$ is strictly positive, ω grows exponentially in time. As S(t) is uniformly bounded in time, we get a uniform in space-time lower bound on \mathcal{A}_{CS} :

$$\mathcal{A}_{CS}(x,t) \ge \phi(D) \|\rho\|_{L^1},$$

where $D = \sup_t S(t)$ is finite and $\phi(D) > 0$ in the case of flocking. Hence, ω has an exponential growth as well for Cucker-Smale system.

To evolve ω numerically, we rewrite the equation in the conservative form

$$\partial_t \omega + \nabla_x \cdot (\boldsymbol{u}\omega) = \omega (\nabla_x \cdot \boldsymbol{u} + \mathcal{A}_{CS}).$$

and it can be treated under the framework of system (3.1).

T. REY AND C. TAN

4. A MOMENTUM PRESERVING CORRECTION OF THE UPWIND SCHEME

We have seen in Proposition (2.1) that one of the important features of the rescaled equation (2.16) is that it preserves the zero momentum condition of g:

$$M(t,x) := \int_{\mathbb{R}^d} \xi \, g(t,x,\xi) \, d\xi = 0, \ \forall t > 0 \quad \text{if} \quad M(0,x) = 0, \ \forall x \in \Omega.$$

We will derive in this section a numerical method that is able to propagates *exactly* this particular property, for the type of equation we are dealing with⁴.

4.1. A Toy Model. We will start by presenting our approach on a toy model. Let us consider, for $c \in \mathbb{R}$ constant, the following transport equation on $g = g(t, \xi)$:

(4.1)
$$\begin{cases} \partial_t g + c \, \nabla_{\xi} \cdot (\xi g) = 0, \\ g(0,\xi) = g_0(\xi) > 0, \end{cases}$$

with the zero initial momentum property

$$\int_{\mathbb{R}^d} \xi \, g_0(\xi) \, d\xi = 0.$$

A simple calculation yields that if g is solution to (4.1) then one has

$$\frac{d}{dt} \int_{\mathbb{R}^d} \xi g(t,\xi) \, d\xi = -c \int_{\mathbb{R}^d} \xi \nabla_{\xi} \cdot (\xi g) \, d\xi = c \int_{\mathbb{R}^d} \xi g(t,\xi) \, d\xi.$$

Therefore, momentum is conserved in time:

(4.2)
$$M(t) = e^{ct} \int_{\mathbb{R}^d} \xi \, g_0 \, d\xi = 0$$

Let us now consider the numerical approximation of this problem. One classical way to consider it is to apply the classical upwind scheme (denoted in all the following by **upwind**) to solve the equation. For the sake of simplicity, let us take c = 1 and a one dimensional, equally distributed grid on ξ :

 $\xi_j = (j - J)\Delta\xi, \quad \forall j \in \mathbb{Z},$

for a given $J \in \mathbb{R}$. In particular, 0 is on the grid:

 $\xi_J = 0.$

In this case, the fully discrete upwind scheme reads [10]

(4.3)
$$g_j^{n+1} = g_j^n - \frac{\Delta t}{\Delta \xi} \left(F_{j+1/2}^n - F_{j-1/2}^n \right),$$

where the numerical flux $\left(F_{j+1/2}^n\right)_j$ is given since g_j^n is nonnegative by

(4.4)
$$F_{j+1/2}^n = \begin{cases} \xi_{j+1/2} g_j^n & j \ge J \\ \xi_{j+1/2} g_{j+1}^n & j \le J-1 \end{cases}$$

Let us compute the evolution of the *discrete* momentum M^n :

$$M^{n} := \Delta \xi \sum_{j} \xi_{j} g_{j}^{n} \simeq M(t^{n})$$

⁴An extension to a more general class of equations is currently in progress [14].

Since $\xi_J = 0$, the contribution of the flux can be simplified as follows.

$$\begin{split} \sum_{j} \xi_{j} F_{j+1/2}^{n} &= \sum_{j \ge J} \xi_{j} \xi_{j+1/2} g_{j}^{n} + \sum_{j \le J-1} \xi_{j} \xi_{j+1/2} g_{j+1}^{n} \\ &= \sum_{j \ge J} \xi_{j} \left(\xi_{j} + \frac{\Delta \xi}{2} \right) g_{j}^{n} + \sum_{j \le J} (\xi_{j} - \Delta \xi) \left(\xi_{j} - \frac{\Delta \xi}{2} \right) g_{j}^{n} \\ &= \sum_{j} \xi_{j}^{2} g_{j}^{n} + \frac{\Delta \xi}{2} \left[\sum_{j \ge J} \xi_{j} g_{j}^{n} - 3 \sum_{j \le J} \xi_{j} g_{j}^{n} \right] + \frac{(\Delta \xi)^{2}}{2} \sum_{j \le J} g_{j}^{n} \end{split}$$

Similarly, we get

$$\sum_{j} \xi_{j} F_{j-1/2}^{n} = \sum_{j} \xi_{j}^{2} g_{j}^{n} + \frac{\Delta \xi}{2} \left[3 \sum_{j \ge J} \xi_{j} g_{j}^{n} - \sum_{j \le J} \xi_{j} g_{j}^{n} \right] + \frac{(\Delta \xi)^{2}}{2} \sum_{j \ge J} g_{j}^{n}.$$

The evolution of the discrete momentum then reads,

(4.5)
$$\sum_{j} \xi_{j} g_{j}^{n+1} = \sum_{j} \xi_{j} g_{j}^{n} - \frac{\Delta t}{\Delta \xi} \left[\sum_{j} \xi_{j} F_{j+1/2}^{n} - \sum_{j} \xi_{j} F_{j-1/2}^{n} \right]$$
$$= (1 + \Delta t) \sum_{j} \xi_{j} g_{j}^{n} + \frac{\Delta t \Delta \xi}{2} \left[-\sum_{j \leq J} g_{j}^{n} + \sum_{j \geq J} g_{j}^{n} \right],$$

namely one has

$$M^{n+1} = (1 + \Delta t)M^n + \frac{\Delta t \Delta \xi}{2} \left[-\Delta \xi \sum_{j \le J} g_j^n + \Delta \xi \sum_{j \ge J} g_j^n \right]$$

In the special case where g is symmetric in ξ , the discrete zero momentum is preserved in time. However, it is in general not true, unless one has

$$\sum_{j \le J} g_j^n = \sum_{j \ge J} g_j^n$$

To ensure momentum conservation, we introduce a correction \tilde{F}^n on the upwind flux F^n . If the correction satisfies

(4.6)
$$\sum_{j} \xi_{j} (\tilde{F}_{j+1/2}^{n} - \tilde{F}_{j-1/2}^{n}) = \frac{(\Delta \xi)^{2}}{2} \left[\sum_{j \le J} g_{j}^{n} - \sum_{j \ge J} g_{j}^{n} \right],$$

then the new flux $F^n + \tilde{F}^n$ will preserve zero momentum, according to (4.5).

We provide two corrections $\tilde{F}^{(1),n}$ and $\tilde{F}^{(0),n}$ which satisfy (4.6):

$$\tilde{F}_{j+1/2}^{(1),n} = \begin{cases} -\frac{\Delta\xi}{2}g_{j+1}^n & j \ge J \\ +\frac{\Delta\xi}{2}g_j^n & j \le J-1 \end{cases}, \qquad \tilde{F}_{j+1/2}^{(0),n} = \begin{cases} -\frac{\Delta\xi}{2}g_j^n & j \ge J \\ +\frac{\Delta\xi}{2}g_{j+1}^n & j \le J-1 \end{cases}$$

The corresponding new fluxes $F^{(1),n}$ and $F^{(0),n}$ have the following forms.

$$(4.7) F_{j+1/2}^{(1),n} = \begin{cases} \xi_{j+1/2} g_j^n - \frac{\Delta\xi}{2} g_{j+1}^n & j \ge J \\ \xi_{j+1/2} g_{j+1}^n + \frac{\Delta\xi}{2} g_j^n & j \le J-1 \end{cases}, F_{j+1/2}^{(0),n} = \begin{cases} \xi_j g_j^n & j \ge J \\ \xi_{j+1} g_{j+1}^n & j \le J-1 \end{cases}.$$

Moreover, we can get a family of corrections satisfying (4.6) by interpolating between $\tilde{F}^{(1),n}$ and $\tilde{F}^{(0),n}$:

$$\tilde{F}^{(\theta),n} := \theta \tilde{F}^{(1),n} + (1-\theta) \tilde{F}^{(0),n}, \quad \theta \in [-1,1].$$

The respective fluxes $F^{(\theta),n} := F^n + \tilde{F}^{(\theta),n}$ can be then expressed as

(4.8)
$$F_{j+1/2}^{(\theta),n} = F_{j+1/2}^{(0),n} - \frac{\theta \Delta \xi}{2} (g_{j+1}^n - g_j^n).$$

We have the following result:

Proposition 4.1. Suppose that the sequence $\{g_i^0\}_j$ has 0 discrete momentum:

$$\Delta \xi \sum_{j} \xi_j \, g_j^0 = 0.$$

Then for any $\theta \in [-1,1]$, the scheme (4.3) with initial condition $\{g_j^0\}_j$ with numerical fluxes $F^{(\theta)}$ given by (4.8) preserves the discrete mass $\Delta \xi \sum_j g_j^n$ and momentum $\Delta \xi \sum_j \xi_j g_j^n$.

For the general case $c \in \mathbb{R}$, a similar correction can be added into the upwind flux:

(4.9)
$$F_{j+1/2}^{(\theta),n} = F_{j+1/2}^{(0),n} - \frac{c\theta\Delta\xi}{2}(g_{j+1}^n - g_j^n),$$

where $F^{(0)}$ is defined as

$$F_{j+1/2}^{(0),n} = \begin{cases} c\,\xi_j\,g_j^n & j \ge J\\ c\,\xi_{j+1}\,g_{j+1}^n & j \le J-1 \end{cases} \text{for } c > 0, \quad \text{and} \quad F_{j+1/2}^{(0),n} = \begin{cases} c\,\xi_j\,g_j^n & j \le J-1\\ c\,\xi_{j+1}\,g_{j+1}^n & j \ge J \end{cases} \text{for } c < 0.$$

In the following, this family of fluxes will be called $MCU(\theta)$, for Momentum Conservative Upwind fluxes. With the correction, it is easy to check that

$$M^{n+1} = (1 + c\Delta t)M^n.$$

It implies that the zero momentum property is preserved. Moreover, even if the initial momentum is not zero, the new flux provides a good approximation of the momentum. Indeed, note that $1 + c\Delta t$ is a first-order in time approximation of $e^{c\Delta t}$, the correct behavior of the momentum of a solution to (4.1), according to (4.2). It is moreover independent with the choice of $\Delta \xi$. Various ways can be applied to obtain higher time accuracy.

Let us summarize the properties of the $MCU(\theta)$ fluxes.

Proposition 4.2. Consider a finite volume scheme (4.3) for the approximation of equation (4.1) with the numerical fluxes $MCU(\theta)$, for a given $\theta \in [-1, 1]$. Then one has:

- (1) Accuracy. The scheme solves the equation (4.1) with first order accuracy.
- (2) Positivity preserving. If $c \theta \ge 0$ and the computational domain is [-L, L], then the scheme preserves positivity under the CFL condition

(4.10)
$$\lambda = \frac{\Delta t}{\Delta \xi} \le \frac{1}{|c|(L+2\Delta\xi)}$$

- (3) Mass conservation. The scheme preserves the discrete mass $\Delta \xi \sum_{i} g_{i}^{n}$.
- (4) Momentum conservation. The scheme preserves the zero initial momentum property.

Remark 6. As a direct consequence of positivity preserving and mass conservation, the scheme is l^1 -stable, namely, the discrete l^1 norm $||g_j||_{l^1}$ is conserved in time if $c \theta \ge 0$. In particular, MCU(0) is stable for any choice of c, under the CFL condition (4.10).

Remark 7. The new flux can be easily implemented in a higher dimensional setting, as in each interface, the fluxes can be treated like in the d = 1 case.

Proof. It is obvious that the scheme has first order accuracy, as it is a $\mathcal{O}(\Delta\xi)$ correction based on upwind scheme, which is known to be first order accurate. The mass conservation follows directly from the structure of the finite volume methods and the positivity preserving property. The momentum conservation is clearly satisfied from Proposition 4.1.

Here, we shall only prove the positivity preserving property. In particular, we assume $c \ge 0$. The case when c < 0 can be verified by the same procedure.

For $j \ge J + 1$, the scheme with $MCU(\theta)$ flux (4.9) reads

$$g_{j}^{n+1} = g_{j}^{n} - \lambda \left[\left(c\xi_{j}g_{j}^{n} - \frac{c\theta\Delta\xi}{2} (g_{j+1} - g_{j}) \right) - \left(c\xi_{j-1}g_{j-1}^{n} - \frac{c\theta\Delta\xi}{2} (g_{j} - g_{j-1}) \right) \right] \\ = (1 - c\lambda(\xi_{j} + \Delta\xi))g_{j}^{n} + \lambda c \left(\xi_{j-1} + \frac{\theta\Delta\xi}{2} \right)g_{j-1}^{n} + \frac{\lambda c\theta\Delta\xi}{2}g_{j+1}^{n}.$$

The coefficient in front of g_j^n is positive due to the CFL condition, and the coefficient in front of g_{j-1}^n and g_{j+1}^n are positive as well, as $c\theta \ge 0$. Therefore, if $\{g_k^n\}_{k=j-1}^{j+1}$ are positive, so does g_j^{n+1} .

Similarly, we check for $j \leq J - 1$ (in this case $\xi_j < \xi_{j+1} \leq 0$)

$$g_j^{n+1} = \left(1 - c\lambda(-\xi_j + \Delta\xi)\right)g_j^n + \frac{\lambda c\theta\Delta\xi}{2}g_{j-1}^n + \lambda c\left(-\xi_{j+1} + \frac{\theta\Delta\xi}{2}\right)g_{j+1}^n$$

and for j = J

$$g_J^{n+1} = g_J^n + \frac{\lambda c \theta \Delta \xi}{2} g_{J-1}^n + \frac{\lambda c \theta \Delta \xi}{2} g_{J+1}^n$$

In both cases, coefficients are positive, and therefore the scheme preserves positivity.

4.2. Application to Flocking Models.

The Motsch-Tadmor Dynamics. Let us now present the discretization of the equation describing the evolution of g. We shall apply the new momentum preserving flux to solve this equation for different models, starting with Motsch-Tadmor. Here, we recall the dynamics in 1D

(4.11)
$$\partial_t g + \partial_x \left[\left(u + \frac{\xi}{\omega} \right) g \right] + \partial_\xi \left[\left(-\xi \, \partial_x u + \frac{1}{\rho \omega} \partial_x P \right) g \right] = 0.$$

We consider $x \in \mathbb{T}$ and an initial density uniformly bounded from below:

$$\rho_0(x) \ge \rho_{min} > 0.$$

Thus, because of the continuity equation, vacuum cannot exist in any finite time if u_x remains bounded.

We treat the four terms arising in (4.11) one by one using a finite volume method:

$$g_{ij}^{n+1} = g_{ij}^{n} - \frac{\Delta t}{\Delta x} \left(F_{i+1/2,j}^{1,n} - F_{i-1/2,j}^{1,n} \right) - \frac{\Delta t}{\Delta x} \left(F_{i+1/2,j}^{2,n} - F_{i-1/2,j}^{2,n} \right) - \frac{\Delta t}{\Delta \xi} \left(F_{i,j+1/2}^{3,n} - F_{i,j-1/2}^{4,n} \right) - \frac{\Delta t}{\Delta \xi} \left(F_{i,j+1/2}^{4,n} - F_{i,j-1/2}^{4,n} \right),$$

where F^1, \ldots, F^4 are the numerical fluxes associated respectively to

$$x \mapsto u g, \quad x \mapsto \frac{\xi}{\omega} g, \quad \xi \mapsto -\xi \,\partial_x u g, \quad \xi \mapsto \frac{1}{\rho \omega} \partial_x P g.$$

For the sake of simplicity, we discretize g with equally distributed cells in both x and ξ . In particular, $\xi_J = 0$. We shall also omit the superscript n from now on.

For F^1 , we take the classical **upwind** flux (4.4)

$$F_{i+1/2,j}^{1} = \begin{cases} u_{i+1/2} g_{ij} & u_{i+1/2} \ge 0\\ u_{i+1/2} g_{i+1,j} & u_{i+1/2} < 0 \end{cases},$$

which clearly preserves the discrete momentum.

Similarly, the classical **upwind** flux can be used for F^2 and F^4 as well,

$$F_{i+1/2,j}^{2} = \begin{cases} \frac{\xi_{j}}{\omega} g_{ij} & j \ge J \\ \\ \frac{\xi_{j}}{\omega} g_{i+1,j} & j \le J-1 \end{cases}, \qquad F_{i,j+1/2}^{4} = \begin{cases} \frac{1}{\rho_{i}\omega} (\partial_{x}P)_{i} g_{ij} & (\partial_{x}P)_{i} \ge 0 \\ \\ \frac{1}{\rho_{i}\omega} (\partial_{x}P)_{i} g_{i,j+1} & (\partial_{x}P)_{i} < 0 \end{cases}$$

As these two terms preserves momentum when combined together, namely,

$$\int_{\mathbb{R}} \xi \left[\partial_x \left(\frac{\xi}{\omega} g \right) + \partial_\xi \left(\frac{1}{\rho \omega} \partial_x P g \right) \right] d\xi = 0,$$

the discrete momentum will be preserved with the discrete flux as well:

$$\sum_{j} \xi_{j} \left[\frac{F_{i+1/2,j}^{2} - F_{i-1/2,j}^{2}}{\Delta x} + \frac{F_{i,j+1/2}^{4} - F_{i,j-1/2}^{4}}{\Delta \xi} \right] = 0.$$

This can be easily checked if we approximate $\partial_x P$ and ρ by

г

$$(\partial_x P)_i = \Delta \xi \left[\sum_{j \ge J+1} \xi_j^2 \frac{g_{ij} - g_{i-1,j}}{\Delta x} + \sum_{j \le J-1} \xi_j^2 \frac{g_{i+1,j} - g_{ij}}{\Delta x} \right], \quad \rho_i = \Delta \xi \sum_j g_{ij} \xi_j^2 \frac{g_{ij} - g_{i-1,j}}{\Delta x} = 0$$

-

Finally, the last remaining term F^3 can be reduced to the toy model for fixed *i*, where the coefficient $c = -(\partial_x u)_i$ is *x*-dependent. Hence, we apply the new $\mathbf{MCU}(\theta)$ flux (4.9) and the zero momentum property is preserved as a consequence of proposition 4.1. Moreover, concerning the question of stability, we have seen that $\mathbf{MCU}(0)$ preserves the positivity for all $c \in \mathbb{R}$. Alternatively, we can also use $\mathbf{MCU}(1)$ for c > 0 and $\mathbf{MCU}(-1)$ for c < 0.

The Cucker-Smale Dynamics. We now consider the Cucker-Smale model. In this case, the scaling factor ω depends on both time and space variables, which brings an extra term to the g equation, as well as some new numerical difficulties. The 1D dynamics reads

(4.12)
$$\partial_t g + \partial_x \left[\left(u + \frac{\xi}{\omega} \right) g \right] + \partial_\xi \left[\left(-\xi \, \partial_x u + \frac{\omega}{\rho} \partial_x \left(\frac{P}{\omega^2} \right) + \frac{\partial_x \omega}{\omega^2} \xi^2 \right) g \right] = 0.$$

For its numerical discretization, the quantities F^1 and F^3 are the same as in the Motsch-Tadmor case. The quantity F^2 is again treated by the upwind flux

$$F_{i+1/2,j}^{2} = \begin{cases} \frac{\xi_{j}}{\omega_{i+1/2}} g_{ij} & j \ge J\\ \frac{\xi_{j}}{\omega_{i+1/2}} g_{i+1,j} & j \le J-1 \end{cases}$$

To get $\omega_{i+1/2}$, we can either evolve ω on a staggered grid $\{x_{i+1/2}\}_i$, or interpolate from the knowledge of the cell-centered values $\{\omega_i\}_i$. We choose in all our numerical experiments this latter approach, with a simple first order interpolation.

Since ω is not a constant, we also have to modify F^4 as follows:

$$F_{i,j+1/2}^{4} = \begin{cases} \frac{1}{\rho_{i}} \frac{\omega_{i+1/2} + \omega_{i-1/2}}{2} \left[\partial_{x} \left(\frac{P}{\omega^{2}} \right) \right]_{i} g_{ij} & \left[\partial_{x} \left(\frac{P}{\omega^{2}} \right) \right]_{i} \ge 0 \\\\ \frac{1}{\rho_{i}} \frac{\omega_{i+1/2} + \omega_{i-1/2}}{2} \left[\partial_{x} \left(\frac{P}{\omega^{2}} \right) \right]_{i} g_{i,j+1} & \left[\partial_{x} \left(\frac{P}{\omega^{2}} \right) \right]_{i} < 0 \end{cases},$$

where

$$\left[\partial_x \left(\frac{P}{\omega^2}\right)\right]_i = \frac{\Delta\xi}{\Delta x} \left[\sum_{j \ge J+1} \xi_j^2 \left(\frac{g_{ij}}{\omega_i^2} - \frac{g_{i-1,j}}{\omega_{i-1}^2}\right) + \sum_{j \le J-1} \xi_j^2 \left(\frac{g_{i+1,j}}{\omega_{i+1}} - \frac{g_{ij}}{\omega_i}\right)\right], \quad \rho_i = \Delta\xi \sum_j g_{ij}.$$

Finally, for the additional term

$$\xi \mapsto \frac{\partial_x \omega}{\omega^2} \xi^2 g,$$

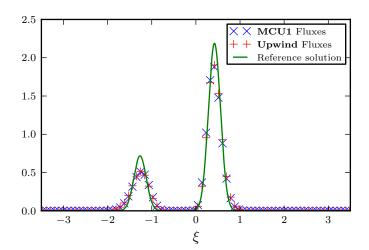


FIGURE 1. Test 1 - Approximate solutions to the anti-drift equation (4.1) (c = 1) given by upwind and MCU(1), at time t = 0.3.

we choose the corresponding flux F^5 which is compatible with F^4 , so that discrete zero momentum is preserved. One simple momentum preserving flux reads

$$F_{i,j+1/2}^{5} = \begin{cases} \frac{\xi_{j}^{2}}{2} \left[\frac{g_{i,j}}{\omega_{i+1/2}^{2}} + \frac{g_{i-1,j}}{\omega_{i-1/2}^{2}} \right] \cdot \frac{\omega_{i} - \omega_{i-1}}{\Delta x} & j \ge J \\ \\ \frac{\xi_{j}^{2}}{2} \left[\frac{g_{i+1,j}}{\omega_{i+1/2}^{2}} + \frac{g_{i,j}}{\omega_{i-1/2}^{2}} \right] \cdot \frac{\omega_{i+1} - \omega_{i}}{\Delta x} & j \le J - 1 \end{cases}$$

Despite the preservation of momentum, this flux uses the information in the cell j to determine the flux at the interface j + 1/2, which is not promising. Here, we provide a more reasonable momentum preserving flux, namely

$$F_{i,j+1/2}^{5} = \begin{cases} \frac{\xi_{j}\xi_{j+1}}{4} \left(\frac{g_{i,j} + g_{i,j+1}}{\omega_{i+1/2}^{2}} + \frac{g_{i-1,j} + g_{i-1,j+1}}{\omega_{i-1/2}^{2}} \right) \cdot \frac{\omega_{i} - \omega_{i-1}}{\Delta x} & j \ge J \\ \\ \frac{\xi_{j}\xi_{j+1}}{4} \left(\frac{g_{i+1,j} + g_{i+1,j+1}}{\omega_{i+1/2}^{2}} + \frac{g_{i,j} + g_{i,j+1}}{\omega_{i-1/2}^{2}} \right) \cdot \frac{\omega_{i+1} - \omega_{i}}{\Delta x} & j \le J - 1 \end{cases}$$

5. NUMERICAL SIMULATION

5.1. Test 1 - The Anti-Drift Equation. Before presenting numerical simulations for the full flocking equation (1.1), we will first demonstrate the efficiency of the new conservative fluxes $MCU(\theta)$ described in section 4. For this, we consider the toy model (4.1), with c = 1 (also know as the linear *anti-drift* equation):

(5.1)
$$\partial_t g + \nabla_x \cdot (\xi g) = 0,$$

with homogeneous Dirichlet boundary conditions. We consider the case d = 1 and take as an initial condition a sum of two Gaussian functions, with 0 momentum:

$$g(0,\xi) = \frac{1}{\sqrt{2\pi T}} \left[\frac{1}{2} \exp\left(-\frac{|\xi - c_1|^2}{2T}\right) + \frac{3}{2} \exp\left(-\frac{|\xi - c_2|^2}{2T}\right) \right], \ T = 0.01, \ c_1 = -0.9375, \ c_2 = 0.3125.$$

One can check that this function has 0 momentum, but is not symmetric. We aim to compare the new momentum conservative upwind fluxes with the classical ones.

N_{ξ}	upwind	MCU(1)	MCU(0)
101	4.6e-3	$3.6e{-}16$	3.1e-16
201	2.3e-3	2.1e-16	1.9e-16
401	9.9e-4	2.8e-16	2.3e-16

TABLE 1. Test 1 - L^{∞} norm of the first moment M(t) of the solution to the drift equation (4.1), for $t \in [0, 0.2]$.

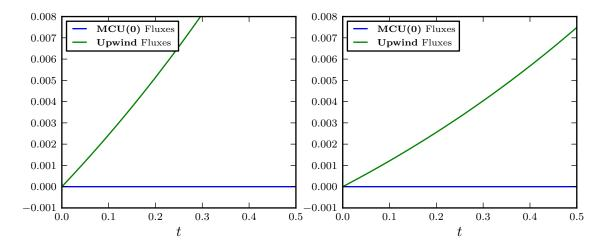


FIGURE 2. Test 1 - First moment M(t) of the anti-drift equation (4.1) (c = 1) given by **upwind** and **MCU(1)**. Coarse grid $N_{\xi} = 101$ (left) and fine grid $N_{\xi} = 201$ (right).

We first present in Figure 1 the approximate solution at time t = 0.3 of equation (5.1), obtained with the **upwind** and **MCU(1)** first order fluxes with $N_{\xi} = 101$ points in the ξ variable to discretize the box [-3.5, 3.5]. The time stepping is done using a forward Euler discretization with $\Delta t =$ 1/300. We also show a reference solution obtained by using a second order flux limited scheme as presented in section 3.1 with 2000 points in ξ and $\Delta t = 1/1500$. We observe that both **upwind** and **MCU(1)** fluxes give very similar results, which are in good agreement with the reference solution. Being first order, both schemes are quite diffusive but seem to give the correct wave propagation speed.

We then investigate the desired properties, namely the preservation of the first moment of g:

$$M(t) := \int_{\mathbb{R}^d} \xi g(t,\xi) \, d\xi = 0, \ \forall t \ge 0.$$

We present in Table 1 the L^{∞} norm of this quantity for $t \in [0, 0.2]$, for the **upwind**, **MCU(1)**, and **MCU(0)** fluxes, and for different mesh sizes. We observe that both **MCU(1)** and **MCU(0)** preserves exactly (up to the machine precision) the first moment of g, without any influence of the grid size. This is not the case for the classical **upwind** fluxes, where the value of M(t) decreases almost linearly with the size of the mesh. This is even more clear in Figure 2, where we compare the time evolution of the approximate value of M(t) obtained with the **upwind** and **MCU(1)** fluxes. We take successively $N_{\xi} = 101$ and $N_{\xi} = 201$ grid points and respectively $\Delta t = 1/300$ and $\Delta t = 1/600$. While the momentum obtained with the **MCU(1)** fluxes remains nicely 0 during time, the one obtained with the **upwind** fluxes grows linearly with time. Moreover, as expected through equation (4.5), the growth rate of this quantity is proportional to the mesh size.

5.2. Test 2 - One Dimensional Motsch-Tadmor. We are now interested in numerical simulations of the flocking equation (1.1) in the Motsch-Tadmor case (1.3) for d = 1 with the local influence function

$$\phi(r) = \mathbf{1}_{\{|r| \le 0.1\}},$$

and periodic boundary conditions in x. We will use for this the rescaled model (2.16). We recall that in the particular Motsch-Tadmor case, the equation describing the evolution for g is reduced to (4.11). Moreover, we can choose $\omega(t) = \exp(t)$ for all $t \ge 0$ according to (2.10).

We take as an initial condition the Gaussian function

$$f_0(x,v) = \frac{\rho(x)}{\sqrt{2\pi}} \exp\left(-|v-u(x)|^2/2\right), \ \forall x \in \mathbb{T}, \ v \in \mathbb{R},$$

where the density ρ is almost localized in space

$$\rho(x) = 0.01 + \frac{1}{\sqrt{2\pi T}} \exp(-|x|^2/2T), \quad T = 0.01.$$

and the momentum u is an oscillating function

$$u(x) = 5 + \sin(x/2\pi).$$

The discretization of the drift part of (4.11) is dealt with using the momentum preserving fluxes MCU(0), as presented in section 4.2. We take $N_x = 75$ points in the physical space and $N_{\xi} = 101$ points in the rescaled velocity space for a rescaled velocity variable $\xi \in [-15, 15]$. We choose $\Delta t = 1/1500$ because of the size of this support.

As presented in Figure 3, on the one hand the distribution f in classical variables v concentrates in velocity direction as time evolves. On the other hand, the distribution g after scaling behaves nicely in large time, with neither concentration or spreading in ξ . As we consider the case where xlies on a torus, the equation converges to a global equilibrium, even if the influence function is local

To further understand the rate of concentration, let us look at the maximum value of the reconstructed f against time in Figure 4. This quantity will give us a good information on the rate of convergence of f toward a monokinetic distribution. We observe an exponential growth in time of this quantity, as expected from the theoretical behavior.

Remark 8. Another property of our model is its efficiency, when compared to the original equation. Indeed, the flocking operator for f is written as a convolution in both space and velocity variables, and the numerical cost for its computation with a simple quadrature rule is then proportional to $\mathcal{O}\left(N_x^2 N_{\xi}^2\right)$. The rescaled model, although given by a system of equation, is only obtained thanks to a convolution in space. Its numerical complexity is then proportional to $\mathcal{O}\left(N_x^2\right)$, which is a huge improvement, specially in higher dimension.

5.3. Test 3 - One Dimensional Cucker-Smale. We are finally interested in numerical simulations of the flocking equation (1.1) in the Cucker-Smale case (1.3) for d = 1 with this time the global influence function

$$\phi(r) = \frac{1}{(1+r)^{-1/2}},$$

and periodic boundary conditions in x. We will use for this the rescaled model (2.16). We recall that in the particular Cucker-Smale case, the equation describing the evolution for g is reduced to (4.12), namely it has one more transport term than the Motsch-Tadmor model. Moreover, this time, the evolution of ω is given by the solution to the partial differential equation (2.15), and is no longer explicit.

We take as an initial condition a step function in the phase space:

$$f_0(x,v) = \mathbf{1}_{|x|<1/4}(x) \, \mathbf{1}_{|v|<2}(v), \ \forall x \in \mathbb{T}, \ v \in \mathbb{R}.$$

The discretization of equation (4.12) is done as described in section 4.2, and we take $N_x = 75$ points in the physical space, and $N_{\xi} = 75$ points in the rescaled velocity space for a rescaled velocity variable $\xi \in [-10, 10]$. We choose $\Delta t = 1/1200$.

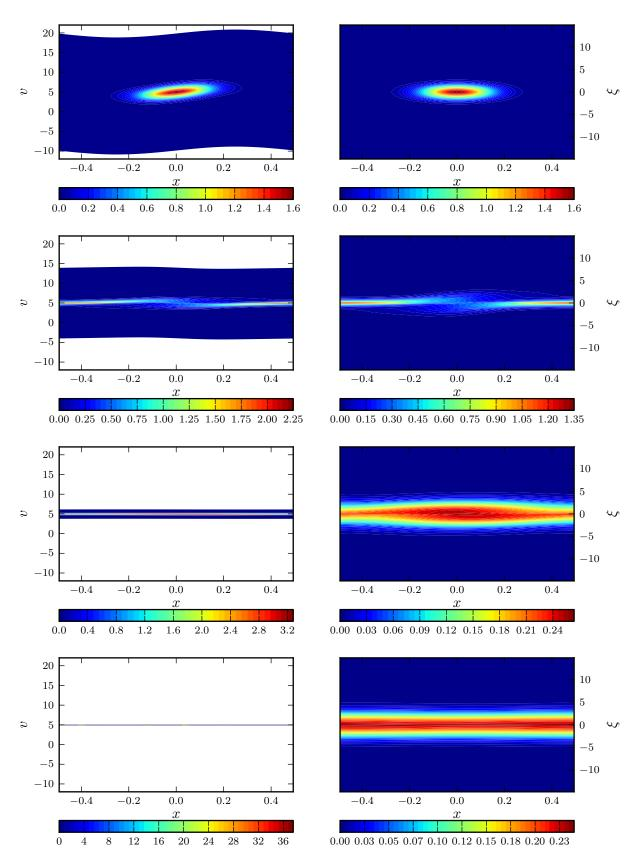


FIGURE 3. Test 2 - Contour plot of the original distribution f(t, x, v) (left) and its rescaled counterpart $g(t, x, \xi)$ (right), at times t = 0, t = 0.5, t = 2.5 and t = 5, in the Motsch-Tadmor case.

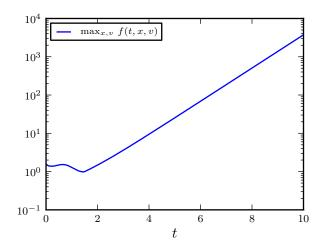


FIGURE 4. Test 2 - Time evolution of the maximum value of f, in the Motsch-Tadmor case.

We observe in Figure 5 that although this initial condition is not very regular, our first order schemes are dissipative enough to deal with it quite easily. More importantly, due to the Cucker-Smale type of interaction, particles which are very far from the rest of the flock still have some influence, so the flocking dynamics is slower than the Motsch-Tadmor case, as seen in Figure 6. Nevertheless, we still have an exponential convergence toward this flock.

Acknowledgments

Part of this research was conducted during the post-doctoral stay of Thomas Rey (TR) and Changhui Tan (CT) at CSCAMM in the university of Maryland, College Park, under the supervision of Eitan Tadmor. TR and CT would like to warmly thank Eitan Tadmor and all the staff of CSCAMM, along with the KI-Net program, for their kindness, their welcoming attitude, their availability and by the overall quality of their stay. The research of TR and CT was granted by the NSF Grants DMS 10-08397, RNMS 11-07444 (KI-Net), ONR grant N00014-1210318 and Labex CEMPI (ANR-11-LABX-0007-01).

Both authors would like to thanks Eitan Tadmor for the very fruitful discussions they had about this work.

References

- BOBYLEV, A. V., CARRILLO, J. A., AND GAMBA, I. On some properties of kinetic and hydrodynamic equations for inelastic interactions. J. Statist. Phys. 98, 3 (2000), 743–773.
- [2] CANUTO, C., HUSSAINI, M., QUARTERONI, A., AND ZANG, T. Spectral Methods in Fluid Dynamics. Springer-Series in Computational Physics. Springer-Verlag, New York, 1988.
- [3] CARRILLO, J. A., FORNASIER, M., ROSADO, J., AND TOSCANI, G. Asymptotic flocking dynamics for the kinetic Cucker-Smale model. SIAM J. Math. Anal. 42, 1 (2010), 218–236.
- [4] CARRILLO, J. A., AND TOSCANI, G. Asymptotic L1-decay of solutions of the porous medium equation to selfsimilarity. In *Indiana University mathematics journal* (2000), vol. 49, pp. 0113–142.
- [5] CUCKER, F., AND SMALE, S. Emergent Behavior in Flocks. IEEE Trans. Autom. Control 52, 5 (May 2007), 852–862.
- [6] E, W., RYKOV, Y. G., AND SINAI, Y. G. Generalized variational principles, global weak solutions and behavior with random initial data for systems of conservation laws arising in adhesion particle dynamics. *Commun. Math. Phys.* 177, 2 (1996), 349–380.
- [7] ERNST, M., AND BRITO, R. Scaling solutions of inelastic boltzmann equations with over-populated high energy tails. *Journal of Statistical Physics 109*, 3-4 (2002), 407–432.
- [8] FILBET, F., AND REY, T. A Rescaling Velocity Method for Dissipative Kinetic Equations Applications to Granular Media. J. Comput. Phys. 248 (2013), 177–199.

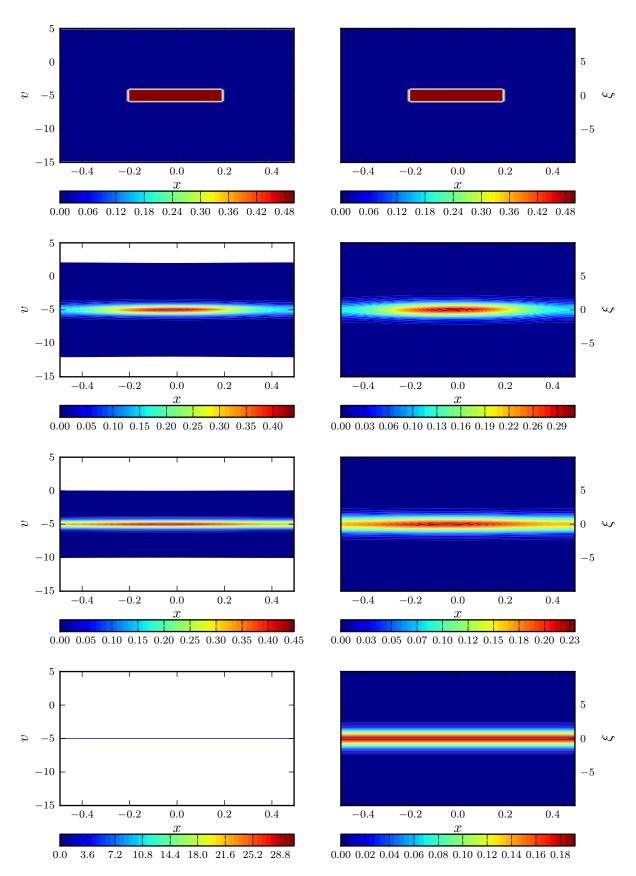


FIGURE 5. Test 3 - Contour plot of the original distribution f(t, x, v) (left) and its rescaled counterpart $g(t, x, \xi)$ (right), at times t = 0, t = 1, t = 2 and t = 15, in the Cucker-Smale case.

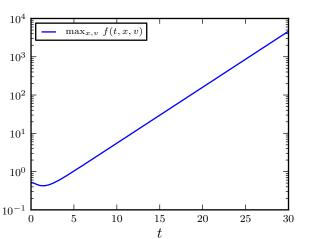


FIGURE 6. Test 3 - Time evolution of the maximum value of f, in the Cucker-Smale case.

- [9] FILBET, F., AND RUSSO, G. A rescaling velocity method for kinetic equations: the homogeneous case. In *Modelling* and numerics of kinetic dissipative systems (Hauppauge, NY, 2006), Nova Sci. Publ., pp. 191–202.
- [10] LEVEQUE, R. Finite Volume Methods for Hyperbolic Problems. Cambridge University Press, 2002.
- [11] MISCHLER, S., AND MOUHOT, C. Cooling process for inelastic Boltzmann equations for hard spheres, Part II: Self-similar solutions and tail behavior. J. Statist. Phys. 124, 2 (2006), 703–746.
- [12] MOTSCH, S., AND TADMOR, E. A new model for self-organized dynamics and its flocking behavior. J. Statist. Phys. 144, 5 (2011), 923–947.
- [13] NESSYAHU, H., AND TADMOR, E. Non-oscillatory central differencing for hyperbolic conservation laws. J. Comput. Phys. 87, 2 (Apr. 1990), 408–463.
- [14] REY, T., AND TAN, C. Work in progress. 2014.
- [15] TADMOR, E., AND HA, S.-Y. From particle to kinetic and hydrodynamic descriptions of flocking. *Kinetic and Related Models* 1, 3 (Aug. 2008), 415–435.
- [16] TADMOR, E., AND TAN, C. Critical thresholds in flocking hydrodynamics with nonlocal alignment. Preprint arXiv:1403.0991, 2014.
- [17] TAN, C. A discontinuous Galerkin method on kinetic flocking models. Preprint arXiv:1409.5509, 2014.
- [18] VAN LEER, B. Towards the ultimate conservative difference scheme III. Upstream-centered finite-difference schemes for ideal compressible flow. J. Comput. Phys. 23, 3 (Mar. 1977), 263–275.

THOMAS REY, LABORATOIRE P. PAINLEVÉ, CNRS UMR 8524 & INRIA RAPSODI, UNIVERSITÉ LILLE 1, 59655 VILLENEUVE D'ASCQ CEDEX, FRANCE

E-mail address: thomas.rey@math.univ-lille1.fr

Changhui Tan, Center of Scientific Computation and Mathematical Modeling (CSCAMM), The University of Maryland, College Park, MD, 20742-4015, USA

 $E\text{-}mail \ address: \ \texttt{ctanQcscamm.umd.edu}$