

Combined electrochemical treatment/biological process for the removal of a commercial herbicide solution, U46D

Jean-Marie Fontmorin, J. Siguié, Florence Fourcade, Florence Geneste, Didier Floner, Isabelle Soutrel, Abdeltif Amrane

▶ To cite this version:

Jean-Marie Fontmorin, J. Siguié, Florence Fourcade, Florence Geneste, Didier Floner, et al.. Combined electrochemical treatment/biological process for the removal of a commercial herbicide solution, U46D. Separation and Purification Technology, 2014, 132, pp.704-711. 10.1016/j.seppur.2014.06.024 . hal-01063510

HAL Id: hal-01063510 https://hal.science/hal-01063510

Submitted on 8 Oct 2014

HAL is a multi-disciplinary open access archive for the deposit and dissemination of scientific research documents, whether they are published or not. The documents may come from teaching and research institutions in France or abroad, or from public or private research centers. L'archive ouverte pluridisciplinaire **HAL**, est destinée au dépôt et à la diffusion de documents scientifiques de niveau recherche, publiés ou non, émanant des établissements d'enseignement et de recherche français ou étrangers, des laboratoires publics ou privés.

1	Combined electrochemical treatment / biological process for the removal of a
2	commercial herbicide solution, U46D [®]
3	
4	JM. Fontmorin ^{1,2} , J. Siguie ^{1,2} , F. Fourcade ^{1,2} *, F. Geneste ^{2,3} , D. Floner ^{2,3} , I. Soutrel ^{1,2} , A.
5	Amrane ^{1,2}
6	¹ Ecole Nationale Supérieure de Chimie de Rennes / Université de Rennes 1, CNRS, UMR
7	6226, 11 allée de Beaulieu, CS 50837, 35708 Rennes cedex 7, France.
8	² Université de Rennes 1, CNRS, UMR 6226, Equipe Matière Condensée et Systèmes
9	Electroactifs, Campus de Beaulieu, 35042 Rennes cedex, France.
10	³ Université Européenne de Bretagne, 5 boulevard Laënnec, 35000 Rennes, France.
11	
12	
13	
14	
15	
16	
17	\mathcal{R}
18	
19	
20	6
21	*Phone : +33 2 23 23 81 58 ; Fax : +33 2 23 23 81 20 ; E-mail : florence.fourcade@univ-
22	rennes1.fr
23	

24 Abstract

The removal of a commercial solution of 2,4-D, U46D[®], was carried out by coupling an electrochemical oxidation and a biological process involving activated sludge.

The similar electrochemical behavior of 2,4-D and U46D[®] highlighted their oxidation around 1.6 V/SCE and the feasibility of an electrochemical pretreatment. It was based on a homemade flow cell involving bare graphite felt electrode. To propose a consistent mechanism for 2,4-D oxidation, the indirect determination of •OH has been performed and the absence of radicals formation during 2,4-D electrolysis was confirmed. Consequently, the proposed pretreatment can be considered as a 'direct' electrochemical process instead of an advanced electrochemical oxidation process.

The impact of the flow rate on the pretreatment showed that 3 mL min⁻¹ was a good 34 compromise between the pretreatment time and the electrolysis efficiency, since it led to an 35 36 almost total degradation of the pollutant while its mineralization remained limited. At this flow rate and for 500 mg L^{-1} of 2.4-D, the energy cost was estimated at 5 kWh m⁻³. The 37 biodegradability of U46D[®] solution was not significantly modified after electrolysis, most 38 likely due to the presence of dimethylamine salt in U46D[®]. Owing to the significant 39 BOD₅/COD ratio measured, a biological treatment of the commercial U46D[®] solution was 40 however considered. 41

The electrochemical pretreatment shortened the duration of the biodegradation. For nonpretreated U46D[®] (100 mg L⁻¹ 2,4-D), mineralization remained limited until 6 days of culture (33.7% DOC removal), and total removal of the DOC was observed after 8 days. For pretreated U46D[®], 63.7% decrease until the fifth day of culture was observed but total mineralization was not reached at the end of culture (72.1%). An overall mineralization yield during the coupled process of 82.1% was therefore reached. The presence of refractory

48 compounds generated during the electrochemical pretreatment in small concentration was

49 therefore shown.

50

51 Key-words. Commercial pesticide U46D[®]; Combined process; Electrochemical process;

52 Biological treatment; Activated sludge.

53

54 **1. Introduction**

Electrochemical processes for pesticides removal have been mainly investigated from the nineties. The adaptability and applicability to different volumes, media and pollutants as well as the possibility and ease of automation (current intensity or electrode potential are easy to control) constitute obvious advantages of electrochemical processes [1-3]. Moreover, these processes can be applied to flow systems [4].

60 Concerning pesticides removal, three main processes are studied: electro-coagulation, electro-

61 oxidation and electro-Fenton.

Electro-coagulation is based on the soluble anodes principle. When current intensity or 62 potential is generated between two electrodes (in general iron or aluminum electrodes), the 63 64 corresponding ions are produced which entails the generation of coagulants in solution and 65 then the coagulation-flocculation of pollutants [5]. For example, when a sacrificial iron anode 66 is implemented, the produced ferrous ions are oxidized to ferric ions which precipitate into 67 $Fe(OH)_3$. The metallic hydroxide is produced in order to reach a sufficient concentration to initiate polymerization or condensation reactions [6, 7]. Fine hydrogen and oxygen bubbles 68 69 produced at the cathode and anode surfaces, respectively drag particles in suspension to 70 solution surface by electroflotation. This process is effective in mild conditions (of 71 temperature and turbidity) unlike in chemical coagulation. However, electro-coagulation 72 being a non-degradative process, produced flocs should be removed by decantation, flotation

or filtration. Moreover, the anodes have to be regularly replaced and electrodes passivation may occur limiting the process efficiency [8]. An enhanced electro-coagulation method (peroxy-coagulation) was reported by Brillas et al. [9]. This method is partially degradative and thus reduces the volume of produced sludge. Coagulation occurs simultaneously with Fenton's reaction between Fe^{2+} ions and cathodically produced H_2O_2 .

78 The anodic oxidation or electro-oxidation is an Electrochemical Advanced Oxidation 79 Process (EAOP) based on the production of a strong oxidant, the hydroxyl radical M(OH). The mineralization efficiency depends on three crucial factors: the hydroxyl radical 80 generation, the nature and the stability of the electrode material and the competition of oxygen 81 82 release. Adsorbed hydroxyl radicals are generated at the anode surface via water oxidation, 83 and interactions between hydroxyl radicals and the anode surface depend on the electrode material. The electrode is considered as "active" when this interaction is strong and 84 characterized by a low oxygen overpotential; it is the case for IrO_2 based electrodes [10]. In 85 86 this case, oxygen release is favored at the expense of reactions between adsorbed hydroxyl 87 radicals and organic compounds [11] and then mineralization yields are reduced. In the case 88 of strong oxygen overpotential, the oxidation of organic compounds by hydroxyl radicals is favored near the electrode surface, and consequently, the electrode is considered as "non-89 90 active". BDD is one of the best material for this type of electrode due to its large O₂ evolution 91 overpotential and high electrochemical stability [12] and was thus largely studied [13-16]. Pt, 92 PbO₂, SnO₂ electrodes have been also extensively investigated [17-19]. For all these studies, 93 mineralization yields exceeded 75% and reached up to 100% for current densities from 75 to 94 150 mA cm^{-2} .

95 Other electrode materials have also been used for pesticide removal, such as Dimensionally 96 Stable Electrode (DSA), which are constituted of a titanium support covered by a conductive 97 film of metallic oxide or metallic oxides alloys. According to the nature of the conductive

film, they can be "active" or "non-active" [20, 21]. In order to increase the mineralization

98

99 yields, sodium chloride can be added to the electrolyte solution for the production of new 100 oxidant such as Cl₂ or ClO₂; this indirect oxidation can be carried out as an alternative to the 101 direct production of hydroxyl radicals [4, 22]. In the electro-Fenton process, hydrogen peroxide is generated in situ by the two 102 electrons reduction of oxygen at the cathode surface, as well as the regeneration of ferrous 103 104 ions. Compared to a classical Fenton process, the *in situ* production of reactants prevents from 105 their consumption in large amounts and the regeneration of the catalyst avoids its accumulation as ferric ions, thus decreasing the formation of sludge. At optimized conditions 106 there is no sludge formation since Fe^{3+} does not precipitate at pH 3 for a concentration lower 107 than 0.1 mM, which is used in carbon felt version. Graphite felt cathodes [23-25] and oxygen 108 109 gas diffusion electrodes [26-29] are the most commonly used electrodes. Various types of 110 Fenton-like processes can be performed [30]; ferrous ions can be directly added to the

solution or produced from the oxidation of a sacrificial iron anode (Fered-Fenton). Hydrogenperoxide can also be added to the solution or generated at the cathode surface.

Pesticide removal has been largely studied by the electro-Fenton process [31] and 113 114 mineralization yields are similar to those obtained by electro-oxidation [23]. Electro-Fenton 115 process allows some adaptations especially concerning electrode materials and cell design. 116 For example, a BDD anode can be added in the electrochemical cell to improve the 117 mineralization rate thanks to a concomitant production of hydroxyl radicals [26]. A very good 118 example of the electro-Fenton process using a BDD anode was carried out by Oturan et al. 119 [32] when they studied the mineralization of atrazine and cyanuric acid. More recently, the 120 photoelectro-Fenton process was envisaged to increase the performances of electro-Fenton 121 [28, 29, 33].

Electro-oxidation and electro-Fenton are efficient processes leading to high mineralization yields. In order to mineralize organic recalcitrant compounds, an alternative is the coupling of a physico-chemical treatment with a biological process. It can be interesting from an economical point of view since for this type of effluent, the use of an AOP is estimated at 10- $20 \in m^{-3}$ at industrial scale, while the coupling of solar photo-Fenton treatment and biological process was recently estimated at $7 \in m^{-3}$ [34].

128 Several electrochemical processes have been carried out after a biological treatment. For

129 example, Ti/RuO₂-IrO₂ electrodes [35] or BDD [36] have been used for the disinfection of

130 biological pretreated domestic effluent, and Ti/BDD was employed during a coke waste water

131 post-treatment [37].

An electrochemical process can also be performed as a pre-treatment in order to increase 132 133 effluent biodegradability and/or reduce its toxicity. To achieve the complete mineralization of 134 the effluent at the end of the combined process, the decrease of DOC should remain limited 135 during this electrochemical pretreatment step. Indeed, significant residual organic carbon should remain available as a carbon substrate for microorganisms during the subsequent 136 biological process [38, 39]. In order to increase industrial effluents biodegradability, various 137 138 electrode materials have been studied such as platinum [40], stainless steel [41], Ti/RuO₂-IrO₂ 139 [42-44] or Pb/PbO₂ [45]. Similarly, electro-oxidation and electro-Fenton have been studied as 140 pretreatments prior to a biological process [42, 44-47].

With an integrated system, the risk is to decrease the efficiency of the biological treatment [42] [48], because the production of strong oxidant such as hydroxyl radical can inhibit microorganisms metabolism. In order to prevent this inhibition, both processes can be separated, for instance in the case of Acetomipride (1000 mg L⁻¹) removal; it was first oxidized with a BDD anode and then biologically treated by means of an activated sludge biofilter, with the solution circulating from one to the other [48].

147 In order to improve biodegradability in view of a subsequent biological treatment, namely 148 when total mineralization of the effluent is not needed, direct oxidation or reduction of 149 recalcitrant compounds on an active electrode such as graphite felt can also be considered, even though the corresponding literature remains scarce [49-52]. The aim is to better target 150 151 the electrochemical reaction, which would be useful not only from an economical point of 152 view, but also in order to control the formation of by-products. A more selective pre-treatment 153 could thus prevent from the formation of more toxic compounds, as it has already been shown 154 in some AOPs and EAOPs processes [51]. Such a direct electrode reaction led to promising 155 results for 2,4-D, a chlorinated phenoxy acid herbicide [51, 52]. Indeed, we have previously 156 shown that mild oxidation of the target compound can be sufficient to improve the 157 biodegradability of 2,4-D solutions [51] allowing a subsequent biological treatment [52]. To 158 complete this previous work and to approach real conditions, the removal of a commercial solution of 2,4-D named U46D[®] has been tested by mild oxidation coupled with activated 159 160 sludge treatment.

161

- 162 2. Materials and Methods
- 163 **2.1. Chemicals**

164

2,4-dichlorophenoxyacetic acid (2,4-D) (98%) was purchased from Alfa Aesar (Schiltigheim,
France) and U46D[®] was commercialized by SAS Nufarm (Genneviliers, France).
Chlorohydroquinone (85%) was purchased from Sigma-Aldrich (Saint-Quentin Fallavier,
France). Acetonitrile (ACN) and formic acid were LC/MS grade from JT Baker (Deventer,
Netherlands). All standards were prepared with ultra pure water (PurelabOptions-Q7/15, Elga,
18.2 MΩ cm).

- 172 **2.2. Electrochemical pre-treatment**
- 173

The electrochemical pre-treatment was based on a home-made flow cell [51]. Graphite felt used as working electrode was supplied by Le Carbone Lorraine (RVG 4000 – Mersen, Paris La Défense, France). Its specific area, measured by the BET method, was 0.7 m² g⁻¹; its density was 0.088 g cm⁻³ and its carbon yield was 99.9%.

Two interconnected stainless steel plates were used as counter-electrodes and 178 compartments were separated by cationic exchange membranes (Ionac 3470 - Lanxess SAS, 179 Courbevoie, France). The reference electrode (Saturated Calomel Electrode - SCE) was 180 181 positioned in the middle of the graphite felt, and the potential control was performed using a VersaSTAT 3 potentiostat from Ametek/Princeton Applied (Elancourt, France). To ensure a 182 183 good homogeneity of the potential distribution in the three dimensional working electrode, the 184 felt was located between the two counter-electrodes [53]. The cell was thoroughly rinsed with 185 distilled water before and after each experiment. The electrolyte solution percolated the porous electrode and flow rate was monitored by a Gilson minipuls 2 peristaltic pump 186 187 (Middleton, WI, USA)

188

189 2.3. Biological process

190

Activated Sludge used in this study was collected from a local wastewater treatment plant in Rennes (Rennes Beaurade, France). It was washed several times by a succession of centrifugations. After each washing, activated sludge was centrifuged at 3000 rpm for five minutes (Jouan, Thermo Fisher Scientifics, Saint Herblain, France). The supernatant was then separated from the sludge to remove any residual carbon or mineral source.

196	Culture medium was prepared in triplicate in 500 mL Erlenmeyer flasks containing
197	250 mL of either pre-treated solutions or pure $U46D^{\circ}$ solutions. Minerals were spiked in the
198	medium as highly concentrated solutions to reach the following initial composition (mg L^{-1}):
199	Na ₂ HPO ₄ , 334; K ₂ HPO ₄ , 208; KH ₂ PO ₄ , 85; CaCl ₂ , 27.4; MgSO ₄ .7H ₂ O, 22.6; NH ₄ Cl, 75;
200	FeCl ₃ .6H ₂ O, 0.26; and the initial pH was adjusted to 7.0 \pm 0.2. Activated sludge was added in
201	order to achieve an initial concentration of 0.5 g L ⁻¹ of dry matter. Cultures were agitated at
202	250 rpm, and kept at 30°C in aerobic conditions. Samples (5 mL) were taken regularly and
203	filtered through 0.45 µm-syringe filters for measurements.
204	
205	2.3. Analysis
206	
207	Measurements of the residual 2,4-D and chlorohydroquinone concentration were
208	performed by HPLC (High Performance Liquid Chromatography) (Milford, USA) system
209	involving a pump Waters 600, fitted with a Phenomenex Kinetex $^{\ensuremath{\text{\scriptsize B}}}$ C18 2.6 μm column (4.6
210	mm \times 100 mm), along with a Waters 996 Photodiode array detector, a Waters 717 ph
211	Autosampler and controlled through an Empower [®] 2 program. The mobile phase consisted of
212	acetonitrile and trifluoroacetic acid (TFA) 0.1% in ultra-pure water with a ratio of 30/70 at 1
213	mL min ⁻¹ .
214	GC/MS/MS measurements were performed with a Perkin Elmer Clarus 500 apparatus

coupled with a Variance CB-FFAP 0.25 μ m column (25 m × 0.15 mm). Compounds 216 identification was performed with the help of a List database.

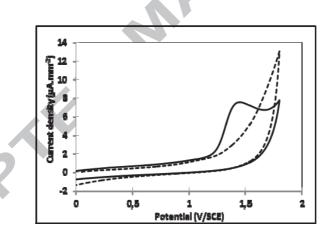
217

218 2.3.1. Dissolved Organic Carbon (DOC) measurements

Solutions were filtered on Satorius Stedim Minisart 0.45 μm GF prefilters
(Goettingen, Germany). DOC was measured by means of a TOC-V_{CPH/CPN} Total Organic

221	Analyzer Schimadzu. Organic carbon compounds were combusted and converted to CO2,
222	which was detected and measured by a non-dispersive infrared detector (NDIR).
223	Reproducible DOC values were always obtained using the standard NPOC (Non Purgeable
224	Organic Carbon) method.
225	
226	2.3.2. Chemical Oxygen Demand (COD) and Biological Oxygen Demand after 5 days
227	(BOD ₅)
228	Chemical Oxygen Demand (COD) was measured by means of a Test Nanocolor [®] CSB
229	160 from Macherey-Nagel (Düren, Germany). The amount of oxygen required for the
230	oxidation of the organic and mineral matter at 164°C for 30 min was quantified after
231	oxidation with $K_2Cr_2O_7$ at acidic pH and heating.
232	
233	BOD ₅ measurements were carried out in Oxitop IS6 (WTW, Alès, France). Activated sludge
234	provided by a local wastewater treatment plant (Rennes Beaurade, Bretagne, France) was
235	used to inoculate duplicate flasks and the initial microbial concentration was 0.5 g L^{-1} .
236	Control flasks containing easily biodegradable compounds (glucose and glutamic acid at 150
237	mg L ⁻¹ each) were run at the same time; and blank flasks, for which the sample was replaced
238	by water, were used to deduce the biological oxygen demand corresponding to the
239	endogenous respiration.
240	Activated sludge solution volume to be added in each flask was deduced from the range of
241	expected BOD ₅ values, given by $BOD_5 = COD/1.46$.
242	The following mineral basis was used for all experiments (g L ⁻¹): MgSO ₄ .7H ₂ O, 22.5; CaCl ₂ ,
243	27.5; FeCl ₃ , 0.15; NH ₄ Cl, 2.0; Na ₂ HPO ₄ , 6.80; KH ₂ PO ₄ , 2.80. Before use, KOH was added to
244	achieve neutral pH (7.0 \pm 0.2) and nitrification inhibitor (10 mg L ⁻¹ solution of N-
245	Allylthiourea) was added.

246 247 3. Results and Discussion 248 249 **3.1. Electrochemical pretreatment** GC/MS analysis showed that the commercial herbicide U46D[®] was mainly composed 250 251 of 2,4-D and dimethylamine salt (data not shown). Other compounds were detected at trace 252 levels, such as 2,4-dichlorophenol or xylene (dimethyl benzene). Previous study [51] highlighted that 2,4-D can be oxidized at 1.6 V/SCE on graphite 253 felt electrode. Figure 1 represents the voltammogram obtained with a solution of U46D[®] (500 254 255 mg L⁻¹) in Na₂SO₄ 0.1 M, showing similar electrochemical behavior in oxidation to that observed for pure 2,4-D. 256 257



258

Fig.1. Cyclic Voltammetry of U46D[®] (500 mg L⁻¹, continuous line) in 0.1 M Na₂SO₄ (dotted line), 100 mV s⁻¹, glassy carbon electrode (7 mm²).

261

An electrochemical pretreatment of the commercial 2,4-D solution was therefore performed and was first investigated at 1.6 V/SCE with 1 mL min⁻¹ flow rate . Electrolysis was then carried out at a constant current intensity of 200 mA, which corresponds to the current intensity measured during the electrolyses at 1.6 V/SCE. Working at a constant

266	current intensity would be helpful for an industrial purpose, since at large scale the reference
267	electrode cannot be used. After electrolysis, high elimination yield, 95.5%, was obtained in
268	only one pass through the flow-cell, similar to those obtained for pure 2,4-D solutions [51].
269	This result confirmed the feasibility of the electrochemical pre-treatment and was promising
270	for the electrolysis of high amounts of pesticides since the recycling of the solution was not
271	needed.
272	
273	3.2. Nature of the electrochemical process
274	
275	The production of hydroxyl radicals is closely linked to the electrode material used and then
276	to oxygen overvoltage. Mechanisms involving [•] OH have been previously proposed in studies
277	based on electrochemical oxidation on graphite felt [54]. If some electrodes (boron doped
278	diamond for instance) are well-known to be powerful candidates for [•] OH generation, from a
279	thermodynamic point of view, the formation of hydroxyl radicals on graphite felt seems
280	unlikely for potentials lower than 2 V/SCE. Indeed, with a standard potential of 2.80 V/SHE
281	for $^{\circ}$ OH/H ₂ O, the oxidation potential at pH 7 reaches 2.38 V/SHE (decrease of 0.06 V per
282	unit of pH) i.e. 2.13 V/SCE. Therefore, in order to conclude on the electrochemical oxidation
283	phenomena occurring during the use of such material and to confirm the specificity and
284	selectivity of the considered process, namely a direct oxidation at the electrode surface, the
285	indirect determination of the hydroxyl radicals has been realized.
286	•OH are known for their strong reactivity with benzene (kinetic rate constant $k = 8 \ 10^9 \ L \ mol^{-1}$
287	1 s ⁻¹), showing the relevance of this compound as a radicals' scavenger [55, 56]. Since phenol
288	is the sole product of benzene hydroxylation, it is possible to deduce the amount of $^{\circ}\mathrm{OH}$
289	produced from the monitoring of benzene degradation (λ =200 nm) linked to phenol
290	production (λ =270 nm).

291 From this, and after checking the absence of direct benzene oxidation at the electrode at 1.6 292 V/SCE, electrolysis was performed (20 mM initial benzene concentration) in the flow-cell 293 with recycling of the electrolyzed solution. Neither noticeable benzene degradation nor phenol formation could be observed after 140 min of electrolysis. This result clearly 294 295 confirmed that in the considered experimental conditions and electrolysis time, oxidation of 296 water on graphite felt did not result in [•]OH formation. Furthermore and contrarily to electrolysis of the 2,4-D or U46D[®] solutions, the recycling of the electrolysis solution through 297 298 the cell was considered for this experiment, which was in favor of phenol formation from benzene hydroxylation, confirming unambiguously the absence of radicals formation during 299 300 2,4-D electrolysis. Consequently, the proposed pretreatment can be considered as a 'direct' electrochemical process instead of an advanced electrochemical oxidation process. 301

302

303 **3.3. Impact of the flow rate on pretreatment efficiency**

A flow rate of 1 mL min⁻¹ was previously considered owing to the high degradation yields obtained if compared to those observed at higher flow rates [49, 50]. The percolation flow rate necessarily impacts the time-contact of the effluent with the polarized surface of the graphite felt. The impact of the percolated flow rate on pretreatment efficiency was therefore investigated, at a constant potential and then at a constant current intensity.

309

310 3.3.1. Chronoamperometry study

311 2,4-D degradation

As seen above, electrolysis of 2,4-D performed at 1.6 V/SCE with 1 mL min⁻¹ flow rate led to 96% degradation with only a single pass through the cell [51]. To check the influence of the flow rate on the degradation yield, it was examined in the range 1 to 10 mL min⁻¹ (Table 1).

315

2	1	7
3	I	/

Flow	rate (mL min ⁻¹)	1	2	3	5	10
2,4-D	Degradation yield (%)	>99.9	>99.9	99.3	83.3	46.6
Oxida	ation yield (%)	54.1	35.6	32.2	24.7	10.3
Mine	ralization yield (%)	54.2	38.7	35.2	27.2	14.7

Table 1: Influence of the flow rate on degradation (2,4-D decrease), oxidation (COD

319 removal) and mineralization (TOC removal) yields during chronoamperometry study.

320

Until 3 mL min⁻¹, more than 99% degradation of the 2,4-D present in the commercial
herbicide U46D[®] was observed, and decreased to 83% for 5 mL min⁻¹ and until only 46% for
10 mL min⁻¹.

The decrease in the yield is related to insufficient residence time in the graphite felt with less contact of electro-active species with the electrode surface. Indeed, since the reaction involves a rapid electron transfer between the substrate and the electrode, an increase of the flow rate probably leads to the apparition of preferential flow paths through the felt, owing to its high porosity. Therefore, the decrease of the degradation yield with the flow rate is most likely linked to the low contact between the solution and the electrode fibers, rather than slow reaction kinetics.

A flow rate of 3 mL min⁻¹ appeared therefore to be a good compromise between the time of electrolysis, linked to the energy cost, and the efficiency. However, and to confirm the relevance of this flow rate, other parameters should be examined, such as mineralization, oxidation, by-products toxicity and biodegradability improvement.

335

336 Mineralization and oxidation

Impact of the flow rate of percolation on mineralization and oxidation at 1.6 V/SCE isdisplayed in table 1, showing that DOC and COD removal followed similar trends (table 1).

339 Mineralization decreased significantly when the flow rates increased from 1 to 2 mL min⁻¹ 340 (from 54.2 to 38.7%) and then the decrease was less pronounced; the same trend was 341 observed for oxidation (from 54.1 to 35.6 %). These trends differed from that observed for 2,4-D, for which total degradation was observed until 3 mL min⁻¹ (table 1), thus showing the 342 impact of the flow rate on the formed by-products. From this, a flow rate of 3 mL min⁻¹ still 343 appeared to be a good compromise between the pretreatment time and electrolysis efficiency, 344 345 since it led to an almost total pollutant degradation while mineralization remained limited, 346 both results being in favor of a subsequent biological treatment.

347

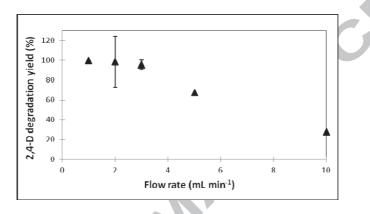
348 3.3.2. Chronopotentiometry study

Although the electrolyses performed at a constant potential were helpful regarding specificity 349 350 (choice of a relevant potential related to the targeted compounds), it can present some 351 drawbacks regarding possible subsequent industrial application. Indeed, it requires the use of 352 a reference electrode, which is fragile and whose potential can vary with time (salt saturation, porous glass tip fouling...); in addition, with high surface 3-D electrodes, the potential 353 354 homogeneity can appear difficult to control within all the electrode volume. Chronopotentiometry is therefore needed in view of a possible subsequent industrial 355 356 implementation, since it does not require a reference electrode, but the problem of the 357 homogenous potential distribution within the electrode volume remains. Indeed, when one 358 counter-electrode is used, the potential field lines decrease rapidly within the felt and hence 359 the reaction occurs only at the electrode surface in front of the counter-electrode. In the flow 360 cell, the two counter-electrodes are positioned each side of the porous electrode, allowing a 361 better linearization of the potential distribution [53]. To work in similar conditions as in the 362 previously described chronoamperometry experiments, the electrode potential was measured

363 and the current intensity adjusted to obtain a potential close to 1.6 V/SCE, leading to applied

364 current values of 200-250 mA.

- 365 Several electrolyses were performed at various flow rates (Fig. 2). As observed, and similarly
- 366 to the behavior recorded in potentiostatic mode, high 2,4-D degradation yields were obtained
- until 3 mL min⁻¹ (above 95%), while they decreased above this flow rate (68 and 28% at 5 and
- $368 \quad 10 \text{ mL min}^{-1}$, respectively) (Fig. 2a).

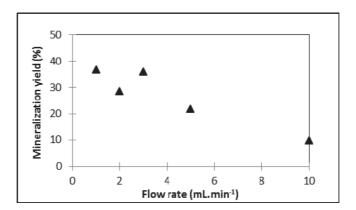


369

Fig. 2a. Influence of the flow rate on 2,4-D degradation yield during electrolysis performed at
200-250 mA with a single pass through the cell.

372

As observed in potentiostatic mode, DOC and COD removal followed similar trends: significant decrease of the levels of mineralization and oxidation were observed for 5 and 10 mL min⁻¹ (Figs. 2b and c). Therefore, chronopotentiometry can be applied as an electrochemical pretreatment of 2,4-D; and confirming the above results obtained in potentiostatic mode, 3 mL min⁻¹ appeared again to be a good compromise.

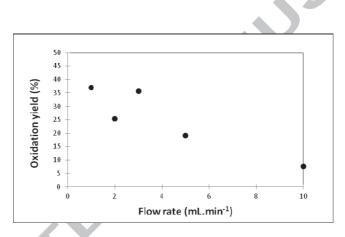


378

379 Fig. 2b. Influence of the flow rate on DOC removal during electrolysis performed at 200-250

380 mA with a single pass through the cell.

381



382

Fig. 2c. Influence of the flow rate on COD removal during electrolysis performed at 200-250mA with a single pass through the cell.

385

386 **3.4. Energy cost**

For advanced electrochemical oxidation process, the estimation of energy costs is usually based on the COD removal (more especially for 80-85% COD removal) [57]. For example, for an electro-oxidation process carried out with a BDD anode, energy cost varied from 91 to 347 kWh m⁻³ depending on the nature of the treated effluent, since initial COD was in the range 0.1 to 2 g L⁻¹ [58]. For the same electrode material and an initial COD of 1.75 g L⁻¹, the energy cost has been estimated to 35 kWh m⁻³ [59]. With a Pb/PbO₂ anode,

Panizza et al. [60] have estimated the operating costs at 90 kWh m⁻³ while they increased to 393 681 kWh m^{-3} with a three dimensional carbon bed electrode [61]. 394

395 In this work, the energy cost cannot be estimated from COD removal, since after one pass through the electrolytic cell, COD removal never reached 80% and was more around 30-396 397 40%. Considering total 2,4-D degradation after one pass through the graphite felt electrode

(2,4-D 500 mg L⁻¹, flow rate of 3 mL min⁻¹ and applied current 220 mA), operating costs can 398

NSCI be estimated to 5 kWh m^{-3} for the electrochemical pretreatment. 399

400

401 3.5. Biological treatment

- 402
- 3.5.1. Biodegradability assessment 403

Biodegradability of solutions of U46D[®] electrolyzed at 200 mA and 3 mL min⁻¹ flow rate was 404 examined. Contrarily to pure 2,4-D for which the BOD₅/COD ratio increased from 0.04 to 405 406 0.25 [51], electrolysis did not improve the biodegradability of the commercial herbicide solution (Table 2). The initial BOD₅/COD ratio of U46D[®] may be related to the presence of 407 dimethylamine salt, which is obviously more biodegradable than the target compound, 2,4-D, 408 409 and hence improves the biodegradability of the commercial solution, if compared to pure 2,4-410 D. The final value nearly similar to that obtained after pure 2,4-D electrolysis may be related to the presence of similar by-products to those obtained after pure 2,4-D electrolysis [51]. 411 Even though the BOD₅/COD ratio of 0.4 according to which an effluent can be 412

considered as "easily biodegradable" [62, 63] was not reached, a biological treatment of the 413 commercial U46D[®] solution may be considered owing to the significant ratio measured. Prior 414 to activated sludge cultures, pretreatment in intentiostatic mode at 1 and 3 mL min⁻¹ flow rate 415 416 was therefore considered thereafter.

Solution	BOD ₅ /COD	
Pure 2,4-D	0.04 [49]	
Pure electrolyzed 2,4-D	0.25 [49]	
Non-electrolyzed U46D [®] solution	0.21	
Electrolyzed U46D [®] solution	0.21	<u> </u>

418 **Table 2:** Assessment of the biodegradability of pure and electrolyzed 2,4-D, as well as those

419 of the commercial herbicide $U46D^{\text{(B)}}$ before and after electrolysis (100 mg L⁻¹ 2,4-D)

420

421 3.5.2. Biological treatment of non-pretreated U46D[®]

422 Activated sludge cultures were carried out for two $U46D^{\circ}$ concentrations, 100 and 500 mg L⁻¹

423 (Fig. 3). A higher mineralization was observed in the beginning of the culture for 500 mg L^{-1}

424 2,4-D, 33.7% mineralization after 6 days. A rapid DOC decrease was then observed until 8

425 days culture for both concentrations, until an almost total removal for 100 mg L⁻¹ initial 2,4-D

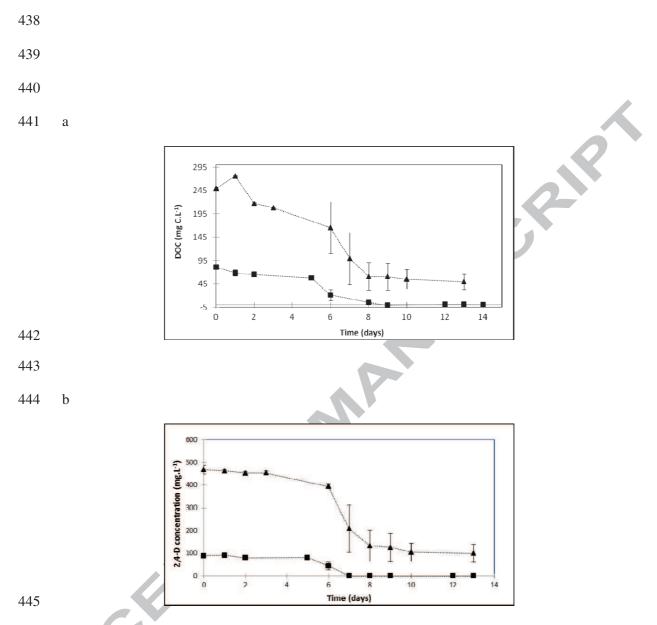
426 and 80% degradation for 500 mg L^{-1} 2,4-D (Fig. 3a). DOC values then remained nearly

- 427 constants until cessation of culture, showing that total mineralization could not be achieved
- 428 for 500 mg L^{-1} 2,4-D.
- 429
- 430

431

- 432
- 433
- 434
- 435

436



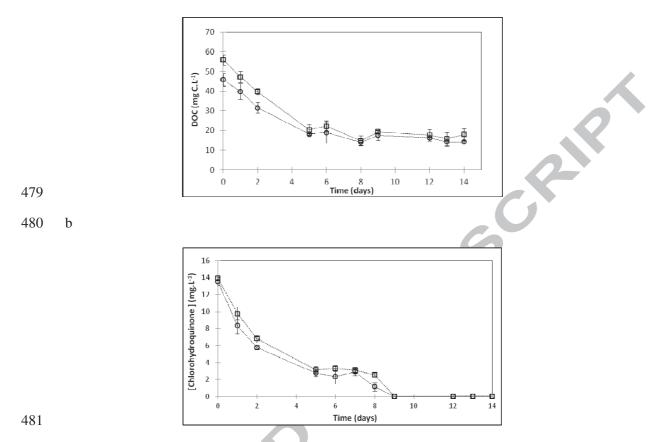
446 Fig. 3. Time-courses of Dissolved Organic Carbon (a) and 2,4-D concentrations (b) during 447 biological treatment of U46D[®] corresponding to 500 (\blacktriangle) and 100 (\blacksquare) mg L⁻¹ 2,4-D.

448

The behavior observed for mineralization was confirmed from 2,4-D monitoring, showing a low target compound degradation until 5-6 days culture (Fig. 3b), which may be considered as an acclimation period; a high degradation rate was then observed until 8 days culture before an almost constant values until the end of culture. Final yields of 2,4-D degradation appeared

453	to be similar to those of mineralization, with an almost total removal for 100 mg L^{-1} initial
454	2,4-D and 79% degradation for 500 mg L^{-1} 2,4-D (Fig. 3b). It should be observed that
455	biosorption, which is a rapid phenomenon, was most likely not involved in target compound
456	removal owing to the low decrease observed during the first day of treatment, in agreement
457	with previous results [52].
458	If compared to those obtained during biological treatment of pure 2,4-D solutions, these
459	results were confirmed owing to the similar behavior observed [52]. The higher rates
460	observed on the commercial solution are in agreement with the higher BOD ₅ /COD ratios
461	described above (0.04 and 0.21 for pure 2,4-D and U46D®). These results are most likely
462	related to the presence of dimethylamine salt in the commercial formulation that could
463	increase its "general biodegradability".
464	
465	3.5.3. Biological treatment of pretreated U46D [®]
466	Biological treatment was performed on the commercial U46D [®] solution (100 mg L ⁻¹ 2,4-D)
467	pretreated at 200 mA, at flow rates of 1 and 3 mL min ⁻¹ (Fig.4).
468	
469	
470	
471	G
472	6
473	
474	
475	
476	
477	

478 a



482 Fig.4. Time-courses of Dissolved Organic Carbon (a) and chlorohydroquinone (b) during 483 biological treatment of U46D[®] corresponding to 100 mg L⁻¹ 2,4-D, pretreated at 200 mA at a 484 flow rate of 1 (\circ) and 3 (\Box) mL min⁻¹.

485

As observed, similar behavior was observed for the two considered flow rates (Fig. 4a): after 486 one day activated sludge culture, 13.1 and 15.6% DOC decrease were obtained for 1 and 3 487 mL min⁻¹ flow rates, respectively. This decrease can be attributed to both biosorption and 488 biodegradation phenomena. However, negligible biosorption of the main by-product, 489 490 chlorohydroquinone, was previously demonstrated [52], showing that biodegradation was 491 mainly involved in DOC decrease. After 5 days culture, 60.3 and 63.7% DOC decrease were obtained for 1 and 3 mL min⁻¹ flow rates, respectively (Fig. 4a). Low biodegradation rates 492 493 were then observed until 70.4 and 72.1% DOC decrease obtained for 1 and 3 mL min⁻¹ after

494 14 days culture (Fig. 4a), leading to overall mineralization yields during the coupled process495 of 81.3 and 82.1%, respectively.

These results should be compared to those recorded for non-pretreated U46D[®] for which 98.3% mineralization was observed after 15 days culture, highlighting the persistence of refractory by-products in the pretreated solution, which remained even after 14 days activated sludge culture. As expected [52], this refractory organic matter did not correspond to chlorohydroquinone, since for all studied flow rate, its total removal was observed after 9 days of culture (Fig. 4b), showing the presence of other refractory organic compounds accounting for the residual DOC.

503

504

505 If compared to those previously obtained on pure 2,4-D [52], similar trends were observed for 506 the commercial pesticide U46D[®]. Indeed, the electrochemical pretreatment allowed a 507 significant improvement of the mineralization kinetics and by-products degradation rates; 508 however as also previously shown for 2,4-D, the persistence of low concentrated refractory 509 by-products generated during the electrochemical pretreatment was noticed.

510

511 **4. Conclusion**

A combined process coupling an electrochemical pretreatment and a biological treatment was applied to a commercial herbicide solution, U46D[®], containing 2,4-D as an active molecule. The electrochemical behavior of U46D[®] was studied by cyclic voltammetry and a similar signal to that of the active molecule 2,4-D was recorded in oxidation around 1.6 V/SCE, confirming that 2,4-D is the major compound in the commercial herbicide. The absence of hydroxyl radicals formation during 2,4-D electrolysis was confirmed suggesting that 2,4-D reacted directly at the electrode surface. Consequently, the proposed pretreatment can be

519 considered as a 'direct' electrochemical process instead of an advanced electrochemical 520 oxidation process. The impact of the flow rate on the pretreatment efficiency was examined in 521 potentiostatic mode and then in amperometric mode to avoid the need for a reference electrode and hence to be more realistic in view of a future industrial implementation. A flow 522 rate of 3 mL min⁻¹ appeared to be a good compromise between the pretreatment time (energy 523 cost) and electrolysis efficiency, since it led to an almost total pollutant degradation while 524 525 mineralization remained limited. Contrarily to pure 2,4-D for which the BOD₅/COD ratio 526 increased, electrolysis did not improve the biodegradability of the commercial herbicide solution. However and even if the limit of biodegradability was not reached (0.4), a biological 527 treatment of the commercial U46D[®] solution was carried out owing to the significant 528 529 BOD_5/COD ratio measured (0.21). Activated sludge cultures were then performed on the commercial pesticide U46D® 530 531 electrochemically pretreated or not. The electrochemical pretreatment allowed a significant 532 improvement of the mineralization kinetics and by-products degradation rates; however the persistence of refractory by-products from the electrochemical pretreatment in small 533 quantities was highlighted. To remedy the presence of recalcitrant compounds at the end of 534 the electrochemical pretreatment and to degrade these by-products, possible solutions could 535 536 be the recycling of the solution in the flow cell on the one hand and an acclimation step of the 537 activated sludge to the electrolyzed solution on the other hand.

539 References

- 540 [1] G. Chen, Electrochemical technologies in wastewater treatment., Sep. Purif. Technol., 38
- 541 (2004) 11-41.
- 542 [2] K. Rajeshwar, J.G. Ibanez, G.M. Swain, Electrochemistry and the environment., J. Appl.
- 543 Electrochem., 24 (1994) 1077-1091.
- [3] G.U. Jüttner K., Schmeider H., Electrochemical approaches to environmental problems in 544 545 the process industry., Electrochim. Acta, 45 (2000) 2575-2594.
- [4] G.R.P. Malpass, D.W. Miwa, S.A.S. Machado, P. Olivi, A.J. Motheo, Oxidation of the 546
- pesticide atrazine at DSA[®] electrodes., J. Hazard. Mater., 137 (2006) 565-572. 547
- 548 [5] H. Liu, X. Zhao, J. Qu, Electrocoagulation in water treatment., in: C.C.a.C. G (Ed.)
- 549 Electrochemistry for the environment, Springer, New York, 2010, pp. 245-262.
- 550 [6] H. Cengiz Yatmaz, Y. Uzman, Degradation of pesticide monochrotophos from aqueous 551 solutions by electrochemical methods., Int. J. Electrochem. Sci., 4 (2009) 614-626.
- 552 [7] S.A. Abdel-Gawad, A.M. Baraka, K.A. Omran, M.M. Mokhtar, Removal of some 553 pesticides from the simulated waste water by electrocoagulation method using iron 554 electrodes., Int. J. Electrochem. Sci., 7 (2012) 6654-6665.
- 555 [8] Y.S. Yildiz, A.S. Koparal, S. Irdemez, B. Keskinler, Electrocoagulation of synthetically 556 prepared waters containing high concentration of NOM using iron cast electrodes., J. Hazard. 557 Mater., 139 (2007) 373-380.
- 558 [9] E. Brillas, R. Sauleda, J. Casado, Degradation of 4-chlorophenol by anodic oxidation, 559 electro-Fenton, photoelectro-Fenton, and peroxy-coagulation process., J. Electrochem. Soc., 560 145 (1998) 759-765.
- 561 [10] C. Comminelis, Electrocatalysis in the electrochemical conversion/combustion of organic 562 pollutants for waste water treatment., Electrochim. Acta, 39 (1994) 1857-1862.
- 563 [11] A.J. Bard, M. Stratmann, D. Macdonald, P. Schmuki, Encyclopedia of Electrochemistry.
- 564 Volume 5: Electrochemical Engineering, Wiley-VCH, Weinheim, Germany, 2007.
- [12] M. Fryda, D. Hermann, L. Schafer, C.P. LKlages, A. Perret, W. Haeni, C. Comminelis, 565 566 D. Gandini, Properties of diamond electrodes for wastewater treatment., New Diam. Front.
- Carbon Technol., 9 (1999) 229-240. 567
- 568 [13] B. Boye, E. Brillas, B. Marselli, P.A. Michaud, C. Comminelis, G. Farnia, G. Sandonà, 569 Electrochemical incineration of chloromethylphenoxy herbicides in acid medium by anodic 570 oxidation with boron-doped diamond electrode., Electrochim. Acta, 51 (2006) 2872-2880.
- 571 [14] S.A. Alves, T.C.R. Ferreira, N.S. Sabatini, A.C.A. Trientini, F.L. Migliorini, M.R.
- 572 Baldan, N.G. Ferreira, M.R.V. Lanza, A comparative study of the electrochemical oxidation 573 of the herbicide tebuthiuron using boron-doped diamond electrodes., Chemosphere, 88 (2012)
- 574 155-160.
- 575 [15] C. Flox, P.L. Cabot, F. Centellas, J.A. Garrido, R.M. Rodríguez, C. Arias, E. Brillas, 576 Electrochemical combustion of herbicide mecoprop in aqueous medium using a flow reactor 577 with a boron-doped diamond anode., Chemosphere, 64 (2006) 892-902
- 578 [16] A.M. Polcaro, M. Mascia, S. Palmas, A. Vacca, Case studies in the electrochemical 579 tretament of wastewater containing organic pollutant using BDD., in: C.C.a.C. G. (Ed.) 580 Electrochemistry for the environment., Springer, New York, 2010, pp. 205-227.
- 581 [17] M. Panizza, G. Cerisola, Electrocatalytic materials for the electrochemical oxidation of 582 synthetic dyes., Appl. Catal. B, 75 (2007) 95-101.
- 583
- [18] A.M. Polcaro, S. Palmas, F. Renoldi, M. Mascia, On the performance of Ti/SnO2 and 584 Ti/PbO2 anodesin electrochemical degradation of 2-chlorophrnolfor wastewater treatment., J.
- 585 Appl. Electrochem., 29 (1999) 147-151.

586 [19] N. Abu Ghalwa, M. Hamada, H.M. Abu Shawish, O. Shubair, Electrochemical 587 degradation of linuron in aqueous solution using Pb/PbO₂ and C/PbO₂ electrodes., Arab. J. 588 Chem., doi:10.1016/j.arabjc.2011.08.006 (2011).

589 [20] S. Trasatti, Electrocatalysis: understanding the success of DSA[®]. Electrochim. Acta, 45
 590 (2000) 2377-2385.

591 [21] M. Panizza, Importance of electrode material in the electrochemical treatment of 592 wastewater containing organic pollutants., in: C.a.C. Comminelis, G (Ed.) Electrochemistry 593 for the environment., Springer, New York, 2010.

594 [22] S. Aquino Neto, A.R. De Andrade, Electrooxidation of glyphosate herbicide at different

595 DSA[®] compositions: pH, concentration and supporting electrolyte effect., Electrochimica 596 Acta, 54 (2009) 2039-2045.

597 [23] M.A. Oturan, An ecologically effective water treatment technique using 598 electrochemically generated hydroxyl radicals for in situ destruction of organic pollutant: 599 application to herbicide 2,4 D, J. Appl. Electrochem., 30 (2000) 475-482.

600 [24] M.A. Oturan, N. Oturan, C. Lahitte, S. Trevin, Production of hydroxyl radicals by 601 electrochemically assisted Fenton's reagent: application to the mineralization of an organic 602 micropollutant, pentachlorophenol., J. Electroanal. Chem., 507 (2001) 96-102.

603 [25] M.A. Oturan, J. Aaron, N. Oturan, J. Pinson, Degradation of chlorophenoxyacid 604 herbicides in aqueous media, using a novel method., Pesticide Science, 55 (1999) 558-562.

605 [26] E. Brillas, B. Boye, I. Sirés, J.A. Garrido, R.M. Rodríguez, C. Arias, P.L. Cabot, C.

606 Comminelis, Electrochemical destruction of chlorophenoxy herbicides by anodic oxidation
607 and electro-Fenton using a boron-doped diamond electrode., Electrochim. Acta, 49 (2004)
608 4487-4496.

611 chlorophene., Appl. Catal., B-Environ., 72 (2007) 382-394.

612 [28] C. Flox, S. Ammar, C. Arias, E. Brillas, A.V. Vargas-Zavala, R. Abdelhedi, Electro-

613 Fenton and photoelectro-Fenton degradation of indigo carmine in acidic aqueous medium.,

614 Appl. Catal. B, 67 (2006) 93-104.

615 [29] I. Sirés, C. Arias, P.L. Cabot, F. Centellas, J.A. Garrido, R.M. Rodríguez, E. Brillas,

616 Degradation of clofibric acid in acidic aqueous medium by electro-fenton et photoelectro-617 Fenton., Chemosphere, 66 (2007) 1660-1669.

618 [30] E. Rosales, M. Pazos, s. M.A., Advances in the elctro-Fenton process for remediation of 619 recalcitrant organic compounds., Chem. Eng. Technol., 35 (2012) 609-617.

620 [31] S. Vasudevan, M.A. Oturan, Electrochemistry: as cause and cure in water pollution - an 621 overview., Environ. Chem. Lett., DOI 10.1007/s10311-013-0434-2 (2013).

- 622 [32] N. Oturan, E. Brillas, M.A. Oturan, Unprecedent total mineralization of atrazine and
- 623 cyanuric acid by anodic oxidation and electro-Fenton with a boron-doped diamond anode., 624 Environ. Chem. Lett., 10 (2012) 165-170.

625 [33] B. Boye, M. Morième Deng, E. Brillas, Anodic oxidation, electro-Fenton and 626 photoelectro-Fenton treatments of 2,4,5-trichlorophenoxyacetic acid., J. Electroanal. Chem., 627 557 (2003) 135-146.

628 [34] C. Comninellis, A. Kapalka, M. Malato, S.A. Parsons, I. Poulios, D. Mantzavinos,

Advanced oxidation processes for water treatment: advances and trends for RD, J. Chem.
Technol. Biotechnol., 83 (2008) 769-776.

631 [35] X. He, Z. Chai, F. Li, C. Zhang, D. Li, J. Li, J. Hu, Advanced treatment of biogically

632 pretreated coking wastewater by electrochemical oxidation using Ti/RuO_2 -IrO₂ electrodes., J.

633 Chem. Technol. Biotechnol., 88 (2013) 1568-1575.

634 [36] V. Schmalz, T. Dittmar, D. Haaken, E. Worch, Electrochemical desinfection of

biologically treated wastewater from small treatment systems by using boron-doped diamond

- (BDD) electrodes Contribution for direct reuse of domestic wastewater., Wat. Res., 43
 (2009) 5260-5266.
- 638 [37] X. Zhu, J. Ni, P. Lai, Advanced treatment of biologically pretreated coking wastewater
- by electrochemical oxidation using boron-doped diamond electrodes., Wat. Res., 43 (2009)4347-4355.
- 641 [38] J.P. Scott, D.F. Ollis, Integration of chemical and biological processes for water 642 treatment: review and recommendations, Environ. Prog., 14 (1995) 88-103.
- [39] S. De La Rochebrochard D'Auzay, S. Brosillon, F. Fourcade, A. Amrane, Integrated
- process for degradation of amitrole in wastewaters: photocatalysis/biodegradation, Int. J.
 Chem. React. Eng., 5 (2007) A51.
- [40] R.A. Torres, V. Sarria, W. Torres, P. Peringer, C. Pulgarin, Electrochemical treatment of
 industrial wastewater containing 5-amino-6-methyl-2-benzimidazolone: toward an
 electrochemical-biological coupling., Wat. Res., 37 (2003) 3118-3124.
- [41] H.D. Doan, J. Wu, R. Mitzakov, Combined electrochemical and biological treatment of
 industrial wastewater using porous electrodes., J. Chem. Technol. Biotechnol., 81 (2006)
 1398-1408.
- [42] B.R. Babu, Treatment of dye effluent by electrochemical and biological processes.,OJSST, 01 (2011) 12-18.
- 654 [43] S.P. Antony, B. Natesan, Optimization of integrated electro-bio process for bleaching 655 effluent treatment., Ind. Eng. Chem. Res;, 51 (2012) 8211-8221.
- [44] C.A. Basha, E. Chithra, N.K. Sripriyalakshmi, Electro-degradation and biological
 oxidation of non-biodegradable organic contaminants, Chem. Eng. J., 149 (2009) 25-34.
- [45] I. Yahiaoui, F. Aissani-Benissad, F. Fourcade, A. Amrane, Combination of an
 electrochemical pretreatment with a biological oxidation for the mineralization of
 nonbiodegradable organic dyes: basic Yellow 28 dye., Environ. Prog., doi: 10.1002/ep.11774
 (2013).
- 662 [46] I. Yahiaoui, F. Aissani-Benissad, F. Fourcade, A. Amrane, Removal of tetracycline 663 hydrochloride from water based on direct anodic oxidation (Pb/PbO₂ electrode) coupled to 664 activated sludge culture., Chem. Eng. J., 221 (2013) 418-425.
- 665 [47] S. Khoufi, F. Aloui, S. Sayadi, Pilot scale hybrid process for olive mill wastewater 666 treatment and reuse., Chem. Eng. Process., 48 (2009) 643-650.
- [48] L. Liu, G. Zhao, Y. Pang, Y. Lei, J. Gao, M. Liu, Integrated biological and
 electrochemical oxidation treatment for high toxicity pesticide pollutant., Ind. Eng. Chem.
 Res;, 49 (2010) 5496-5503.
- 670 [49] N. Alonso salles, F. Fourcade, F. Geneste, D. Floner, A. Amrane, Relevance of en 671 electrochemical process prior to a biological treatment for the removal of an 672 organophosphorous pesticide, phosmet., J. Hazard. Mater., 181 (2010) 617-623.
- [50] D. Belkheiri, F. Fourcade, F. Geneste, D. Floner, H. Ait-Amar, A. Amrane, Feasability of
- an electrochemical pretreatment prior toa biological treatment for tetracycline removal., Sep.
 Purif. Technol., 83 (2011) 151-156.
- 676 [51] J.M. Fontmorin, S. Huguet, F. Fourcade, F. Geneste, D. Floner, A. Amrane, 677 Electrochemical oxidation of 2,4-dichlorophenoxyacetic acid: analysis of by-products and 678 improvement of the biodegradability., Chem. Eng. J., 195-196 (2012) 208-217.
- [52] J.M. Fontmorin, F. Fourcade, F. Geneste, D. Floner, S. Huguet, A. Amrane, Combined
 process for 2,4-dichlorophenoxyacetic acid treatment Coupling of an electrochemical system
 with a biological treatment., Biochem. Eng. J., 70 (2013) 17-22.
- [53] C. Moinet, Electrosynthèse en continu. Méthodes directes et indirectes., J. Phys. IV, 4
 (1994) C1-175.
- 684 [54] A.M. Polcaro, S. Palmas, Electrochemical oxidation of chlorophenols., Ind. Eng. Chem.
- 685 Res., 36 (1997) 1791-1798.

[55] J. Kochany, J.R. Bolton, Mechanism of photodegradation of aqueous organic pollutants. 686

687 2. Measurement of the primary rate constants for reaction of hydroxyl radicals with benzene and some halobenzenes using an EPR spin-trapping method following the photolysis of 688 hydrogen peroxide., Environ. Sci. Technol., 26 (1992) 262-265. 689

- 690 [56] X.M. Pan, M.N. Schuchmann, C. Von Sonntag, Oxidation of benzene by the OH radical.
- 691 A product and pulse radiolysis study in oxygenated aqueous solution., J. Chem. Soc., Perkin 692 Trans., 2 (1993) 289-297.
- 693 [57] J. Muff, C.D. Andersen, R. Erichsen, E. Gydesen Soegaard, Electrochemical treatment of
- 694 drainage water from toxic dump of pesticides and degradation by-products., Electrochim. 695 Acta, 54 (2009) 2062-2068.
- 696 [58] P. Cañizares, R. Paz, C. Sàez, M.A. Rodrigo, Costs of the electrochemical oxidation of
- 697 wastewaters: a comparison with ozonation and Fenton oxidation processes., J. Environ. 698 Manage., 90 (2009) 410-420.
- 699 [59] A. Urtiaga, A. Rueda, A. Anglada, I. Ortiz, Integrated treatment of landfill leachates 700 including electrooxidation at pilot plant scale., J. Hazard. Mater., 166 (2009) 1530-1534.

701 [60] M. Panizza, M. Delucchi, I. Sirés, Electrochemical process for the treatment of landfill 702 leachate., J. Appl. Electrochem., 40 (2010) 1721-1727.

- 703 [61] N. Nageswara Rao, M. Rohit, G. Nitin, P.N. Parameswaran, J.K. Astik, Kinetics of 704 electrooxidation of landfill leachate in e three-dimensional carbon bed electrochemical 705 reactor., Chemosphere, 76 (2009) 1206-1212.
- 706 [62] C. Pulgarin, M. Invernizzi, S. Parra, V. Sarria, R. Polania, P. Péringer, Strategy for the 707 coupling of photochemical and biological flow reactors useful in mineralization of 708 biorecalcitrant pollutants., Catal. Today, 54 (1999) 341-352.
- 709 [63] V. Sarria, S. Parra, N. Adler, P. Péringer, N. Benitez, C. Pulgarin, Recent developments 710 in the coupling of photoassisted and aerobic biological processes for the treatment of
- 711 biorecalcitrant compounds, Catal. Today, 76 (2002) 301-315. 712
- 713
- 714

715

716

717

718

719

- 720
- 721
- 722

723

725

726

- 727 Highlights :
- •Electrochemical/biodegradation combination was tested for pesticide removal.
- •Total commercial pesticide U46D[®] degradation and 81.2% mineralization were
- reached.
- •A 'direct' electrochemical process was confirmed by the absence of •OH formation.
- •Biodegradability of the pesticide solution was improved, flow rate was optimized.
- 733 •The energy cost was found to be similar to those of Advanced Oxidation processes.