

Bifurcations in Granular Geomaterials: A Multiscale Approach

François Nicot, Félix Darve, Luc Sibille

▶ To cite this version:

François Nicot, Félix Darve, Luc Sibille. Bifurcations in Granular Geomaterials: A Multiscale Approach. Oana Cazacu. Multiscale Modeling of Heterogenous Materials: From Microstructure to Macro-scale Properties, Wiley, pp.203-214, 2008, 9781848210479. 10.1002/9780470611364.ch11. hal-01007492

HAL Id: hal-01007492

https://hal.science/hal-01007492

Submitted on 25 Jan 2019

HAL is a multi-disciplinary open access archive for the deposit and dissemination of scientific research documents, whether they are published or not. The documents may come from teaching and research institutions in France or abroad, or from public or private research centers.

L'archive ouverte pluridisciplinaire **HAL**, est destinée au dépôt et à la diffusion de documents scientifiques de niveau recherche, publiés ou non, émanant des établissements d'enseignement et de recherche français ou étrangers, des laboratoires publics ou privés.

Bifurcation in Granular Materials: A Multiscale Approach

François NICOT, Luc SIBILLE and Félix DARVE

11.1. Introduction

The notion of failure can be encountered in many fields, irrespective of the scale considered. This notion is essential in materials sciences where failure can be investigated on the specimen (the material point) scale. It is also meaningful in civil engineering to prevent or to predict the occurrence of failure on a large scale.

For geomaterials, known as non-associate materials, several failure modes can be encountered strictly within the plastic surface. From a mathematical point of view, this feature is essentially related to the non-symmetry of the tangent constitutive tensor. Whereas the localized mode describes a failure corresponding to a discontinuous displacement field, the diffuse mode is associated with a homogenous kinematic field with no localization pattern. It has been shown that this failure mode can be predicted by the vanishing of the second-order work [NIC 07a and b]. Introduced by Hill [HIL 58], this quantity (hereafter denoted by W_2) is defined from

the inner product of the incremental first Piola-Kirchoff stress tensor ($\overline{\Pi}$) with the incremental displacement gradient tensor:

$$W_{2} = \int_{V_{o}} \delta \Pi_{ij} \left(\frac{\partial (\delta u_{i})}{\partial X_{j}} \right) dV_{o}$$
 [11.1]

The interest of this semi-Lagrangian formulation lies in that all variables are reported to the fixed initial configuration defined by the volume V_o and the coordinates X_i . For a material point corresponding to a representative volume element (RVE) of a granular material, equation [11.1] simplifies into the following expression:

$$W_{2} = V_{o} \, \delta \Pi_{ij} \left(\frac{\partial (\delta u_{i})}{\partial X_{j}} \right)$$
 [11.2]

The second-order work can also be expressed under an Eulerian formulation, introducing the Cauchy stress tensor σ :

$$W_{2} = V\left(\delta \overline{\sigma} + div(\delta \overline{u}) \overline{\sigma} - \overline{\sigma} (\overline{L}) \delta t\right) : \overline{L} \delta t$$
 [11.3]

where L_{ij} , such as $L_{ij} \delta t = \frac{\partial (\delta u_i)}{\partial x_j}$, is the general term of the velocity gradient

tensor $\stackrel{\square}{L}$. It follows that the second-order work is the combination of three terms: $V \circ \sigma : \stackrel{\square}{L} \circ t$ is a material term, $SV \circ \sigma : \stackrel{\square}{L} \circ t$ is related to the change in volume, and $V \circ \sigma = \stackrel{\square}{L} \circ t$ is associated with the change in the texture [NIC 07a and c].

According to the small strain approximation,
$$\overline{D} \delta t = \delta \overline{\varepsilon}$$
, where $\overline{D} = \frac{1}{2} (\overline{L} + \overline{L})$

denotes the strain rate tensor, and $\delta \varepsilon$ is the incremental small strain tensor. From the symmetry of this tensor, it follows that:

$$W_{2} = V \delta \sigma : \delta \varepsilon + \delta V \sigma : \delta \varepsilon - V \sigma : L^{2} (\delta t)^{2}$$
[11.4]

The different formulations of the second-order work introduce macroscopic tensorial variables that represent both the complex force and displacement distributions within the granular specimen. The vanishing of the second-order work stems therefore from microstructural origins for which the local variables (contact forces and relative displacements between adjoining particles) are relevant. As a consequence, since the vanishing of the second-order work is a proper criterion for detecting the occurrence of a certain failure mode in geomaterials, it makes sense to track the microstructural origin of this macroscopic vanishing. This analysis will be

first carried out by considering our micro-directional model [NIC 05], which is basically a micromechanically based constitutive relation. Then, this approach will be extended based on a general micromechanical derivation.

11.2. Microstructural origin of the vanishing of the second-order work

11.2.1. The micro-directional model

The micro-directional model is a multi-scale relation between the Cauchy stress tensor $d\sigma$ and the strain tensor $d\varepsilon$ by taking micro-mechanical characteristics into account. In this approach, the granular assembly is described as a distribution of contacts within adjoining particles. Each contact is associated with a given direction of the physical space, corresponding to the normal direction to the tangent contact plane. The texture is therefore described by the distribution of contacts along each direction of the physical space. The probability that some contacts exist in a given direction is investigated and local variables are averaged in each direction, so that directional variables are introduced. Fundamentally, this model is based on a homogenization procedure within a representative volume element (RVE) that can be resolved in the three following basic stages (for more details, see [NIC 05]).

The stress average corresponds to the Love formula ([LOV 27]; [WEB 66]; [CHR 81]; [MEH 82]):

$$\sigma_{ij} = \frac{1}{V} \sum_{c=1}^{N_c} F_i^c \ l_j^c$$
 [11.5]

where $\overline{l^c}$ is the branch vector joining the centers of particles in contact on contact c, $\overline{F^c}$ is the contact force, and the sum is extended to all the N_c contacts occurring in the RVE of volume V. The norm of the branch vector $\overline{l^c}$ is assumed to be a constant parameter (equal to the mean diameter of the grains) whose evolution over the loading programs is ignored. This ensures that the terms $\overline{F^c}$ and $\overline{l^c}$ are uncoupled. The discrete summation given in equation [11.5] can be replaced with a continuous integration over all the contact directions in the physical space. This scheme confers the directional character to the model:

$$\sigma_{ij} = 2r_g \iint_{\Omega} \hat{F}_i \, n_j \, \omega \, d\Omega \tag{11.6}$$

where ω is the density of contacts along each space direction \vec{n} , r_g denotes the mean radius of the sphere-shaped grains, $\hat{\vec{F}}$ is the average of all contact forces $\overrightarrow{F^c}$ associated with contacts oriented in the direction \vec{n} , and $d\Omega$ is the elementary solid angle. After differentiation it follows that:

$$\delta\sigma_{ij} = 2r_g \iint_D \delta\hat{F}_i \ n_j \ \omega \ d\Omega + 2r_g \iint_D \hat{F}_i \ n_j \ \delta\omega \ d\Omega$$
 [11.7]

The kinematic projection relation is given by:

$$\delta \hat{u}_i(\vec{n}) = 2r_g \, \delta \varepsilon_{ij} \, n_j \tag{11.8}$$

where $\hat{\vec{u}}(\vec{n})$ is the directional kinematic variable linked to $\hat{\vec{F}}(\vec{n})$ along the contact direction \vec{n} .

The local behavior is described by introducing a constitutive relationship between both average normal force \hat{F}_n and tangential force \hat{F}_t and both average relative normal displacement \hat{u}_n and tangential displacement \hat{u}_t . An elastic-plastic model is introduced, and the following local constitutive incremental relations can be inferred:

$$\delta \hat{F}_n = k_n \, \delta \hat{u}_n \tag{11.9a}$$

$$\delta \hat{\vec{F}}_t = \xi \frac{\hat{\vec{F}}_t + k_t \delta \hat{\vec{u}}_t}{\left\|\hat{\vec{F}}_t + k_t \delta \hat{\vec{u}}_t\right\|} - \hat{\vec{F}}_t$$
 [11.9b]

where $\xi = \min \left\{ \left\| \hat{\vec{F}}_t + k_t \ \delta \hat{\vec{u}}_t \right\|$, $\tan \phi_g \left(\hat{\vec{F}}_n + k_n \ \delta \hat{\vec{u}}_n \right) \right\}$, k_n is the normal elastic stiffness, k_t is the tangential elastic stiffness, and φ_g is the local friction angle.

11.2.2. Microstructural expression of the macroscopic second-order work

Starting from equation [11.7], and noting that the density of contact ω along each direction is expressed as $\omega = \frac{\omega_e}{V}$, where ω_e is the number of contacts along

the considered direction, it follows that the differentiation of the Cauchy stress tensor is the sum of three terms:

$$\delta\sigma_{ij} = \frac{2r_g}{V} \iint_D \delta\hat{F}_i \ n_j \ \omega_e \ d\Omega + \frac{2r_g}{V} \iint_D \hat{F}_i \ n_j \ \delta\omega_e \ d\Omega - \frac{\delta V}{V} \ \sigma_{ij}$$
[11.10]

which can also be written as:

$$\delta\sigma_{ij} + \frac{\delta V}{V} \sigma_{ij} - \frac{2r_g}{V} \iint_D \hat{F}_i \ n_j \ \delta\omega_e \ d\Omega = \frac{2r_g}{V} \iint_D \delta\hat{F}_i \ n_j \ \omega_e \ d\Omega$$
[11.11]

Now, taking advantage of the kinematical projection relation yields:

$$V \, \delta\sigma_{ij} \, \delta\varepsilon_{ij} + \delta V \, \sigma_{ij} \, \delta\varepsilon_{ij} - 2r_g \, \iint_D \hat{F}_i \, \delta\varepsilon_{ij} \, n_j \, d\omega_e \, d\Omega =$$

$$\iint_D \delta \hat{F}_i \, \delta\hat{u}_i \, \omega_e \, d\Omega \qquad [11.12]$$

Equation [11.12] can interestingly be compared to equation [11.4]. The term $= = 2 \times \sigma : L^2 \left(\delta t \right)^2$, which is shown to be related to the change in texture [NIC 07c], can be assimilated to the term $2r_g \iint_D \hat{F}_i \, \delta \varepsilon_{ij} \, n_j \, d\omega_e \, d\Omega$ which also accounts for textural

change. In these conditions, it can be established that the macroscopic second-order work can be expressed in a very straightforward manner with respect to microscopic variables:

$$W_2 = \iint_D \delta \hat{F}_i \ \delta \hat{u}_i \ \omega_e \ d\Omega$$
 [11.13]

Coming back to a discrete formulation, integral $\iint_D \delta \hat{F}_i \ \delta \hat{u}_i \ \omega_e \ d\Omega$ corresponds to the summation of scalar product $\delta F_i^c \ \delta u_i^c$ over all the contacts contained within the assembly. As demonstrated by Nicot and Darve ([NIC 07a and c]), the term $\delta F_i^c \ \delta u_i^c$ can be interpreted as the microscopic second-order work associated with the contact "c" between two given adjoining particles. As a consequence, equation

[11.13] states that the macroscopic second-order work is equal to the sum of the microscopic second-order works associated with all the contacts existing within the assembly.

This basic result was inferred by considering a given constitutive relation, i.e. the micro-directional model. The purpose of the next section consists of generalizing this result without referring to any constitutive model.

11.2.3. From micro to macro second-order work

Let us consider a granular assembly containing N grains "p", with $1 \le p \le N$. Each grain "p" is in contact with n_p other adjoining grains "q", with $1 \le q \le N$. Boundary particles ($p \in \partial V$) are subjected to an external force $\vec{F}^{ext,p}$ directed by the external medium. We introduce the Galilean frame \Re , together with the local frame $\hat{\Re}\left\{\vec{n}, \vec{t}_1, \vec{t}_2\right\}$ attached to the considered contact whose normal to the tangent contact plane is \vec{n} . $\hat{\delta}\psi$ denotes the differentiation of any variable ψ with respect to this frame.

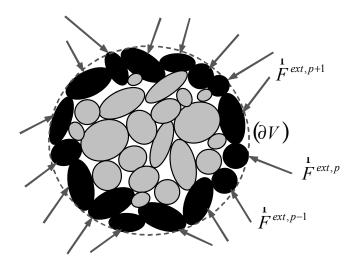


Figure 11.1. Granular assembly: boundary particles and external forces

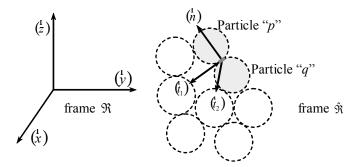


Figure 11.2. Galilean frame and local frame

The microscopic second-order work attached to the contact "c" between particles "p" and "q" is given by the relation ([NIC 07a and c]):

$$W_2^{p,q} = \hat{\delta}\vec{F}^{p,q} \cdot \hat{\delta}\vec{u}_c^{p,q}$$
 [11.14]

where $\hat{\delta}\vec{F}^{p,q}$ denotes the incremental contact force exerted by particle "p" on particle "q", and $\hat{\delta}\vec{u}_c^{p,q}$ is the incremental relative displacement of particle "p" with respect to particle "q".

On the granular assembly scale, the macroscopic second-order work can be related to the second-order time derivative of the kinetic energy as:

$$W_2 = \sum_{p \in \partial V} \delta \vec{F}^{ext,p} \cdot \delta \vec{u}^p - \delta^2 E_c(t)$$
 [11.15]

Taking into account the expression of the kinetic energy,

$$\delta E_c(t) = \sum_{p=1}^{N} (\vec{F}^p \cdot \delta \vec{u}^p + \vec{M}^p \cdot \delta \vec{\omega}^p)$$
 [11.16]

we obtain, after some algebra ([NIC 07a]):

$$W_{2} = \sum_{p=1}^{N} \sum_{q=1}^{p-1} \left(\hat{\delta} \vec{F}^{p,q} \cdot \hat{\delta} \vec{u}_{c}^{p,q} \right) - \sum_{p \in \partial V} \left(\vec{F}^{ext,p} \cdot \delta^{2} \vec{u}^{p} \right)$$
[11.17]

This basic relation indicates that the macroscopic second-order work is the sum of the microscopic second-order works extended to all the contacts of the whole assembly, $\overline{W}_2 = \sum_{p=1}^N \sum_{q=1}^{p-1} \left(\hat{\delta} \vec{F}^{p,q} \cdot \hat{\delta} \vec{u}_c^{p,q} \right)$, minus a boundary complementary term $\sum_{p \in \partial V} \left(\vec{F}^{ext,p} \cdot \delta^2 \vec{u}^p \right)$. This last term seems to be negligible from simulations based on a discrete element method [SIB 06 and 07]. This relation, that relates the macroscopic second-order work to microstructural elements embedded in the term \overline{W}_2 , provides insight into the microstructural origins of the vanishing of the second-order work. The next section is concerned with examining this feature.

11.2.4. Micromechanical analysis of the vanishing of the second-order work

Let us consider the term $\overline{W}_2 = \sum_{p=1}^N \sum_{q=1}^{p-1} \left(\hat{\delta} \vec{F}^{p,q} \cdot \delta \vec{u}_c^{p,q} \right)$. The vanishing of \overline{W}_2 requires that the quantities $\hat{\delta} \vec{F}^{p,q} \cdot \delta \vec{u}_c^{p,q}$ vanish for a certain number of contacts. However, $\delta \vec{u}_c^{p,q}$ and $\hat{\delta} \vec{F}^{p,q}$ are related through constitutive equations such as those given in [11.9]. Considering any contact "c", $\delta \vec{u}_c$ splits into a normal component δu_c^n and a tangential component δu_c^t . When the contact behaves in the plastic regime, the microscopic second-order work W_2^c is a quadratic form that can be positive or negative:

$$W_2^c = k_n \left(\delta u_c^n \right)^2 + \tan \varphi_g \cos \alpha \, k_n \, \delta u_c^t \, \delta u_c^n + k_t \sin^2 \alpha \left(\delta u_c^t \right)^2$$
[11.18]

where α is the angle between both vectors $\vec{t}_1 = \frac{\vec{F}_c^t}{\left\|\vec{F}_c^t\right\|}$ and $\delta \vec{u}_c^t$. For axisymmetric conditions, $\alpha = 0$, and equation [11.18] yields:

$$W_2^c = k_n \left(\delta u_c^n \right)^2 + \tan \varphi_g \ k_n \ \delta u_c^t \ \delta u_c^n$$
 [11.19]

The vanishing of W_2^c requires that both following conditions are fulfilled [NIC 06]; [NIC 07a]: $\delta u_c^n \le 0$ (unloading along normal direction) and $\delta u_c^t \ge -\frac{\delta u_c^n}{\tan \phi_g}$ (the amplitude of the tangential displacement is sufficient for the contact to behave

plastically). It is worth noting that the microscopic second-order work is always positive when the contact undergoes a normal compression.

As in the plastic regime, $\delta F_c^t = k_n \tan \varphi_g \, \delta u_c^n$, condition $\delta u_c^n \leq 0$ also means that both components δF_c^n and δF_c^t are negative. Locally, on the contact scale, the stress state descends the Coulomb line, as seen in Figure 11.3. This result can be regarded as the microstructural origin of the fact that the vanishing of the macroscopic second-order work is essentially observed within the third quadrant, corresponding to $\delta \sigma_1 < 0$ and $\delta \sigma_3 < 0$ (in the stress incremental space), as seen for instance in Figure 11.4 (in some cases, negative values of the second-order work can also be observed within the first quadrant [DAR 04]).

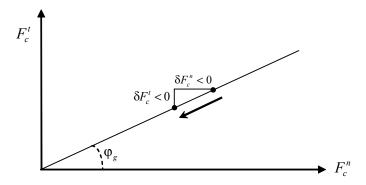


Figure 11.3. Evolution of the contact force for the vanishing of the microscopic second-order work: the contact force descends the Coulomb line

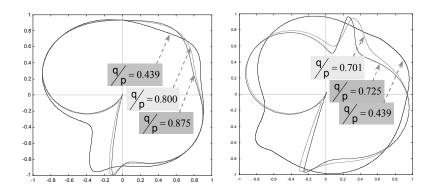


Figure 11.4. Polar representation of the second-order work along incremental stress direction (octo-linear model on the left side, micro-directional model on the right side) for different deviatoric ratios (after [NIC 06])

11.3. Some remarks on the basic micro-macro relation for the second-order work

Let us come back to further discuss relation [11.17]. This relation was investigated from discrete element simulations. Considering a cubic granular specimen, at rest after an initial axisymmetric drained triaxial loading, a series of stress probes was imposed, along all the directions of the incremental stress space, and both quantities W_2 (macroscopic second-order work) and \overline{W}_2 (sum of the microscopic second-order works) were compared.

As seen in Figure 11.5, equation [11.17] is perfectly verified within the elastic tensorial zone (the zone gathering loading directions leading to no plastic dissipation.), when contacts behave essentially elastically, and in a part of the plastic tensorial zone where plastic dissipation is related to sliding of contacts (Figure 11.6). As soon as loading directions are characterized by contact opening and/or creation (which corresponds to the central part of the plastic tensorial zone), a significant shift between W_2 and \overline{W}_2 exists (Figure 11.6). Should the validity of equation [11.17] be gueried? It is our conviction that this basic relation is valid, irrespective of the tensorial zone considered. Nevertheless, it is worth noting that equation [11.17] applies to an equilibrium state; on the contrary, discrete element simulations require considering a finite time interval to calculate both quantities W_2 and \overline{W}_2 . For loading directions belonging to the central part of the plastic tensorial zone (characterized by contact opening and creation), grain rearrangements continuously take place, so that the medium is (at least locally) no longer in equilibrium. As a consequence, for such loading directions, discrete element simulations do not constitute an appropriate way of checking a relation valid at the equilibrium but involving (force and displacement) rates.

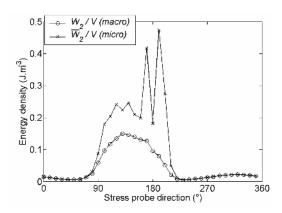


Figure 11.5. Microscopic and macroscopic second-order work density along different stress loading directions (after [NIC 07c])

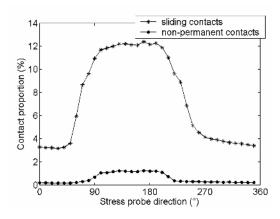


Figure 11.6. Grain rearrangement by sliding and opening/creation of contacts along different stress loading directions (after [DAR 07])

11.4. Conclusion

This chapter was devoted to the micromechanical investigation of the vanishing of the second-order work. As this quantity was shown to play a fundamental role in detecting the occurrence of a certain failure mode (diffuse failure mode, related to the spontaneous burst of kinetic energy), it is of great interest to understand what the microstructural conditions that lead to the vanishing of the second-order work are.

First, by considering our micro-directional model, it was inferred that the macroscopic second-order work of a given granular assembly is equal to the sum of the microscopic second-order works extended to all the contacts within the assembly. Then, the validity of the relation was extended based on general micromechanical arguments. This relation is fundamental since it bridges both microscopic and macroscopic worlds. The analysis was pursued by introducing an elastoplastic (frictional) model on the contact scale. The conditions for the vanishing of the microscopic second-order work (which is quadratic form with respect to the relative displacement) were examined, and an interpretation of the fact that the "unstable cones" containing the loading directions of the incremental stress space corresponding to negative values of W_2 are contained in the third quadrant ($\delta\sigma_1 < 0$ and $\delta\sigma_3 < 0$) was provided. The microstructural ingredient of the analysis is essentially related to the local sliding condition. An important aspect remains to be considered in relation with the sudden (and brutal) deletion of contacts on the (mesoscopic) force chain scale. This geometrical aspect should be considered in addition to the former material aspect (sliding condition) considered in this chapter.

11.5. Bibliography

- [CHR 81] CHRISTOFFERSEN J., MEHRABADI M.M., NEMAT-NASSER S., "A micro-mechanical description of granular material behavior", *Journal of Applied Mechanics*, vol. 48, pp. 339-344, 1981.
- [DAR 04] DARVE F., SERVANT G., LAOUAFA F., KHOA H.D.V., "Failure in geomaterials, continuous and discrete analyses", Comp. Methods Appl. Mech. Engrg., vol. 193, pp. 3057-3085, 2004.
- [DAR 07] DARVE F., SIBILLE L., DAOUADJI A., NICOT F., "Bifurcations in granular media, macro- and micro-mechanics", *Compte-Rendus de l'Académie des Sciences Mécanique*, vol. 335, pp. 496-515, 2007.
- [HIL 58] HILL R., "A general theory of uniqueness and stability in elastic-plastic solids", J. Mech. Phys. Solids, vol. 6, pp. 236-249, 1958.
- [LOV 27] LOVE A.E.H., A Treatise of Mathematical Theory of Elasticity, Cambridge University Press, Cambridge, 1927.
- [MEH 82] MEHRABADI M.M., ODA M., NEMAT-NASSER S., "On statistical description of stress and fabric in granular materials", *Int. J. Num. Anal. Meth. Geomech.*, vol. 6, pp. 95-108, 1982.
- [NIC 05] NICOT F., DARVE F., "A multiscale approach to granular materials", *Mechanics of Materials*, vol. 37(9), pp. 980-1006, 2005.
- [NIC 06] NICOT F., DARVE F., "Micro-mechanical investigation of material instability in granular assemblies", *Int. J. of Solids and Structures*, vol. 43, pp. 3569-3595, 2006.
- [NIC 07a] NICOT F., DARVE F., "A micro-mechanical investigation of bifurcation in granular materials", Int. J. Solids and Structures, in press, 2007.
- [NIC 07b] NICOT F., DARVE F., KHOA H.D.V., "Bifurcation and second-order work in geomaterials", *Int. J. Num. Anal. Methods in Geomechanics*, in press, 2007.
- [NIC 07c] NICOT F., SIBILLE L., DONZÉ F., DARVE F., "From microscopic to macroscopic second-order works in granular assemblies", *Mechanics of Materials*, vol. 39(7), pp. 664-684, 2007.
- [SIB 06] SIBILLE L., Modélisations discrètes de la rupture dans les milieux granulaires, PhD Thesis, Grenoble, INPG, 2006.
- [SIB 07] SIBILLE L., NICOT F., DONZÉ F., DARVE F., "Material instability in granular assemblies from fundamentally different models", *Int. J. Num. Anal. Methods in Geomechanics*, vol. 31, pp. 457-481, 2007.
- [WEB 66] WEBER J., "Recherches concernant les contraintes intergranulaires dans les milieux pulvérulents", *Bulletin de Liaison des Ponts et Chaussées*, no. 20, pp. 1-20, 1966.