

A New Windowing Method for the Parameter Estimation of Damped Sinusoids

Karim Abed-Meraim, Muhammad Ali Al-Radhawi, Philippe Ravier

▶ To cite this version:

Karim Abed-Meraim, Muhammad Ali Al-Radhawi, Philippe Ravier. A New Windowing Method for the Parameter Estimation of Damped Sinusoids. SURVEILLANCE 7, Oct 2013, Chartres, France. hal-00994899

HAL Id: hal-00994899

https://hal.science/hal-00994899

Submitted on 13 Jan 2015

HAL is a multi-disciplinary open access archive for the deposit and dissemination of scientific research documents, whether they are published or not. The documents may come from teaching and research institutions in France or abroad, or from public or private research centers. L'archive ouverte pluridisciplinaire **HAL**, est destinée au dépôt et à la diffusion de documents scientifiques de niveau recherche, publiés ou non, émanant des établissements d'enseignement et de recherche français ou étrangers, des laboratoires publics ou privés.

1

A New Windowing Method for the Parameter Estimation of Damped Sinusoids

K. Abed-Meraim¹, M. A. Al-Radhawi² and Ph. Ravier¹

¹PRISME laboratory - Polytech'Orléans, 12 rue de Blois, 45067 Orléans, France

²EEE Dept., Imperial College London, London SW7 2AZ, United Kingdom

{karim.abed-meraim, philippe.ravier}@univ-orleans.fr, m.rizvi11@imperial.ac.uk

Abstract

This paper presents a preprocessing technique based on exponential windowing (EW) for parameter estimation of superimposed exponentially damped sinusoids. It is shown that the EW technique significantly improves the robustness to noise over two other commonly used preprocessing techniques: subspace decomposition and higher order statistics. An ad-hoc but efficient approach for the EW parameter selection is provided and shown to provide close to CRB performance.

Index Terms

Exponentially Damped Sinusoids, Colored Noise, Cyclo-stationarity, Complex Exponential Windowing, Cramer-Rao Bound

I. Introduction

Parameter estimation of superimposed exponentially damped sinusoids from a set of noisy observation data is a problem one frequently encounters in many applications such as power systems [1], audio modeling [2], mechanical systems [3], physics [4], chemistry [5], nuclear magnetic resonance imaging [6] and others. This problem has received considerable attention in the signal processing community in the last decades and is now considered by many to be "solved". Indeed, there are plenty of "solutions" available to this problem. The best known methods include the Prony's method [7], [8], the iterative quadratic maximum likelihood (IQML) method [9], [10], the matrix pencil (MP) method [8], and state space-based method [11]. In addition to the above methods, there are many tools available to preprocess (i.e., clean up) the raw data before any of the above methods is applied. The most popular ones of these tools are subspace decomposition (SD) [7], [8] and higher order statistics (HOS) [12], [13].

In the last few years, renewed interest in the sinusoidal estimation problem has been observed either for dedicated applications [2], [6] or for adverse situations such as irregular sampling [14], impulsive noise [15] or colored noise [16].

In this work, we consider a colored noise context and we discuss the idea of preprocessing the data with complex exponential windowing. Although there are various ways to modify and improve the Prony's method, the IQML method, or the MP method with a preprocessing step, using SD or HOS is known to be the most effective in reducing the noise effect. However, the SD method, which separates "signal subspace" from "noise subspace", requires the assumption that the noise is either white, or colored with known covariance up to a scalar. The HOS method works well only with Gaussian noise and long available data length.

We show that the concept of cyclostationarity (CS) [17], [18] or more generally exponential windowing (EW) can be easily applied to better preprocess the superimposed exponentially damped sinusoids. The CS or EW methods preserve the signal structure but mitigate the noise effectively as long as it is stationary. Compared to the SD and HOS methods, the CS or EW methods require the least assumption on the noise and hence perform the best. This advantage will be clearly illustrated by simulation results. We propose simple approaches to optimize the EW parameters in such a way the signal power or the post-processing signal to noise ratio (SNR) is maximized. As a benchmark, we derive the Cramér-Rao bound (CRB) expression and use it to illustrate the closeness of the proposed method's performance to the CRB.

The organization of this paper is as follows. In section II, the idea behind using cyclo-stationarity for pre-processing and a generalized exponential windowing method are introduced. Section III is devoted to performance investigations. First, we review the CRB expression for the colored noise case. Then, we evaluate the asymptotic covariance matrix of the pre-processed noise term. The latter is evaluated for white noise and used to express the averaged signal-to-noise ratio (after data pre-processing) that is used for efficient EW parameter selection. In section IV, simulation results are presented demonstrating the superiority of the proposed method. Finally, we state the conclusion in section V.

II. PROPOSED SIGNAL PREPROCESSING METHODOLOGY

A. Data Model

The data y(n) under consideration is modeled as follows:

$$y(n) = x(n) + w(n) = \sum_{m=1}^{L} h_m e^{b_m n} + w(n), \quad n = 0, 1, \dots, N - 1$$
 (1)

where $h_m = a_m e^{j\theta_m}$, $b_m = \alpha_m + j\omega_m$ with $\alpha_m < 0$, and w(n) denotes the stationary noise¹. a_m and θ_m are respectively the amplitude and the initial phase of the $m^{\rm th}$ sinusoid; its damping and frequency factors are respectively α_m and ω_m .

B. Preprocessing Using Cyclo-Stationarity

Considering the fact that exponentially damped signals have relatively short (effective) length, we apply the CS concept only in the context of second order statistics (SOS) as opposed to HOS. Define the $k^{\rm th}$ lag $(k \ge 0)$ cyclo-correlation $r^{\beta}(k)$ at the cyclo-frequency β as:

$$r_{\beta}(k) := \sum_{n=0}^{N-k-1} y(n+k)y^{*}(n)e^{j\beta n}$$
 (2)

where * denotes the complex conjugate transpose operator. Assuming large sample size², and using (1) in (2) yields

$$r_{\beta}(k) = \sum_{m,l=1}^{L} h_m h_l^* e^{kb_m} \sum_{n=0}^{N-1-k} e^{(b_m + b_l^* + j\beta)n} + v(k) \approx \sum_{m=1}^{L} A_{\beta}(m) e^{kb_m} + v(k)$$
(3)

where

$$v(k) = \sum_{n=0}^{N-1-k} w(n+k)w^*(n)e^{j\beta n}, \quad A_{\beta}(m) = \sum_{l=1}^{L} \frac{h_m h_l^*}{1 - e^{b_m + b_l^* + j\beta}}$$
(4)

It is seen from (4) that the cyclo-correlation as function of k also consists of superimposed exponentially damped sinusoids and a noise term. The main advantage, in dealing with cyclo-correlation instead of correlation function as considered in standard sinusoidal estimation techniques [8], [9], is that noise contribution is considerably reduced in the former case. In fact, due to the stationarity assumption of the noise process, we have:

$$\lim_{N \to \infty} \frac{1}{N} \sum_{n=0}^{N-1-k} w(n+k) w^*(n) e^{j\beta n} = 0$$

when

$$\lim_{N \to \infty} \frac{1}{N} \sum_{n=0}^{N-1-k} w(n+k) w^*(n) = \rho(k)$$

 $\rho(k)$ being the $k^{\rm th}$ correlation factor of the noise process. Generally, for additive colored noise, the signal to noise ratio (SNR) gain, can be considerable since, for $\rho(k) \neq 0$, we have

$$\lim_{N \to \infty} \left| \frac{\sum_{n=0}^{N-1-k} w(n+k)w^*(n)}{\sum_{n=0}^{N-1-k} w(n+k)w^*(n)e^{j\beta n}} \right| = \infty.$$

¹Note that, in contrary to most existing methods, the noise can be colored and non-Gaussian. The only assumption is its wide sense stationarity.

²More precisely, we assume that $e^{\alpha_m N} \ll 1, \forall m = 1, ..., L$.

Remark 1: In the case where the data length is relatively small, one can enhance the signal component by applying the integral of the cyclo-correlation over an interval of the cyclo-frequency:

$$\int_{\beta_0}^{\beta_1} r_{\beta}(k) d\beta = \sum_{m=1}^{L} B_{\beta}(m) e^{b_m k}$$
 (5)

where

$$B_{\beta}(m) = \sum_{l=1}^{L} h_m h_l^* [j(\log(1 - e^{b_m + b_l^* + j\beta_1}) - \log(1 - e^{b_m + b_l^* + j\beta_0})) + \beta_1 - \beta_0].$$
 (6)

Note that this integration is equivalent to replacing the unit-norm exponential weight $w(n) = e^{j\beta n}$ by the weight coefficient

 $w'(n) = \int_{\beta_0}^{\beta_1} e^{j\beta n} d\beta = e^{j\frac{\beta_1 + \beta_0}{2}n} \operatorname{sinc}\left(\frac{\beta_1 - \beta_0}{2}n\right)$

representing the modulation of a unit-norm exponential with a sinc function (where $\operatorname{sin}(x) = \sin(x)/x$). Such integration has also the advantage to provide certain robustness against a 'bad' choice of the cyclofrequency parameter β since we consider all cyclo-frequencies in the range $[\beta_0, \beta_1]$. Indeed, one can observe in Fig. V-A (section IV) that a 'bad' selection of parameter β might lead to poor estimation performance at low or moderate SNRs.

Remark 2: In the case where the noise is complex circular which implies E(w(n)w(n+k))=0, we also can use the following cyclo-correlation:

$$r'_{\beta}(k) \stackrel{\text{def}}{=} \sum_{n=0}^{N-1-k} y(n+k)y(n)e^{j\beta n} \tag{7}$$

in which the noise term is mitigated due to both the stationarity and the circularity.

C. Generalized Preprocessing Using Exponential Windows

A generalization of the previous preprocessing method is the use of a *complex* cyclo-frequency or a complex *exponential window* (EW). Therefore, we define the k^{th} lag exponentially windowed signal $r_W(k)$ as:

$$r_W(k) := \sum_{n=0}^{N-1-k} y(n+k)y^*(n)W^n$$
(8)

where W is a complex windowing parameter satisfying $|W| \leq 1$. We retrieve the previous case when |W| = 1.

Again by assuming large sample size, the expression of the exponentially windowed signal is:

$$r_W(k) = \sum_{m=1}^{L} A_W(m)e^{kb_m} + v(k)$$
(9)

where

$$v(k) = \sum_{n=0}^{N-1-k} w(n+k)w^*(n)W^n, \quad A_W(m) = \sum_{l=1}^{L} \frac{h_m h_l^*}{1 - We^{b_m + b_l^*}}$$
(10)

The rational behind using a complex windowing parameter is that the exponentially damped signal has a short effective length determined by the damping factor, and the rest of the data samples are almost noise. Therefore, using an exponential window will reduce accumulated noise in the resulting signal and provide higher weight to data samples with higher signal amplitude. This can lead, as will be observed later in section V, to non-negligible performance gain. Another reason is that if the signal frequencies were pure sinusoids, then the formula (3) will no longer be valid without a damped window W. The damped window W is a will guarantee the geometric series to converge always.

III. PERFORMANCE INVESTIGATION

In this section, we review the CRB for the estimation based on the exponentially windowed signal (EW-CRB). This will serve two objectives, the first is to compare the EW-CRB with the genuine CRB computed from the raw data directly, and to observe the amount of information lost by the EW preprocessing. The second objective is tp usethe EW-CRB to optimize the EW parameters. More precisely, the optimal value will be chosen as the one minimizing the EW-CRB.

A. CRB for the damped sinusoid estimation problem with colored noise

Consider the data model (1). We assume that w(n) is zero-mean stationary Gaussian circular noise with unknown covariance. Define:

$$\Theta_d = [\alpha_1 \ \alpha_2 \dots \alpha_L \ \omega_1 \ \omega_2 \dots \omega_L]^T, \ \Theta_n = [a_1 \ a_2 \dots a_L \ \theta_1 \ \theta_2 \dots \theta_L]^T$$

$$(11)$$

where Θ_d are the desired parameters and Θ_n are the nuisance parameters³. Define $\Theta = [\Theta_d^T \ \Theta_n^T]^T$ to refer to the desired and nuisance parameters. Assume that the noise follows some parametric model and Θ_w represents the parameters of the noise model. Let $\Omega = [\Theta^T \ \Theta_w^T]^T$ denotes all model parameters.

The CRB, which is given by the diagonal terms of the Fisher Information Matrix (FIM) inverse [19], is a lower bound⁴ on the variance of the model parameters, i.e., $MSE(\Omega) \geq CRB(\Omega) = F_{\Omega}^{-1}$, where F_{Ω} denotes the FIM for parameter Ω and MSE stands for mean-squared error.

We will utilize the following lemma to reduce CRB computation to F_{Θ} only:

³This paper focuses only on the frequency and damping parameters estimation.

⁴This lower bound applies for all unbiased estimators.

Lemma 3.1 ([20]): The elements of the FIM corresponding to the cross terms of Θ and Θ_w are zeros. The FIM is given elementwise by:

$$[F_{\Theta}]_{ij} = E \left[\frac{\partial \mathcal{L}(Y)}{\partial \Theta_i} \frac{\partial \mathcal{L}(Y)^H}{\partial \Theta_i} \right]$$
 (12)

where Y is the observation vector, i.e $Y = [y(0) \ y(1) \ \dots \ y(N-1)]^T$, and $\mathcal{L}(Y)$ is the log-likelihood function with respect to Y.

For a circular Gaussian process, the FIM can be written as [19]:

$$[F_{\Theta}]_{ij} = 2\operatorname{Re}\left\{\frac{\partial X^{*}}{\partial \Theta_{i}}\Gamma^{-1}\frac{\partial X}{\partial \Theta_{j}}\right\} + \operatorname{tr}\left(\Gamma^{-1}\frac{\partial \Gamma}{\partial \Theta_{i}}\Gamma^{-1}\frac{\partial \Gamma}{\partial \Theta_{j}}\right) = 2\operatorname{Re}\left\{\frac{\partial X^{*}}{\partial \Theta_{i}}\Gamma^{-1}\frac{\partial X}{\partial \Theta_{j}}\right\}$$
(13)

where $X = [x(0) \ x(1) \ ... \ x(N-1)]^T$ and Γ is the noise covariance. Note that the second term in (13) is zero since the noise covariance is assumed to be independent from the damped sinusoids parameters.

$$[F_{\Theta}]_{ij} = 2 \operatorname{Re} \left\{ \frac{\partial X^*}{\partial \Theta_i} \Gamma^{-1} \frac{\partial X}{\partial \Theta_j} \right\}.$$
 (14)

B. Parameter Selection

The EW method has an important parameter $W=e^{d+j\beta}$ to be selected. We use the expressions (10) for that purpose. An intuitive idea consists in enhancing the signal-to-noise ratio after pre-processing. In the appendix, we derive the asymptotic covariance of the noise, which turns to have a complicated expression depending on the noise auto-covariance function. We compute instead an explicit expression in the white noise case:

Lemma 3.2: If w(k) was zero-mean circular white Gaussian noise. Then, the EW noise v(k) is asymptotically circular white Gaussian noise with auto-covariance function:

$$\rho(k) = \frac{\sigma^4}{1 - |W|^2} \delta(k)$$

Thus, we can select the EW parameter by maximizing the averaged post-processing SNR given by:

$$\max_{d,\beta} (1 - |W^2|) ||A_W||^2 \tag{15}$$

where $A_W = [A_W(1)...A_W(L)]^T$. Note that the noise covariance is independent of β . Therefore, for a fixed d, the maximization problem is interpreted as:

$$\max_{\beta} \|A_W\|^2. \tag{16}$$

However, if we have unknown noise, we cannot compute the SNR. Nevertheless, it turns out that selecting β according to (16) and choosing d as the slowest damping can serve as a good choice for a wide range of noise statistics. Indeed, the latter choice for d is motivated by the fact that the 'effective

life duration' of the exponentially damped signal $e^{\alpha n}$ is approximately $N=1/(1-e^{\alpha})$. Hence, it is natural to choose a window size corresponding to the desired signal life duration (i.e. choosing d as the slowest damping factor).

As a result, we provide the following iterative algorithm:

- 1) Initialize d = 0 and β randomly ⁵.
- 2) Compute the cyclo-correlation as in (7) or (8).
- 3) Apply a standard method (e.g MP or IQML) to r_W to compute the complex frequencies. Compute the complex amplitude via solving a least square problem.
- 4) Set d as the slowest nonpositive damping and choose β by solving (16).
- 5) If an end criterion⁶ is reached, then stop. Otherwise, go to step 2.

C. The CRB for the exponentially windowed signal (EW-CRB)

In order to compute the EW-CRB, we need to computed to EW noise covariance, this is done in Appendix I.

IV. OPTIMIZATION OF THE EW PARAMETERS

V. SIMULATION

A. Parameter Selection

The data we consider here is as in [12], [18]:

$$y(n) = e^{b_1 n} + e^{b_2 n} + w(n)$$

where $b_1 = -0.1 + 0.52(2\pi)i$, $b_2 = -0.2 + 0.42(2\pi)i$. We assume, at first, zero-mean circular white Gaussian noise. We apply the cyclo-correlation (7). For each experiment, the sample size is set to N = 100. $N_r = 500$ independent Monte-Carlo runs are performed to evaluate the statistics.

Figure 1, shows the plot of the cost function. The optimal value is $(d, \beta) = (-0.55, 0.37)$. Note that $\beta = 0.37$ is optimal for every fixed d.

Figure V-A shows the sensitivity of the method with respect to β . It is observed that the maximum of the cost function corresponds to the best performance obtained. Note also that optimization is highly needed since bad a choice of β causes bad performance.

 5 If any prior knowledge is available it can be used for initialization, e.g. if it's known that all sinusoids are damped, then d can be initialized to be less than zero.

⁶We observed that 4-6 iterations yield acceptable performance.

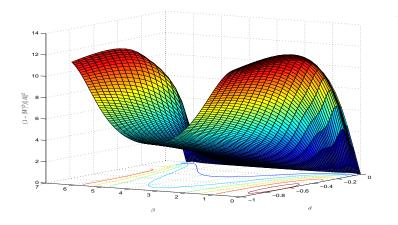


Fig. 1. Plot of the cost function in (15).

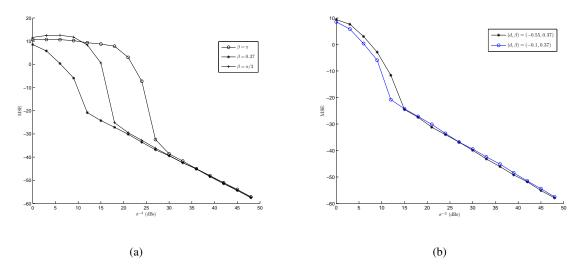


Fig. 2. (a) The MSE curves with different values of β with fixed d=-0.1 in the case of white Gaussian noise. (b) MSE curves comparing the performance between the optimization (15) and the proposed algorithm in the case of white Gaussian noise.

Figure V-A, shows the result when varying d between the best value suggested by (15) versus slowest damping factor suggested by the proposed algorithm in the case of white Gaussian noise. It can be seen that although d=-0.55 results in slightly improved results for mid and high SNRs, our proposed algorithm gives very reasonable performance. The comparison with the case d=0 is given next.

B. Performance Comparisons

To illustrate the performance of the EW preprocessing method, we consider the MP algorithm (which uses implicitly the SD technique) [8]. By combining the MP method with HOS [12], we have a method to be called HOS-MP method. By applying the MP method to the exponentially window signal, we have the EW-MP method. We use CS-MP to refer to the EW-MP with d = 0. In the sequel, we compare the MP, HOS-MP, EW-MP and CS-MP methods.

The data we consider is same as previous subsection. The performance is measured by the mean-square error (MSE) defined as $\text{MSE} = \sqrt{\frac{1}{N_r} \sum_{r=1}^{N_r} \|\hat{b}_r - b\|^2}$, where b denotes the parameter vector, i.e., $b = [b_1, b_2]^T$ and \hat{b}_r is the estimate of b at the r-th run. For the EW-MP method, we chose $\beta = 0.37$ and d = -0.1. The same β is used for the CS-MP method. We set the processing window size for all MP methods to 15 (see [8] for more details).

The following cases are considered:

<u>Case 1: White Gaussian circular noise</u>: Figure 3 shows the MSE versus SNR. The EW-MP method performs the best for low SNRs even in this case where the noise assumptions required by all methods are satisfied. For medium and high SNR, all methods perform closely.

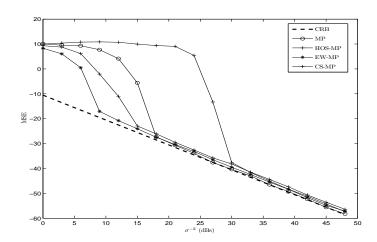


Fig. 3. White Gaussian circular noise case.

<u>Case 2: Colored Gaussian noise</u>: The colored noise is generated by the AR(a) filter

$$w(n) = aw(n-1) + \text{white Gaussian noise}$$
 (17)

where the white Gaussian noise has the power σ^2 (SNR is defined as $-10\log_{10}\sigma^2$). Figure V-B shows the MSE versus SNR for a=0.9. In this case, the EW-MP method performs significantly better for low and

medium SNRs. The HOS-MP seems to be highly affected by the small sample size. Note that EW-MP has better performance than CS-MP which illustrates the utility of the damped exponential windowing.

Figure V-B shows the MSE performance between the three methods versus the value of a with SNR=20 dB. Clearly, the EW preprocessing increases the robustness of MP against AR noise.

<u>Case 3: White non-Gaussian noise</u>: The noise is complex with real and imaginary parts uniformly distributed over $[-\sigma/\sqrt{2}, \sigma/\sqrt{2}]$. Figure V-B, shows also the superiority of EW-MP method.

<u>Case 4: Colored non-Gaussian noise</u>: In this case, the colored noise is generated filtering the white uniformly distributed by a AR(a) filter, where a=0.9. As shown in Figure V-B, both the MP and HOS-MP methods fail to compete with the EW-MP method because the noise assumptions required by the former two are not satisfied.

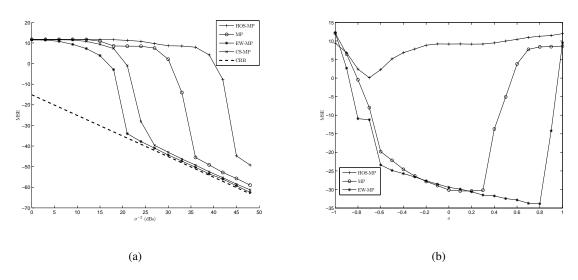


Fig. 4. (a) AR(0.9) Gaussian circular noise case. (b) The MSE with AR colored Gaussian noise versus a for SNR=20 dB.

VI. CONCLUSION

In this paper, we discussed a sinusoids estimation method that works acceptably with wide range of stationary noise. The idea is based on computing the cyclo-correlation (or a generalized exponential window) of the signal. We provided a simple algorithm for EW parameter selection and performance optimization. We showed through simulations that it has a superior performance to other methods especially in the case of non-Gaussian and/or colored noise. Comparisons with the CRB showed that it can give close to CRB performance at moderate and high SNRs.

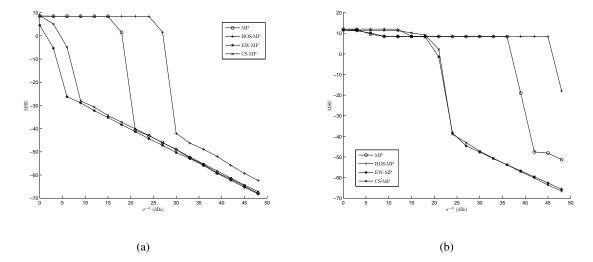


Fig. 5. (a) The case of white uniformly distributed noise. (b) The case of AR(0.9) uniformly distributed noise.

APPENDIX A

DERIVATION OF THE ASYMPTOTIC COVARIANCE OF EXPONENTIALLY WINDOWED NOISE

Theorem A.1: In (1), assume that w(k) is a stationary zero-mean circular Gaussian noise with auto-correlation function $\rho(k)$. Then the covariance of v(k) is given by:

$$C_v(k,\ell) = C_v(s) = \sum_{m=0}^{\infty} \sum_{n=0}^{\infty} W^n W^{*m} \rho(n-m+s) \rho^*(n-m), \ s = k-\ell$$
 (18)

Proof: From (8), we have

$$v(k) = \sum_{n=0}^{\infty} w(n+k)w^{*}(n)W^{n}$$
(19)

First, we compute the mean of v(k). Using (19) we have:

$$\mu_k = E[v(k)] = \sum_{n=0}^{\infty} E[w(n+k)w^*(n)]W^n = \frac{\rho(k)}{1-W} = \rho(k)L, \quad L = \frac{1}{1-W}.$$

Therefore,

$$C_v(k,\ell) = E[v(k)v^*(\ell)] - \mu_k \mu_\ell^* = E[v(k)v^*(\ell)] - |L|^2 \rho(k)\rho^*(\ell)$$

Using noise gaussianity and circularity, we compute the first term as:

$$\begin{split} E[v(k)v^*(\ell)] &= E\left[\sum_{m,n} W^n W^{*m} w(n+k) w^*(n) w^*(m+\ell) w(m)\right] \\ &= \sum_{m,n} W^n W^{*m} E\left[w(n+k) w^*(n) w^*(m+\ell) w(m)\right] \\ &= \sum_{m,n} W^n W^{*m} (E\left[w(n+k) w^*(n)\right] E\left[w^*(m+\ell) w(m)\right] + E\left[w(n+k) w^*(m+\ell)\right] E\left[w^*(n) w(m)\right] \\ &+ E\left[w(n+k) w(m)\right] E\left[w^*(n) w^*(m+\ell)\right]) \\ &= \sum_{m,n} W^n W^{*m} \left(\rho(k) \rho^*(\ell) + \rho(n-m+k-\ell) \rho^*(n-m)\right) \\ &= |L|^2 \rho(k) \rho^*(\ell) + \sum_{m,n} W^n W^{*m} \rho(n-m+k-\ell) \rho^*(n-m) \end{split}$$

and the result follows.

We can proof Lemma 3.2 now:

Proof of Lemma 3.2: Set $\rho(k) = \delta(k)$. If $s \neq 0$, we have $C_v(s) = 0$. If s = 0 then:

$$C_v(s) = \sigma^4 \sum_{m=0}^{\infty} \sum_{n=0}^{\infty} W^n W^{*m} \delta(n-m+s) \delta^*(n-m) = \sigma^4 \sum_{n=0}^{\infty} |W|^{2n} = \frac{\sigma^4}{1-|W|^2}.$$

REFERENCES

- [1] L. Lovisolo, M. Tcheou, E. da Silva, M. Rodrigues, and P. Diniz, "Modeling of electric disturbance signals using damped sinusoids via atomic decompositions and its applications," *EURASIP Journal on Applied Signal Processing*, vol. 2007, no. 1, p. 168, 2007.
- [2] R. Boyer and K. Abed-Meraim, "Audio modeling based on delayed sinusoids," *IEEE Transactions on Speech and Audio Processing*, vol. 12, no. 2, pp. 110–120, 2004.
- [3] S. Sarma, "An adaptive nonlinear filter for online parameter estimation of undamped and damped sinusoids," *Mechanical Systems and Signal Processing*, vol. 21, no. 2, pp. 1026–1040, 2007.
- [4] E. Berti, V. Cardoso, J. Gonzalez, and U. Sperhake, "Mining information from binary black hole mergers: a comparison of estimation methods for complex exponentials in noise," *Physical Review D*, vol. 75, no. 12, p. 124017, 2007.
- [5] J. Papy, L. De Lathauwer, and S. Van Huffel, "Exponential data fitting using multilinear algebra: The decimative case," *Journal of Chemometrics*, vol. 23, pp. 341–351, 2009.
- [6] D. Rubtsov and J. Griffin, "Time-domain Bayesian detection and estimation of noisy damped sinusoidal signals applied to NMR spectroscopy," *Journal of Magnetic Resonance*, vol. 188, no. 2, pp. 367–379, 2007.
- [7] R. Kumaresan and D. W. Tufts, "Estimating the parameters of exponentially damped sinusoids and pole-zero modeling in noise," *IEEE Transactions on Acoustics Speech and Signal Processing*, vol. 30, pp. 833–840, December 1982.
- [8] Y. Hua and T. Sarkar, "Matrix pencil method for estimating parameters of exponentially damped/undamped sinusoids in noise," *IEEE Transactions on Acoustics Speech and Signal Processing*, vol. 38, no. 5, pp. 814–824, 1990.

- [9] Y. Bresler and A. Macovski, "Exact maximum likelihood parameter estimation of superimposed exponential signals in noise," *IEEE Transactions on Acoustics, Speech and Signal Processing*, vol. 34, no. 5, pp. 1081–1089, 1986.
- [10] Y. Hua, "The most efficient implementation of the IQML algorithm," *IEEE Transactions on Signal Processing*, vol. 42, no. 8, pp. 2203–2204, 1994.
- [11] J. Lu and L. Brown, "Internal model principle-based control of exponentially damped sinusoids," *International Journal of Adaptive Control and Signal Processing, In press*, 2009.
- [12] C. Papadopoulos and C. Nikias, "Parameter estimation of exponentially damped sinusoids using higherorder statistics," *IEEE Transactions on Acoustics, Speech and Signal Processing*, vol. 38, no. 8, pp. 1424–1436, 1990.
- [13] D. Ruiz, M. Carrion, A. Gallego, and A. Medouri, "Parameter estimation of exponentially damped sinusoids using a higher order correlation-based approach," *IEEE Transactions on Signal Processing*, vol. 43, no. 11, pp. 2665–2677, 1995.
- [14] E. Gudmundson, J. Ling, P. Stoica, J. Li, and A. Jakobsson, "Spectral Estimation of Damped Sinusoids in the Case of Irregularly Sampled Data," in *International Symposium on Signals, Circuits and Systems (ISSCS09)*, 2009.
- [15] M. Altınkaya, H. Deliç, B. Sankur, and E. Anarım, "Subspace-based frequency estimation of sinusoidal signals in alphastable noise," *Signal Processing*, vol. 82, no. 12, pp. 1807–1827, 2002.
- [16] P. Stoica and A. Nordsjö, "Subspace-based frequency estimation in the presence of moving-average noise using decimation," Signal Processing, vol. 63, no. 3, pp. 211–220, 1997.
- [17] W. Gardner, "Exploitation of spectral redundancy in cyclostationary signals," *IEEE Signal Processing Magazine*, vol. 8, no. 2, pp. 14–36, 1991.
- [18] K. Abed-Meraim, A. Belouchrani, A. Mansour, and Y. Hua, "Parameter estimation of exponentially damped sinusoids using second order statistics," in *Proc. of Europ. Signal Processing Conf. (EUSIPCO)*, 1998.
- [19] P. Stoica and R. Moses, Spectral analysis of signals. Pearson Prentice Hall, 2005.
- [20] J. Francos and B. Friedlander, "Bounds for estimation of complex exponentials in unknown colored noise," *IEEE Transactions on Signal Processing*, vol. 43, no. 9, pp. 2176–2185, 1995.