REVIEW PAPER

Adaptation of grain legumes to climate change: a review

Vincent Vadez · Jens D. Berger · Tom Warkentin · Senthold Asseng · Pasala Ratnakumar · K. Poorna Chandra Rao · Pooran M. Gaur · Nathalie Munier-Jolain · Annabelle Larmure · Anne-Sophie Voisin · Hari C. Sharma · Suresh Pande · Mamta Sharma · Lakshman Krishnamurthy · Mainassara Abdou Zaman

Accepted: 17 September 2010 / Published online: 16 March 2011 © INRA and Springer Science+Business Media B.V. 2011

Abstract Humanity is heading toward the major challenge of having to increase food production by about 50% by 2050 to cater for an additional three billion inhabitants, in a context of arable land shrinking and degradation, nutrient deficiencies, increased water scarcity, and uncertainty due to predicted climatic changes. Already today, water scarcity is probably the most important challenge, and the consensual prediction of a 2–4°C degree increase in temperature over the next 100 years will add new complexity to drought research and legume crop management. This will be especially true in the semi-arid tropic areas, where the evaporative demand is high and where the increased temperature may further strain plant—water relations. Hence, research on how plants manage water use, in

particular, on leaf/root resistance to water flow will be increasingly important. Temperature increase will variably accelerate the onset of flowering by increasing thermal time accumulation in our varieties, depending on their relative responses to day length, ambient, and vernalizing temperature, while reducing the length of the growing period by increasing evapotranspiration. While the timeframe for these changes (>10–20 years) may be well in the realm of plant adaptation within breeding programs, there is a need for today's breeding to understand the key mechanisms underlying crop phenology at a genotype level to better balance crop duration with available soil water and maximize light capture. This will then be used to re-fit phenology to new growing seasons under climate change conditions. The low water use efficiency, i.e., the amount of biomass or grain produced per unit of water used, under high vapor pressure deficit, although partly offset by an increased atmospheric CO₂ concentration, would also require the search of germplasm capable of maintaining high water use efficiency under such conditions. Recent research has shown an interdependence of C and N nutrition in the N performance of legumes, a balance that may be altered under climate change. Ecophysiological models will be crucial in identifying genotypes adapted to these new growing conditions. An increased frequency of heat waves, which already happen today, will require the development of varieties capable of setting and filling seeds at high temperature. Finally, increases in temperature and CO2 will affect the geographical distribution of pests, diseases, and weeds, presenting new challenges to crop management and

V. Vadez (\boxtimes) · P. Ratnakumar · P. M. Gaur · H. C. Sharma · S. Pande · M. Sharma · L. Krishnamurthy · M. A. Zaman ICRISAT,

Patancheru 502324, Andhra Pradesh, India

e-mail: v.vadez@cgiar.org

J. D. Berger · S. Asseng CSIRO Plant Industry, Private Bag 5, PO, Wembley, WA 6913, Australia

T. Warkentin
Department of Plant Sciences, Crop Development Centre,
University of Saskatchewan,
Saskatoon, SK, Canada

K. P. C. Rao ICRISAT-Nairobi, PO Box 39063, Nairobi, Kenya

N. Munier-Jolain · A. Larmure · A.-S. Voisin INRA, Agro-Sup Dijon, UMR102, Genetics and Ecophysiology of Grain Legumes, BP 86510, 21065 Dijon, Cedex, France

 $\label{eq:Keywords} \textbf{Keywords} \ \, \text{Climate change} \cdot \text{Drought} \cdot \text{Temperature} \\ \text{increase} \cdot \text{Vapor pressure deficit} \cdot \text{Crop phenology} \cdot \text{C/N} \\ \text{balance} \cdot \text{Simulation modeling} \cdot \text{Climate variability} \cdot \text{Pests} \cdot \\ \text{Disease} \\$

breeding programs.



Contents

| 1. Introduction |
|---|
| 2. Control of plant water losses |
| 2.1. Drivers of plant water use and what may change with climate change |
| 3.1. Matching phenology to growing season 6 3.2. The effects of high temperature and water deficit |
| 3.4. The compensating effect of CO₂ |
| 4.1. The need to approach drought "dynamically"7 4.2. Ecophysiological model to look at the climate change affected C/N balance |
| 5.1. Impact of climate change on geographical distribution of insect pests and diseases |
| 6. Conclusions |
| 7. Acknowledgement |
| 8. References |

1 Introduction

Alongside the recent crisis in the price of major food staples, climate change has become a major concern to agricultural development (Tubiello et al. 2008; Fedoroff et al. 2010). Humanity is facing a major challenge in producing enough food for an additional three billion people, i.e., about 50% more, within the next 50 years in conditions that are increasingly adverse: (1) arable lands are shrinking and becoming degraded; (2) food habits are

becoming more "calorie-intensive" (shift from plant to animal food); (3) water and nutrients are becoming scarce, (4) climate is changing and is becoming hostile to food production, especially in the areas where most of the extra food production is needed, such as the semi-arid tropics (Cooper et al. 2009). Since climate change is only one of many drivers affecting future food production, this review concentrates on current food production issues, in particular, legume crops, with a particular focus on drought and how these issues relate to the forecasted changes in climate.

Among the changes expected in the new climate, all prediction models consensually forecast a 2-4°C increase in temperature over the next century (Tadross et al. 2007). In addition, atmospheric CO₂ concentration has been increasing at a rate of about 1 ppm/year over the last 50 years and will increase at higher rates in the future. By contrast, there is no agreement in relation to precipitation, with predictions ranging from 10-20% increase or decrease, depending on region. The variability of climatic events within years is also expected to increase, and crops will face extreme events such as more frequent heat stress, and these heat waves are already happening. However, the prediction of such events is difficult, and dealing with current climate variability is at least equally important. Therefore, in view of these predictions, this review focuses on current research challenges that have also relevance for climate change scenarios, with a view at the most likely predictions, i.e., an increase of 2–4°C in the mean temperature associated with an increase frequency of heat stress events, an increase in atmospheric CO₂ concentration, and a likely increase in climate variability.

While certain regions of the globe will be favored by climate change, by bringing areas under production that were traditionally too cold, the regions that will suffer the most from climate changes are those where cropping conditions are already under environmental pressure, in particular, from the point of view of water. Resilience of crop yield under already harsh conditions, like the semi-arid tropics that are home to 600 million people and to the deepest pockets of poverty, is a problem that must be dealt with today and would receive specific attention here. Drought is indeed currently the most widespread and yield-limiting abiotic stress in many crops, in particular, in legumes. Therefore, a great deal of work on crop adaptation to climate change is first a matter of adapting crops to water limitation. Climate change will simply add another layer of complexity to the problem of drought. Therefore, improving the tolerance of crops to water deficit is a must if agricultural production is to keep up with the expected demographic increases in future climatic scenarios.

Given the complexity of drought, methods are needed to assess how different traits interact, and interact with the environment, to eventually contribute to enhancing genotype's performance to water limitation, rather than looking



at specific traits independently from other interacting traits. For instance, drought research in chickpea has so far focused only on the measurement of root morphology at a given point in time, paying no attention to other possible traits, for instance, water-saving traits, possibly contributing to its adaptation. So, new methods are needed where it is possible to measure dynamically (*in vivo*) how such different traits interact and contribute to crop adaptation. An example will be given of ongoing effort in this direction at ICRISAT. In this effort, crop simulation models will then play a critical role in helping disentangle the complexities at stake.

The increase in temperature will also influence the rate of crop development as the accumulation of thermal time increases. These changes will produce variable effects in crops depending on the relative importance of day length, ambient, and vernalizing temperature on phenology. Therefore, a new balance between duration of the crops and the available cropping season, based on an understanding of the key phenological mechanisms will be needed. While the timeline for these changes (>10-20 years) may well be in the realm of plant adaptation in the shorter time frame (<10 years) of breeding programs, there is a need today to understand key mechanisms underlying crop phenology at a genotype level to better balance crop duration with available soil water and maximize light capture. Climatic changes due to temperature, water availability variation, and increase in CO2 will also affect the carbon-nitrogen balance in the plants and eventually how seeds set and grow. Although it is impossible to predict how extreme climatic events within years will occur, heat waves are already becoming more frequent, and this trend can be expected to strengthen as the temperature gradually increases (Battisti and Naylor 2009). As a result, hightemperature-tolerant crops will be needed.

Changes in temperature and relative humidity are likely have a profound effect on geographical distribution and incidence of insect pests and diseases, presenting new challenges for breeding programs. Climate change will affect the physiology and then the equilibrium of the hostpathogen interactions and the rate of development of pathogens, resulting in either increased epidemic outbreaks, new pathogens emerging as threats, or less known pathogens causing severe yield losses. Climate change will not only affect the individual plant species and plant communities, but will also influence the interaction of crop plants with insect pests. Temperature increases associated with climatic changes could result in a geographical expansion of pests, a change in aestivation/hibernation, changes in population growth rates, loss of resistance in cultivars containing temperature-sensitive genes, changes in crop-pest synchrony, changes in natural enemy-insect-host interactions, and changes in the diversity of natural enemy complex. Monitoring current prevalence, incidence and

abundance of insect pests and diseases, and the biological control agents, may provide some of the first indications of a biological response to climate change.

2 Control of plant water losses

2.1 Drivers of plant water use and what may change with climate change

It is well known that the water moves along the soil-plant-atmosphere continuum along gradients of water pressure. Under fully irrigated conditions, transpiration is driven by radiation and by the evaporative demand. Evidence in groundnut (Ratnakumar et al. 2009), pearl millet (Kholová et al. 2010a, 2010b), and wheat (Fischer 1979) indicate that lower vegetative rates of water use leave more water available for grain filling. High vapor pressure deficit conditions imposes high plant-atmosphere pressure gradients and drives water out of the leaves at a faster rate, leading to more rapid depletion of the soil moisture, especially when water is available and when plants have no "incentive" to limit water losses. So, understanding/identifying possible control of these losses is important, especially for areas where the vapor pressure deficit is high.

Many models have been used to predict changes in climate, and all agree that temperature will increase from 2°C to 4°C over the next 100 years, with only the magnitude of the temperature increase varying across models (Christensen et al. 2007). While temperature is expected to increase, models also point to increasing humidity (Peterson et al. 1995; Liu and Zeng 2004), which is also reported as the "pan evaporation paradox". Reports show indeed that the pan evaporation decreased over time in most of 40 Australian sites spread all over the country, and the decrease in pan evaporation was driven by decreased solar radiation and additionally by reduced wind speed (Roderick et al. 2007). Surprisingly, there has been little attempt to assess whether the vapor pressure deficit had changed in past recent climate. Szilagyi and colleagues (2001) have reported no statistical change in VPD in the USA for the period 1948 to 1996. While this appears contradictory with the increase in temperature and the reported increases in evapotranspiration (Szilagyi et al. 2001; Golubev et al. 2001), the paradox could be reconciled by the fact that dew point temperatures have increased (Gaffen and Ross 1999; Robinson 2000). This is indeed further explained in Roderick and Farquhar (2002), building on previous report that while temperature has been increasing by about 0.15°C decade⁻¹ in the past 50 years (Folland et al. 2001), the minimum temperature has increased substantially more than maximum temperature, i.e., over 0.20°C decade⁻¹. A more recent review of pan evaporation data indicates, in fact, that vapor pressure deficit,



wind speed, and solar radiation are major players in explaining the reported decreases in pan evaporation (Fu et al. 2009), but the trends are specific to different regions, in particular, whether the regions are water-limited or not. So, it is not clear whether the expected increases in temperature will be accompanied with a similar increase in vapor pressure deficit, as it may be location-specific, and also because there is still debate on the method to accurately measure pan evaporation (Szilagyi and Jozsa 2008).

Yet, the fact is that the vapor pressure deficit is high in the semi-arid tropics, which receive a particular focus of this review. So, we used the reported 0.001% to 0.03% decreases per annum in pan evaporation by Roderick et al. (2007), to estimate possible vapor pressure deficit scenarios and their magnitude in future climate and compare to current context. Figure 1 shows that VPD is currently high in the semi-arid environments. It shows also that the vapor pressure deficit may not increase with a 3°C temperature increase and a 10% relative humidity percentage increase over the next 100 years. This is, in part, explained by temperature being in the exponential term in the calculation of vapor pressure deficit (Prenger and Ling 2000). Vapor pressure deficit would slightly increase if the increase in relative humidity was limited to 3% over the next 100 years. In any case, Fig. 1 illustrates well that, should any increase or decrease occur, the magnitude of these changes would be small in comparison to the current values, especially where these values are high. Therefore, understanding how plants regulate water losses under high vapor pressure deficit has contemporary relevance. An initial approach could therefore be to tackle the control of plant water loss under wellwatered conditions. Part of this is to better understand to the

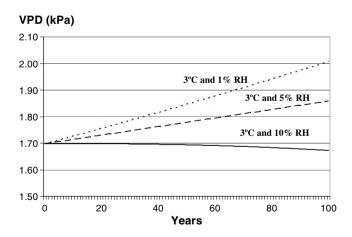


Fig. 1 Predicted vapor pressure deficit (VPD) increase over a 100-year period, starting with a baseline relative humidity (RH) of 45% and an average temperature of 25°C, and assuming three different scenarios: (1) a 3°C degree and a 1% RH increase over 100 years (*small dash*); (2) a 3°C degree and a 5% RH increase over 100 years (*large dash*); (3) a 3°C degree and a 10% RH increase over 100 years (*continuous line*)

hydraulic control of water movements at the soil-root and at the leaf-atmosphere interface.

2.2 Regulation of stomatal opening

Many Mediterranean and semi-arid zone crops face terminal drought stress during the reproductive phase as a consequence of diminishing rainfall or plant available water and rising temperatures. In such cases, what is usually called "drought tolerance" could be, in part, the consequence of constitutive traits that affect how soil water is used when it is non-limiting to plant transpiration. Therefore, a key to identifying germplasm with superior adaptation to limited water is to better understand the control of leaf water losses. Recent data in pearl millet (Kholová et al. 2010a) and groundnut (Vadez et al. 2007; Bhatnagar-Mathur et al. 2007) shows that genotypes with lower rates of water use under well-watered conditions can sustain transpiration for longer periods, with important consequences on later responses to water deficit. Such type of behavior, i.e., water-sparing by the shoot in the vegetative phase when the soil is wet, should make more water available for water uptake by roots at key stages like the grain-filling period. At similar leaf area, lower leaf water conductance will reduce water losses. However, there is a trade-off here: low vegetative water use related to lower conductance would lead to reduced photosynthetic activity and growth (Farquhar and Sharkey 1982). Thus, while this water-sparing will be beneficial where crops grow on stored soil water, it can lead to lower yields where crops grow on current rainfall in a short rainy season (Turner and Nicolas 1998; Rebetzke et al. 2002; Richards et al. 2007).

2.3 Sensitivity of stomata to vapor pressure deficit to save water in the soil profile

Maintaining high photosynthetic activity when the vapor pressure deficit is high would obviously favor biomass accumulation, albeit at a high water cost, since water use efficiency is inversely related to vapor pressure deficit (see below). Therefore, genotypes capable of transpiring less at high vapor pressure deficit would save water, at the cost of a lower carbon accumulation potential. However, over the long-term, a parsimonious water-use strategy may increase mean yield if water is limited. This hypothesis is supported by modeling results in sorghum showing that imposing a maximum transpiration rate per day saves water, increases the transpiration efficiency, and leads to a yield benefit in most years (Sinclair et al. 2005). In drought-tolerant soybean there is evidence for physiological responses to water stress: at vapor pressure deficits above 2.0 kPa transpiration rates are flat or increase at relatively lower rates (Sinclair et al. 2008). This trait limits soil moisture use



at high vapor pressure deficit when carbon fixation has a high water cost, leaving more soil water available for subsequent grain filling. Similar trends have been reported in semi-arid crops, such as pearl millet at vapor pressure deficit >2.5 kPa (Kholová et al. 2010b) and groundnut (Devi et al. 2010). Work is ongoing to test similar responses in chickpea. In pearl millet, this adaptive physiology has been tagged with quantitative trait loci (Kholová et al. 2010b). Genotypes containing the quantitative trait loci slowed their transpiration rate at high vapor pressure deficit, whereas, in those without the quantitative trait loci, the rate of transpiration responded linearly to increases in vapor pressure deficit above 2.0 kPa.

2.4 Aquaporins as a possible "switch" to control water

Another possibility for regulating water flow at the root level is to use aquaporins to modulate water conductance in the root. Work by Steudle and colleagues (Steudle and Henzler 1995; Steudle and Frensch 1996; Steudle 2000, 2001) indicate that plants with a high flow of water through the symplast (e.g., barley) have lower conductance than plants with high apoplastic water fluxes (e.g., maize). Water transport through the symplastic pathways require aquaporins as membrane transporters to act as water channels. Aquaporins have been shown to be under tight genetic regulation, with differences in expression during the course of the day and related changes in root hydraulic conductance (Beaudette et al. 2007; Parent et al. 2009). Absissic acid has a role in the control of root conductance (Thompson et al. 2007) and has been shown to regulate the expression of aquaporins (Parent et al. 2009; Beaudette et al. 2007). It appears also that the regulation of aquaporins can also take place at the post-transcriptional level. It has indeed been shown that the gating of aquaporins, by mechanisms of phosphorylation/dephosphorylation, could be a quick way of activating-deactivating them (Törnroth-Horsefield et al. 2006). Clearly, aquaporins play an important role in regulating plant water flow by modulating the hydraulic conductance of roots (Ehlert et al. 2009; Parent et al. 2009) and leaves (Sadok and Sinclair 2010). Understanding the interaction between aquaporins and absissic acid in regulating root hydraulic conductance and the rate of plant water use may be an important research priority in the adaptation of crops to water limitations expected under climate change.

2.5 Water use efficiency

As societies develop, the use of water for non-agricultural purposes increases. So, the future water availability scenario points to a decreasing amount of water availability for agriculture. Clearly, in combination with climate change, it will be essential to maximize water use efficiency, i.e., the amount of crop per drop. Water use efficiency (Tanner and Sinclair 1983) is inversely related to vapor pressure deficit (Bierhuisen and Slatyer 1965):

$$Y/T = k(/e^* - e) \tag{1}$$

Where Y represents biomass or grain yield, T is transpiration, e is the vapor pressure in the atmosphere, and e^* is the saturated vapor pressure (the term e^* -e represents the vapor pressure deficit), and k is a constant specific to species. As discussed previously, high vapor pressure deficit conditions leads to lower level of water productivity, following Eq. 1 above.

This equation stipulates that water use efficiency of a crop depends on vapor pressure deficit, except for a constant k that is crop-specific. Steduto et al. (2007) elaborates that only C4 and C3 plants would have differences in the k constant and not between species within each of the C3 or C4 group. However, it does not impede the ratio of biomass to transpirational losses to vary between genotypes (Sinclair and Muchow 2001). Steduto et al. 2007 indeed agree with a growing number of experimental data showing intra- and interspecific differences in water use efficiency in several crops (Bhatnagar-Mathur et al. 2007; Krishnamurthy et al. 2007; Condon et al. 2004; Rebetzke et al. 2002). Steduto et al. (2007) attribute the differences in water use efficiency with genotypic variation in the metabolic costs of respiration. So, while there have been no studies reporting differences in the k factor in any plant species, there are reports of differences in water use efficiency, i.e., the ratio of biomass to water use, across crops. For water-limited environments, whether higher water use efficiency can lead to higher yields in specific environment/crops is still a major question mark. In groundnut, higher water use efficiency leads to higher yield under intermittent stress conditions (Wright et al. 1994; Ratnakumar et al. 2009), but more work is needed in other legume crops. In any case, the definition of water use efficiency by Bierhuisen and Slatyer (1965) indicates it will decrease at a rate that is proportional to the vapor pressure deficit increase. For climate change conditions, it will be important to assess whether water use efficiency follows a similar decline with vapor pressure deficit increase in all genotypes. Preliminary data on water use efficiency in groundnut and pearl millet genotypes, measured at different vapor pressure deficit level ranging between 0.7 and 3.2 kPa using controlled environment growth chambers, indicate that genotypes have a different rate of decrease in water use efficiency upon increasing vapor pressure deficit (Vadez et al. unpublished; Kholova et al. unpublished). Clearly, screening for possible identification of germplasm capable of maintaining high levels of water use efficiency under high vapor pressure deficit is needed.

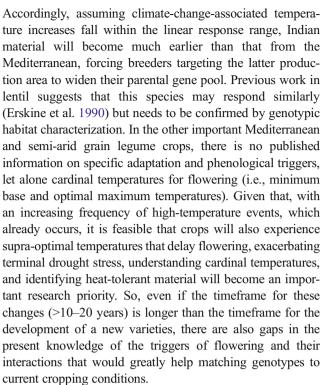


3 Growth and development processes

3.1 Matching phenology to growing season

Arguably, the most important adaptive criterion in annual crops is appropriate phenology that minimizes exposure to climatic stresses and maximizes productivity in target environments. Given that most Mediterranean and semiarid legume crops are indeterminate and therefore capable of continuing vegetative growth after the onset of reproduction, the key phenological stage is the onset of flowering, regulated by responses to day length, ambient, and low temperature (i.e., vernalization; Nelson et al. 2010). Photothermal modeling suggests that tropical and sub-tropical crops tend to be vernalization unresponsive short day plants, while Mediterranean and temperate crops are more likely to be vernalization-responsive long-day plants (Roberts and Summerfield 1987; Summerfield and Roberts 1987). In agricultural ecosystems that combine moderate winter temperatures with strong terminal drought (i.e., Mediterranean-type climates in southern Australia or the south Asian post-rainy season, stored soil moisture winter cropping system), the vernalization response has been selected against, having been eliminated in chickpea (Abbo et al. 2002; Summerfield et al. 1989) and narrow leaf lupin (Landers 1995). Conversely, legume crops such as faba bean and pea retain their vernalization response (Ellis et al. 1988; Trevino and Murray 1975), as do a range of Medicago species (Liu 2007). Vernalization notwithstanding, progress to flowering is a positive linear function of average temperature from a critical minimum base to an upper optimum, for photoperiodinsensitive plants at all-day lengths and for photoperiodsensitive plants at a given day length (Summerfield and Roberts 1988).

Phenological changes resulting from the anticipated 2–4°C mean temperature increase associated with climate change depend on the relative importance of the environmental triggers outlined above. Phenology will not change in those genotypes regulated largely by photoperiod, will come earlier in ambient temperature-sensitive types, and be delayed in those responding to vernalization. Among the food legume crops such as chickpea or lentils, our understanding of the role of these environmental triggers in specific adaptation to different habitat types is very poor, and as a result, it is difficult to predict where and by how much crop phenology is likely to be affected. Recent work in chickpea has demonstrated that temperature sensitivity is strongly correlated to mean vegetative phase temperatures at the habitat of origin, increasing from winter- to spring-sown Mediterranean genotypes, to Northern India, and finally Central and Southern India (Berger et al. 2011). Among the relatively temperatureinsensitive Mediterranean germplasm, there was a strong compensating relationship with day length response.



Responses to environmental triggers notwithstanding, the length of the growing period in Mediterranean and stored soil moisture environments are likely to be reduced as rising temperatures decrease plant available water as result of increased evapotranspiration. Simulation modeling indicates that the length of the growing period may decreased by up to 20% in some African regions under climate change because of rising temperatures (Thornton et al. 2006) and the delay in reliable opening rains (Tadross et al. 2007). Reducing the cropping cycle leads to a substantial decrease in the magnitude of light capture by the crop canopy, and simulation modeling indicates that this could lead to a substantial yield decline. Increasing the radiation use efficiency to increase the productivity during the shorter growth period could be considered as a compensatory mechanism and has been demonstrated in rice (Zhang et al. 2009). Increasing, early vigor is another option that may compensate for the reduced growing time (Lopez-Castaneda et al. 1995; Turner and Nicolas 1998). However, in nutrient-limited environments where plants need a long cropping cycle to accumulate sufficient nutrients, as in the case of low P soils (Nord and Lynch 2009, 2008), it may not be possible to compensate for the reduced growing season.

3.2 The effects of high temperature and water deficit

High temperature and water deficit decrease net photosynthesis during the period of the constraint, resulting in a reduction of plant growth rate. Final seed number and final



seed weight depend on plant growth rate during the flowering period and the seed filling period, respectively (Guilioni et al. 2003; Pellissier et al. 2007). Thus, high temperature and water deficit indirectly affect seed number and seed weight. Moreover, severe heat stress can cause abortion of flowers, resulting in direct reduction of seed number (Guilioni et al. 1997). However, the indeterminate growth pattern of most legumes provides plasticity to environmental stresses by allowing the development of additional flowers and then seeds under favorable growing conditions.

The temperature during seed filling may influence N partitioning. For example, lowering temperature from 23°C to 13°C with maintained radiation results in an increase in C assimilate availability allowing new vegetative sinks to grow. The increase in vegetative growth seems to attract a part of the N available at the expense of filling seeds (Larmure et al. 2005). On the other side, increasing temperature above 23°C results in a decrease in the rate of N remobilization from vegetative parts to growing seeds (Pellissier et al. 2007; Ito et al. 2009). Eventually, temperature variations can also affect seed N concentration, one of the main criteria determining the quality of grain legume.

Legume plants have the ability to fix atmospheric N₂ through symbiosis with soil bacteria (Rhizobia) hosted in specific root organs called "nodules". Nitrogen nutrition is often sub-optimal and leads to unstable and low yields. Indeed, symbiotic N₂ fixation is highly sensitive to environmental stresses (Sprent et al. 1988), especially to temperature, water, salinity, sodicity, acidity, and nutrient disorders (Chalk et al. 2010; Hungria and Vargas 2000; Jayasundara et al. 1998). As such, climate change may affect symbiotic fixation either directly by impairing Rhizobia survival, Rhizobia competitiveness, nodule formation, growth, or activity, or indirectly by modifying carbon supply to nodules. Still, effects of environmental constraints on those parameters largely remain to be precisely characterized and quantify, also considering the duration, timing, and severity of stress (Chalk et al. 2010), and simulation modeling to predict symbiotic nitrogen fixation under different conditions would be quite useful (Liu et al. 2010). As a general rule, severe stresses inhibit both legume dry matter accumulation and the proportional dependence on symbiotic N fixation as a source of N. The symbiosis is resilient to low to moderate stress, but there may still be a penalty on legume dry matter (Chalk et al. 2010). Moreover, nodules compete for carbon use with the roots (Voisin et al. 2003). As such, nodulation can limit root growth. The restricted root development of some legume species (Hamblin and Tennant 1987) may limit water and nutrient uptake, especially at late growth stages when environmental stresses are frequent.

3.3 The effect of heat waves

Climate change is expected to raise the frequency of extremes of cold and heat in different parts of the world (Christensen et al. 2007; Hennessey et al. 2008). Yet, heat waves are common, and current characteristic of the semi-arid tropics and developing cultivars to withstand supra-optimal temperatures is important. It is well known that plant's reproduction is sensitive to heat stress (Prasad et al. 2000, 2002, 2006). Therefore, it will be important to identify genotypes that are capable of setting seeds at supra-optimal temperatures. In doing so, care should be taken with the experimental approach as simply delaying the date of planting to ensure that reproductive development occurs at high temperatures will also affect the radiation received by the crop. To reliably screen for the ability to set seed at high temperatures, controlled environment conditions will be required. Finally, considering the interaction of heat stress with water stress will be critical in semi-arid regions. There are indeed predictions of yield decrease in soybean in future scenarios, which are due to both moisture and heat stress (Carbone et al. 2003).

3.4 The compensating effect of CO₂

High intrinsic water use efficiency, i.e., the ratio of photosynthetic and transpiration rates at the leaf level, is achieved by having a low CO₂ concentration in the substomatal chamber (Condon et al. 2002). A high photosynthetic rate would contribute to that by driving down the CO₂ concentration in the sub-stomatal chamber. Increasing CO₂ concentrations in the atmosphere would maintain optimal CO₂ concentrations in the sub-stomatal chamber at lower level of stomata opening, resulting in lower rates of transpiration saving water. Therefore, we can expect that the higher CO₂ conditions brought about by climate change will have a beneficial effect on the overall plant water balance and productivity, as has been show previously (Muchow and Sinclair 1991; Serraj 2003). Reduced stomatal conductance in a higher CO2 environment will maintain plant water relations, but may have implications for heat stress as leaf temperature rises with reduced transpiration.

4 Integrating multiple constraints of climate change using models

4.1 The need to approach drought "dynamically"

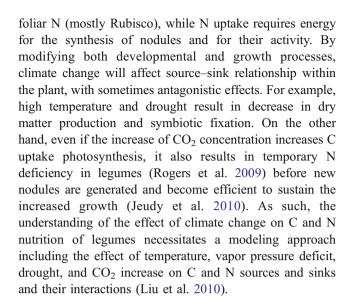
Controlling leaf water losses and maximizing water capture from the soil profile are two critical ways for plants to adapt to conditions where water is limited, leaving water available for critical plant development stages. Indeed, sufficient amounts of water at key times during the plant cycle may



be more important than availability across the whole cycle (Boote et al. 1982; Meisner and Karnok 1992; Ratnakumar et al. 2009). As seen above, current and climate change conditions will make the control of water use more difficult and therefore the role of roots in water capture will be increasingly important. However, it is difficult to separate leave's control of water losses from root's maximization of water capture. Shoots are indeed the key driver of water losses (leaf area, conductance, pattern of canopy development) and would directly interact with how much/when root would uptake water. Therefore, it is important to record dynamic data on water uptake by roots, how it interacts with how shoot "manage" water losses, and how the combination of both shoot and root traits interact with the environment, rather than static data on roots, such as biomass, root length density, etc., as outlined below. Despite a substantial number of studies on roots in different crops, most of these studies assessed roots in a very "static" manner, i.e., destructive samplings at one or several points in time, giving virtually no information on the detailed "dynamics" of root functionality and on water per se. As suggested by other authors (McIntyre et al. 1995; Dardanelli et al. 1997), water uptake should be the primary focus of root research. Then, water uptake should be assessed in vivo and repeatedly in plants that are adequately watered and are exposed to stress in conditions that mimic field conditions, particularly in relation to soil depths and soil volume per plant. In a previous review (Vadez et al. 2008) and recently published data (Ratnakumar et al. 2009), we have advocated that water uptake by roots should be measured rather than assessing morphological rooting traits, and we have developed a large lysimetric facility to cater for this need (http://www.icrisat.org/bt-rootresearch.htm). This methodological approach should be complemented by a comprehensive study on how roots and shoots capture and regulate water loss in a way that maximizes and matches plant productivity to available water, for example, by having parallel measurement of canopy development/size/conductance (through infrared and visible imaging) and of water extraction dynamics. This would lead to a better integration of different but interactive traits (control of water losses/maximization of water capture) in their role in the plant's adaptation to water limitation, by having a better understanding of the dynamics of plant water use under both well-watered conditions and upon exposure to water deficits. This, in turn, will be crucial to progress towards the identification of genotypes that can match water requirement and availability with climate change.

4.2 Ecophysiological model to look at the climate change affected C/N balance

Strong interactions exist between C and N metabolisms in legume plants. For example, photosynthesis depends upon



4.3 Simulation modeling to predict crop response to climate change regarding water use

The shortening of the cropping period and the quicker water exploitation from the soil profile due to higher vapor pressure deficit and the temperature-related differences in the canopy development will have antagonistic effects on the overall water balance of the soil profile. Also, as seen above, understanding how the capture of water by the roots matches the water requirement for plant transpiration will require an increased investment in research investigating how essential physiological processes at the organ or cellular level interact with the environment. For example, Reymond et al. (2003) have shown that the process of leaf expansion in maize show genotype-by-vapor pressure deficit or genotype-by-soil moisture interactions, whereby phenotyping is made for a response of a process (leaf expansion) to an environment rather than a measure of the process itself.

Obviously, the framework of processes taking place in the development of a plant is complex and tools to integrate these into a production function will be increasingly needed to assist the search of processes that can make a difference in the productivity of a crop under climate change. As each crop differs in sensitivity to the environment depending on the stage of growth, simulation modeling can consider the timing of each climatic factor at each stage and this is critical for any impact analysis. A comprehensive simulation model which takes into consideration the dynamics of cropsoil-weather interactions and capture the crop physiological principles would be able to explore cropping systems across a range of seasons, soil types, and rainfall zones under various climate change scenarios. Crop-soil models have been shown to be effective tools in extrapolating research findings over time, soil types, and climatic regions. There are clear and



outstanding evidence of the critical role that modeling can play in guiding breeding choices or guiding trait identifications (e.g., Soltani et al. 2000; Sinclair and Muchow 2001; Sinclair et al. 2010). Another example is the Agricultural Production Systems Simulator (Keating et al. 2003) which covers several crop including grain legumes (Carberry et al. 1996; Carberry et al. 2001; Farre et al. 2003; Robertson et al. 2002).

5 Climate variability and distribution/management of insect pests and diseases

5.1 Impact of climate change on geographical distribution of insect pests and diseases

Low temperatures are often more important than high temperatures in determining global geographical distribution of insect pests and diseases (Hill 1987). Therefore, for species which are currently limited by low temperature, increasing temperatures may result in a greater ability to overwinter at higher latitudes and may increase a pest's chances of extending its range (EPA 1989; Hill and Dymock 1989). Changes in the distribution of insect pests and diseases will be greatly influenced by changes in the range of host crops because of distribution of a pest is also dependent on the availability of a host. However, whether or not a pest would move with a crop into a new area would depend on other environmental conditions such as the presence of overwintering sites, soil type, and moisture (EPA 1989), e.g., populations of the pod borers, Helicoverpa armigera and Maruca vitrata might move to the temperate regions and attain higher densities in the tropics, leading to greater damage in food legumes and other crops (Sharma 2005, 2010). For all the pest species, higher temperatures below the species' upper lethal limit could result in faster development rates and therefore more rapid increase of pest populations as the time to reproductive maturity is reduced. In addition to the direct effects of temperature changes on development rates, increases in food quality as a result of plant stress may result in dramatic increases in the development rate of pest populations (White 1984). Pest outbreaks are more likely to occur with stressed plants because, under such circumstances, the plants defensive system is compromised and the resistance to pest infestation is lowered (Rhoades 1985)

5.2 Effect of climate change on expression of resistance to insect pests

Increases in global temperature, atmospheric CO₂, and the length of the dry season are all likely to have ramifications for plant/herbivore interactions in the tropics (Coley and

Markham 1998). Problems with new insect pests and diseases will occur if climatic changes favor of nonresistant crops or cultivars. The introduction of new crops and cultivars to take advantage of the new environmental conditions is one of the adaptive methods suggested as a possible response to climatic changes (Parry and Carter 1989). In the enriched carbon dioxide (CO₂) atmosphere expected in the next century, many species of herbivorous insects will confront less nutritious host plants that will induce both lengthened larval developmental times and greater mortality (Coviella and Trumble 1999). Increased CO₂ may also cause a slight decrease in nitrogen-based defenses (e.g., alkaloids) and a slight increase in carbon-based defenses (e.g., tannins). Lower foliar nitrogen due to CO2 causes an increase in food consumption by the herbivores up to 40%, and unusually severe drought appears to cause herbivore populations to explode. Resistance to sorghum midge breaks down under high humidity and moderate temperatures in Kenya (Sharma et al. 1999). There are indications that stem rot (Sclerotium rolfsii) resistance in groundnut is temperature-dependent (Pande et al. 1994).

5.3 Effect of climate change on efficacy of transgenic plants and cost of pest management

There is a big question mark on the stability of Bt genes in transgenic plants, and the possibilities for the breakdown of resistance are real. This scenario is likely to be influenced by climate change. Higher temperatures and prolonged drought lead to increased susceptibility of transgenic cotton to bollworms (Sharma and Ortiz 2000; Sharma et al. 2004). It is therefore important to understand the effects of climate change on the efficacy of transgenic plants in pest management.

With the current trends in global warming and climate change, it is likely that most pests will have a cosmopolitan range wherever the climate is favorable and the hosts are available. Prediction of such changes, and range and diversity in pests niches should help develop better control measures, as well as adapt IPM strategies to minimize pest incidence. There is a need for a greater understanding of the effect of climate change on the efficacy of synthetic insecticides, their persistence in the environment, and development of resistance in pest populations to the pesticides.

5.4 Effect of global warming on the activity and abundance of natural enemies

Relationships between pests and their natural enemies will change as a result of global warming, resulting in both increases and decreases in the status of individual pest species. Quantifying the effect of climate change on the activity and effectiveness of natural enemies will be a major



concern in future pest management programs. The majority of insects are benign to agro-ecosystems, and there is much evidence to suggest that this is due to population control through interspecific interactions among pests and their natural enemies—pathogens, parasites, and predators. Changes in interspecific interactions could also alter the effectiveness of natural enemies (Hill and Dymock 1989). Aphid abundance will be enhanced by increase in CO₂ and temperature. Parasitism rates will remain unchanged in elevated CO₂. Changes to higher temperatures up to 25°C could enhance the natural control of aphids by coccinellids in wheat (Freier and Triltsch 1996).

5.5 Changing scenario of diseases/pathogens

Climate change will affect plant pathosystems at various levels viz. from genes to populations and from ecosystem to distributional ranges, from host vigor to susceptibility, and from pathogen virulence to infection rates. Climate change is likely to have a profound effect on geographical distribution of host and pathogens, changes in the physiology of host—pathogen interactions, changes in the rate of development of the pathogens, e.g., increased over summering and overwintering of pathogens, increased transmission and dispersal of pathogens, and emergence of new diseases.

In the tropics and sub-tropics, with prevailing high temperatures, crops are already growing at a threshold. Under elevated CO₂ levels, the morpho-physiology of the crop plants is significantly influenced. Elevated CO₂ and associated climate change have the potential to accelerate plant pathogen evolution, which may, in turn, affect virulence. Chakraborty and Datta (2003) reported loss of aggressiveness of *Colletotrichum gloeosporioides* on *Stylosanthes scabra* over 25 infection cycles under elevated CO₂ conditions. On the contrary, pathogen fecundity increased due to altered canopy environment. The reason attributed was to the enhanced canopy growth that resulted in a conducive microclimate for pathogen's multiplication. McElrone et al. (2005) found that exponential growth rates of *Phyllosticta minima* were 17% greater under elevated CO₂.

Recent surveys and reports from SAT regions indicated that dry root rot (*Rhizoctonia bataticola*) in chickpea and charcoal rot (*Macrophomina phaseolina*) in sorghum increased many folds in last 2–3 years due to high temperature and prolonged moisture stress that leads to drought at the flowering and reproductive growth stages (Sharma et al. 2010). Similarly, prolonged moisture may create a new scenario of potential diseases in SAT crops, such as anthracnose, collar rot, wet root rot, and stunt diseases in chickpea; *Phytophthora* blight and *Alternaria* blight in pigeonpea; leaf spots and rusts in groundnut; blast and rust in pearl millet; and leaf blight and grain mold complex in sorghum. Preliminary analysis of weather

indicated that outbreak of *Phytophthora* blight of pigeonpea (*Phythophthora drechsleri* f. sp. *cajani*) in SAT regions in last 5 years may be attributed to high intermittent rain (>350 mm in 6–7 days) in July–August (Pande and Sharma 2009).

Extensive research is lacking in this domain to develop adaptation and mitigation strategies for sustained food security. Efforts are needed to underway research across laboratories to forecast the changing scenarios of pathogens and diseases of SAT crops under variable climatic conditions through simulation modeling and targeted surveys. Studies are also need to be initiated to understand behavior of the vectors of pathogens from the point of view epidemic development as well as biosecurity.

6 Conclusions

As seen in this review, the challenges related the changes in climate will be various. Many of them will in fact exacerbate current constraints, like water deficits or heat. Therefore, reinforcing current work on drought by including the dimensions of the physical environment that will prevail under climate change is important, such as a possible increase in the evaporative demand, or temperature-led changes in phenological cycle. New methods are needed to evaluate how plants respond currently to water deficit to better understand how they will respond to climate change as an added layer of complexity. Many disciplines are likely to be involved, in particular, plant physiology, crop simulation modeling, GIS, and breeding. The potential of exploiting genetic diversity to identify new traits suiting crops to a new environment will be critical. Simulation modeling will be a must to help tackle the complexity of having other dimensions overlapping the already fairly complex issue of adapting grain legumes to the current climate conditions and variability. Changes in the climate variability and increase in temperature will modify the pest and disease distribution and how these need to be managed, having consequences on the economics of pest control measures and on the economic thresholds. In particular, sensitivity to the environment of host plant resistance, biological control, synthetic insecticides, spinosads and avermectins produced by fungi, nuclear polyhedrosis viruses, and Bt toxins may render many of these control tactics to be relatively less effective. Therefore, there is a need to adapt appropriate strategies for pest management in food legumes that will be effective under climate change.

Acknowledgment The senior author is thankful to the organizing committee of the IFLRC-AEP conference (Antalya, Turkey, 25–30 April 2010) for the invitation to organize a workshop at the conference on these issues, to Dr. Fred Stoddard and Kevin McPhee for chairing that workshop, and to peer reviewers for critical comments on the manuscript.



References

- Abbo S, Lev-Yadun S, Galwey N (2002) Vernalization response of wild chickpea. New Phytol 154:695-701
- Environment Protection Agency (EPA). (1989) The potential Effects of Global Climate Change on the United States. Vol 2: National Studies. Review of the Report to Congress, US Environmental Protection Agency, Washington DC, 261 pp.
- Battisti DS, Naylor RL (2009) Historical warnings of future food insecurity with unprecedented seasonal heat. Sci 323:240-244
- Beaudette PC, Chlup M, Yee J, Nell Emery RJ (2007) Relationships of root conductivity and aquaporin gene expression in *Pisum sativum*: Diurnal patterns and the response to HgCl₂ and ABA. J Exp Bot 58:1291–1300
- Berger JD, Milroy SP, Turner NC, Siddique KHM, Imtiaz M, Malhotra RS (2011) Chickpea evolution has selected for contrasting phenological mechanisms among different habitats. Euphyt. (submitted)
- Bhatnagar-Mathur P, Devi J, Lavanya M, Reddy DS, Vadez V, Serraj R, Yamaguchi-Shinozaki K, Sharma KK (2007) Stress-inducible expression of At DREB1A in transgenic peanut (Arachis hypogaea L.) increases transpiration efficiency under water-limiting conditions. Pl Cell Rep 26:2071–2082
- Bierhuisen JF, Slatyer RO (1965) Effect of atmospheric concentration of water vapor and CO₂ in determining transpiration photosynthesis relationships of cotton leaves. Agric Meteorol 2:259–270
- Boote KJ, Stansell JR, Schubert AM, Stone JF (1982) Irrigation, Water use, and Water relations. 164—205 In H.E. Pattee and C.T. Young (eds.). Peanut Science and Technology. Am. Peanut Res. Educ. Soc. Yoakum, TX.
- Carberry PS, McCown RL, Muchow RC, Dimes JP, Probert ME, Dalgliesh NP (1996) Simulation of a legume ley farming system in northern Australia using the Agricultural Production Systems Simulator. Aust J Exp Ag 36:1037–1048
- Carberry PS, Ranganathan R, Reddy LJ, Chauhan YS, Robertson MJ (2001) Predicting growth and development of pigeonpea: flowering response to photoperiod. Field Crop Res 69:151–162
- Carbone JG, Kiechle W, Locke C, Mearns LO, McDaniel L, Downton MW (2003) Response of soybean and sorghum to varying spatial scales of climate change scenarios in the southeastern United States. Clim Change 60:73–98
- Chakraborty S, Datta S (2003) How will plant pathogens adapt to host plant resistance at elevated CO₂ under a changing climate? New Phytol 159:733–742
- Chalk PM, Alves BJR, Boddey RM, Urquiaga S (2010) Integrated effects of abiotic stresses on inoculant performance, legume growth and symbiotic dependence estimated by ¹⁵N dilution. Plant Soil 328:1–16
- Christensen JH, Hewitson B, Busuioc A, Chen A, Gao X, Held R, Jones R, Kolli RK, Kwon WK, Laprise R, Magana Rueda V, Mearns L, Menendez CG, Räisänen J, Rinke A, Sarr A, Whetton P, Arritt R, Benestad R, Beniston M, Bromwich D, Caya D, Comiso J, de Elia R, Dethloff K et al (2007) Regional climate projections, Climate Change 2007. The Physical Science Basis. Contribution of Working group I to the Fourth Assessment Report of the Intergovernmental Panel on Climate Change, University Press, Cambridge, Chapter 11, 847–940
- Coley PD, Markham A (1998) Possible effects of climate change on plant/herbivore interactions in moist tropical forests. Clim Change 39:455–472
- Condon AG, Richards RA, Rebetzke GJ, Farquhar GD (2002) Improving Intrinsic Water-Use Efficiency and Crop Yield. Crop Sci 42:122–131
- Condon AG, Richards RA, Rebetzke GJ, Farquhar GD (2004) Breeding for high water-use efficiency. J Exp Bot 55:2447–2460

- Cooper P, Rao KPC, Singh P, Dimes J, Traore PS, Rao K, Dixit P, Twomlow SJ (2009) Farming with current and future climate risk: Advancing an "Hypothesis of hope" for rainfed agriculture in the semi-arid tropics. Journal of SAT Agriculture Research #7
- Coviella CE, Trumble JT (1999) Effects of elevated atmospheric carbon dioxide on insect-plant interactions. Conserv Biol 13:700–712
- Dardanelli JL, Bachmeier OA, Sereno R, Gil R (1997) Rooting depth and soil water extraction patterns of different crops in a silty loam haplustoll. Field Crops Res 54:29–38
- Devi JM, Sinclair TR, Vadez V (2010) Genotypic variation in peanut (Arachis hypogaea L.) for transpiration sensitivity to atmospheric vapor pressure deficit. Crop Sci 50:191–196
- Ehlert C, Maurel C, Tardieu F, Simonneau T (2009) Aquaporin-mediated reduction in maize root hydraulic conductivity impacts cell turgor and leaf elongation even without changing transpiration. Plant Phys 150:1093–1104
- Ellis RH, Summerfield RJ, Roberts EH (1988) Effects of temperature, photoperiod and seed vernalization on flowering in Faba Bean (Vicia faba). Ann Bot 61:17–27
- Erskine W., Ellis R.H., Summerfield R.J., Roberts E.H., Hussain A. (1990) Characterization of responses to temperature and photoperiod for time to flowering in a World Lentil Collection. T. A.G. 80, 193–199.
- Farquhar GD, Sharkey TD (1982) Stomatal conductance and photosynthesis. Annu Rev Plant Physiol 33:317–345
- Farre I., Robertson M.J., Asseng S., French R.J., Dracup M. (2003) Variability in lupin yield due to climate in Western Australia. Solutions for a better environment: Proceedings of the 11th Australian Agronomy Conference, Geelong, Victoria, Australia, 2–6 February 2003, 0–4.
- Fedoroff NV, Battisti DS, Beachy RN, Cooper PJM, Fischhoff DA, Hodges CN, Knauf VC, Lobell D, Mazur BJ, Molden D, Reynolds MP, Ronald PC, Rosegrant MW, Sanchez PA, Vonshak A, Zhu JK (2010) Radically rethinking agriculture for the 21st century. Sci 327:833–834
- Fischer RA (1979) Growth and water limitation to dryland wheat yield in Australia—physiological framework. J Aust Inst Agric Sci 45:83–94
- Folland CK, Karl TR, Christy RA, Clarke RA, Gruza GV, Jouzel J, Mann ME, Oerlemans J, Salinger MJ, Wang S-W (2001) Observed climate variability and change. In: Houghton JT, Ding Y, Griggs DJ, Nouger M, van der Linden PJ, Dai X, Maskell K, Johnson CA (eds) Climate change 2001: the scientific basis. Cambridge University Press, Cambridge, pp 99–181
- Freier B, Triltsch H (1996) Climate chamber experiments and computer simulations on the influence of increasing temperature on wheat-aphid-predator interactions. Aspects of Applied Biology 45:293–298
- Fu G, Charles SP, Yu JG (2009) A critical overview of pan evaporation trends over the last 50 years Climatic Change 97:193–214
- Gaffen DJ, Ross RJ (1999) Climatology and trends of U.S. surface humidity and temperature. J Climate 12:811–828
- Golubev VS, Lawrimore JH, Groisman PY, Speranskaya NA, Zhuravin SA, Menne MJ, Peterson TC, Malone RW (2001) Evaporation changes over the contiguous United States and the former USSR: a reassessment. Geophys Res Lett 28:2665–2668
- Guilioni L, Wéry J, Tardieu F (1997) Heat stress-induced abortion of buds and flowers in pea: is sensitivity linked to organ age or to relations between reproductive organs? Ann Bot 80:159–168
- Guilioni L, Wéry J, Lecoeur J (2003) High temperature and water deficit may reduce seed number in field pea purely by decreasing plant growth rate. Funct Plant Biol 30:1151–1164
- Hamblin A, Tennant D (1987) Root length and water uptake in cereals and grain legumes: how well are they correlated? Aut J Ag Res 38:513–527



- Hennessey K, Fawcett R, Kirono D, Mpelasoka F, Jones D, Bathols J, Whetton P, Stafford SM, Howden M, Mitchell C, Plummer N (2008) An assessment of the impact of climate change on the nature and frequency of exceptional climatic events. CSIRO and Australian Government Bureau of Meteorolgy, Canberra and Melbourne, 37 pp
- Hill DS (1987) Agricultural insects pests of temperate regions and their control. Cambridge University Press, Cambridge, 659 pp
- Hill MG, Dymock JJ (1989) Impact of climate change: agricultural/ horticultural systems. DSIR Entomology Division Submission to the New Zealand Climate Change Programme, Department of Scientific and Industrial Research, Auckland, New Zealand, 16 pp
- Hungria M, Vargas MAT (2000) Environmental factors affecting N_2 fixation in grain legumes in the tropics, with emphasis on Brazil. Field Crop Res 65:151–164
- Ito S, Hara T, Kawanami Y, Watanabe T, Thiraporn K, Ohtake N, Sueyoshi K, Mitsui T, Fukuyama T, Takahashi Y, Sato T, Sato A, Ohyama T (2009) Carbon and nitrogen transport during grain filling in rice under high-temperature conditions. J Agron Crop Sci 195:368–376
- Jayasundara HPS, Thompson BD, Tang C (1998) Responses of cool season grain legumes to soil abiotic stresses. Adv Agron 63:77– 151
- Jeudy C, Ruffel S, Freixes S, Tillard P, Santoni AL, Morel S, Journet EP, Duc G, Gojon A, Lepetit M, Salon C (2010) Plasticity of nodule development has a major role in the adaptation of *Medicago truncatula* to N-limitation. New Phytol 185:817–828
- Keating BA, Carberry PS, Hammer GL, Probert ME, Robertson MJ, Holzworth D, Huth NI, Hargreaves JNG, Meinke H, Hochman Z, McLean G, Verburg K, Snow V, Dimes JP, Silburn M, Wang E, Brown S, Bristow KL, Asseng S, Chapman S, McCown RL, Freebairn DM, Smith CJ (2003) An overview of APSIM, a model designed for farming systems simulation. Eur J Agron 18:267–288
- Kholová J, Hash CT, Kakkera A, Kocová M, Vadez V (2010a) Constitutive water conserving mechanisms are correlated with the terminal drought tolerance of pearl millet (*Pennisetum americanum* L.). J Exp Bot 61:369–377
- Kholová J, Hash CT, Kumar LK, Yadav RS, Kocová M, Vadez V (2010b) Terminal drought tolerant pearl millet [Pennisetum glaucum (L.) R. Br.] have high leaf ABA and limit transpiration at high vapor pressure deficit. J Exp Bot 61:1431–1440
- Krishnamurthy L, Vadez V, Devi MJ, Serraj R, Nigam SN, Sheshshayee MS, Chandra S, Aruna R (2007) Variation in transpiration efficiency and its related traits in a groundnut (Arachis hypogaea L.) mapping population. Field Crops Res 103:189–197
- Landers KF (1995) Vernalization responses in narrow-leafed lupin (*Lupinus angustifolius*) genotypes. Aust J Ag Res 46:1011–1025
- Larmure A, Salon C, Munier-Jolain NG (2005) How does temperature affect C and N allocation to the seeds during the seed filling period in pea? Effect on seed nitrogen concentration. Funct Plant Biol 32:1009–1017
- Liu DL (2007) Incorporating vernalization response functions into an additive phenological model for reanalysis of the flowering data of annual pasture legumes. Field Crops Res 101:331–342
- Liu CM, Zeng Y (2004) Changes of pan evaporation in the recent 40 years in the Yellow River basin. Water Int 29:510–516
- Liu Y, Wu L, Baddeley JA, Watson CA (2010) Models of biological nitrogen fixation of legumes. A review. Agron Sustain Dev. doi:10.1051/agro/2010008
- Lopez-Castaneda C, Richards RA, Farquhar GD (1995) Variation in early vigor between wheat and barley. Crop Sci 35:472-479
- McElrone AJ, Reid CD, Hoye KA, Hart E, Jackson RB (2005) Elevated CO₂ reduces disease incidence and severity of a red

- maple fungal pathogen via changes in host physiology and leaf chemistry. Glob Chang Biol 11:1828–1836
- McIntyre BD, Riha SJ, Flower DJ (1995) Water uptake by Pearl Millet in a semi-arid environment. Field Crops Res 43:67–76
- Meisner CA, Karnok KJ (1992) Peanut root response to drought stress. Agron J 84:159–165
- Muchow RC, Sinclair TR (1991) Water deficit effects on maize yields modeled under current and "greenhouse" climates. Agron J 83:1052–1059
- Nelson MN, Berger JD, Erskine W (2010) Flowering time control in annual legumes: Prospects in a changing global climate. CAB Reviews: Perspectives in Agriculture, Veterinary Sci Nut Nat Res 5:e14
- Nord EA, Lynch JP (2008) Delayed reproduction in *Arabidopsis thaliana* improves fitness in soil with suboptimal phosphorus availability. Plant Cell Environ 31:1432–1441
- Nord EA, Lynch JP (2009) Plant phenology: a critical controller of soil resource acquisition. J Exp Bot. doi:10.1093/jxb/erp018
- Pande S., Sharma M. (2009). Effect of climate change on the diseases of food legumes in Semi-Arid Tropics: Retrospect and prospect. [Abstract] Page 11 in 5th International Conference on Plant Pathology in the Globalization Era, Nov. 10-13, 2009, Indian Phytopathological Society, Indian Council of Agricultural Research, New Delhi, India.
- Pande S, Narayana Rao J, Reddy MV, Mc Donald D (1994) A technique to screen for resistance to stem rot caused by Sclerotium rolfsii in groundnut under green house conditions. Ind J Plant Prot 22:151–158
- Parent B, Hachez C, Redondo E, Simonneau T, Chaumont F, Tardieu F (2009) Drought and Abscisic acid effects on aquaporin content translate into changes in hydraulic conductivity and leaf growth rate: a trans-scale approach. Plant Physiol 149:200–2012
- Parry ML, Carter TR (1989) An assessment of the effects of climatic change on agriculture. Climatic Change 15, 95, 116
- Pellissier V., Munier-Jolain N.G., Larmure A. (2007) High temperatures applied during seed filling of pea (*Pisum sativum L.*) affect seed growth and nitrogen partitioning within plant. 6th European Conference on Grain Legumes. Lisbonne, Portugal, 12-16 November 2007.
- Peterson TC, Golubev VS, Groisman PY (1995) Evaporation losing its strength. Nature 377:687–688
- Prasad PVV, Craufurd PQ, Summerfield RJ, Wheeler TR (2000) Effects of short episodes of heat stress on flower production and fruit-set of groundnut (*Arachis hypogaea* L.). J Exp Bot 51:777–784
- Prasad PVV, Boote KJ, Allen LH, Thomas JMG (2002) Effects of elevated temperature and carbon dioxide on seed-set and yield of kidney bean (*Phaseolus vulgaris* L.). Glob Chang Biol 8:710–721
- Prasad PVV, Boote KJ, Allen LH (2006) Adverse high temperature effects on pollen viability, seed set, seed yield and harvest index of grain-sorghum [Sorghum bicolor (L.) Moench] are more severe at elevated carbon dioxide due to higher tissue temperatures. Ag For Meteo 139:237–251
- Prenger JJ, Ling PP (2000) Greenhouse condensation control. Fact Sheet (Series) AEX-800. Ohio State University Extension, Columbus, OH.
- Ratnakumar P, Vadez V, Nigam SN, Krishnamurthy L (2009) Assessment of transpiration efficiency in peanut (*Arachis hypogaea* L.) under drought by lysimetric system. Plant Biol 11:124–130
- Rebetzke GJ, Condon AG, Richards RA, Farquhar GD (2002) Selection for reduced carbon isotope discrimination increases aerial biomass and grain yield of rainfed bread wheat. Crop Sci 42:739–745
- Reymond M, Muller B, Leonardi A, Charcosset A, Tardieu F (2003) Combining quantitative trait loci analysis and an ecophysiolog-

- ical model to analyze the genetic variability of the responses of maize leaf growth to temperature and water deficit. Plant Physiol 131:664-675
- Rhoades DF (1985) Offensive-defensive interactions between herbivores and plants: their relevance in herbivore population dynamics and ecological theory. Am Nat 125:205–238
- Richards RA, Watt M, Rebetzke GJ (2007) Physiological traits and cereal germplasm for sustainable agricultural systems. Euphytica 154:409–425
- Roberts EH, Summerfield RJ (1987) Measurement and prediction of flowering in annual crops. In 'Manipulation of Flowering'. (Ed. JG Atherton) pp. 17-50. Butterworth, London
- Robertson MJ, Carberry PS, Huth NI, Turpin JE, Probert ME, Poulton PL, Bell M, Wright GC, Yeates SJ, Brinsmead RB (2002) Simulation of growth and development of diverse legume species in APSIM. Aust J Ag Res 53:429–446
- Robinson PJ (2000) Temporal trends in United States dew point temperatures. Int J Climatol 20:985–1002
- Roderick ML, Farquhar GD (2002) The cause of decreased pan evaporation over the past 50 years. Sci 298:1410–1411
- Roderick ML, Rotstayn LD, Farquhar GD, Hobbins MT (2007) On the attribution of changing pan evaporation. Geophys Res Lett 34:L17403-L17408 doi:10.1029/2007GL031166.
- Rogers A, Ainsworth EA, Leakey ADB (2009) Will elevated carbon dioxide concentration amplify benefits of nitrogen fixation in legumes? Plant Physiol 151:1009–1016
- Sadok W, Sinclair TR (2010) Transpiration response of 'slow-wilting' and commercial soybean (*Glycine max* (L.) Merr.) genotypes of three aquaporin inhibitors. J Exp Bot 61(3):821–829
- Serraj R (2003) Atmospheric CO2 increase benefits symbiotic N2 fixation by legumes under drought. Curr Sci 85:1341–1343
- Sharma HC (2005) *Heliothis/Helicoverpa* management: emerging trends and strategies for future research. Oxford & IBH, and Science Publishers, New Delhi, p 469
- Sharma HC (2010) Effect of climate change on IPM in grain legumes.
 In: 5th International Food Legumes Research Conference (IFLRC V), and the 7th European Conference on Grain Legumes (AEP VII), 26 30 th April 2010, Anatalaya, Turkey
- Sharma HC, Ortiz R (2000) Transgenics, pest management, and the environment. Curr Sci 79:421–437
- Sharma HC, Mukuru SZ, Manyasa E, Were J (1999) Breakdown of resistance to sorghum midge, *Stenodiplosis sorghicola*. Euphytica 109:131–140
- Sharma HC, Sharma KK, Crouch JH (2004) Genetic transformation of crops for insect resistance: Potential and limitations. Crit Rev Plant Sci 23:47–72
- Sharma M, Mangla UN, Krishnamurthy L, Vadez V, Pande S (2010)
 Drought and dry root rot of chickpea.[Abstract] Page 263 in 5th
 International Food Legumes Research Cionference (IFLRC V) &
 7th European Conference on Grain Legumes (AEP II) April 26-30,
 2010, Antalya, Turkey
- Sinclair TR, Muchow RC (2001) System analysis of plant traits to increase grain yield on limited water supplies. Agron J 93:263– 270
- Sinclair TR, Hammer GL, van Oosterom EJ (2005) Potential yield and water-use efficiency benefits in sorghum from limited maximum transpiration rate. Funct Plant Biol 32:945–952
- Sinclair TR, Zwieniecki MA, Michele Hobrook N (2008) Low leaf hydraulic conductance associated with drought tolerance in soybean. Physiol Plant 132(4):446–451
- Sinclair TR, Messina CD, Beatty A, Samples M (2010) Assessment across the United States of the Benefits of Altered Soybean. Drought Traits Agronomy Journal 102:475–482
- Soltani A, Khooie FR, Ghassemi-Golezani K, Moghaddam M (2000) Thresholds for chickpea leaf expansion and transpiration response to soil water deficit. Field Crops Res 68:205–210

- Sprent JI, Stephens JH, Rupela OP (1988) Environmental effects on nitrogen fixation. In 'World crops: cool Season food legumes'. (Ed. S R.J.) pp. 801-810. (Kluwer Academic Publishers)
- Steduto P, Hsiao TC, Fereres E (2007) On the conservative behavior of biomass water productivity. Irrig Sci 25:189–207
- Steudle E (2000) Water uptake by plant roots: an integration of views. Plant Soil 226:45–56
- Steudle E (2001) The cohesion-tension mechanism and the acquisition of water by plant roots. Annu Rev Plant Physiol Plant Mol Biol 52:847–875
- Steudle E, Frensch J (1996) Water transport in plants: role of the apoplast. Plant Soil 198:67–79
- Steudle E, Henzler T (1995) Water channels in plants: do basic concepts of water transport change? J Exp Bot 46:1067–1076
- Summerfield RJ, Roberts EH (1987) Effects of illuminance on flowering in long- and short-day grain legumes: a reappraisal and unifying model. In: Atherton JG (ed) Manipulation of flowering. Butterworth, London, pp 203–223
- Summerfield RJ, Roberts EH (1988) Photo-thermal regulation of flowering in pea, lentil, faba bean and chickpea. In: Proceedings of the International Food Legume Research Conference on Pea, Lentil, Faba Bean and
- Summerfield RJ, Ellis RH, Roberts EH (1989) Vernalization in Chickpea (Cicer arietinum): fact or artefact? Ann Bot 64:599– 604
- Szilagyi J, Jozsa J (2008) New findings about the complementary relationship based evaporation estimation methods. J Hydrol 354:171–186
- Szilagyi J, Katul GG, Parlange MB (2001) Evapotranspiration intensifies over the conterminous United States. J Water Resour Plan Manage 127:354–362
- Tadross M, Suarez P, Lotsch A, Hachigonta S, Mdoka M, Unganai L, Lucio F, Kamdonyo D, Muchinda M (2007) Changes in growing-season rainfall characteristics and downscaled scenarios of change over southern Africa: implications for growing maize. In: IPCC Regional Expert Meeting on Regional Impacts, Adaptation, Vulnerability, and Mitigation, Nadi, Fiji, June 20-22, 2007. pp. 193–204
- Tanner CB, Sinclair TR (1983) Efficient water use in crop production: research or re-search? In: H.M. Taylor et al. (ed.) Limitations to efficient Water Use in Crop Production. ASA, CSSA and SSSA, Madison. WI. p 1–27
- Thompson AJ, Mulholland BJ, John MT, McKee HW, Horridge JS, Farquhar GD, Smeeton RC, Smillie RA, Black CR, Taylor IB (2007) Overproduction of Abscisic acid in tomato increases transpiration efficiency and root hydraulic conductivity and inlfuences leaf expansion ^{1[OA]}. Plant Physiol 143:1905–1917
- Thornton PK, Jones PG, Owiyo TM, Kruska RL, Herrero M, Kristjanson P, Notenbaert A, Bekele N, Omolo A, Orindi V, Otiende B, Ochieng A, Bhadwal S, Anantram K, Nair S, Kumar V, Kulkar U (2006) Mapping climate vulnerability and poverty in Africa. Report to the Department for International Development. International Livestock Research Institute, Nairobi, 200
- Törnroth-Horsefield S, Wang Y, Hedfalk K, Johanson U, Karlsson M, Tajkhorshid E, Neutze R, Kjellbom P (2006) Structural mechanism of plant aquaporin gating. Nature 439:688–694
- Trevino IC, Murray GA (1975) Vernalization of Winter Field Pea. Agron J 67:750-751
- Tubiello F, Schmidhuber J, Howden M, Neofotis PG, Park S, Fernandes E, Thapa D (2008) Climate change response strategies for agriculture: challenges and opportunities for the 21st Century Agriculture and development discussion paper N°42. The World Bank
- Turner NC, Nicolas ME (1998) Early vigour: a yield-positive characteristic for wheat in drought-prone mediterranean-type



environments. In: Behl RK, Singh DP, Lodhi GP (eds) Crop improvement for stress tolerance. CCS Haryana Agricultural University, Hisar and Max Mueller Bhawan, pp 47–62

- Vadez V, Krishnamurthy L, Kashiwagi JW, Kholova J, Devi JM, Sharma KK, Bhatnagar-Mathur P, Hoisington DA, Hash CT, Bidinger FR, Keatinge JDH (2007) Exploiting the functionality of root systems for dry, saline, and nutrient deficient environments in a changing climate. J. SAT Agric Res Volume 4 (Special Symposium edition) http://www.icrisat.org/journal/specialproject.htm
- Vadez V, Rao S, Kholova J, Krishnamurthy L, Kashiwagi J, Ratnakumar P, Sharma KK, Bhatnagar-Mathur P, Basu PS (2008) Roots research for legume tolerance to drought: *Quo vadis?* Journal of Food Legumes 21:77–85
- Voisin AS, Salon C, Jeudy C, Warembourg FR (2003) Root and nodule growth in *Pisum sativum* L. in relation to photosynthesis. Analysis using ¹³C labelling. Ann Bot 92:557–563
- White TCR (1984) The abundance of invertebrate herbivores in relation to the availability of nitrogen in stressed food plants. Oecologia 63:90–105
- Wright GC, Nageswara Rao RC, Farquhar GD (1994) Water-use efficiency and carbon isotope discrimination in peanut under water deficit conditions. Crop Sci 34:92–97
- Zhang Y, Tang Q, Zou Y, Li D, Qin J, Yang S, Chen L, Xia B, Peng S (2009) Yield potential and radiation use efficiency of "super" hybrid rice grown under subtropical conditions. Field Crops Res 114:91–98

