

Influence of salt content on the triglycéride composition of Idiazabal cheese during ripening

Ana Isabel Nàjera, Yolanda Barcina, Mertxe de Renobales, Luis Javier

Rodriguez Barron

► To cite this version:

Ana Isabel Nàjera, Yolanda Barcina, Mertxe de Renobales, Luis Javier Rodriguez Barron. Influence of salt content on the triglycéride composition of Idiazabal cheese during ripening. Le Lait, 1999, 79 (5), pp.527-534. hal-00929670

HAL Id: hal-00929670 https://hal.science/hal-00929670v1

Submitted on 11 May 2020 $\,$

HAL is a multi-disciplinary open access archive for the deposit and dissemination of scientific research documents, whether they are published or not. The documents may come from teaching and research institutions in France or abroad, or from public or private research centers. L'archive ouverte pluridisciplinaire **HAL**, est destinée au dépôt et à la diffusion de documents scientifiques de niveau recherche, publiés ou non, émanant des établissements d'enseignement et de recherche français ou étrangers, des laboratoires publics ou privés.

Original article

Influence of salt content on the triglyceride composition of Idiazabal cheese during ripening

Ana Isabel Nájera^a, Yolanda Barcina^b, Mertxe de Renobales^c, Luis Javier Rodríguez Barron^a*

 ^a Tecnología de los Alimentos, Facultad de Farmacia,
Universidad del País Vasco/Euskal Herriko Unibertsitatea, Paseo de la Universidad 7, 01006 Vitoria-Gasteiz, Spain
^b Ciencias del Medio Natural, Universidad Pública de Navarra, Campus Arrosadía s/n, 31006 Pamplona, Spain
^c Bioquímica y Biología Molecular, Facultad de Farmacia,
Universidad del País Vasco/Euskal Herriko Unibertsitatea, Paseo de la Universidad 7, 01006 Vitoria-Gasteiz, Spain

(Received 27 July 1998; accepted 19 February 1999)

Abstract — The influence of salt content on the triglyceride (TG) composition of Idiazabal cheese during ripening has been studied. Cheeses were brined for 12, 24 and 36 h, with a higher salt content (g·kg⁻¹ of cheese) and lower moisture percentage recorded in the longer-brined cheeses. The lower saturated, unsaturated, short-, medium- and long-chain TG contents recorded for the low-salted cheeses (brined for 12 h) and their progressive decrease during ripening were attributable mainly to differences in the rate of moisture loss in the cheeses. The differences in the composition of the TG profile of the low-, medium- and high-salted cheeses that were observed could be due to differences in the levels of lipolytic activity in the cheeses, with the higher salt concentrations (~3–4 %) contributing to higher levels of lipolysis. © Inra/Elsevier, Paris.

salt content / triglyceride / lipolysis / ripening / Idiazabal cheese

Résumé — Influence de la teneur en sel sur la composition des triglycérides du fromage Idiazabal pendant l'affinage. On a étudié l'influence de la teneur en sel sur la composition des triglycérides (TGs) pendant l'affinage. Les fromages ont été placés en saumure pendant 12, 24 et 36 h. Les fromages saumurés le plus longtemps avaient une plus forte teneur en sel (g·kg⁻¹) et une plus faible teneur en eau. Les teneurs plus faibles en TGs saturés, insaturés, à courte, moyenne et longue chaîne observées pour les fromages peu salés (saumurés 12 h) et leur diminution progressive pendant l'affinage seraient à attribuer principalement à des différences dans le taux de perte d'eau dans les fromages.

^{*} Correspondence and reprints. knprobal@vc.ehu.es

Les différences observées dans la composition du profil des TGs des fromages à faible, moyenne et forte teneur en sel pourraient être dues aux différences d'activité lipolytique, les concentrations les plus élevées en sel (~3–4 %) donnant les taux de lipolyse les plus élevés. © Inra/Elsevier, Paris.

teneur en sel / triglycéride / lipolyse / affinage / fromage Idiazabal

1. INTRODUCTION

Salting exerts a major influence on cheese ripening and quality. However, a review of the literature has yielded very few studies describing the effect of salt on lipolysis in cheese during ripening. Some authors have shown that sodium chloride (NaCl) has an important effect on regulating lipase production and activity and on the subsequent metabolism of fatty acids by microorganisms [1, 4, 13, 25].

Lipolytic activity has been reported to be higher in unsalted than in salted cheeses; and among the latter, in those with the lowest salt levels [14, 16, 22, 23]. Nevertheless, it has also been reported that a minimum salt concentration in cheeses is required for optimum cheese quality, although certain NaCl concentrations should not be exceeded. Therefore, each type of cheese has its own minimum and maximum reference values for internal salt levels [3, 12, 21].

In the literature reviewed, no study has been made on the triglyceride (TG) composition of cheese. However, several investigators have found that the TGs in the milk of different animal species have partition numbers (PNs; PN = CN-2ND, where CN is the total carbon number and ND the total number of double bonds of the constituent fatty acids) ranging from 22 to 54, the principal of these having PN values of 34 and 36. Recent work in our laboratory on the TG composition of Idiazabal cheese has shown that the main individual molecular species are butyroyl-dipalmitin, butyroylmyristoyl-palmitin and butyroyl-palmitoylolein [19].

The object of the present study was to examine the influence of salt content on changes in the TG profile of Idiazabal cheese during ripening. No guidelines on salting method and NaCl content are described in the procedures for cheese-making established by the Denomination of Origin of Idiazabal Cheese [18]. The present study will therefore contribute to a better definition of the quality of this Basque traditional cheese.

2. MATERIALS AND METHODS

2.1. Cheese manufacture

Cheeses were made at the pilot plant of Queserías Araia (Araia, Alava, Spain). Bulk ewes' milk was obtained from several local commercial flocks of latxa sheep, and was collected in March. All cheeses were manufactured from the same vat of milk, according to the traditional method for the industrial production of Idiazabal cheese approved by its Denomination of Origin [18], using lamb rennet. After moulding and pressing, the cheeses were brined in a saturated solution of NaCl 1.2 g·mL-1 at 13 °C. Three batches of cheeses were selected according to brining time: low-salted (brined for 12 h), medium-salted (24 h) and high-salted cheeses (36 h). The cheeses were ripened at 8-10 °C and at a relative humidity of ~85 % for 360 d. Cheeses (~13 cm in diameter and 10 cm in high) weighed between 1-1.2 kg.

The cheeses were analysed after 1, 180 and 360 d of ripening. Additional cheeses were also taken on d 15, 30, 60, 120 and 270 for NaCl, moisture and total fat content analyses. Samples were taken from two different cheeses on each sampling date and physicochemical analyses were performed in duplicate.

The samples were prepared by cutting the cheese into triangular portions weighing ~100 g

each. The rind (\sim 0.5 cm) was removed from the cheese portions, which were then comminuted to a uniform grain size at room temperature in a model A10 grinder (Janke & Kunkel, Staufen, Germany).

2.2. Physicochemical analyses

International Dairy Federation Standards No. 4, 88 and B-3 5A [9-11] were used to analyse cheeses for moisture, NaCl and total fat content, respectively.

Triglycerides were extracted from the cheese in accordance with Standard No. 32 of the International Dairy Federation [8] using *n*-pentane (Panreac, Barcelona, Spain) as solvent. The TGs were analysed and quantified by high-performance liquid chromatography (HPLC) according to the procedure of Nájera et al. [19] on two Nucleosil 120 C-18 columns (20 cm × 4.6 mm each, 3 µm particle size; Symta, Madrid, Spain), connected in series. The chromatograph comprised two Kontron pumps (models 422M and 422S, Milan, Italy), a Rheodyne injector (model 7161, Cotati, CA, USA) and a Sedere light-scattering detector (model Sedex 45, Alfortville, France).

The results were assessed for TG groupings with the same PN value. The TGs were also grouped as saturated, unsaturated, short-, medium- and long-chain TGs according to the criteria used by Nájera et al. [19] for cheese TGs.

2.3. Statistical analysis

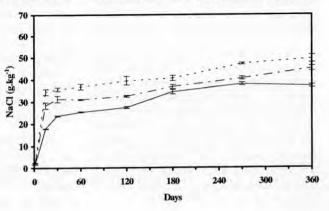
Analysis of variance (ANOVA) and multiple comparison tests were applied to establish the existence of significant differences ($P \le 0.05$) in the NaCl and TG content of the cheeses with different brining times on each sampling date (1, 180 and 360 d) during the ripening period. The 7D programme from BMDP Statistical Software, Inc. (Los Angeles, CA, USA) was used in the statistical analysis.

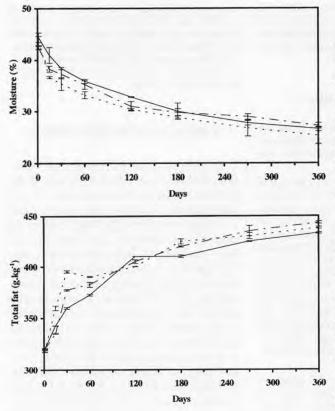
3. RESULTS AND DISCUSSION

Significant differences in the NaCl content, moisture and total fat content of the cheeses brined for different times at each sampling date were observed. Figures 1 and 2 respectively show the NaCl (g·kg⁻¹ of cheese) and moisture (%) content of the low-, medium- and high-salted cheeses during ripening. In all cases, the salt content increased with ripening time due to moisture loss from the cheeses. As expected, the highest salt concentrations were recorded in the longest brined cheeses (figure 1). which also showed the lowest moisture content during ripening (figure 2). Total fat content (g·kg-1 of cheese) of the low-, mediumand high-salted cheeses increased during ripening (figure 3). The low-salted cheeses had, except on d 120, the lowest total fat content during ripening as this batch had the highest moisture content (figure 2).

Significant differences for all the TG groupings studied at each sampling date were found mainly between the low-salted batch and the other two batches, except on

Figure 1. Changes in the NaCl content of the 12-h (—— low-salted), 24-h (—— - medium-salted) and 36-h brined (– – – high-salted) cheeses during ripening.





d 1 (*table I*). In this case, significant differences were mainly found between the highsalted batch and the other two batches.

In view of the results obtained, the TG composition of the low-salted cheeses was compared to that of the medium- and highsalted cheeses considered as one batch, from thereon termed medium-high-salted cheeses.

Figure 4 shows the mean percentage increase (%I) or decrease (%D) in the saturated, unsaturated, short-, medium- and longchain TGs in the low-salted cheeses with respect to the medium-high-salted cheeses on each of the sampling dates (1, 180 and 360 d). All the TG groupings except those regarding medium- and long-chain TGs on d 1 decrease became appreciably larger as ripening advanced. Accordingly, the per**Figure 2.** Changes in the moisture content of the 12-h (— low-salted), 24-h (—— medium-salted) and 36-h brined (—— – high-salted) cheeses during ripening.

Figure 3. Changes in the total fat content of the 12-h (-- low-salted), 24-h (-- - - medium-salted) and 36-h brined (-- high-salted) cheeses during ripening.

Figure 3. Modifications de la teneur en matière grasse totale des fromages salés 12 h (_________ faible teneur en sel), 24 h (________ moyenne teneur en sel) et 36 h (_______ forte teneur en sel) pendant l'affinage.

centages of decrease were found to be \sim 13, 25 and 49 % on d 1, 180 and 360, respectively.

The lower TG content recorded for the low-salted cheeses and the progressive decrease during ripening could be ascribable to the differing behaviour of the cheeses in response to water loss. Various investigators have reported that diffusion of salt inwards towards the centre of the cheese is greater in cheeses with a low salt content which is associated with a lower rate of moisture loss, especially in the later stages of ripening [2, 15, 24, 26].

The TG groupings by PN value (expressed as a percentage of the total TG content) in the low-salted cheeses were compared to those in the medium-high-salted cheeses to obtain information on the effect of salt con**Table I.** Significance levels for the differences in the TG content in the low- (L), medium- (M) and high-salted (H) Idiazabal cheeses after 1, 180, and 360 d of ripening

Triglycerides	1 day			180 days			360 days		
	LM	LH	МН	LM	LH	MH	LM	LH	MH
PN 28	NS	**	**	***	***	**	***	***	***
PN 30	NS	NS	NS	***	***	***	***	**	NS
PN 32	*	***	NS	***	**	*	**	**	NS
PN 34	NS	*	*	**	*	NS	***	*	*
PN 36	NS	*	**	***	**	NS	***	*	NS
PN 38	NS	**	***	***	NS	***	***	*	**
PN 40	**	***	***	***	*	NS	**	*	NS
PN 42	***	***	***	*	NS	**	***	*	NS
PN 44	***	***	***	NS	*	NS	***	**	NS
PN 46	**	**	***	***	***	NS	***	***	NS
PN 48	*	***	**	***	***	NS	***	***	**
PN 50	NS	**	**	***	***	NS	***	***	***
Saturated TGs	NS	***	***	***	***	***	***	*	NS
Unsaturated TGs	**	*	**	***	***	**	***	**	NS
Short-chain TGs	NS	***	***	***	***	**	***	*	NS
Medium-chain TGs	***	***	***	***	NS	**	***	*	NS
Long-chain TGs	***	***	***	**	***	NS	***	***	*
and the second se									

Tableau I. Niveaux de signification pour les différences concernant la quantité de TGs des fromages Idiazabal à faible (L), moyenne (M) ou forte (H) teneur en sel à 1, 180 et 360 j d'affinage.

*** $P \le 0.001$; ** $P \le 0.01$; * $P \le 0.05$; NS: not significant; PN: partition number.

NS : non significatif ; PN : nombre de partition.

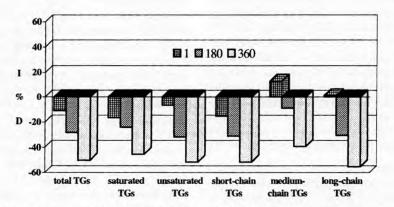


Figure 4. Mean percentage increase (%I) or decrease (%D) in the saturated, unsaturated, short-, medium- and long-chain TGs (g·kg⁻¹ of cheese) in the low-salted compared to the medium-high-salted cheeses after 1, 180 and 360 d of ripening.

Figure 4. Pourcentages moyens d'augmentation (%I) ou diminution (%D) des TGs saturés et insaturés, à courte, à moyenne et à longue chaîne ($g \cdot kg^{-1}$ de fromage) des fromages à faible teneur en sel par rapport aux fromages à forte et moyenne teneur en sel à 1, 180 et 360 j d'affinage.

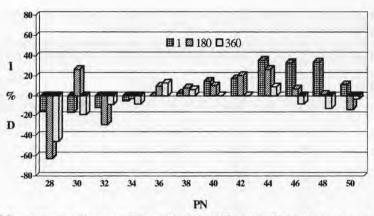


Figure 5. Mean percentage increase (%I) or decrease (%D) in the TG profile according to the partition number (PN) (percentages of the total TG content) in the low-salted cheeses compared to the medium-high-salted cheeses after 1, 180 and 360 d of ripening.

Figure 5. Pourcentages moyens d'augmentation (%I) ou diminution (%D) dans le profil TG selon le nombre de partition (PN) (pourcentages de la quantité totale des TGs) des fromages à faible teneur en sel par rapport aux fromages à forte et moyenne teneur en sel à 1, 180 et 360 j d'affinage.

tent on the TG profile in Idiazabal cheese. Figure 5 shows that the behaviour of the TGs differed according to the PN and sampling date. Except for the grouping with a PN value of 30 at 180 d of ripening, the groupings with PN values of 28, 30, 32 and 34 showed percentage decreases in the low-salted cheeses, although the behaviour of the groupings varied as the ripening period advanced. The groupings with PN values of 36, 38, 40, 42 and 44 showed percentage increases in the low-salted cheeses. The groupings with PN values of 46, 48 and 50 showed a behaviour pattern that was similar to that of the latter groupings, with percentage increases in the low-salted cheeses early in ripening giving way to percentages of decrease as ripening advanced (figure 5).

The differences observed in the TG groupings with different PN values might reflect varying levels of lipolytic activity in the cheeses with a different salt content. As reported previously by certain workers, the salt content of cheese exerts an influence on the lipolytic activity during ripening, and a minimum salt content appears to increase lipolysis; in turn, lipolysis decreases when

the salt content exceeds certain limits. though the minimum and maximum values concerned appear to be specific to each type of cheese [1, 5-7, 17, 20, 22, 25]. In the present study, salt levels attained 3.4 % by weight in the low-salted cheeses and 4.1 % in the high-salted cheeses after 6 months of ripening (figure 1). In previous work carried out at our laboratory [20], the free fatty acid (FFA) content was higher in mediumhigh-salted cheeses up to d 180 of ripening. The mean percentage increase in the mediumhigh-salted cheeses with respect to the lowsalted cheeses was ~15 % for short-chain FFAs (C₄, C₆, C₈ and C₁₀), ~15 % for medium-chain FFAs (C12 and C14), and ~23 % for long-chain FFAs (C16 and C18). After 6 months of ripening, mean percentage decreases were recorded for FFAs, except for butyric (C4:0) and stearic (C18:0) acid [20]. These results suggested that higher NaCl contents led to an increase in FFA content, although certain lipolytic activity appeared to be limited by the NaCl content of the medium-high-salted cheeses after 180 d of ripening. According to this previous work, higher levels of lipolytic activity were

to be expected in the medium- and highsalted cheeses, particularly during the first 6 months of ripening. Therefore, the lower levels of the TG groupings with PN values between 36 and 44 in the medium- and highsalted cheeses (*figure 5*) could be a result of higher levels of lipolytic activity in those cheeses.

4. CONCLUSION

In conclusion, the results of this study have shown that salt content had a significant effect on the TG composition of cheese. The differences in the TG content (g·kg⁻¹ of cheese) between the low-, medium- and high-salted cheeses recorded during ripening were attributable mainly to differing rates of moisture loss from the different cheese batches. On the other hand, the differences in the relative percentages of the TG groupings by PN value in the cheeses with different salt content that were observed could be the result of differences in the levels of lipolytic activity in the cheeses, with the higher salt concentrations (~3-4 %) contributing to higher levels of lipolysis.

ACKNOWLEDGEMENTS

A.I. Nájera acknowledges a predoctoral fellowship from the Spanish Ministry of Education and Science (AP90 72573285). This study was supported by grants from the Department of Education of the Basque Government (GV 101, 123-A038/92) and the Spanish Ministry of Education and Science (ALI93-0895-CO2). R. Sacks prepared the English translation.

REFERENCES

- Abo El-Ella W.M., Abdel-Baky A.A., Aly M.E., Fox P.F., Effect of ripening temperatures on proteolysis and lipolysis in the outer and inner regions of Ras-type cheese made by various salting methods, Food Chem. 28 (1988) 1-6.
- [2] Chamba J.F., Salage de l'emmental. I. Influence des conditions de saumurage sur l'absorption du sel et sa cinétique, Lait 68 (1988) 121-142.

- [3] Fox P.F., Significance of salt in cheese ripening, Dairy Ind. Int. 52 (1987) 19–22.
- [4] Godinho M., Fox P.F., Ripening of Blue cheese: influence of salting rate on lipolysis and carbonyl formation, Milchwissenschaft 36 (1981) 476–478.
- [5] González Crespo J., Mas Mayoral M., Inhibición de enterobacteriáceas por H₂O₂, fermento acidificante y NaCl en la fabricación de quesos de los Ibores con leche cruda, Alimentaria 1 (1992) 51–54.
- [6] Grappin R., Lefier D., Dasen A., Pochet S., Characterizing ripening of Gruyère de Comté: influence of time × temperature and salting conditions on eye and slit formation, Int. Dairy J. 3 (1993) 313–328.
- [7] Guinee T.P., Fox P.F., Salt in cheese: physical, chemical and biological aspects, in: Fox P.F. (Ed.), Cheese: Chemistry, Physics and Microbiology. J. General Aspects, Chapman & Hall, London, 1993, pp. 251–297.
- [8] International Dairy Federation, Standard No. 32 (1965), Extraction of cheese fat, in: Métodos Oficiales de Análisis de los Alimentos, Mundi Prensa Libros S.A., Madrid, 1994.
- [9] International Dairy Federation, Standard No. 4 (1958), Determination of dry weight content in cheese, in: Métodos Oficiales de Análisis de los Alimentos, AMV y Mundi Prensa Libros S.A., Madrid, 1994.
- [10] International Dairy Federation, Standard No. 88 (1979), Determination of chloride content in cheese, in: Métodos Oficiales de Análisis de los Alimentos, AMV y Mundi Prensa Libros S.A, Madrid, 1994.
- [11] International Dairy Federation, Standard No. B-3 5A (1969), Determination of fat content in cheese, in: Métodos Oficiales de Análisis de los Alimentos, AMV y Mundi Prensa Libros S. A., Madrid, 1994.
- [12] Knox J., The effect of salting on the composition and quality of Cheddar cheese, Dairy Ind. Int. 43(4) (1978) 31–35.
- [13] Lesage L., Voilley A., Lorient D., Bezard J., Sodium chloride and magnesium chloride affected by ripening of Camembert cheese, J. Food Sci. 58 (1993) 1303–1306.
- [14] Lindsay R.C., Hargett S.M., Bush C.S., Effect of sodium/potassium (1:1) chloride and low sodium chloride concentrations on quality of Cheddar cheese, J. Dairy Sci. 65 (1982) 360–370.
- [15] Luna J.A., Chávez M.S., Mathematical model for water diffusion during brining of hard and semi-hard cheese, J. Food Sci. 57 (1992) 55–58.
- [16] Macedo A.C., Malcata F.X., Technological optimization of the manufacture of Serra cheese, J. Food Eng. 31 (1997) 433–447.
- [17] Marcos A., Millan R., Esteban M.A., Alcalá M., Fernández-Salguero J., Chemical composition and water activity of Spanish cheeses, J. Dairy Sci. 66 (1983) 2488–2493.

- [18] Ministerio de Agricultura, Pesca y Alimentación, Reglamento de la Denominación de Origen Queso Idiazabal y su Consejo Regulador, Bol. Oficial del Estado 289 (1993) 34591–34596.
- [19] Nájera A.I., Barcina Y., de Renobales M., Barron L.J.R., Determination of triacylglycerol composition of Idiazabal cheese, Chromatographia 47 (1998) 579–586.
- [20] Nájera A.I., Barron L.J.R., Barcina Y., Changes in free fatty acids during the ripening of Idiazabal cheese: influence of brining time and smoking, J. Dairy Res. 61 (1994) 281–288.
- [21] Ramos M., Martínez-Castro I., Juárez M., Detection of cow's milk in Manchego cheese, J. Dairy Sci. 60 (1977) 870–877.
- [22] Reddy K.A, Marth E.H., Lipolysis in Cheddar cheese made with sodium chloride, potassium

chloride or mixtures of sodium and potassium chloride, Milchwissenschaft 48 (1993) 488-493.

- [23] Thakur M.K., Kirk J.R., Hedrick T.I., Changes during ripening of unsalted Cheddar cheese, J. Dairy Sci. 58 (1975) 175–180.
- [24] Turhan M., Kaletunç G., Modeling of salt diffusion in white cheese during long-term brining, J. Food Sci. 57 (1992) 1082–1085.
- [25] Vlaemynck G., Study of lipolytic activity of the lipoprotein lipase in lunch cheese of the Gouda type, Milchwissenschaft 47 (1992) 164–167.
- [26] Zorrilla S.E., Rubiolo A.C., Average NaCl concentration in cheese for different volume ratios of brine and solid during salting, J. Food Sci. 56 (1991) 1548–1551.

CONTRACTORS IN CONSTRUCTION

A CONTRACTOR OF A CONTRACTOR OF A CONTRACTOR AND A