

# Intraspecific variation of growth and adaptive traits in European oak species

J Kleinschmit

## ▶ To cite this version:

J Kleinschmit. Intraspecific variation of growth and adaptive traits in European oak species. Annales des sciences forestières, 1993, 50 (Suppl1), pp.166s-185s. hal-00882887

## HAL Id: hal-00882887 https://hal.science/hal-00882887

Submitted on 11 May 2020  $\,$ 

**HAL** is a multi-disciplinary open access archive for the deposit and dissemination of scientific research documents, whether they are published or not. The documents may come from teaching and research institutions in France or abroad, or from public or private research centers. L'archive ouverte pluridisciplinaire **HAL**, est destinée au dépôt et à la diffusion de documents scientifiques de niveau recherche, publiés ou non, émanant des établissements d'enseignement et de recherche français ou étrangers, des laboratoires publics ou privés.

# Intraspecific variation of growth and adaptive traits in European oak species

### J Kleinschmit

#### Lower Saxony Forest Research Institute, Department of Forest Tree Breeding, W-3513 Staufenberg OT Escherode, Germany

Summary — According to various reports, 200-450 oak species including hybrid populations exist worldwide, with 24 of these - including 3 hybrid forms - having their natural range within Europe. They all belong to the subgenus Lepidobalanus. The most important section is robur with 21 species. The European species belong to both deciduous (15 species) and evergreen (9 species) oaks. Some difficulties in clear morphological and physiological definition of the species involved is caused by hybridization. Most studies into intraspecific variation exist for the species Quercus robur L and Quercus petraea (Matt) Liebl. Some information is available for Quercus cerris L, Quercus virginiana Ten (= Q dalechampii Wenz), Quercus ilex L and Quercus suber L, based on comparative plantations. In addition, a considerable number of morphological, physiological and biochemical studies based on natural populations exist which are not completely covered in this review paper. For most characters observed, oaks exhibit a wide variation. This is not only the case for morphological traits of pollen, seed, wood and plants but also for physiological traits and phenology which have great adaptive importance. Provenance experiments and progeny tests started as early as 1877. Most of these were only of local importance. This is partly due to the fact that acorns can only be stored for a limited period and flowering is irregular. However, the results available show that the choice of provenance can be important for the successful economic management of plantations. Variability of leaves, phenology, form, growth, wood and bark, roots, seed and flowering has been discussed separately. Improvement via selection and testing seems to be promising due to the considerable between-population and within-provenance variation. Vegetative propagation has been developed for some species by grafting, cutting propagation and in vitro propagation. Tree breeding approaches have also been discussed.

#### Quercus / morphology / provenance / progeny test / intraspecific variation / vegetative propagation

Résumé — Variabilité intraspécifique des caractères de croissance et d'adaptation chez les espèces européennes de chênes. Selon les auteurs, de 200 à 450 espèces de chêne, y compris les populations hybrides, ont été identifiées sur le globe. Vingt-quatre d'entre elles, comprenant 3 formes hybrides, ont été reconnues en Europe. Elles appartiennent toutes au sous-genre Lepidobalanus. La section la plus représentée est robur, avec 21 espèces. Les espèces européennes sont à feuilles caduques (15 espèces) ou persistantes (9 espèces). L'hybridation naturelle rend la classification difficile sur la base de critères morphologiques ou physiologiques. La majorité des études de variabilité intraspécifique concerne Quercus robur L et Quercus petraea (Matt) Liebl. Des informations partielles, issues de plantations comparatives, sont disponibles pour Quercus cerris L, Quercus

virginiana Ten (= Q dalechampii Wenz), Quercus ilex L et Quercus suber L. Par ailleurs, de nombreuses références relatives à des études de variabilité in situ de caractères morphologiques, physiologiques et biochimiques existent dans la littérature; elles ne sont qu'incomplètement évoquées dans cette revue. Pour la majorité des caractères, l'amplitude de variation est très grande. Il s'agit non seulement des caractères relatifs au pollen, à la graine, au bois, aux arbres, mais aussi aux caractères physiologiques et phénologiques, qui revêtent une grande importance adaptative. Les premiers tests de provenances et de descendances remontent à 1877. Ils ne comprenaient que les provenances locales, à cause de la difficulté à conserver les graines et l'irrégularité des fructifications. Les résultats de ces plantations montrent cependant que le choix de la provenance est primordial pour le succès économique du reboisement. La variabilité de la morphologie des feuilles, de la phénologie, de la croissance, de la forme, du bois et de l'écorce, des racines, des graines et de la floraison est également évoquée dans une partie séparée. L'amélioration dans des programmes de sélection peut aboutir à des gains élevés compte tenu de l'importance de la variabilité intraspécifique et individuelle. La multiplication végétative par greffage, bouturage et culture in vitro a été mise au point pour certaines espèces. Les méthodes d'amélioration génétique sont également mentionnées.

#### Quercus / morphologie / provenance / test de descendance / variabilité intraspécifique / multiplication végétative

#### INTRODUCTION

The genus Quercus is represented by 200 (Neger and Münch, 1950), 320 (Krahl-Urban, 1959) or 450 (Krüssmann, 1978) species from the temperate to the tropical zones. The differences in the numbers are partly explained by the definition of hybrid forms as separate species (Krüssmann, 1978), partly by the species concept (binomial = classical or biological) and the subdivision of ecological forms into species. Species delineation is difficult if populations intermate and gene flow attains different degrees of intensity even with different subpopulations and individuals.

If we apply the biological species concept (Mayr, 1963) with the following definition: "Species are groups of actually or potentially interbreeding populations, which are reproductively isolated from other such groups", the number of oak species would be reduced considerably. One may even question whether Q robur and Q petraea are separate species in this sense, since intermating occurs frequently.

The oak population distribution appears to be related to ecological site types, ie taxonomic speciation and ecological segregation are closely linked (Grandjean and Sigaud, 1987). Species evolution is still underway in many cases and genetic isolation is not complete.

If we try to apply the biological species concept to oak, we find that the boundaries cannot be readily identified. So many classical species hybridize in Quercus that the genetically defined concept must be one of extraordinary complexity (Burger, 1975). The genetic (biological) species in oaks is simply too complex and too difficult to recognize to serve as the basis of a stable and functional system of nomenclature.

The genus is subdivided into 3 subgenera with 1-7 sections each (table I).

Subgenus	Section	Specie	95 <sup>a</sup>
Cyclobalanopsis		8	
Erythrobalanus			
	Phellos	10	
	Nigrae	4	
	Rubrae	17	
	Stenocarpae	4	
Lepidobalanus			
•	Cerris	15	
	Suber	8	
	llex	9	
	Gallifera	3	
	Robur	21	(most of the important European species)
	Albae	28	(
	Dentatae	20	
	Demaide		128 species (as compared to 450 mentioned
			by the same author)

 Table I. Systematic order or oak species – family Fagaceae, genus Quercus – according to Krüssmann (1978).

<sup>a</sup> Number of species also including hybrids.

In this paper we follow the species definition of Krüssmann (1978). Twenty-four oak species and different hybrid forms exist in Europe, partly as introgression zones in the natural range. Fifteen species are deciduous, 9 species evergreen (table II). Only 8 of these are of economic importance.

Oak forests cover a considerable percentage of the total woodland area in most European countries. They exceed 30% in some countries (Greece and France), often cover 25% in others (*eg* UK, Romania, Hungary, Belgium) and only in a few cases do they comprise < 10% of the forest area (*eg* Germany, Czechoslovakia, The Netherlands).

The natural range of oak species has been drastically influenced by human activity. Since oak forests covered rich sites at low elevations, the majority of these have been converted into agricultural land. However, oak trees constituted a valuable base for human life in the past. The fruits served as a nutritional base for their animals and the wood was invaluable for construction, tools and shipbuilding. Oak was therefore extensively planted and Quercus silviculture was developed at an early date (Krahl-Urban, 1959; Thirgood, 1971). In France. oak silviculture for shipconstruction was given active encouragement by Colbert as early as 1661: around 1700. Carl XII established oak stands in Sweden with seed imported from Poland (Krahl-Urban, 1959).

Nineteen oak species are natural to the former USSR. But more than 60 species have been introduced from different regions of the world; most have been successful, reproduce under plantation conditions (Trofimenko, personal communication) and hybridize with local populations.

978)
197
smann,
t; Krüse
1974
I; Mitchell,
1950;
'Münch,
(Neger/
species
(Quercus)
oak
. European
Table II

Name	Also known as:	Natural range	Top height (m)
Deciduous (15 species) <i>a robur</i> L <i>a pedunculiftora</i> K Koch <i>a virgiliana</i> Ten <i>a petraea</i> (Matt) Liebl <i>a dalechampii</i> Ten <i>a dalechampii</i> Ten <i>a dalechampii</i> Ten <i>a cerris</i> L <i>a pubescens</i> Willd <i>a Frainetto</i> Ten <i>a castaneifolia</i> CA Mey <i>a prienaica</i> Willd <i>a payrenaica</i> Willd <i>a pontica</i> KL Koch <i>a congesta</i> Presl <i>a mas</i> Thore <i>a polycarpa</i> Schur	Q pedunculata Erh Q rhodopea Vel Q rbodopea Vel Q robur var tenorei DC; Q dalechampii Wenz non Ten Q sessiliflora Salisb Q lanuginosa Thuill Q lanuginosa Thuill Q conferta Kit; Q hungarica Hub; Q Frainetto Ten; Q pannonica Booth Q toza DC; Q tauzin DC Q lusitanica Webb non Lam	Europe, SW Asia, N Africa Balkans, E Romania, Asia Minor SE Europe Europe, W Asia S Italy S Europe, W Asia, Caucasus S Europe, W Asia, Caucasus S Europe, W Asia, Caucasus S france, N Algeria S Europe S Europe S Europe S France, N Spain SE Europe, Asia Minor	55 45 45 45 45 35 40 20 25 25 25 26 6 6 6 15
Evergreen (9 species) <i>Q ilex</i> L <i>Q suber</i> L <i>Q suber</i> L <i>Q coccifera</i> L <i>Q infectoria</i> Oliv <i>Q macrolepis</i> <i>Q ballota</i> Desj <i>Q canariensis</i> Willd <i>Q lusitanica</i> Lam <i>Q trojana</i> Webb Hybrids (4 species) <i>Q trojana</i> Webb <i>Q trojana</i> Webb	Q occidentalis Q aegilops Lam non L; Q gracea Kotschy Q mirbeckii Durien non sensu Webb Q macedonica A DC; Q grisebachii Kotschy nat hybr Q cerris x Q suber nat hybr Q ilex x Q puber nat hybr Q ilex x Q petraea Q hybrida Bechst (nat hybr Q petraea)	S Europe S Europe, N Africa Mediterranean coast Greece, Asia Minor Greece, Asia Minor, S Italy Algeria, Spain, Portugal, Greece Spain, N Africa Spain, Portugal, Marocco Yugoslavia, Greece Spain, Portugal, Marocco Creinating from UK (Essex) Originating from UK (Essex) Driginating from UK (Essex)	20 20 5 10-15 15 15 15 15 15 15

#### Variation in European oak species

The transfer of populations had occurred over considerable distances. Large quantities of oak seed (eg, up to 4 000 tonnes annually) were imported to Germany mainly from southeastern Europe during the last century (Lüdemann, 1962). These stands hybridized with local populations. Therefore the pattern of variation we find in the economically important oak species today may be far from natural. Studies of phenotypic variation in 'natural' populations generally exhibit a surprisingly high variability in all characters studied. Growth, stem form, crown morphology, formation of epicorms, wood characters, flushing, bud set, lammas shoot formation and attack by Microphaera alphitoides and Tortix viridana, for example, were found to differ from one population to another and guite often were even more variable within stands (Krahl-Urban, 1959; Weiser, 1964). Leaf number per branch unit and leaf size vary with location and stand age, eq, in Q cerris, Q frainetto, Q pedunculiflora, Q petraea, Q pubescens and Q robur (Dissescu and Coca, 1973). The variation in leaf characteristics decreases, however, with age (Semerikov, 1974). Pollen size and structure are different for species groups and for species. Smit (1973) divides Quercus pollen grains into 3 groups according to their morphology: 1) Q robur/petraea type; 2) Q ilex/coccifera type; and 3) Q suber type.

Colombo *et al* (1983) were able to differentiate between the species of the Mediterranean area on the basis of pollen morphology and size. However, individual variability is considerable and sampling has to be extensive.

Kissling (1977) studied the hairs on the lower side of the leaves of *Q* pubescens, *Q* petraea, *Q* robur and *Q* cerris and found that these were a good character for differentiating the 4 species. The hybrid forms had heteromorphous hairs which were intermediate between those of the parent species. The variability in all characteristics observed was considerable within the species.

For the *Quercus* species with extended natural ranges, such as *Q robur* and *Q petraea* (fig 1) certain geographical trends can be observed with latitude, longitude and elevation. Since all these studies of phenotypic variation within and between stands do not enable separation of genetic and environmental components, only a few are discussed in more detail in this paper.

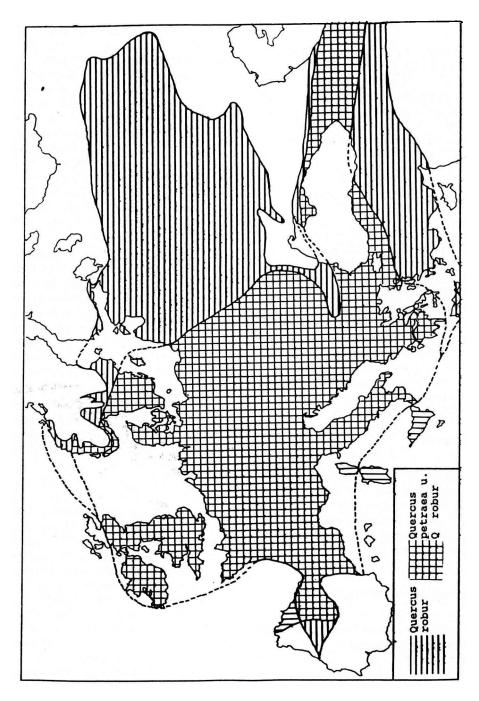
#### INTRASPECIFIC VARIATION

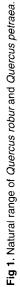
The intensity of research into intraspecific variation is largely dependent upon the economic importance of the species. Variability is greatly influenced by the extent of the natural range. Extreme differences exist between the oak species. Since almost no provenance or progeny studies have been carried out with oak species other than Q robur and Q petraea, these will be discussed first. I am aware that not all the literature can be covered by our central system and I am grateful to those colleagues who have provided me with additional information on provenance and progenv tests which have not vet been published.

#### Quercus cerris and Quercus dalechampii

A comparative plantation with 9 oak species was established in 1982 in Levice Forest Enterprise in West Slovakia. Leaf area (Masarovicova and Pozgaj, 1988) was followed for 3 of these species. Variability in individual trees within the species Q cerris and Q dalechampii was larger than between the species.







#### Quercus conferta

Morphological variability of *Q conferta* within the Strandsha Mountains has been studied by Garilov and Stojkov (1978). Thirtyfive morphological forms have been described and 3 ecological forms differentiated. The stem form is better in the mesophillous form and worse in the xerophytic form.

#### Quercus ilex

The growth of 2-year-old seedlings of 46 provenances was correlated with acorn size but not with site parameters or geographic variables of the location of origin (Bonani *et al*, 1988). Local provenances were slow growing. Pollination occurred between individuals which flower synchronously (Yacine and Lumaret, 1988). Variability in phenology was found to be considerable both between individuals within a stand and between populations (Yacine and Lumaret, 1989).

#### Quercus suber

The species is subdivided into 4 intraspecific taxa depending upon the lifespan of leaves and duration of acorn development (1 or 2 years), (Globa-Mikhailenko, 1973). The high variability of these characters in the species is demonstrated.

#### Quercus petraea and Quercus robur

The variability of these species is affected by environmental and genetic factors. The environment of the habitat of both species is very variable. Within its natural range (fig 1), *Quercus petraea* covers an elevational range from sea level up to 600 m in the Harz mountains, 975 m in the Black Forest, 1 185 in the Central Alps and 1 600 m in the French Alps (Rameau et al, 1989). Q robur remains about 200-300 m lower in the mountains. According to Krahl-Urban (1959), Q petraea has its optimum in France between the Seine and the Loire, in Germany in Spessart, the Pfälzer Forest, the Mosel region, the north-eastern plains of Lower Saxony, Mecklenburg, Pommern, and Brandenburg, and also in Croatia and Bosnia. Q robur grows best in the Rhine valley, in the Danube-Drau-Save (Slavonia) lowlands and in northern Germany. The genetic component is influenced by the species itself.

Q robur has a sequence of subspecies and Menitzky (1971) concluded that Q pedunculiflora Koch, Q longipes Stev and Q erucifolia Stev are not autonomous species, but form the southern subspecies of Q robur. Their formation was substantially influenced by introgressive hybridization with xerophytic oaks, especially Q pubescens and to a lesser degree Q petraea.

*Q virgiliana* Ten is an intermediate form between *Q robur* and *Q pubescens*. *Q pedunculiflora* and *Q virgiliana* are listed as separate species here following Krüssmann (1978) (table II), in spite of the fact that they could also be ranked as subspecies.

For *Q petraea*, 4 subspecies have been described (Jovanović and Tucović, 1975): Q petraea Liebl ssp petraea Menits, Q petraea Liebl ssp iberica (Stev) Krassil, Q petraea Liebl ssp dshorchensis (Koch) Menits and Q petraea Liebl ssp medwediewii (Camus) Menits. Q dalechampii Ten is an intermediate form between Q pubescens and Q petraea in the contact zones of both species; it is however, kept separate here too. Studies on intrapopulation variability of Q petraea show differences in leaf shape and size, such as platyphyllous, laciniate and longifoliate (Schwarz, 1936-1939), which have been separated into different varieties.

For *Q* robur and *Q* petraea, a number of provenance experiments have been established since the beginning of this century (table III). The information obtained from these experiments is the basis of the following sections of this paper.

#### Hybridization

A discussion of variability in these species is not possible without looking into their hybridization. Since this topic has been treated by Rushton and others (this volume) I will present here only some major results. Experiments with controlled pollination demonstrate that hybridization of *Q robur* and *Q petraea* is easier with *Q robur* as the mother (Dengler, 1941; Aas, 1988, 1990). Considerable differences in crossability exist on an individual level, covering the whole range from infertility to full fertility as compared to the within-species crosses.

It is of interest that isolation seems to be more developed in *Q petraea* as compared to *Q robur*. One could speculate that adaptation to the more specific site conditions of *Q petraea* (dry, fewer nutrients) needs higher specialization and that this can only be maintained by better protection against introgression. *Q robur*, on the other hand, usually grows under more optimal ecological conditions and thus can maintain a broader gene pool.

Morphological studies show that in addition to pure and mixed stands of both species, there are also stands with hybrid forms and stands in which the latter forms prevail (Burger, 1921; Seitz, 1923; Oppermann, 1932; Krahl-Urban, 1959; Cousens, 1965; Gardiner, 1970; Olsson, 1975a; Rushton, 1978, 1983; Dupouey, 1983, Spethmann, 1986b; Lower Saxonomy Forest Research Institute, Escherode, 1986– 1991) (fig 2). Depending upon the ecological conditions of the site, one or the other can be dominant. On rich, humid sites, *Q* robur usually prevails and on warm, dry sites *Q* petraea is dominant. On sites with a mosaic pattern of dry and wet areas as in the mountainous regions of Germany, both species are sympatric and show intensive introgression.

#### Leaves

Numerous studies have compared leaves of both species (*eg* Oelkers, 1913; Rushton, 1976, 1978; Staszkievicz, 1970). Some characteristics are typical of the species; however, a continuous variation exists from one species to the other. Willkomm (1875–1887) considered that *Q robur* had the highest variability of all broad-leaved tree species, mainly in the size of the leaves, their shape, crenature, structure and leaf color.

Semerikov (1974) suspected a stabilizing selection for leaf characteristics of isolated populations. The first statistical analysis for the separation of Q robur and Q petraea, using leaf and fruit characteristics, was made by Oelkers (1913), who regarded both species as subspecies. He also observed the phenological variation within and between the species. He found considerable variation in all characteristics. Burger (1914) summarized the knowledge of morphological differences in both species and established a provenance experiment in the nursery.

#### Phenology

Under the same site conditions, *Q robur* has a longer vegetative period with earlier flushing and later bud set. However, extreme provenance differences exist (Krahl-Urban, 1959). Provenances from regions with shorter vegetative periods flush earlier (Oppermann, 1932), but this trend is not consistent (Cieslar, 1923).

Reference	No of prov/species	Year planted	Country	Origin
Kienitz (1879)	8 / Q petraea	1877	Germany	Germany
$\operatorname{Reflitz}(1079)$	57 / Q robur	1877	Germany	Germany
Cieslar (1923)	1 / Q petraea	1905 mostly	Austria	Europe
0100141 (1020)	21 / Q robur	1905 single	Austria	Europe
		progenies		_
Hauch (1909, 1915, 1916, 1925)	13 / <i>Q robur</i>		Denmark	Europe
Oppermann (1932)	90 / <i>Q robur</i>	1911 + single	Denmark	Europe
Duman (1001 1040)	trees and provenan		O ultra da a d	Out it and a state
Burger (1921, 1949)	3 / Q robur	1922	Switzerland	Switzerland
	6 / Q petraea	1922	Switzerland	Switzerland
	3 / Q robur	1926	Switerland	Switzerland
	2 / Q petraea	1926	Switzerland	Switzerland
	7 / Q robur	1935	Switzerland	Switz + Yg
	3 / Q petraea	1935	Switzerland	Switz + Hung
Johnsson (1952)	15 / <i>Q robur</i>	1940 (81 progenies)	Sweden	Sweden
Krahl-Urban (1959)	7 / Q petraea	19391942	Germany	Germany
	2 / Q robur	1939–1942	Germany	Germany
	3 / Q petraea	1941	Germany	Germany
	1 / Q robur	1941	Germany	Germany
	50 / <i>Q petraea</i>	1950	Germany	Germany
	50 / <i>Q robur</i>	1950	Germany	Germany
	9 / Q petraea	1952	Germany	France, UK,
				Sweden, Denmark
	23 / Q petraea	1955	Germany	Germany
	11 / Q robur	1955	Germany	Germany
	29 / Q petraea	1956	Germany	Germ + Yug
	10 / <i>Q robur</i>	1956	Germany	Germ + Yug
Kostov (1968)	9 / Q robur		Bulgaria	Bulgaria
Fober (1968)	2 / Q petraea		Poland	Poland
	7 / Q robur		Poland	Poland
Patlai and Boiko (1977)	20 / <i>Q robur</i>		Ukraine	Former USSR
Rachwal (1982)	1 / Q petraea	1976	Poland	Poland
	14 / Q robur	1976	Poland	Poland
Kleinschmit <sup>a</sup>	22 / Q robur	1983	Germany	France / Germ
	17 / Q petraea	1984	Germany	France, UK, Germ
Madsen <sup>a</sup>	19 / Q petraea	1989	8 countries	8 countries
Kleinschmit <sup>a</sup>	183 / Q petraea	1990	Germany	Germany

Table III. Provenance (prov) experiments with Quercus robur and Quercus petraea.

<sup>a</sup> Not published.

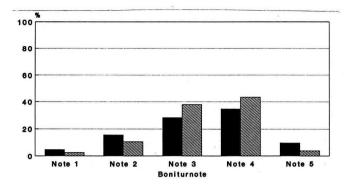
Burger (1921) compared *Q* robur and *Q* petraea from the same region around Zurich for flushing and bud set. Earlier flushing at a young age was found in *Q* petraea, while at advanced ages there were no differences between the species. After germination, leaf color is red in *Q* robur. Flowering and seed ripening were synchronous with considerable individual differences within species.

Hauch (1909) found late flushing provenances from Slavonia and Galicia, early flushing provenances from Hungary and other southern sources. The differences between the results of Krahl-Urban (1959) and Burger (1921) can easily be explained by ecotypic variation and sampling. We studied 198 *Q* robur stands and 183 *Q* petraea stands from northern Germany in the nursery. The frequency distribution for provenance mean flushing is given in figure 3. From this figure, it is obvious that the 2 species do not differ significantly in flushing time. *Q* robur is more represented at the extremes. As early as 1923, Cieslar found considerable ecotypic variation in flushing but a more clinal pattern with bud set with continental

relative frequency \$ 40 30 20 10 Pure species Up to 10% > 20% Prevailing Up to 20% introgression (Q robur, introgression introgression introgression Q petraea) forms and other and other forms species species

Fig 2. Distribution of oak stands in northern and western Germany.

#### J Kleinschmit



**Fig 3.** Flushing of oaks provenances (21 May 1991). Frequency distribution of provenances means. *Quercus robur*, *Quercus petraea*; 1: not flushed; 5: leaves fully developed.

and northern provenances occurring early, southern and oceanic provenances occuring late. Menitsky (1971) stated that clinal variation was hardly noticeable in oak. Variation in flushing of mother trees is clearly inherited by their progenies, but there was no correlation between growth and flushing in Oppermann's studies (1932).

Different provenances from all over Europe of the same species show greater differences in flushing than between individuals of the different species at the same location (Burger, 1949). For German provenances, the individual variability in phenological traits is larger than between provenance means (Cieslar, 1923).

Bud set is earlier in Q petraea at the same location. Considerable differences in leaf yellowing and fall were observed between individuals of Q robur at the northeastern limit of the natural range (Danilov *et al*, 1972). Late yellowing leaves have higher transpiration rates and lower soluble carbohydrate contents.

Phenological characteristics of Q robur were also studied by Jevlev (1972a,b,c)

and compared in provenance plantations. Henrik (1973) found a 7-day difference in flushing and a 3-day difference in bud set in stands of *Q robur* in Poland. These were not correlated with wood characters. Krahl-Urban (1959) described provenance differences in flushing of 3 weeks between Slavonian (*Q robur tardissima*) and German provenances.

In the Voronezh region, late flushing oaks show higher resistance to late frost and are therefore recommended for cultivation (Verchenko, 1975). On the other hand, late flushing provenances have a maximum water demand in July and transpiration exceeds early provenances by 31%; therefore Silina (1951) recommended planting early flushing provenances on elevated areas where little water is available.

Southern provenances set buds later and are more sensitive to early frost (Cieslar, 1923). Provenances from central France and the UK, for example, are less resistant to winter frost in central Germany and Denmark than local provenances (Oppermann, 1932; Krahl-Urban, 1959). Northern provenances set buds earlier (Kienitz, 1879) and are more resistant to early frost (Cieslar, 1923); however, they do not use the growth potential of southern regions (Oppermann, 1932).

Lammas shoot formation is more frequent in *Q robur* (Krahl-Urban, 1959; Jovanović and Tucović, 1975) and thus susceptibility to *Microsphaera alphitoides* is higher (Rack, 1957). But again, provenance differences and individual variability are considerable. Late bud-setting provenances have a high incidence of lammas shoots and thus high susceptibility to *Microsphaera alphitoides* and early frost.

Summarizing the research on phenology one can state: clinal and ecotypic patterns of variation exist side by side. Bud set shows a clearer clinal variation pattern than flushing. Individual variation is considerable and exceeds variation between provenances of limited areas.

#### Form

There are some general species descriptions showing the typical differences between *Q* robur and *Q* petraea (Burger, 1921; Krahl-Urban, 1959; Jovanovic and Tucović, 1975). Crowns of *Q* robur are usually irregularly forked with widely spaced, vigorous, crooked branches mainly in a horizontal plane. Monoaxiality is rare. *Q* petraea, on the other hand, has a more regular crown with thinner branches, which are more evenly distributed and at a more acute angle.

This general description excludes the high variability within populations, between provenances and the introgression problem. Both species show high variabilities in crown types, as demonstrated by Oppermann (1932) and Krahl-Urban (1959); these are inherited. Koloszar (1987) demonstrated that the excellent form of *Q* robur tardissima from Slavonia is maintained under a variety of plantation conditions. Narrow-crowned oaks are especially

adapted to urban conditions and selected for this purpose (Thompson, 1986). Extreme variability in form can occur, as described by Oppermann (1932), like pendula, fastigiata, pyramidalis and creeping, straight or crooked trunks. Hauch (1916-1921), Cieslar (1921), Oppermann (1932) and Krahl-Urban (1959) found a close relationship between the shape of the crown and the trunk of the mother trees and their progenies. The same was true for stands with good and bad form. Oppermann gave the frequency distribution for progenies of good and bad stands at age 17 years: good stands had 10 good, 3 medium and 2 bad progenies; bad stands had 0 good, 1 medium and 5 bad progenies. Including stand- and single tree - progenies in the comparison, Oppermann found that: good mother trees had 61% good, 25% medium and 14% bad progenies; bad mother trees had 15% good, 26% medium and 59% bad progenies.

Within more limited geographically defined regions, there is a clear indication that stem form and crown form are under strict genetic control.

Krahl-Urban (1959) found high heritability for forking, multiple leader and stem straightness in progeny tests.

The transfer of provenances from a milder climate with associated frost damage is reflected in worse stem form and slower growth. But there are some broadly adaptable provenances. Early flushing can be associated with late frost damage and the resultant form defects. Generally, *Q robur* provenances from Lipovljana in Croatia and from South Bohemia had the best stem form (Cieslar, 1923; Oppermann, 1932; Krahl-Urban, 1959) under different growing conditions.

Krahl-Urban (1959) found 50-70%straight *Q* robur trees in progenies of stands in the Save Valley, 25-30% in *Q* petraea from Slavonia, 20% in *Q* pe*traea* from the Spessart Mountains and 0% in *Q robur* from Haste in Lower Saxony.

The general opinion is that crown form and stem form are better with acute branch angles than with broad crowns (Cieslar, 1921; Hauch, 1916-1921), but timber quality may be inferior with acute branches. Oak from The Netherlands had exceptionally good form in Denmark, but growth was somewhat slower (Oppermann, 1932).

Davidova (1970) reported that phenotypic selection gave satisfactory results in form among > 313 trees tested.

#### Growth

Juvenile growth of oak is influenced by acorn weight. This may be one of the reasons for the better early growth of *Q robur* (Burger, 1921; Krahl-Urban, 1959; Jovanović and Tucović, 1975). Influence of seed weight only disappears after 12–15 years (Cieslar, 1923). There is no clear geographic trend in growth potential, but the climate of the location of origin is reflected in the progenies (Cieslar, 1923). Variation in leaf size seems to be weakly correlated with growth, with oceanic origins having smaller leaves (Cieslar, 1923).

Provenance variation can be extraordinary. Krahl-Urban (1959) found > 100% differences in height growth at age 6 years. These differences may continue at later ages. Late flushing Q robur provenances from Slavonia were not only better in stem straightness and in lack of epicorms but also 40% superior in volume growth compared with local German provenances at age 69 years (Hesmer, 1958). These provenances are not susceptible to attack by Tortrix viridana. In their natural range in Slavonia, considerable variation exists in stem form over short distances. The percentage of forking is especially low in Lipovljana and high in Otok and Krstovi (Krahl-Urban, 1959).

Northern provenances usually display a slower growth rate (Oppermann, 1932; Naidenova and Kostov, 1979). Good stem form is correlated with good growth over limited areas (Oppermann, 1932). In Bulgaria, early flushing trees within provenances displayed better growth (Kostov, 1983). Among German provenances, volume production may differ by as much as 100% at age 35 years. Non-indigenous provenances may be included in the comparison. Similar differences have been described by Oppermann (1932) for Danish provenance experiments. Growth potential shows more ecotypic than clinal variation. Quite often, phenological characteristics seem to be correlated with growth characteristics.

#### Wood and bark

As early as 1893–1894 Hartig studied the variability of oak wood characters and the effect of environmental influences on them. There are some minor differences between Q robur and Q petraea wood characteristics (Huber *et al*, 1941). Q robur has darker and more compact heart- and sapwood as compared to Q petraea (Jovanović and Tucović, 1975). To what degree these differences are due to the variations in humidity and nutritional levels of the respective sites remains questionable. Krahl-Urban (1959) provided a good summary of the earlier studies in oak wood characters and their variability.

Most recent studies have been concentrated on within-population variation. Polge (1984) detected considerable variability between trees in most wood characters studied and considered, like Lanier (1985), that genetic improvement was possible. Birot *et al* (1980) found significant individual differences in spiral grain. Nepveu *et al* (1981) studied infradensity, early wood percentage, percentage of vessels, fibers and rays in *Q robur* and *Q petraea* using clones and described high heritabilities for infradensity and earlywood percentage. In a study of Q robur grafted clonal material, Nepveu (1984a,b) reported high variability. Early wood percentage was under more strict genetic control than vessel percentage. Basic density showed high heritability and shrinkage low heritability. Savill (1986) studied shake in Q robur and Q petraea and described high variability. Early wood vessel size was significantly correlated with shake. Nikolov et al (1981) detected significant correlations between wood density and flushing in Q robur. Early flushing trees with rough bark had the highest basic density and widest rings with maximum latewood percentage. Similar results were reported by Jevlev (1972a,b,c). The mechanical properties of early flushing forms of Q robur have 10-14% higher values than those of late flushing forms.

Bark structure of *Q robur* is coarser than that of *Q petraea* (Klepac, 1957; Krahl-Urban, 1959; Jovanović and Tucović, 1975). However, a high variability exists on individual tree levels within populations. Significant influences of tree age and competition on bark structure were observed (Krahl-Urban, 1959). No correlation between bark structure and wood characteristics could be detected by Schulz (1954). Jevlev (1972a,b,c) studied different bark types in the Voronezh reserve and described 6 different forms, 2 of which showed differences in wood characteristics.

Wood quality is negatively influenced by epicorms. Late flushing oak (*Q robur tar-dissima*) forms fewer epicorms, harder and more durable wood and narrower sapwood. Within provenances, there also seems to be considerable variability in the potential to form epicorms.

R Kleinschmit has selected trees free from epicorms for a seed orchard since 1960. This seed orchard is flowering and included in progeny testing.

#### Roots

Root systems have been studied for young plants under comparable conditions. Burger (1921) and Krahl-Urban (1959) found more intensive root systems for *Q petraea* with a considerable variability in root percentage and structure within species. Jovanović and Tucović (1975) reported that young plants of *Q robur* have a superior root system to that of *Q petraea. Q robur* roots were found to be less sensitive to waterlogging than other oak species (Colin-Belgrand *et al*, 1991) and photosynthesis is less influenced by waterlogging. *Q robur* roots can penetrate compacted soil and improve it (Oppermann, 1932).

#### Seed and flowering

On average, the seed of Q robur is bigger than that of Q petraea (Oelkers, 1913; Burger, 1914, 1921), but there is a wide overlap between the species. The best characteristics for species differentiation are the dark longitudinal strips on Q robur seed (Oelkers, 1913) and the relationship between length and diameter of acorns, which is > 1.6 for *Q* robur (Burger, 1914). Provenance differences in size are bigger than species differences (Krahl-Urban, 1959). The 1 000-seed weight ranges from 2 900 to 4 200 g for Q petraea and from 3 000 to 5 450 g for Q robur on a provenance mean level. Seed size has an influence on initial growth.

Seed shape in *Q* robur can be quite different even between neighboring trees (Kienitz, 1879). Southern sources were found to have higher variability than northern sources. Petrov (1975) described considerable variability in all seed characters studied in 117 trees of the Alma Ata region. Peduncle length was most variable; length, diameter and form were the most stable. But a high variability among acorns the same tree (Oppermann, 1932; Kleinschmit, 1976), which is dependent upon the time of ripening, the year and the position.

*Q petraea* seed germinates earlier. It can germinate on the tree in autumn. Germination capacity rapidly decreases with length of storage (Szczotka, 1978; Tylkowski, 1982; Suszka and Tulkowski, 1983).

The pollen grains of *Q* robur and *Q* petraea have very similar exine and intine structures. The pollen grains have a regular oval form with 3 longitudinal scars symmetrically arranged and are  $30-45 \mu m$  in size (Jovanović and Tucović, 1975). Intraspecific variation is higher than interspecific variation. Pollen dimensions are greater in *Q* petraea (Olsson, 1975b). Trees with abnormal leaf forms show pollen which may be of a hybrid nature. Rushton (1976) compared pollen of *Q* robur, *Q* petraea and suspected hybrid trees and described a broad overlap in both species but with a higher variability in the putative hybrids.

One male catkin contains > 550 000 pollen grains which can be transported 60–70 km at elevations up to 3 000 m (Pianitzky, 1954). The maximum pollen concentration is, however, within 100–200 m (Jovanović and Tucović, 1975). Since protandry is common, self-fertilization is reduced. Pollen germination is better on the stigma of other genotypes than on that of the parent trees.

Usually flowering starts at 50–70 years. Early and late flowering trees exist in populations. We found fertile seed on trees as young as age 7 years in plantations. Population differences in flowering are also described for *Q robur* var *praecox* Czern var *tardiflora* Czern (Jovanović and Tucović, 1975).

Flowering is irregular with 3- to 10-year intervals between good seed years, depending upon climate. Some trees bear seed at more frequent intervals (Litsharev, 1969). Flower variability was used for classification into several types (Kravtsova, 1968). Abnormal flowers occur with bisexual or female flowers on male catkins (Piatnitsky, 1954). Numbers of acorns are low in relation to flowers formed with high individual variabilities ranging from 0 to 30%.

#### DISCUSSION

European oak species are not strict biological species but hybridize naturally in the contact zones with other species. This increases natural variability considerably and makes it difficult to draw clear boundaries. From a practical point of view, it is nevertheless meaningful to maintain the binomial system, as discussed by Burger (1975) for the North American oaks. Evolutionary differentiation parallels ecological differentiation and this is reflected in the patterns of variation. This variation is a combination of clinal variation (eg for bud set) and ecotypic variation (eg flushing, growth, form). Ecotypic variation prevails, however. Adaptation to climate is not only reflected in phenological traits but also in survival. Southwestern provenances in particular show high losses when planted in northern or eastern countries and may exhibit extreme growth depressions due to frost damage. These injuries in return are reflected in the shape of the trees. Therefore phenotypic selection only makes sense if the material is grown under similar climatic conditions. If environmental conditions are changed drastically, lack of phenological adaptation has a series of negative consequences. However, broadly adaptable provenances exist which perform well even under different climatic conditions of the plantation site. Q robur from certain locations in Slavonia seems to constitute such provenances.

The natural pattern of variation in oaks is superimposed by a man-made artificial pattern due to provenance transfer, plantation activities and subsequent hybridization. This considerably complicates the description of oak variability and sometimes makes it impossible to trace what was natural variation and what was artificial.

For a practical approach, intensive testing and selection of populations and single trees seems worthwhile due to the considerable variation available in growth and quality traits. The possibilities for genetic improvement of oaks have been discussed elsewhere (Gathy, 1969; Beuschel, 1975; Kelinschmit *et al*, 1975a,b; Davidova, 1977; Kleinschmit and Svolba, Molotkov and Davydova, 1979; Mol'chenko, 1982; Tishchenko, 1982; Spethman, 1986a; Meier-Dinkel, 1987; Harmer, 1989).

Studies on susceptibility of European oaks to oak wilt disease and the relationship between growth and timber quality for veneer production are important topics for future research.

The long rotations of oak trees make it particularly important to choose welladapted, fast-growing reproductive material of high quality when plantations are established.

#### REFERENCES

- Aas G (1988) Untersuchungen zur Trennung und Kreuzbarkeit von Stiel- und Traubeneiche (*Quercus robur* L und *Quercus petraea* (Matt) Liebl). Dissertation, Univ Munich
- Aas G (1990) Kreuzbarkeit und Unterscheidung von Stiel- und Traubeneiche. Allg Forstz 45, 219-221
- Beuschel G (1975) Untersuchungen über die Vererbung und umweltbedingte Veränderung quantitativer und qualitativer Eigenschaften bei freiabgeblühten Traubeneichen. Dissertation, Univ München
- Birot Y, Dufour J, Ferrandes P, Teissier Du Cros E, Azouf P, Hoslin R (1980) Variabilité

de l'angle du fil du bois chez quelques feuillus : hêtre, chêne et *Eucalyptus dalrympleana. Ann Sci For* 37, 19-36

- Bonani S, Cappelli M, Tauri L (1988) Research on interspecific variation in holm oak (Quercus ilex). Third preliminary note: growth in the nursery during the first two years. Atti Ist Ecol Selvicolt, Univ Studi Padova 5, 39-70
- Burger H (1921) Über morphologische und biologische Eigenschaften der Stiel- und Traubeneiche und ihre Erziehung im Forstgarten. *Mitt Schweiz Centralanstalt Forstl Versuchswesen* 11, 306-376
- Burger H (1949) Einfluß der Herkunft des Samens auf die Eigenschaften der forstlichen Holzgewächse. VII. Mitt Eiche Mitt Schweiz Anst Forstl Versuchswesen 26, 59, 9-90
- Burger WC (1975) The species concept in *Quercus. Taxon* 24, 45-50
- Camus A (1938–1939) Monographie du genre *Quercus*. Texte Paris 2, 195-378
- Cieslar A (1923) Untersuchungen über die wirtschaftliche Bedeutung der Herkunft des Saatgutes der Stieleiche. *Centralbl Ges Forstwes* 49, 97-149
- Colin-Belgrand M, Dreyer E, Biron P (1991) Sensitivity of seedlings from different oak species to waterlogging: effects on root growth and mineral nutrition. *Ann Sci For* 48, 193-204
- Colombo PM, Lorenzoni FC, Grigoletto F (1983) Pollen grain morphology supports the taxonomical discrimination of Mediterranean oaks (*Quercus*, Fagaceae). *Plant Syst Evol* 141, 273-284
- Cousens JE (1965) The status of the pedunculate and sessile oaks in Britain. *Watsonia* 6, 161-176
- Danilov MD, Leukhina TA, Federov PN, Kudryavtseva MV, Petrova IN, Grigor'ev AJ (1972) The ecological and physiological characteristics of forms of *Quercus robur* differing as regards time of leaf yellowing and fall. *Sb Tr Mariisk Politekhn Inst* 59, 211-221
- Davidova NJ (1970) Ocenka pljusovih derevjev duba po semenomu potomstvu. *Lesn Genet Selekc. Petrozavodsk* 251-257
- Davidova NJ (1977) Results of long-term trials of oak seed progeny. *Lesovod Agrolesomeli*or 48, 10-15

- Dengler A (1941) Bericht über Kreuzungsversuche zwischen Trauben- und Stieleiche und zwischen europäischer und japanischer Lärche. *Mitt Akad Dtsch Forstwiss* 1, 87-109
- Densior LK (1970) O vosmoznosti selekciji duba cerescatovo na ustojcivost protiv obrazovanija morozobaja. *Lesn Genet Selekc Petrozavodsk* 236-242
- Dissescu G, Coca C (1973) Variation in the number of leaves in the genus *Quercus*, in relation to species and tree age. *Rev Padurilor* 88, 362-367
- Dreyer E, Colin-Belgrand M, Biron P (1991) Photosynthesis and shoot water status of seedlings from different oak species submitted to waterlogging. *Ann Sci For* 48, 205-214
- Dupouey JL (1983) Analyse multivariate de quelques caractères morphologiques de populations de chênes (*Quercus robur* L et *Quercus petraea* (Matt) Liebl) du Hurepoix. *Ann Sci For* 40, 265-282
- Gardiner AS (1970) Pedunculate and sessile oak (*Quercus robur* L and *Quercus petraea* (Mattuchka) Liebl). *Forestry* 43, 151-160
- Garilov T, Stojkov H (1978) Morphologische und ökologische Formen bei der ungarischen Eiche (*Q conferta* Kit) im Strandsha Gebirge. *Gorskostop Nauka* 15, 12-28
- Gathy P (1969) Contribution à l'étude de la génétique des chênes. 2nd World Consul For Tree Breeding. Washington 1969. *Proc FAO*, 2, 979-987
- Globa-Mikhailenko DA (1973) The development of forms in the genus *Quercus*. *Byull Gl Bot Sada* 88, 35-38
- Grandjean G, Sigaud P (1987) Contribution à la taxonomie et à l'écologie des chênes du Berry. *Ann Sci For* 44, 35-65
- Harmer R (1989) Selection of superior oak. Research information note. *For Commun UK* 149, 1-2
- Hartig R (1893) Untersuchungen über den Wachstumsgang und Ertrag der Eichenbestände des Spessarts. *Forstl Naturwiss Z* 2, 249-269
- Hartig R (1894) Untersuchungen über die Entstehung und die Eigenschaften des Eichenholzes. *Forstl Naturwiss Z* 5, 193-203
- Hauch LA (1909) Erblichkeit bei Buche und Eiche. Centralbl Ges Forstwes 35, 333-348

- Hauch LA (1915) Proveniensforsög med Eg I. Forstl Forsøgsvaes Dan 4
- Hauch LA (1916–1921) Proveniensforsög med Eg II. Forstl Forsøgsvaes Dan 5
- Hauch LA (1925-1928) Proveniensforsög med Eg III. Forst/ Forsøgsvaes Dan10
- Henrik J (1973) Phenological forms of *Quercus robur. Sylwan* 117, 67-69
- Hesmer H (1958) Wald und Forstwirtschaft in Nordrhein-Westfalen. *Hannover* 1958
- Huber B, Holzheide W, Raack K (1941) Zur Frage der Unterscheidbarkeit des Holzes von Stiel- und Traubeneiche. Holz als Roh- und Werkstoff
- Jevlev VV (1972a) Phenological form and ecotypes of *Quercus robur* in the Voronezh reserve. *Tr Voronezh Gos Zapov* 18, 20-48
- Jevlev VV (1972b) Forms of *Quercus robur* differing in bark. *Tr Voronezh Gos Zapov* 18, 54-64
- Jevlev VV (1972c) Physical and mechanical properties of the wood of early and late forms of *Quercus robur*. *Tr Voronezh Gos Zapov* 18, 129-132
- Johnsson H (1952) Ungdomsutvecklingen hos stjälek, druvek och rödek. Sven Skogsvärdsforen Tidskr 2, 168-193
- Jovanovic M, Tucovic A (1975) Genetics of common and sessile oak (*Quercus robur* L and *Q petraea* Liebl). Ann For Zagreb 7, 23-48
- Kienitz M (1879) Über Formen und Abarten heimischer Waldbäume. Forstl Z 241-160/297-327
- Kissling P (1977) Les poils des quatre espèces de chênes du Jura (*Quercus pubescens*, *Q petraea*, *Q robur* et *Q cerris*). *Ber Schweiz Bot Ges* 87, 18 p
- Kleinschmit J (1976) Untersuchungen über Fallzeitpunkt und Eichelgewichte bei Stiel- und Traubeneiche. *Mitt Hessischen Landesforstverwalt* 14, 52-63
- Kleinschmit J, Svolba J (1979) Möglichkeiten der züchterischen Verbesserung von Stielund Traubeneiche (*Q robur* u *Quercus petraea*). III. Nachkommenschaftsprünfung von Eichenzuchtbäumen. *Allg Forst Jagdztg* 150, 111-120
- Kleinschmit J, Otto H, Sauer A (1975a) Möglichkeiten der züchterischen Verbesserung von Stiel- und Traubeneichen (Quercus)

*robur* and *Quercus petraea*). I. Inventur der Eichensamenplantagen. *Allg Forst Jagdztg* 146, 157-166

- Kleinschmit J, Otto H, Sauer A (1975b) Versuche zur Stecklingsvermehrung der Eiche. Allg Forst Jagdztg 146, 179-186
- Klepac D (1957) *Research into Bark Thickness* of Quercus robur and Quercus petraea. Sumarski Inst Zagreb internal report
- Kollmann F (1955) *Technologie des Holzes und der Holzwuchs-stoffe*, 2. Aufl Springer Verlag, Berlin
- Koloszar J (1987) Die slawonische Eiche in Ungarn. Forst Holzwirt 11, 293-296
- Kostov KD (1983) Survival and variation in height and diameter growth in some provenances of *Quercus robur*. Gorskostop Nauka 20, 4-14
- Krahl-Urban J (1953) Rassenfragen bei Eichen und Buchen. *Allg Forstz* 8, 477-480
- Krahl-Urban J (1957) Über Eichen-Provenienzversuche. *Silvae Genet* 6, 15-31
- Krahl-Urban J (1959) *Die Eichen*. Paul Parey Verlag, Hamburg, 288
- Kravtsova NV (1968) Morfologija pesticnik cvetkov raznik form duba. Apomiks i citoembriol rastenii Saratov, 131-135
- Krüssmann G (1978) Handbuch der Laubgehölze. Paul Parey Verlag, Berlin, 79-115
- Lanier L (1985) Production de bois de haute qualité technologique en futaie régulière. *Ann Gembloux* 91, 163-172
- Litsharev IN (1969) Zakonomernnosti formirovanija urozajev duba. *Probl Gorn Lesovod Sev Kaukaze Krasnodar* 150-166
- Lüdemann G (1962) Die Forstpflanzenanzucht in Kämpen und Forstbaumschulen Norddeutschlands. Dissertation, Univ Göttingen
- Masarovicova E, Pozgaj J (1988) Comparative analysis of the leaf area in three oak species – a methodical contribution. *Biologia* 43, 449-457
- Mayr E (1963) Animal Species and Evolution. The Belknap Press/Harvard Univ Press, Cambridge, MA
- Meier-Dinkel A (1987) Propagation of *Prunus* and *Quercus* by tissue culture. *In: Proc Eur Semin Wood Prod Harvesting.* Bologna 2, 76-83

- Menitsky JL (1971) Dubi kavkaza. *Izv Nauka* ANSSSR (Leningrad) 196
- Mitchell A (1974) *Die Wald- und Parkbaüme Europas.* Paul Parey Verlag, Hamburg, 233-254
- Mol'chenko LL (1982) Selection of plus trees by an integrated set of characters. *Lesn Khozy* 10, 33-36
- Molotkov PI, Davydova NI (1979) The use of bioelectric properties as an indicator of different growth and selection classes in oak trees. *Lesovod Agrolesome Lior* 55, 24-29
- Naidenova TS, Kostov KD (1979) Rate of photosynthesis and transpiration of *Quercus robur* in relation to seed origin. *Gorskostop Nauka* 16, 3-10
- Neger FT, Münch E (1950) *Die Laubhölzer.* Sammlung Göschen de Gruyter, Berlin Bd 718, 160 p
- Nepveu G (1984a) Déterminisme génotypique de la structure anatomique du bois chez *Quercus robur. Silvae Genet* 33, 91-95
- Nepveu G (1984b) Contrôle héréditaire de la densité et de la rétractibilité du bois de trois espèces de chêne (*Quercus petraea, Quercus robur* et *Quercus rubra*). Silvae Genet 33, 110-115
- Nepveu G, Garbaye I, Lemoine M (1981) Hérédité génotypique de la forme et de la qualité du bois de chêne. Reprise, développement et port en plantation de copies végétatives de chênes sélectionnés pour la qualité de leur bois. Ann Sci For 38, 531-532
- NFV (1990) Jahresbericht der Niedersächsischen Forstlichen Versuchsanstalt. Abt Forstpflanzenzüchtung, internal annual report 16
- Nikolov S, Denev D, Bl'Skova G, Dragozov I (1981) Structure and properties of the wood of some forms of the Vardim oak. *Gorskostop Nauka* 18, 28-36
- Oelkers J (1913) Stiel- und Traubeneiche, eine variationsstatistische Untersuchung. Z Forst Jagdwes 45, 18-45
- Olsson U (1975a) A morphological analysis of phenotypes in populations of *Quercus* (Fagaceae) in Sweden. *Bot Not* 128, 55-68
- Olsson U (1975b) On the size and microstructure of pollen grains of *Quercus robur* and *Q petraea* (Fagaceae). *Bot Not* 128, 256-265

- Oppermann A (1932) Egens Traeformer og racer. Forstl Forsøgsvaes Dan. XII, 400 p
- Patlai IN, Boiko AV (1977) Some features of shoot formation in oaks of different provenances. *Lesovod Agrolesomelior* 48, 79-83
- Petrov SA (1975) Variation in features of the reproductive organs of *Quercus robur* in SE Kazakhstan. *Lesn Zh* 2, 162-164
- Pitanitsky SS (1939) Hybridisierung der Eichen. Lesn Khoz 7, 1
- Pitanitsky SS (1954) *Selkcija Duba.* Golesbumizdat, Moscow-Leningrad, 147
- Polge H (1984) Production de chênes de qualité en France. *Rev For Fr* (No special), 34-48
- Rachwal L (1982) Provenance experiments with various species in Niepolomice forest. *Arbor Kornickie* 27, 367-389
- Rack K (1957) Untersuchungen der Anfälligkeit verschiedener Eichenprovenienzen gegenüber dem Eichenmehltau. *Allg Forst Jagdztg* 128, 150-156
- Rushton BS (1976) Pollen grain size in *Quercus* robur L and *Quercus petraea* (Matt) Liebl. *Watsonia* 11, 137-140
- Rushton BS (1978) *Quercus robur* L and *Quercuds petraea* (Matt) Liebl: a multivariate approach to the hybrid problem. 1. Data acquisition, analysis and interpretation. *Watsonia* 12, 81-101
- Rushton BS (1983) An analysis of variation of leaf characters in *Quercus robur* L and *Quercus petraea* (Matt) Liebl population samples from Northern Ireland. *Ir For* 40, 52-77
- Savill PS (1986) Anatomical characters in the wood of oak (*Quercus robur* L and *Q petraea* Liebl) which predispose trees to shake. *Commonw For Rev* 65, 109-116
- Schulz H (1954) Untersuchungen über die Bewertung von Eichen-stammholz. Dissertation Hann-Münden, Univ Göttingen
- Schwarz O (1936-1939) Monographie der Eichen Mitteleuropas und des Mittelmeergebietes. *Feddes Rep (Sonderbeih D)* 5, 72-173
- Seitz W (1923) Fragt die Eichen, wie sie wachsen! Z Forst Jagdwes 25, 321-331
- Semerikov LF (1974) Evaluation of stabilizing selection in populations of oak. *Ekologiya* 5, 5-10

- Shirnin VK, En'Kova EJ (1975) Quality of the wood of phenological varieties of *Quercus robur* in the conditions of the fresh oak forest type. *Genet Sel Semenorodstvo i Introduktsiya les Porod* 2, 169-174
- Silina AA (1951) Transpiration of early and late flushing races of oak in the forest-steppe zone. *Tr Inst Lesa* 41, 104-110
- Smit A (1973) A scanning electron microscopical study of the pollen morphology in the genus *Quercus*. Acta Bot Neerl 22, 655-665
- Spethmann W (1986) Stecklingsvermehrung von Stiel- und Traubeneiche. Schriften aus der Forstl. Fakultät der Univ Göttingen und der Nieders. *Forstl Versuchsanstalt* 86, 99
- Spethmann W (1986) Artbestimmung von zugelassenen Eichen-Beständen durch Untersuchung von Einzelblättern und Fruchtständen. Nieders Forstl Versuchsanstalt, internal report, 7 p Manuscript 17
- Staszkiewicz J (1970) Quercus robur L; Quercus sessilis Erb. In: Variability of Leaves and Fruits of Trees and Shrubs in the Forest Associations of the Bialowieza National Park. Monogr Bot 32, 222
- Suszka B, Tylkowski T (1980) Storage of acorns of the English oak (*Quercus robur* L) over 1– 5 winters. *Arbor Kornickie* 25, 199-229
- Szczotka Z (1978) Intensity of respiration in the embryo axes of *Quercus borealis* Michx and *Quercus robur* L acorns during storage and ageing under controlled conditions. *Arbor Kornickie* 23, 145-151
- Thirgood JV (1971) The historical significance of oak. In: Oak Symposium Proceedings. Northeastern For Exp Sta For Serv USDA, Upper Darby, PA, 1-18
- Thompson A (1986) Pillars of wisdom. *Hortic Week* 9, 20-21
- Tishchenko VYA (1982) The fruiting of *Quercus robur* in a clonal seed orchard. *Lesn Khoz* 11, 30-32
- Tylkowski T (1982) Height increment of 1-year shoots of the English oak (*Quercus robur* L) and the northern red oak (*Quercus borealis* Michx = Q rubra L) from 4-year-old roots of seedlings raised from acorns stored over 1–5 winters. *Arbor Kornickie* 27, 357-365
- Verchenko VG (1975) Using phenological varieties of *Quercus robur* for ravine and quelley stands. *Lesn Zh* 3, 7-10

- Weiser F (1964) Probleme der Auswahl und Ergebnisse der Erkundung autochthoner Herkünfte der Stiel- und Traubeneiche (*Quercus robur* L und *Quercus petraea* (Matt) Liebl) in der Volksrepublik Rumänien für die Anlage von Provenienzversuchen. *Arch Forstwes* 13, 843-864
- Willkomm M (1875, 1887) Forstliche Flora von, Deutschland und Österreich. Winter, Leipzig
- Yacine A, Lumaret R (1988) Distribution spatiale des génotypes dans une population de chêne vert (*Quercus ilex* L), flux génétique et régime de reproduction. *Genet Sel Evol* 20, 181-198
- Yacine A, Lumaret R (1989) Genetic diversity in Holm oak (*Quercus ilex* L): insight from several enzyme markers. *Silvae Genet* 36, 140-148